## Homophily and Contagion Are Generically Confounded in Observational Social Network Studies

Cosma Rohilla Shalizi

Department of Statistics, Carnegie Mellon University Santa Fe Institute

Andrew C. Thomas Department of Statistics, Carnegie Mellon University

Draft begun 13 November 2009, last LATEX'd February 23, 2024

#### Abstract

We consider processes on social networks that can potentially involve three factors: homophily, or the formation of social ties due to matching individual traits; social contagion, also known as social influence; and the causal effect of an individual's covariates on their behavior or other measurable responses. We show that, generically, all of these are confounded with each other. Distinguishing them from one another requires strong assumptions on the parametrization of the social process or on the adequacy of the covariates used (or both). In particular we demonstrate, with simple examples, that asymmetries in regression coefficients cannot identify causal effects, and that very simple models of imitation (a form of social contagion) can produce substantial correlations between an individual's enduring traits and their choices, even when there is no intrinsic affinity between them. We also suggest some possible constructive responses to these results.

#### Contents

1	Introduction: "If your friend jumped off a bridge, would you jump too?"	2	
	1.1 Notation, Terminology, Conventions	4	
<b>2</b>	How Homophily and Individual-Level Causation Look Like Con- tagion		
_	1 0	4	
_	tagion	<b>4</b> 6	

3	How Contagion and Homophily Look Like Causation At The	
	Individual Level	12
	3.1 Simulation Model	13
4	Constructive Responses	15
	4.1 Identifying Contagion from Non-Neighbors	17
	4.2 Bounds	18
	4.3 Network Clustering	19
<b>5</b>	Conclusion: Towards Responsible Just-So Story-Telling	20

# 1 Introduction: "If your friend jumped off a bridge, would you jump too?"

We all know that people who are close to each other in a social network are similar in many ways: they share characteristics, act in similar ways, and similar events are known to befall them. Do they act similarly because they are close in the network, due to some form of influence that acts along network ties (or, as it is often suggestively put, "contagion"<sup>1</sup>)? Or rather are they close in the network *because* of these similarities, through the processes known assortative mixing on traits, or more simply as homophily (McPherson *et al.*, 2001)? Suppose that there are two friends named Ian and Joey, and Ian's parents ask him the classic hypothetical of social influence: "If your friend Joey jumped off a bridge, would you jump too?" Why might Ian answer "yes"?

- 1. Because Joey's example inspired Ian (social contagion/influence);
- 2. Because Joey infected Ian with a parasite which suppresses fear of falling (biological contagion);
- 3. Because Joey and Ian are friends on account of their shared fondness for jumping off bridges (manifest homophily, on the characteristic of interest);
- 4. Because Joey and Ian became friends through a thrill-seeking club, whose membership rolls are publicly available (secondary homophily, on a different yet observed characteristic);
- 5. Because Joey and Ian became friends through their shared fondness for roller-coasters, which was caused by their common thrill-seeking propensity, which also leads them to jump off bridges (latent homophily, on an unobserved characteristic);

<sup>&</sup>lt;sup>1</sup>Analogies between the spread of ideas and behaviors — especially *disliked* ideas and behaviors — and the spread of disease are ancient. Pliny the Younger, for instance, referred to Christianity as a "contagious superstition" in a letter to the Emperor Trajan in 110 (*Epistles* X 96). Siegfried (1960/1965) gives further examples. The best treatment of this analogy is made by Sperber (1996).

6. Because Joey and Ian both happen to be on the Tacoma Narrows Bridge in November, 1940, and jumping is safer than staying on a bridge that is tearing itself apart (common external causation).

The distinctions between these mechanisms — and others which no doubt occur to the reader — are all ones which make *causal* differences. In particular, if there is any sort of contagion, then measures which specifically prevent Joey from jumping off the bridge (such as restraining him) will also have the effect of tending to keep Ian from doing so; this is not the case if contagion is absent. However, the crucial question is whether these distinctions make differences in the purely observational setting, since we are usually not able to conduct an experiment in which we push Joey off the bridge and see whether Ian jumps (let alone repeated trials.)

The goal of this paper is to establish that these are, by and large, phenomena that are surprisingly difficult to distinguish in purely observational studies. More precisely, latent homophily and contagion are generically confounded with each other (section 2), and any direct contagion effects cannot be nonparametrically identified from observational data<sup>2</sup>. To identify contagion effects, we need either strong parametric assumptions or strong substantive knowledge that lets us rule out latent homophily as a causal factor. It has been proposed that asymmetries in regression estimates which match asymmetries in the social network would let us establish direct social contagion; we show (Section 2.2) as a corollary of our main result that this also fails.

We realize that many issues with unobservable characteristics exist in many observational study settings, not just in those that share our explicit focus on network phenomena, yet our investigations of social contagion are not driven by some animus; we are just as concerned for those investigations that ignore network structure when it is present. If contagion works along with homophily, we show that it confounds inferences for relationships between homophilous traits and outcome variables such as observed behaviors (Section 3). In particular, even when the true causal effect of the homophilous trait is zero, the trait can still act as a strong predictor of the outcome of interest merely through the outcome's natural diffusion in a network (Section 3.1).

We also realize that our main findings are negative, and implicitly critical of much previous work. Section 4 suggests some possible constructive responses to our findings, while Section 5 concludes with some methodological reflections.

<sup>&</sup>lt;sup>2</sup>We remind the reader of the relevant sense of "identification" (Manski, 2007). We have a collection of random variables, which are generated by one causal process M out of a set of possible processes  $\mathcal{M}$ . Not all aspects of this process are recorded, and the result is a distribution P over observables. Each M leads to only one distribution over observables, P(M). A functional  $\theta$  of the data-generating process is identifiable if it depends on M only through P(M), i.e., if  $\theta(M) \neq \theta(M')$  implies  $P(M) \neq P(M')$ . Otherwise, the functional is unidentifiable. If  $\theta$  is identifiable only when  $\mathcal{M}$  is restricted to a finitely parameterized family, then  $\theta$  is parametrically identifiable (within that family). If  $\theta$  is identifiable without such a restriction, it is non-parametrically identifiable. See further Pearl (2009b, ch. 3) on identification of causal effects from observables.

#### 1.1 Notation, Terminology, Conventions

In our framework the random variable  $X_i$  is a collection of unchanging latent traits for node i; similarly,  $Z_i$  is a collection of static observed traits. Both Xand Z may be discrete, continuous, mixtures of both, etc. The social network is represented by the binary variable  $A_{ij}$ , which is 1 if there is a (directed) edge from i to j — that is, i considers j to be a "friend" — and 0 otherwise. Time t advances in discrete steps of equal duration; this is inessential but avoids mathematical complications.  $Y_i(t)$  denotes a response variable for node i at time t; again, whether categorical, metric or otherwise doesn't matter. (We will sometimes write this as Y(i, t) or even  $Y_{it}$ , as typographically convenient, and likewise for other indices.) These variables are also listed in Figure 2, alongside a graphical representation of the prototypical process we are examining.

We conducted all simulations in R (R Development Core Team, 2008). Our code is available from http://www.stat.cmu.edu/~cshalizi/homophily-confounding/.

## 2 How Homophily and Individual-Level Causation Look Like Contagion

The members of a social network often exhibit correlated behavior. When we speak of contagion or influence within networks, we imply that conditioning on all other factors, there will be a temporal relationship between the behaviour of individual i at time t and any neighbours of i (potential j's) at the previous time point. This is easiest to see when all other causes of adoption of a trait aside from the network itself are eliminated, such as person-to-person infectious diseases (Bartlett, 1960; Ellner and Guckenheimer, 2006; Newman, 2002), though other examples include the spread of innovations (Rogers, 2003).

More puzzling are situations such as the investigation of Christakis and Fowler (2007), where the behavior that apparently spreads through the network is "becoming obese", as obesity is not normally thought of as an infectious condition<sup>3</sup>, or the apparent spread of "happiness", documented by Fowler and Christakis (2008). It is natural to ask how much of such "network autocorrelation" — the tendency of these behaviors to be correlated in individuals that are closely connected — is due to some direct influence of *i*'s neighbors on *i*'s behavior, as opposed to the effect of homophily, in which social ties form between individuals with similar antecedent characteristics, who may then behave similarly as a result<sup>4</sup>.

Social network scholars have long been concerned with this issue, under the label of "selection versus influence" or "homophily versus contagion" (Leenders,

<sup>&</sup>lt;sup>3</sup>There are however claims in the medical literature (Atkinson, 2007) that certain viruses induce obesity in rodents and may contribute to the condition in human beings. (Thanks to Matthew Berryman and Gustavo Lacerda for bringing this to our attention.) We lack the knowledge to assess the soundness of these claims, let alone their plausibility as explanations of human obesity.

 $<sup>^{4}</sup>$ Sperber (1996, ch. 5) is a detailed and subtle exploration of just how powerful the latter mechanism can be, and how it can interact with imitation or contagion.

1995), usually with regard to *manifest* homophily but certainly not limited to it. To give just one example of a sophisticated recent attempt to divide the credit for network autocorrelation between homophily and contagion, consider Aral et al. (2009). (The following remarks apply, with suitable changes, to many other high-quality studies, e.g., Bakshy et al. (2009); Anagnostopoulos et al. (2008); Yang et al. (2007); Bramoullé et al. (2009).) They worked with a uniquely obtained data set with a clear outcome measure: the adoption of an online service over time, with users of an instant messaging service as the (extremely large) community of interest. To separate the effects of contagion from those of homophily, a large and rich table of covariates on an individual's personal and network characteristics was assembled (with 46 covariates in total), and matched pairs were assembled using propensity score estimation (Rosenbaum and Rubin, 1983) so that one member of the pair had, at one point, exposure to the online service through one (or more) of their network neighbors: assuming that these characteristic differences had then been teased out, the difference in the adoption rate would then reflect the total proportion of the adoption by contagion, allowing for an estimate of the proportion of association that is attributable to contagion, as opposed to the proportions caused by homophily, either secondary (in terms of the 46 observed network characteristics) or manifest (caused by two users becoming friends specifically due to their connection on the online service) – but notably, not latent homophily, which may still remain as a component of the so-called "contagious" proportion; this is due to the nature of propensity score matching, which can simplify the relationships between observed properties and the adoption of a "treatment" (in this case, network-localized exposure to the service), the effort may prove to be inadequate if any unobserved covariates have a part in both tie selection and in service adoption.

This brings us to our fundamental point: to attempt to assign strengths to influence or contagion as opposed to homophily presupposes that the distinction is identifiable, and there have been grounds to doubt this for some time. Manski (1993), in a well-known paper, considered the related problem of the identification of *group* effects: supposing that an individual's behavior depends on some individual-level predictors and on the mean behavior of the group to which they belong, can the degree of dependence on the group be identified? He showed that in general the answer is "no", unless you make strong parametric assumptions, and perhaps not even then (since group effects can fail to be identified even in linear models). Indeed, this has been shown to cause difficulties in other social situation where this sort of phantom influence can be observed: among others, Calvó-Armengol and Jackson (2009) note that estimating the apparent effect of parental influence on their child's educational outcomes is confounded by the actions of the larger community. (See Blume et al. 2010 for a recent review of the group-effects literature.) However, this does not quite answer our questions, since Manski considered influence from the group average, rather than from individual members of the network neighborhood, and one could hope this would provide enough extra information for identification.

We now show that, in fact, contagion effects are nonparametrically uniden-

tifiable in the presence of latent homophily — that there is just no way to separate selection from influence observationally. Our proof involves some simple manipulations of graphical causal models; we refer the reader to standard references (Spirtes *et al.*, 2001; Pearl, 2009b,a; Morgan and Winship, 2007) for the necessary background.

#### 2.1 Contagion Effects are Nonparametrically Unidentifiable

We first assume that there is latent homophily present in the system: the network tie  $A_{ij}$  is influenced by the unobserved traits of each individual,  $X_i$  and  $X_j$ . We assume that the "past" observable outcome  $Y_i(t-1)$  has a direct influence on the same outcome measured in the present,  $Y_i(t)$ .<sup>5</sup> We also assume that  $X_i$  directly influences  $Y_i(t)$  for all t, though possibly not to the same magnitude or mechanism at each time t.<sup>6</sup> Finally, we assume that another individual's prior outcome  $Y_j(t-1)$  can directly influence  $Y_i(t)$  only if  $A_{ij} = 1$  — that is, there must be an edge present for this direct influence to occur. We are indifferent as to whether the observable covariates  $Z_i$  have a direct influence on  $Y_i(\cdot)$ , or whether it is correlated with the latent covariates  $X_i$ . The upshot of these assumptions is the causal graph in Figure 1, examination of which should make it unsurprising that contagion, the direct influence of  $Y_j(t-1)$  on  $Y_i(t)$ , is confounded with latent homophily:

- $Y_j(t-1)$  is informative about  $X_j$ ;
- $X_j$  is informative about  $X_i$  when *i* and *j* are linked  $(A_{ij} = 1)$ ; and
- $X_i$  is informative about  $Y_i(t)$ .

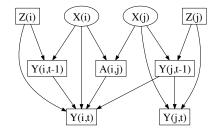
Thus  $Y_i(t)$  depends statistically on  $Y_j(t-1)$ , whether or not there is a direct causal effect of contagion present.

While this argument would appear to be loosely assembled, it can be tightened up using the familiar rules for manipulating graphical causal models (Spirtes *et al.*, 2001; Pearl, 2009b).  $X_i$  *d*-separates  $Y_i(t)$  from  $A_{ij}$ . Since  $X_i$  is latent and unobserved,  $Y_i(t) \leftarrow X_i \rightarrow A_{ij}$  is a confounding path from  $Y_i(t)$  to  $A_{ij}$ . Likewise  $Y_j(t-1) \leftarrow X_j \rightarrow A_{ij}$  is a confounding path from  $Y_j(t-1)$  to  $A_{ij}$ . Thus,  $Y_i(t)$  and  $Y_j(t-1)$  are *d*-connected when conditioning on all the observed (boxed) variables in Figure 1. Hence the direct effect of  $Y_j(t-1)$  on  $Y_i(t)$  is not identifiable (Pearl, 2009b, §3.5, pp. 93–94).

This argument is not affected by adding conditioning on  $Y_i(t-1)$  or  $Y_j(t)$ , as that does not remove the confounding paths. Nor does adding conditioning on  $Z_i, Z_j$  remove the confounding. Nor is the situation helped by allowing  $A_{ij}$ ,

<sup>&</sup>lt;sup>5</sup>The results of this investigation hold even if this assumption is dropped, or if the time dependence goes beyond the first order; that is,  $Y_i(t-k)$  continues to influence  $Y_i(t)$  even after controlling for  $Y_i(t-1)$ .

<sup>&</sup>lt;sup>6</sup>The result will go through so long as  $Y_i(t_0)$  is influenced by  $X_i$  for at least one  $t_0$ , and for the subsequent observation  $t \ge t_0$ .



Symbol	Meaning
i, j	Individuals
Z	Observed Traits
X	Latent Traits
Y	Observed Outcomes

Figure 1: Causal graph allowing for latent variables (X) to influence both manifest network ties  $A_{ij}$  and manifest behaviors (Y).

Figure 2: Notational guide to terms used in this investigation.

or indeed X, to vary over time, as is readily verified by drawing the appropriate graphs. Finally, adding a *third* individual to the graph would not help: even if they were, say, assumed to be linked to *i* but not *j* or vice versa,  $Y_i(t) \leftarrow X_i \rightarrow A_{ij}$  and  $Y_j(t-1) \leftarrow X_j \rightarrow A_{ij}$  would remain confounding paths.

How then might we get identifiability? It may be that very stringent parametric assumptions would suffice, though we have not been able to come up with any which would be suffice<sup>7</sup> Otherwise, we must keep X from being latent, or, more precisely, either the components of X that influence Y must be made observable (Figure 3a), or those parts of X which influence the social tie formation A (Figure 3b). In either case the confounding arcs go away, and the direct effect of  $Y_j(t-1)$  on  $Y_i(t)$  becomes identifiable.<sup>8</sup> It is noteworthy that the most successful attempts at explicit modeling that handle both homophily and influence, as found in the work of Leenders (1995); Steglich *et al.* (2004) involves, all at once, strong parametric (exponential-family) assumptions, plus the assumption that observable covariates carry *all* of the dependence from X to Y and A; the latter is also implicitly assumed by the matching methods of Aral *et al.* (2009).

Whether we face the unidentifiable situation of Figure 1, or the identifiable case of Figure 3, currently depends upon subject-matter knowledge rather than statistical techniques. It may be possible to adapt algorithms, such as those in

 $<sup>^{7}</sup>$ In particular, making all of the relations between continuous variables in Figure 1 linear, with independent noise for each variable, is *not* enough — the confounding path continues to prevent identifiability even in a linear model.

<sup>&</sup>lt;sup>8</sup>Elwert and Christakis (2008) is another interesting approach. In effect, they introduce a third node, call it k, where they can assume that  $Y_i$  is not influenced by  $Y_k$ , but the homophily is the same. Estimating the apparent influence of  $Y_k$  on  $Y_i$  then shows the extent of confounding to due purely to homophily; if  $Y_i$  is more dependent than this on  $Y_j$ , the excess is presumably due to actual causal influence.

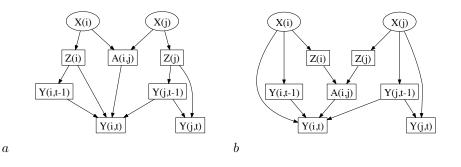


Figure 3: Modifications of the causal graph shown in Figure 1, in which observable covariates (Z) conveys enough information about X that contagion effects are unconfounded with latent homophily. In a (left), Z carries all of the causal effect from X to the observable outcome Y; in b (right), Z carries all of the effect from X to the social network tie A.

Spirtes *et al.* (2001), to detect the presence of influential latent variables. Some new methodological work would be required, however, since all such algorithms known to us rely strongly on having a supply of independent cases, and social networks are of interest precisely because individuals, and even dyads, are not independent.

#### 2.2 The Argument from Asymmetry

A clever argument for the presence of direct influence was introduced by Christakis and Fowler (2007). By focusing on unreciprocated directed edges — pairs (i, j) where  $A_{ij} = 1$  but  $A_{ji} = 0$ , so that j's prior outcome can be said to influence i's present, but not i's prior outcome on j's present — one can consider the distributions of the outcomes conditional on their partner's previous outcome,  $Y_i(t)|Y_j(t-1)$  and  $Y_j(t)|Y_i(t-1)$  (though other observable covariates  $(Z_i, Z_j)$ may also be conditioned on.) An asymmetry here, revealed by the difference in the corresponding regression coefficients, might then be due to some influence being transmitted along the asymmetric edge, and not due to external common causes (such as a new fast food restaurant) or other behaviours attributable to latent characteristics.

This idea has considerable plausibility and has been picked up by a number of other authors (Anagnostopoulos *et al.*, 2008; Bramoullé *et al.*, 2009), who have shown that it works as a test for direct influence in some models. However, we show that the argument can break down if two conditions are met: first, the influencers (the j in the pair) differ systematically in their values of X from the influenced (the i), and, second, different neighborhoods of X have different local (linear) relationships to Y. As previously mentioned, the most successful claims of simultaneous accounting of these phenomena require strong parametric

assumptions, and our demonstration shows that even assumptions of linearity may be too strong for this sort of data.

To illustrate this claim, we present a toy model of a network with latent homophily on an X variable that controls an observable time series Y at multiple points, but with no direct influence between values of Y for different nodes. We present this as a multi-step time series to approximate the scenario of Christakis and Fowler (2007), so that we can add the two most recent time steps of the alter's expression into the regression.<sup>9</sup> We also note that there is no "coupled evolution" of two nodes' outcomes due to an exogenous common cause, one of the stated purposes of the asymmetry test. Despite the lack of direct interaction, it is possible to predict  $Y_i$  at time t from the value of Y at its neighbors for times t - 1 and t - 2, and these relations are asymmetric across unreciprocated edges.

First we present the formation of the network, which contains n individuals (nodes), and each node i has a scalar latent attribute  $X_i \sim \mathcal{U}(0,1)$ , which are generated independently. We generate an underlying undirected network (a potential friendship pool) where such an edge forms between i and j with probability equal to  $\text{logit}^{-1}(-3|X_i - X_j|)$ , so that edges are more likely to form between individuals with similar values of X. Each individual i then nominates their "declared" friendships from these neighbors, naming j with probability proportional to  $\propto \text{logit}^{-1}(-|X_j-0.5|)$  — individuals, whatever their own value of X, prefer to nominate acquaintances closer to the median value of that trait.<sup>10</sup> For this demonstration, as in the data sets used in Christakis and Fowler (2007); Fowler and Christakis (2008), each individual i declares one friend, though the results hold for greater numbers of nominations. This produces the sociomatrix/adjacency matrix A, where  $A_{ij} = 1$  signifies that individual i has nominated j as a "friend".

Second, we establish the time trends of the observable outcomes  $(Y_i(t = 0), Y_i(t = 1))$ :

- At time t = 0, we set  $Y_i(0) = (X_i 0.5)^3 + \mathcal{N}(0, (0.02)^2)$ , a nonlinear assignment of outcome attributes.
- For time t = 1, we set  $Y_i(1) = Y_i(0) + 0.4X_i + \mathcal{N}(0, (0.02)^2)$ , so that the trend is greater for those individuals with higher values of the latent attribute.

<sup>&</sup>lt;sup>9</sup>The method in Christakis and Fowler (2007) uses a "simultaneous" regression set-up, including  $Y_j(t)$  as a predictor of  $Y_i(t)$  as well as a previous time point  $Y_j(t-1)$ . Treated at face value, this can produce an incoherent probability distribution for the evolution of the system (Lyons, 2010), as well as implying a scarcely-comprehensible notion of simultaneous causation (rather than coupled behavior or feedback); this can be somewhat salvaged by considering it as an observation that shares information from the "t minus one-half" time point, as well as picking up any coupled behaviour at time t.

<sup>&</sup>lt;sup>10</sup>Whether this is an actual bias in the social network formation process, or merely a part of the process recording the network, does not matter. Also, results would work equally well if ties were biased towards extreme rather than central values of X, for multivariate latent traits, and so forth.

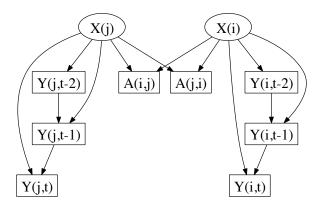


Figure 4: Graphical causal model for our simulation study in section 2.2. Here, unlike Figure 1, there are no arrows from  $(Y_j(t-2), Y_j(t-1))$  to  $Y_i(t)$  — the former outcomes for the "alter" are not, in reality, a cause of the latter for the "ego", and the relationships of the  $Y_j$  and  $Y_i$  time series are symmetrical. As we show in the text, however, not only  $Y_i(t)$  predictable from  $Y_j(t-1)$ , but the relationship is asymmetric when social network ties are unreciprocated, i.e.,  $A_{ij} = 1$  but  $A_{ji} = 0$ .

• For time t = 2, we set  $Y_i(2) = Y_i(1) + 0.4X_i + \mathcal{N}(0, (0.02)^2)$ , repeating the trend.

Figure 4 is the graphical model for the actual causal structure of our simulation at three time points.

We simulate a network of fixed size (n = 400) from this model and estimated the linear model

$$Y_{i}(2) = \alpha + \beta_{1}Y_{i}(1) + \beta_{2}\sum_{j}A_{ij}Y_{j}(1) + \beta_{3}\sum_{j}A_{ji}Y_{j}(1) + \beta_{4}\sum_{j}A_{ij}Y_{j}(0) + \beta_{5}\sum_{j}A_{ji}Y_{j}(0) + \epsilon_{i} ,$$

so that  $\alpha$  represents the intercept term and  $\beta_1$  represents the autocorrelation;  $\beta_2$  is the effect of the nominee's status at time t = 1 on the nominator, and  $\beta_3$  is the converse, the network effect if *i* was nominated by *j*, at time t = 1;  $\beta_4$  and  $\beta_5$ are those same coefficients for the outcome at time t = 0. This was replicated 5000 times, with the latent variables, time series and network regenerated in each replication.

Figure 5 shows the results of these simulations. Figure 5a shows the magnitude of  $\beta_2$ , the coefficient of network influence; in 4010 of these 5000 trials is

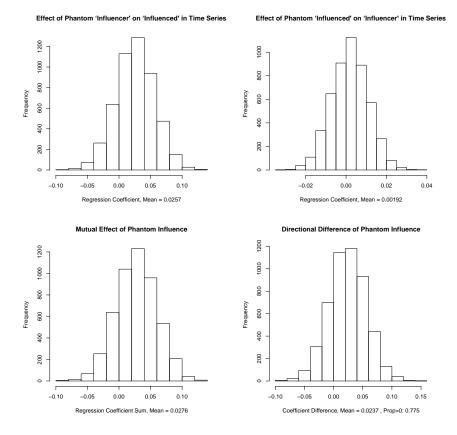


Figure 5: Results for a toy model where a latent variable causes spurious timedependent network effects. Clockwise from the top left: a) The estimate for  $\beta_2$ , the effect in the expected direction of influence. b) The estimate for  $\beta_3$ , the effect in the opposite direction of influence (from the namer to the named). c) The sum of the estimated effects, indicating that the effect for a mutual tie (in which each respondent names the other) is greater than either the expected or opposite unreciprocated tie effect. d) The normalized difference between directional effects is clearly greater than zero on balance (in roughly 77% of simulations), suggesting that the asymmetry in coefficient estimates can be produced without contagion and falsely detected by *t*-tests on the difference.

the estimate less than zero despite the lack of a direct connection, in line with the empirical results of Cohen-Cole and Fletcher (2008). This is also the case for Figure 5b, showing the apparent coefficient of a "reverse" network effect  $\beta_3$ , which is smaller in magnitude. Figure 5c shows the sum of the two effects; this demonstrates that the effect of a mutual tie, where  $A_{ij}A_{ji} = 1$ , is determined by the sum of the one-way effects and is greater than the effect of a "named" tie,  $A_{ij} = 1$ , which is greater than the effect of a "naming" tie,  $A_{ji} = 1$ . This is the result of the type that was cited in Christakis and Fowler (2007); Fowler and Christakis (2008) but produced without any network interaction.<sup>11</sup>

Figure 5d shows the difference between the "sender" and "receiver" coefficients, which would be approximately Gaussian (for a *t*-distribution with 400 degrees of freedom) and centered at zero, if this were the case, a *t*-test could be used to claim statistical significance in the difference between the two effects. It is evident from the histogram that this null distribution is not centered at zero, and about 77% of the sample values are positive, even though there is really no effect. Thus, latent homophilous variables can produce a substantial apparent contagion effect, including the asymmetry expected of actual contagion.

The parameter values in this model were not chosen to maximize either the apparent contagion effect or its asymmetry, merely to demonstrate their presence. As well, we note that controlling for additional past values of the property for each node reduces the imbalance in magnitude, while it still remains statistically significant; as we show in Section 4.2, this is not the end of the story if we cannot find a bound for this asymmetry.

Additionally, it may seem unlikely that these conditions may exist on unobserved variables in the system, but this still places the burden on the investigator to pursue as many possible latent factors as may be present — an extremely onerous task in a multi-decade observational study — or to work exclusively with experimental data, such as in the recent work of Fowler and Christakis (2010).

## 3 How Contagion and Homophily Look Like Causation At The Individual Level

We would be remiss if we gave the impression that it is only investigators who actually take network structure into account who have problems. In this section, we show that a very common kind of use of survey data, namely that relating individual's choices (cultural, political, economic, etc.) to their long-term stable traits, is *also* confounded in the presence of homophily and contagion. Continuing the spirit of Section 2.2, we present another toy model in which regressions of choices on traits produce significant non-zero coefficients that are *solely* due

<sup>&</sup>lt;sup>11</sup>There is also the notion of a "bonus" effect for mutual ties,  $\beta_4 \sum_j A_{ij} A_{ji} Y_j(0)$ , which could provide an additional bump for mutuality that would indicate a stronger tie than simply indicated by a binary specification. We leave this for another investigation, noting that the mutual > named > namer relation is satisfied without adding this term.

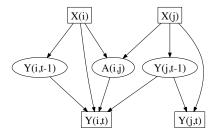


Figure 6: Typical situation in surveys linking cultural choices to social traits when homophily and influence exist.

to this confounding.<sup>12</sup>

It should be emphasized that there is a long tradition within social science of distinguishing long-term, hard-to-change aspects of social organization and individuals' place in it, from more short-term, malleable aspects which show up in behavior and choices. As Ernest Gellner (1973) put it, "Social structure is who you can marry, culture is what you wear at the wedding." The long-standing theoretical presumption, common to all the classical sociologists (even, in his own way, to Max Weber), and going back through them to Montesquieu if not beyond (Aron, 1989), is that social structure *explains* culture, or that the latter reflects the former; in many versions, culture is an *adaptation* to social structure. This intuition is alive and well through the social sciences, the humanities, and among lay people. Many of these accounts have considerable plausibility, though since they conflict with each other they cannot all be true. However, aside from casual empiricism, the *evidence* for them consists largely of correlations between cultural choices and social positions, demonstrations that the superstructure can be predicted from the base. Famously, for instance, Bourdieu (1984) attempts to do this for survey data.

We do not wish to assert that social position is *never* a cause of cultural choices; like everyone else, we think that it often is. The issue, rather, is the evidence for such theories, and in particular for the magnitude of such effects.

#### 3.1 Simulation Model

We work with what is, frankly, a toy model of contagion (though, see footnote 13 below). There are n individuals connected in an undirected social network.

<sup>&</sup>lt;sup>12</sup>Preliminary versions of these results appeared in Shalizi (2007), and as long ago as 2005 at http://bactra.org/notebooks/neutral-cultural-networks.html. We understand from a presentation by Prof. Miller McPherson that he and colleagues have been working on parallel lines, and will soon publish a demonstration that biases of this sort can be quite substantial even for the canonical General Social Survey (M. McPherson, "Social Effects in Blau Space", presentation at MERSIH 2, 14 November 2009).

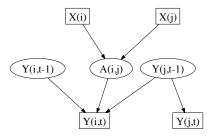


Figure 7: Graphical model showing the causal structure of the model simulated in Section 3.1; cf. Figure 6. Notice that here, the persistent traits X have no direct causal influence on the choices Y. As we show, however, diffusion of choices along homophilous ties creates states where Y can be predicted from X.

Each individual *i* has an observed trait  $X_i$  which is an unchanging variable; in our examples, this will be binary. The network is homophilous on this trait, so that individuals with the same value of X are more likely to be connected. Individuals also have a time-varying choice variable  $Y_i(t)$ , which again we will take to be binary. The initial choices,  $Y_i(0)$ , are set by flipping a fair coin (i.e. an unbiased Bernoulli process), and are therefore independent of the traits  $X_i$ .

Choices evolve as follows: at each time t, we pick an individual  $I_t$ , uniformly at random from  $i \in \{1, ..., n\}$ , independently of all prior events. This individual then picks a neighbor, again uniformly at random,  $J_t \in \{j : A_{I_tj} = 1\}$ , and either, with very high probability, copies their choice, so that  $Y_{I_t}(t) = Y_{J_t}(t-1)$ , or, with very low probability, assumes the opposite choice, for  $Y_{I_t}(t) = 1 - Y_{J_t}(t-1)$ ; all other individuals retain their previous choices. This process repeats for each time step. Figure 7 shows the causal structure.

This random copying model is, of course, a drastic oversimplification of actual processes of transmission and influence, which have been extensively studied in social psychology and allied fields since the 1920s (Bartlett, 1932; Sperber, 1996; Huckfeldt *et al.*, 2004; Friedkin, 1998).<sup>13</sup> However, not only is it adequate to demonstrate the existence of the phenomenon we are concerned with, its very abstraction helps indicate just how robust the problem is.

Probabilistically, the vector Y(t) is a Markov chain, specifically a variant of the "voter model" of statistical mechanics on a graph (Liggett, 1985; Sood and Redner, 2005); the minor addition of low-frequency noise (doing the opposite of the selected neighbor) keeps the homogeneous configurations (where  $Y_i$  is constant over *i*) from being absorbing states, but has little influence on the

<sup>&</sup>lt;sup>13</sup>Notice that the expected value of  $Y_{I_t}(t+1)$  is just the mean of  $Y_j(t)$  for the *j* neighboring  $I_t$ . The expected value of  $Y_i(t+1)$  for all *i* is thus a weighted average of  $Y_i(t)$  and the mean of their neighbors. At the level of expectations, then, this process belongs to the family of linear social influence models used in, e.g., Friedkin (1998).

medium-run behavior we are concerned with.

Figure 8 shows a typical evolution of this model. In the top image at the initial state of the system, there are two clusters based on social traits X, but the individual cultural choices (colors represent values of Y) are independent of these traits. The bottom image shows the same network and configuration after 3000 updates. Now, even by eye, it is clear that one of the choices has become associated with one of the social types.

This can be confirmed more quantitatively by doing a logistic regression of choice on trait (Figure 9) at several points during the diffusion process. In this particular example, there are significant deviations in each direction. First, the association between trait 1 and color 1 is positive and significant, and remains so for several dozen iterations; then the diffusion reverses the association, which then becomes negative and significant. For comparison, a network with the same average degree but no homophilous tie formation is shown to undergo the same diffusion process but with no corresponding association between choice and trait. <sup>14</sup>

Intuitively, the copying process tends to make neighbors more similar to each other; Ian's choice can be predicted from Joey's choice. On regular lattices, this mechanism causes the voter model to self-organize into spatially-homogeneous domains, with slowly shifting boundaries between them (Cox and Griffeath, 1986). A similar process is at work here, only, owing to the assortative nature of the graph, neighbors tend to be of the same social type. Hence social type is an indirect cue to network neighborhood, and accordingly predicts choices.

To summarize, this "neutral" process of diffusion, together with homophily, is sufficient to create what looks like a causal connection between an individual's social traits and cultural choice. This is because individuals' choices are *not* independent conditional on their traits, as is generally assumed in, e.g., survey research; diffusion creates the observed dependence.<sup>15</sup>

This demonstration shows that it is difficult to argue that, for example, being of type 0 is an *indirect* cause of picking the color black as opposed to red, since even within a single run of the model the association can be seen to reverse. Put another way, differences in social types are at most related to differences in choices, not to the actual content of those choices.

### 4 Constructive Responses

To sum up the argument so far, we have shown that latent homophily together with causal effects from the homophilous trait cannot be readily distinguished, observationally, from contagion or influence, and that this remains true even if there is asymmetry between "senders" and "receivers" in the network. We

 $<sup>^{14}</sup>$ Note that the standard errors are from the isolated logistic regression at each time point; when taken collectively, the errors in the effect size would be different. Our point remains that this would be the effect size estimated if the time evolution were not properly accounted for.

 $<sup>^{15}</sup>$ It should be clarified here that the problem is *not* the ecological fallacy, or a red-state/bluestate issue, (Gelman *et al.*, 2008) since the simulation is not aggregating any data.

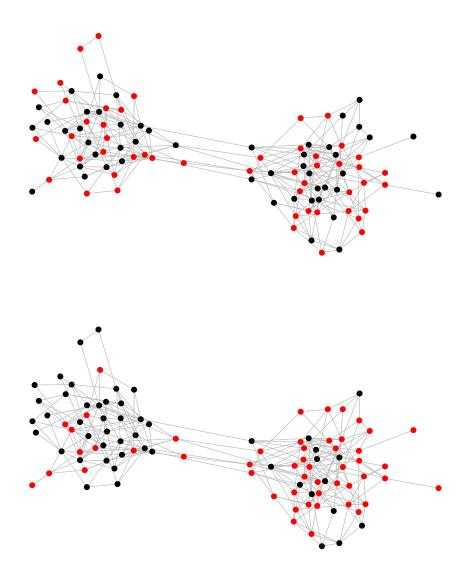


Figure 8: An illustration of the diffusion process on a network with homophilous ties; members of the left and right clusters have attribute values of 0 and 1 respectively. Initially (top), there is very little detectable similarity between choices within each cluster; however, after a few hundred time steps (bottom), there is a clear association between trait and cluster caused entirely by the diffusion along homophilous ties.

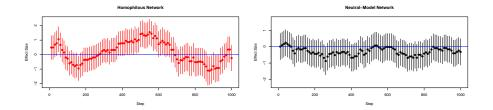


Figure 9: Coefficient estimates for logistic regressions of choice on trait as functions of time. Error bars represent 95% confidence intervals on each run, independent of all others. *Left*: the evolution in a homophilous network; in this run of the simulation, the coefficient first becomes negative and statistically significant, then becomes *positive* and significant, purely due to diffusion along homophilous ties, before returning to a state of negative significance. *Right*: a corresponding series of estimates in a network where ties form independently of traits; deviations from neutrality are much smaller.

have also shown that the combination of homophily and contagion can imitate a causal effect of the homophilous trait. It requires little extra to see that contagion, plus a causal influence of the contagious trait, yields a network that contains the appearance of homophily. Thus, given any two of homophily, contagion, and individual-level causation, the third member of the triad seems to follow.

We realize that these results appear to wreck the hopes on which many observational studies of social networks have rested. It would be nice to think that something could, nonetheless be salvaged from the ruins. The "easy" solution is to use expert knowledge of the system to identify all causally relevant variables, measure a sufficient set of them, and adjust for them appropriately (Morgan and Winship, 2007; Pearl, 2000; Spirtes *et al.*, 2001). Since this is clearly a Utopian proposal, we sketch three constructive responses which may be possible when dealing with network data where the causal structure is imperfectly understood or incompletely measured. These are to randomize over the network, to place bounds on unidentifiable effects, and to use the division of the network into communities as a proxy for latent homophily.

#### 4.1 Identifying Contagion from Non-Neighbors

The essential obstacle to identifying contagion in the setting of Figure 1 is that the presence or absence of a social tie  $A_{ij}$  between individuals *i* and *j* provides information on the latent variable  $X_i$ , whether we implicity include the tie by predicting  $Y_i(t)$  from the past values of neighbors  $Y_j(t-1)$  or we explicitly add  $A_{ij}$  to the prediction model. In the language of graphical models, conditioning or selecting on  $A_{ij}$  "activates the collider" at that variable. This suggests that we would do better, in some circumstances, to construct a useful inference by deliberately *not* conditioning on the social network, thereby keeping the collider quiescent.<sup>16</sup> We outline this method to demonstrate the possibility, rather than to advocate a new prescription for solving the problem.

We can conduct the following procedure over many repeated trials:

- 1. Divide the nodes into two groups, by assigning each node to one of two bins with equal probability; let these groups be labelled as  $J_1$  and  $J_2$ .
- 2. Let  $Y_{J_1}(t)$  be the vector-valued time series obtained by collecting each of the  $Y_i(t)$  for  $i \in J_1$  into one object, and similarly for  $Y_{J_2}(t)$ .
- 3. Use some available mechanism to predict the time series for the first bin,  $Y_{J_1}(t)$ . from its lagged counterpart,  $Y_{J_2}(t-1)$ , while controlling for the previous time point within the first half,  $Y_{J_1}(t-1)$ .

By repeating this procedure, then averaging over all iterations (producing new partitions each time), there will be a non-zero predictive ability if and only if there is actual contagion or influence. We can see why one must average over multiple divisions as follows. Clearly, influence is possible between the two halves only if there are social ties linking them. However, there will generally exist *some* way of picking  $J_1$  and  $J_2$  so that there are no linking ties, and in the presence of homophily, those will tend to be divisions of the network into parts which are unusually dissimilar in their homophilous traits. If we restricted ourself to values of  $J_1$  and  $J_2$  which did have linking ties, we would once again be selecting on the homophilous trait and activating colliders.

This may not be a practical method, as the statistical power of this test may be very low — the data have very high dimension, and the method deliberately selects random predictors — but it will be non-zero.

Even the random-halves test will fail, however, if we add a *direct* causal effect of  $X_j$  on  $Y_i(t)$  (or one modulated by  $A_{ij}$ ). We omitted such a link in Figure 1 and subsequently, on the assumption that *causal* effects between individuals must pass through observed behavior Y, but this is a non-trivial substantive hypothesis requiring rigorous justification.

#### 4.2 Bounds

In Sections 2 and 3, we saw that certain causal effects were not identifiable; that different causal processes could produce identical patterns of observed associations. As Manski (2007) emphasizes, even when parameters (such as the causal effect of  $Y_j(t-1)$  on  $Y_i(t)$ ) are observationally unidentifiable, the distribution of observations may suffice to *bound* the parameters. (With sampled data, the empirical distribution of observations generally provides estimators of those bounds.) Sometimes these bounds can be quite useful, even in the general non-parametric case.

We thus propose as a topic for future research placing bounds on the causal effect of  $Y_j(t-1)$  on  $Y_i(t)$  in terms of observable associations, assuming the

<sup>&</sup>lt;sup>16</sup>Thanks to Peter Spirtes and Richard Scheines for making this paradoxical suggestion.

structure of Figure 1. If the bound on this effect excluded zero, that would show the observed association could not be due *solely* to homophily, but that some contagion must also be present.

If we keep the causal structure of Figure 5, assuming that the Y and X variables are all jointly Gaussian and all relations between continuous variables are linear<sup>17</sup> would let us employ the usual rules for linear path diagrams (Spirtes *et al.*, 2001). The standardized linear-model coefficient for regressing senders on receivers, i.e.,  $Y_i(t)$  on  $Y_j(t-1)$ , controlling for all other observables, turns out to be

$$\rho[X_j, Y_j(t-1)]\rho[X_i, X_j | A_{ij} = 1]\rho[X_i, Y_i(t)]$$

where  $\rho[K, L]$  is the path coefficient between K and L (and  $\rho[K, L|M]$  is the path coefficient given the required condition M, rather than an observable that would be controlled for). Clearly, any standardized regression coefficient can be obtained here by adjusting path coefficients for unobserved variables X. Thus a bound on the true causal effect cannot be based on the linear regression coefficient *alone*, but we hope it may still be possible to find a bound which uses more information about the pattern of associations.

It would also be valuable — and perhaps more tractable — to place limits on the magnitude of the association which could be generated solely by homophily. Parallel remarks apply to bounding the causal effect of  $X_i$  on  $Y_i(t)$  assuming the structure of Figure 6; we suspect, though merely on intuition, that this will be harder than bounding contagion effects.

Along these lines, it would be particularly interesting to bound the degree of asymmetry in regressions which can be generated in the absence of direct causal influence (as in Section 2.2). Even though asymmetry as such can be produced in the absence of influence or contagion, it could be that by some standard, *really big* asymmetries can only plausibly be explained by influence, so that detecting such asymmetries would be evidence for influence. More exactly, if one can establish that in the absence of direct influence the degree of asymmetry can be at most  $\alpha_0$ , and one finds an actual asymmetry of  $\hat{\alpha} > \alpha_0$ , then the hypothesis of influence has passed a more or less severe test (Mayo, 1996), the severity depending on the ease with which sampling fluctuations and the like can push the estimated asymmetry  $\hat{\alpha}$  over the threshold when the "true" asymmetry (in the population or ensemble) was below it.

#### 4.3 Network Clustering

Since the problems we have identified stem from latent heterogeneity of a causally important trait, the solution would seem to be to identify, and then control for, the latent trait. "Homophily" means simply that individuals tend to choose neighbors that resemble them; this tendency will be especially pronounced if pairs of neighbors also have other neighbors in common, since these pairings will also be driven by homophily. This suggests that homophily, latent

<sup>&</sup>lt;sup>17</sup>Note that our simulation had a non-linear relationship between  $X_i$  and  $Y_i$ .

or manifest, will tend to produce a network built primarily of homogeneous clusters, also called, in this context, "communities" or "modules". Inversely, such clusters will tend to consist of nodes with the same value of the homophilous trait.

The topic of community discovery — essentially, dividing graphs into homogeneous, densely inter-connected clusters of nodes, with minimal connection between clusters — has been thoroughly explored in the recent literature (explicitly in Girvan and Newman (2002); Newman and Girvan (2003); Bickel and Chen (2009); Porter *et al.* (2009); Fortunato (2010), implicitly in much smaller clusters in Elwert and Christakis (2008)). A natural idea would be to first establish the existence of these clusters, to note the memberships of each individual in the chosen model, call this estimate  $\hat{C}_i$ , and to control for  $\hat{C}_i$  when looking for evidence of contagion or influence.

By the arguments we have presented so far, such control-by-clustering will generally be unable to eliminate the confounding<sup>18</sup>. However, in conjunction with the bounds approach mentioned above, conditioning on estimated community memberships might still noticeably reduce the confounding. On the other hand, misspecification of the block structure may make the problem worse — consider the cases where the generating mechanism may be a mixed-membership block model (Airoldi *et al.*, 2008) or "role" model (Reichardt and White, 2007) but communities are "discovered" assuming a simple modular network structure. Estimating the damage due to misspecification in this case is a goal of future research.

## 5 Conclusion: Towards Responsible Just-So Story-Telling

We have seen that when there is latent homophily, contagion effects are unidentifiable, and even the presence of contagion cannot be distinguished observationally from a causal effect of the homophilous trait. Conversely, when contagion and homophily both exist, choices can be predicted from the homophilous trait, and so the effects of such traits on socially influenced variables is again observationally unidentifiable. These results raise barriers to many inferences social scientists would like to make. The barriers can be breached by assuming enough about the causal architecture of the process in question, though then the inferences stand or fall with those architectural assumptions; perhaps the bounding approach can squeeze an opening through them as well. Beyond these technical qualifications, what is the larger moral for social science?

Accounts of social contagion are fundamentally causal accounts, pointing to

<sup>&</sup>lt;sup>18</sup>The exception will be if  $\hat{C}_i$  was a predictively sufficient statistic, which in this case would mean that the realized graph A provided enough information to render the true community memberships of all nodes conditionally independent of their observed behaviors. Then we would effectively move from the situation of Figure 1 to that of Figure 3b, with  $\hat{C}_i$  in the role of  $Z_i$ . Determining the class of network models for which such "screening off" holds is the subject of on-going work.

one of a number of mechanisms — imitation, persuasion, etc. — by which a belief or behavior spreads through a population. Similarity among individuals is explained by their belonging to common networks; differences by differences in their networks. This parallels the other great project of social science, which is to explain differences in cultural choices by location within the social structure, or, at a broader scale, by differences between social structures (Boudon, 1986/1989; Berger, 1995; Lieberson, 2000). The accounts that have connected social structure to behavior have typically been adaptationist or functionalist: the content or meaning of cultural choices serves the choosers' interests, or their classes' interests, or (far more nebulously) the interests of the system, or reflects their experiences in life, or rationalizes their positions in life, and so forth. At the very least, these are causal accounts: if social structure or social positions were different, the *content* of the choices would be different. Far more commonly, they really are adaptationist accounts: choices fit to the objective circumstances. They accordingly follow the familiar pattern of the "Just-So" story (Kipling, 1974), with all their familiar problems. It would be intellectually irresponsible to accept such accounts, with their strong causal claims, without careful checking; but also irresponsible to simply dismiss them out of hand.

The example of biology suggests that a powerful way of doing such tests is to use "neutral models" (Harvey and Pagel, 1991; Gillespie, 1998), which biologists use to test claims that features of organisms are evolutionary adaptations; we note the similarity with the "null hypothesis" in general statistical hypothesis testing. A neutral evolutionary model should include all the relevant features of the evolutionary process *except* adaptive forces (such as natural or sexual selection). The expected behavior of the system is then calculated under the neutral model (namely, the distribution of expected outcomes); if the data depart significantly from the predictions of the neutral model, this is taken as evidence of adaptation. Said another way, the neutral model as a whole is used as the null hypothesis, not just a generic regression model with some coefficients set to zero. For instance, a model might include mutation and genetic recombination, but assume all organisms are equal likely to be parents of the next generation; all have equal fitness. Gene frequencies will change in such a model because of random fluctuations; some organisms become parents and have differing numbers of offspring. Indeed, we expect some genetic variants to go to fixation (to become universal) in the population, and others to disappear entirely through the effects of repeated sampling.<sup>19</sup> We are not aware of any studies in the sociology of culture or related fields employing formal neutral models; however, something similar to this is implicit in the arguments of Lieberson (2000),<sup>20</sup> and some other strands of recent work on "endogenous explanations of culture" (Kaufman, 2004).

The point is not that accounts of causation and adaptation in social phe-

 $<sup>^{19}</sup>$ Superficially, this looks very much like the effects of selection, even though the statistical properties of fixation via sampling and fixation via selection are quite different; in particular, fixation via selection is much faster.

 $<sup>^{20}</sup>$ Lieberson and Lynn (2002), while offering evolutionary biology as a methodological model for social science, curiously does not mention the issue of neutral models.

nomena must be rejected; it is that they must be subjected to critical scrutiny, and that comparison to neutral models is a particularly useful form of critique. Our toy models produce the kind of phenomena which theories of contagion, or of adaptation and reflection, set out to explain. (It is only too easy to imagine crafting a historical narrative for Figure 8, explaining the deep forces that impelled the east to become red.) The best way forward for advocates of those theories may in fact be to craft better, more compelling neutral models than ours, and show that even these cannot account for the data. Thus they will support their theories not only by plausible just-so stories, but by compelling evidence.

#### Acknowledgments

We thank Edo Airoldi, Tanmoy Bhattacharya, Joe Blitzstein, Aaron Clauset, Felix Elwert, Stephen Fienberg, Clark Glymour, Justin Gross, Matthew Jackson, Brian Karrer, Kristina Klinkner, David Lazer, Martina Morris, Mark Newman, Jörg Reichardt, Martin Rosvall, Richard Scheines, Peter Spirtes, Douglas R. White and Jon Wilkins for valuable discussions, and the anonymous referees for useful suggestions. Preliminary versions of this work were presented at the Santa Fe Institute workshop on "Statistical Inference for Complex Networks", MERSIH 2, the NIPS workshop "Analyzing Networks and Learning with Graphs", and the Carnegie Mellon seminar on relational learning; we thank the organizers for their generous hospitality and the participants for their feedback. Our work was supported in part by NIH grant 2 R01 NS047493 (CRS) and DARPA grant 21845-1-1130102 (ACT).

#### References

- Airoldi, Edoardo M., David M. Blei, Stephen E. Fienberg and Eric P. Xing (2008). "Mixed Membership Stochastic Blockmodels." Journal of Machine Learning Research, 9: 1981–2014. URL http://jmlr.csail.mit.edu/ papers/v9/airoldi08a.html.
- Anagnostopoulos, Aris, Ravi Kumar and Mohammad Mahdian (2008). "Influence and correlation in social networks." In KDD08: Proceeding of the 14th ACM SIGKDD International Conference on Knowledge Discovery and Data Mining (Bing Liu and Sunita Sarawagi and Ying Li, eds.), pp. 7–15. New York: ACM. URL http://research.yahoo.com/pub/2210.
- Aral, Sinan, Lev Muchnik and Arun Sundararajan (2009). "Distinguishing Influence Based Contagion from Homophily Driven Diffusion in Dynamic Networks." Proceedings of the National Academy of Sciences (USA), 106: 21544– 21549. doi:10.1073/pnas.0908800106.
- Aron, Raymond (1989). Main Currents of Sociological Thought. New York: Anchor Books.

- Atkinson, Richard L. (2007). "Viruses as an Etiology of Obesity." Mayo Clinic Proceedings, 82: 1192–1198. doi:10.4065/82.10.1192.
- Bakshy, Eytan, Brian Karrer and Lada A. Adamic (2009). "Social Influence and the Diffusion of User-Created Content." In *EC '09: Proceedings of the Tenth ACM Conference on Electronic Commerce* (John Chung and Lance Fortnow and Pearl Pu, eds.), pp. 325–334. New York: ACM. URL http: //bibsi.cms.si.umich.edu/node/716.
- Bartlett, Frederic C. (1932). Remembering: A Study in Experimental and Social Psychology. Cambridge, England: Cambridge University Press.
- Bartlett, M. S. (1960). Stochastic Population Models in Ecology and Epidemiology. London: Methuen.
- Berger, Bennett M. (1995). An Essay on Culture: Symbolic Structure and Social Structure. Berkeley: University of California Press.
- Bickel, Peter J. and Aiyou Chen (2009). "A nonparametric view of network models and Newman-Girvan and other modularities." Proceedings of the National Academy of Sciences (USA), 106: 21068–21073. doi:10.1073/pnas.0907096106.
- Blume, Lawrence E., William A. Brock, Steven N. Durlauf and Yannis M. Ioannides (2010). "Identification of Social Interactions." In *Handbook of Social Economics* (Jess Benhabib and Alberto Bisin and Matthew Jackson, eds.), p. forthcoming. Amsterdam: Elsevier. URL http://ssrn.com/abstract= 1660002.
- Boudon, Raymond (1986/1989). The Analysis of Ideology. Cambridge, England: Polity Press. Translated by Malcolm Slater from L'idéologie, ou, L'origine des idées reçues, Paris: Fayard.
- Bourdieu, Pierre (1984). Distinction: A Social Critique of the Judgement of Taste. Cambridge, Massachusetts: Harvard University Press.
- Bramoullé, Yann, Habiba Djebbari and Bernard Fortin (2009). "Identification of peer effects through social networks." Journal of Econometrics, 159: 41-55. URL http://papers.ssrn.com/sol3/papers.cfm?abstract\_ id=965818. doi:10.1016/j.jeconom.2008.12.021.
- Calvó-Armengol, Antoni and Matthew O. Jackson (2009). "Like Father, Like Son: Social Network Externalities and Parent-Child Correlation in Behavior." American Economic Journal: Microeconomics, 1: 124–150. doi:10.1257/mic.1.1.124.
- Christakis, Nicholas A. and James H. Fowler (2007). "The Spread of Obesity in a Large Social Network over 32 Years." The New England Journal of Medicine, 357: 370-379. URL http://content.nejm.org/cgi/content/ abstract/357/4/370.

- Cohen-Cole, Ethan and Jason M. Fletcher (2008). "Detecting implausible social network effects in acne, height, and headaches: longitudinal analysis." *British Medical Journal*, **337**: a2533. doi:10.1136/bmj.a2533.
- Cox, J. Theodore and David Griffeath (1986). "Diffusive Clustering in the Two Dimensional Voter Model." Annals of Probability, 14: 347-370. URL http://projecteuclid.org/euclid.aop/1176992521.
- Ellner, Stephen P. and John Guckenheimer (2006). *Dynamic Models in Biology*. Princeton, New Jersey: Princeton University Press.
- Elwert, Felix and Nicholas A. Christakis (2008). "Wives and Ex-Wives: A New Test for Homogamy Bias in the Widowhood Effect." *Demography*, **45**: 851–873. URL http://www.ssc.wisc.edu/soc/faculty/pages/docs/elwert/Elwert\_Triads%20proofs.pdf. doi:10.1353/dem.0.0029.
- Fortunato, Santo (2010). "Community Detection in Graphs." *Physics Reports*, 486: 75–174. URL http://arxiv.org/abs/0906.0612.
- Fowler, James H. and N. A. Christakis (2008). "Dynamic spread of happiness in a large social network: longitudinal analysis over 20 years in the Framingham Heart Study." British Medical Journal, 337: A2338. doi:10.1136/bmj.a2338.
- Fowler, James H. and Nicholas A. Christakis (2010). "Cooperative Behavior Cascades in Human Social Networks." Proceedings of the National Academy of Sciences (USA), 107: 5334–5338. doi:10.1073/pnas.0913149107.
- Friedkin, Noah E. (1998). A Structural Theory of Social Influence. Cambridge, England: Cambridge University Press.
- Gellner, Ernest (1973). Cause and Meaning in the Social Sciences. London: Routledge and Kegan Paul.
- Gelman, Andrew, David Park, Boris Shor, Joseph Bafumi and Jeronimo Cortina (2008). Red State, Blue State, Rich State, Poor State: Why Americans Vote the Way They Do. Princeton, New Jersey: Princeton University Press.
- Gillespie, John H. (1998). *Population Genetics: A Concise Guide*. Baltimore: Johns Hopkins University Press.
- Girvan, Michelle and Mark E. J. Newman (2002). "Community structure in social and biological networks." Proceedings of the National Academy of Sciences (USA), 99: 7821-7826. URL http://arxiv.org/abs/cond-mat/ 0112110.
- Harvey, Paul H. and Mark D. Pagel (1991). The Comparative Method in Evolutionary Biology. Oxford: Oxford University Press.
- Huckfeldt, Robert, Paul E. Johnson and John Sprague (2004). Political Disagreement: The Survival of Diverse Opinions within Communication Networks. Cambridge, England: Cambridge University Press.

- Kaufman, Jason (2004). "Endogenous Explanation in the Sociology of Culture." Annual Review of Sociology, 30: 335-357. URL http://www.wjh.harvard.edu/~jkaufman/Endogexpl.AnnReview.pdf. doi:10.1146/annurev.soc.30.012703.110608.
- Kipling, Rudyard (1974). Just So Stories. New York: Signet. First published 1912.
- Leenders, Roger Th. A. J. (1995). Structure and Influence: Statistical Models for the Dynamics of Actor Attributes, Network Structure and Their Interdependence. Amsterdam: Thesis Publishers.
- Lieberson, Stanley (2000). A Matter of Taste: How Names, Fashions, and Culture Change. New Haven, Connecticut: Yale University Press.
- Lieberson, Stanley and Freda B. Lynn (2002). "Barking Up the Wrong Branch: Scientific Alternatives to the Current Model of Sociological Science." Annual Review of Sociology, 28: 1-19. URL http://www.wjh.harvard.edu/soc/faculty/lieberson/Barking.pdf. doi:10.1146/annurev.soc.28.110601.141122.
- Liggett, Thomas M. (1985). Interacting Particle Systems. Berlin: Springer-Verlag.
- Lyons, Russell (2010). "The Spread of Evidence-Poor Medicine via Flawed Social-Network Analysis." Electronic pre-print, arxiv.org. URL http: //arxiv.org/abs/1007.2876.
- Manski, Charles F. (1993). "Identification of Endogeneous Social Effects: The Reflection Problem." *Review of Economic Studies*, **60**: 531–542. URL http://www.jstor.org/pss/2298123.
- (2007). Identification for Prediction and Decision. Cambridge, Massachusetts: Harvard University Press.
- Mayo, Deborah G. (1996). Error and the Growth of Experimental Knowledge. Chicago: University of Chicago Press.
- McPherson, Miller, Lynn Smith-Lovin and James M. Cook (2001). "Birds of a Feather: Homophily in Social Networks." Annual Review of Sociology, 27: 415–444. doi:10.1146/annurev.soc.27.1.415.
- Morgan, Stephen L. and Christopher Winship (2007). Counterfactuals and Causal Inference: Methods and Principles for Social Research. Cambridge, England: Cambridge University Press.
- Newman, Mark E. J. (2002). "The spread of epidemic disease on networks." *Physical Review E*, 66: 016128. URL http://arxiv.org/abs/cond-mat/ 0205009.

- Newman, Mark E. J. and Michelle Girvan (2003). "Finding and Evaluating Community Structure in Networks." *Physical Review E*, **69**: 026113. URL http://arxiv.org/abs/cond-mat/0308217.
- Pearl, Judea (2000). Causality: Models, Reasoning, and Inference. Cambridge, England: Cambridge University Press.
- (2009a). "Causal inference in statistics: An overview." Statistics Surveys, 3: 96-146. URL http://projecteuclid.org/euclid.ssu/1255440554.
- (2009b). Causality: Models, Reasoning, and Inference. Cambridge, England: Cambridge University Press, 2nd edn.
- Porter, Mason A., Jukka-Pekka Onnela and Peter J. Mucha (2009). "Communities in Networks." Notices of the American Mathematical Society, 56: 1082–1097 and 1164–1166. URL http://arxiv.org/abs/0902.3788.
- R Development Core Team (2008). R: A Language and Environment for Statistical Computing. R Foundation for Statistical Computing, Vienna, Austria. URL http://www.R-project.org. ISBN 3-900051-07-0.
- Reichardt, Jörg and Douglas R. White (2007). "Role models for complex networks." European Physical Journal B, 60: 217–224. URL http://arxiv. org/abs/0708.0958.
- Rogers, Everett M. (2003). *Diffusion of Innovations*. New York: Free Press, 5th edn.
- Rosenbaum, Paul and Donald Rubin (1983). "The Central Role of the Propensity Score in Observational Studies for Causal Effects." *Biometrika*, **70**: 41– 55. URL http://www.jstor.org/stable/2335942.
- Shalizi, Cosma Rohilla (2007). "Social Media as Windows on the Social Life of the Mind." In AAAI 2008 Spring Symposia: Social Information Processing, p. accepted. URL http://arxiv.org/abs/0710.4911.
- Siegfried, André (1960/1965). Germs and Ideas: Routes of Epidemics and Ideologies. Edinburgh: Oliver and Boyd. Translated by Jean Heanderson and Mercedes Clarasó from Itinéraires de Contagions: Epidémies et idéologies (Paris: Librarie Armand Colin).
- Sood, V. and S. Redner (2005). "Voter Model on Heterogeneous Graphs." Physical Review Letters, 94: 178701. URL http://arxiv.org/abs/cond-mat/ 0412599.
- Sperber, Dan (1996). Explaining Culture: A Naturalistic Approach. Oxford: Basil Blackwell.
- Spirtes, Peter, Clark Glymour and Richard Scheines (2001). Causation, Prediction, and Search. Cambridge, Massachusetts: MIT Press, 2nd edn.

- Steglich, Christian, Tom A. B. Snijders and Michael Pearson (2004). Dynamic Networks and Behavior: Separating Selection from Influence. Tech. Rep. 95-2001, Interuniversity Center for Social Science Theory and Methodology, University of Groningen. URL http://www.stats.ox.ac.uk/~snijders/ siena/SteglichSnijdersPearson2009.pdf.
- Yang, Yang, Ira M. Longini, Jr. and M. Elizabeth Halloran (2007). "A Resampling-Based Test to Detect Person-to-Person Transmission of Infectious Disease." Annals of Applied Statistics, 1: 211-228. URL http: //arxiv.org/abs/0709.0406.