arXiv:1208.5422v1 [cond-mat.str-el] 27 Aug 2012

Pseudogap phase in cuprates: oxygen orbital moments instead of circulating currents.

A.S. Moskvin¹

¹Ural Federal University, 620083 Ekaterinburg, Russia (Dated: April 1, 2024)

Circulating current (CC) loops within the cuprate unit cell are proposed to play a key role in the physics of the pseudogap phase. However, main experimental observations motivated by this sophisticated proposal and seemingly supporting the CC model can be explained in frames of a simple and physically clear microscopic model. We argue that instead of a well-isolated Zhang-Rice (ZR) singlet ${}^{1}A_{1g}$ the ground state of the hole center $[\operatorname{CuO}_{4}]^{5-}$ (cluster analog of Cu^{3+} ion) in cuprates should be described by a complex ${}^{1}A_{1g}$ - ${}^{1,3}B_{2g}$ - ${}^{1,3}E_{u}$ multiplet, formed by a competition of conventional hybrid Cu 3d-O 2p $b_{1g}(\sigma) \propto d_{x^2-y^2}$ state and purely oxygen nonbonding O 2p π states with $a_{2q}(\pi)$ and $e_{ux,y}(\pi)$ symmetry. In contrast with inactive ZR singlet we arrive at several novel competing orbital and spin-orbital order parameters, e.g., Ising-like net orbital magnetic moment, orbital toroidal moment, intra-plaquette's staggered order of Ising-like oxygen orbital magnetic moments. As a most impressive validation of the non-ZR model we explain fascinating results of recent neutron scattering measurements that revealed novel type of magnetic ordering in pseudogap phase of several hole-doped cuprates.

Introduction. The nature of the pseudogap (PG) phase to be the most puzzling and anomalous region of the phase diagram of the cuprate high-temperature superconductors is one of major unsolved problems in condensed matter physics. Different theoretical models describe the pseudogap state as a precursor of the superconducting d-wave gap with preformed pairs below T^* which would acquire phase coherence below T_c or a phase competing with the superconducting one that ends at a quantum critical point, typically inside the superconducting dome.

The order parameter associated with these competing phases may involve charge and spin density waves or charge currents flowing around the CuO₂ square lattice, such as D-charge density wave or orbital circulating currents (see, e.g., Ref.1 for a short overview). In his theory for cuprates, C. M. Varma² proposes that PG is a new state of matter associated with the spontaneous appearance of circulating current (CC) loops within CuO_2 unit cell. The current pattern is assumed to disappear only at a quantum critical point at a hole doping level of $x_c \sim 0.19$. This Intra-Unit-Cell (IUC) order breaks time reversal symmetry (TRS), but preserves lattice translation invariance.

From a theoretical point of view the existence of a CC-loop order and the ability of such a q=0 instability to produce a gap in the charge excitation spectrum are still highly controversial^{3,4}. However, several experimental observations motivated by this proposal pointed to a symmetry breaking in the pseudo-gap phase $^{5-9}$ and provided strong encouragement for models based on CCloop order in copper oxide materials. The TRS violation in the PG state of Bi2212 was first inferred from the observation of dichroic effect in ARPES measurements⁵, but this measurement has been the subject to a long standing controversy (see, e.g., Ref. 10).

Seemingly the strongest experimental evidence for an orbital-current phase are the observations of an unusual translational-symmetry preserving magnetic order in underdoped $YBa_2Cu_3O_{6+x}$, $HgBa_2CuO_{4+\delta}$, $La_{2-x}Sr_{x}CuO_{4}$, and $Bi_{2}Sr_{2}CaCu_{2}O_{8+\delta}$ by spin-polarized neutron diffraction^{6,8}. However, local probes of magnetism, such as nuclear magnetic resonance (NMR) and zero-field muon spin relaxation (ZF- μ SR) have found no evidence for the onset of magnetic order at the pseudogap temperature T^{* 11–13}. Very recent high-precision ZF- μ SR measurements of $La_{2-x}Sr_xCuO_4$ in the Sr concentration (hole-doping) range $0.13 < x < 0.19^{13}$ do not support theoretically predicted loop-current phases², and point to an alternative explanation for the unusual magnetic order detected by spin-polarized neutron diffraction at lower hole doping. Hereafter in this Letter we address such an alternative scenario.

Non-Zhang-Rice model and order parameters. The problem of the order parameters in hole doped cuprates is closely related to that of ground state of the hole centers CuO_4^{5-} to be cluster analogues of the Cu^{3+} ion. The nature of the doped-hole state in the cuprates with nominally Cu^{2+} ions such as La_2CuO_4 is a matter of great importance in understanding both the mechanism leading to the high-temperature superconductivity and unconventional normal state behavior of the cuprates. In 1988 Zhang and Rice¹⁴ have proposed that the doped hole forms a well isolated local spin and orbital ${}^{1}A_{1q}$ singlet state which involves a phase coherent combination of the $2p\sigma$ orbitals of the four nearest neighbor oxygens with the same b_{1q} symmetry as for a bare Cu $3d_{x^2-y^2}$ hole. This all assumes that, in the low energy limit, the Cu-O system can be reduced to an effective single orbital, or one-band model.

However, numerous experimental data, in particular, recent magnetic neutron scattering findings (see review article Ref. 6), suggests the involvement of some other physics which introduces low-lying states into the excitation of the doped-hole state, or competition of conventional Zhang-Rice (ZR) state with another electron removal state. This point was discussed earlier, however, mainly as an interplay between ZR singlet ${}^{1}A_{1q}$

and triplet ${}^{3}B_{1g}$, formed by additional hole going not into b_{1g} state as in ZR singlet, but into $a_{1g} \propto d_{z^2}$ state 15 . It is worth noting that ${}^{3}B_{1g}$ state corresponds to a Hund ${}^{3}A_{2g}$ term of two-hole e_g^2 configuration of an undistorted CuO₆ octahedra. However, later experimental findings for very different insulating cuprates and theoretical calculations have shown that the energy separation between the $b_{1g}(d_{x^2-y^2})$ and $a_{1g}(d_{z^2})$ orbitals in CuO₄ plaquettes is thought to be of the order of 1.5 eV, i.e. too large for quasi-degeneracy and effective vibronic coupling. More sophisticated version of the non-ZR states was proposed by Varma², who has proposed that the additional holes doped in the CuO₂ planes do not hybridize into ZR singlets, but give rise to circulating currents on O-Cu-O triangles.

On the other hand, cluster model considerations supported by numerous experimental data point to a competition of conventional hybrid Cu 3d-O 2p $b_{1g}(\sigma) \propto d_{x^2-y^2}$ state with *purely oxygen nonbonding* O 2p π states with $a_{2g}(\pi)$ and $e_{ux,y}(\pi) \propto p_{x,y}$ symmetry (see Refs.16,17 and references therein). Accordingly, the ground state of such a non-ZR hole CuO₄⁵⁻ center as a cluster analog of Cu³⁺ ion should be described by a complex ${}^{1}A_{1g}$ - ${}^{1,3}B_{2g}$ - ${}^{1,3}E_u$ valence multiplet with several order parameters such as spin and Ising-like orbital magnetic moments, dipole and quadrupole electric moments prone to strong vibronic coupling, and more subtle hidden order parameters.

Despite a large body of both theoretical and experimental argumentation indirectly supporting the existence of non-ZR multiplets in cuprates their direct experimental probing remains to be highly desirable especially because there are numerous misleading reports supporting "the stability of simple ZR singlet". For instance, the authors of the photoemission studies on CuO and $Bi_2Sr_2CaCu_2O_{8-\delta}$ ¹⁸, have reported that they "are able to unravel the different spin states in the single-particle excitation spectrum of cuprates and show that the top of the valence band is of pure singlet character, which provides strong support for the existence and stability of Zhang-Rice singlets in high- T_c cuprates thus justifying the ansatz of single-band models". In their opinion "these states are more stable than the triplet states by about 1 eV". However, in their photoemission studies they made use of the Cu $2p_{3/2}(L_3)$ resonance condition that allows to detect unambiguously only copper photo-hole states, hence they cannot see the purely oxygen photo-hole a_{2q} and e_u states.

Earlier we have addressed unconventional properties of the non-ZR hole center related to the ${}^{1}A_{1g}{}^{-1,3}E_{u}$ quasidegeneracy (A-E model) ¹⁶. Fig. 1 shows the term structure of the actual valence A-E multiplet together with single-hole basis b_{1g}^{h} ($|b_{1g}\rangle = c_d |d_{x^2-y^2}\rangle + c_p |b_{1g}(O2p)\rangle$) and $e_{ux,y}$ ($|e_{ux,y}\rangle = c_{\pi} |e_{ux,y}(\pi)\rangle + c_{\sigma} |e_{ux,y}(\sigma)\rangle$) orbitals. The e_u orbitals could form two circular current $p_{\pm 1}$ -like states, $e_{u\pm 1}$ with an Ising-like orbital moment $\langle e_{u\pm 1} | l_z | e_{u\pm 1} \rangle = \pm 2c_{\sigma}c_{\pi}$ which is easily prone to be quenched by a low-symmetry crystal field with formation of two currentless, e.g., $p_{x,y}$ -like $e_{ux,y}$ states.

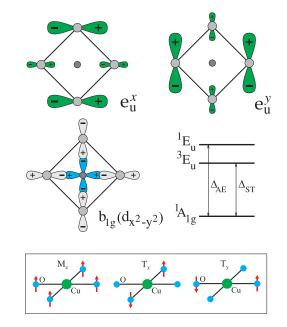


FIG. 1: (Color online) The term structure of the actual valence A-E multiplet for a hole $\operatorname{CuO}_4^{5-}$ center together with the single-hole b_{1g}^b and $e_{ux,y}^b$ orbitals. Lower panel illustrates the ferromagnetic and toroidal orderings of the oxygen orbital magnetic moments within the CuO_4 plaquette.

Even with neglecting the spin degree of freedom we arrive at the eight order parameters for the hole $[CuO_4]^{5-}$ center including both conventional (two-component inplane electric dipole moment, three-component in-plane electric quadrupole moment) and unconventional (Isinglike purely oxygen orbital magnetic moment and twocomponent in-plane purely oxygen orbital toroidal moment) ones (see Fig. 1). Thus, the CuO_4 plaquette with $({}^{1}A_{1q}, {}^{1}E_{u})$ valent multiplet forms an unconventional magneto-electric center characterized by eight independent orbital order parameters. Even this simplified model predicts broken time-reversal (T) symmetry, twodimensional parity (P), and basic tetragonal (four-fold Z_4) symmetry. The situation seems to be more involved, if we take into account spin degree of freedom, in particular, the ${}^{1}A_{1g}$ - ${}^{3}E_{u}$ singlet-triplet mixing effects. First of all, such a center is characterized by a true spin S=1moment being gapped, if the ZR singlet ${}^{1}A_{1q}$ has the lowest energy. Strictly speaking, for our two hole configuration we should introduce two spin operators: net spin moment $\hat{\mathbf{S}} = \hat{\mathbf{s}}_1 + \hat{\mathbf{s}}_2$ and spin operator $\hat{\mathbf{V}} = \hat{\mathbf{s}}_1 - \hat{\mathbf{s}}_2$ that changes spin multiplicity. It should be noted that the V-type order implies an indefinite ground state spin multiplicity and at variance with S-type order is invariably accompanied by an orbital order. The singlettriplet structure of the A-E multiplet implies two novel types of the spin-orbital order parameters: spin-dipole parameters $\langle \hat{\mathbf{V}} \hat{d}_x \rangle$ and $\langle \hat{\mathbf{V}} \hat{d}_y \rangle$ and spin-toroidal parameters $\langle \hat{\mathbf{V}} \hat{T}_x \rangle$ and $\langle \hat{\mathbf{V}} \hat{T}_y \rangle$. Novel ordering does not imply independent V-, d- or T-type orders.

Despite a "fragility" of the orbital e_u -currents with

regard to a crystal field quenching these can produce ferromagnetic-like fluctuations that can explain numerous manifestations of a weak ferromagnetism in different cuprates (see, e.g., Ref.19) and a remarkable observation of a weak magnetic circular dichroism (MCD) in $YBa_2Cu_3O_{6+x}$ ⁷. It should be noted that the value of MCD effect does not straightforwardly depends on the value of orbital, or magnetic orbital moment. Generally speaking, the hole doped cuprate could be a system with a giant circular magnetooptics if we were able to realize the uniform ferromagnetic ordering of the orbital e_u -currents. It seems likely that the relative concentration $x_h \sim 10^{-4}$ of circularly polarized e_u holes is enough to provide the same magnitude of MCD as an applied magnetic field of 1 Tesla. It is worth noting that the current loop state², by itself, is incompatible with ferromagnetism and cannot explain the Kerr measurements⁷.

It is worth noting that occurrence of both orbital toroidal and spin-dipole order parameters point to the hole CuO_4^{5-} centers as polar centers with effective magneto-electric coupling which can provide ferro-electric and magnetoelectric properties for hole-doped cuprates²⁰. Interestingly, within the ${}^1A_{1g}$, 1E_u multiplet the electric dipole moment operator can be coupled with orbital toroidal and magnetic moments by a remarkable magnetoelectric relation^{16,17}: $\hat{d}_x = d_{me}\{\hat{T}_y, \hat{M}_z\}, \hat{d}_y = -d_{me}\{\hat{T}_x, \hat{M}_z\}.$

Hereafter we address novel effects related with the ${}^{1}A_{1g} - {}^{1,3}B_{2g}$ quasi-degeneracy (A-B-model). Unconventional orbital A-B structure of the hole CuO₄ hole centers with the ground state b_{1g}^2 : ${}^{1}A_{1g} - b_{1g}a_{2g}(\pi)$: ${}^{1,3}B_{2g}$ multiplet (see Fig. 2) implies several spin, charge, and orbital order parameters missed in the simple ZR model. For the orbital quasi-doublet ${}^{1}A_{1g} - {}^{1}B_{2g}$ to be properly described one might make use of a pseudo-spin formalism with two states ${}^{1}A_{1g}$ and ${}^{1}B_{2g}$ attributed to $|+\frac{1}{2}\rangle$ and $|-\frac{1}{2}\rangle$ states of a pseudo-spin $s = \frac{1}{2}$, respectively. Then we introduce three order parameters: $\langle \hat{\sigma}_z \rangle$, $\langle \hat{\sigma}_x \rangle$, and $\langle \hat{\sigma}_y \rangle$, where $\hat{\sigma}_i$ is Pauli matrix. Order parameter $\langle \hat{\sigma}_z \rangle$ defines the symmetry conserving charge density fluctuations within the CuO₄ plaquette: Order parameter $\langle \hat{\sigma}_x \rangle$ defines electric quadrupole moment of B_{2g} symmetry localized on four oxygen sites:

$$Q_{xy} = \sum_{i} \hat{Q}_{xy}(i) = Q_{B_{2g}} \left\langle \hat{\sigma}_x \right\rangle. \tag{1}$$

It should be emphasized that the quadrupole moment has an electronic orbital origin (see Fig. 2) and has nothing to do with any CuO₄ plaquette's distortions or charge imbalance between the density of holes at the oxygen sites. It is worth noting that usually a spontaneous imbalance between the density of holes at the oxygen sites in the unit cell is related to a so-called *nematic* order. Order parameter $\langle \hat{\sigma}_y \rangle$ defines an antiferromagnetic (staggered) ordering of oxygen orbital moments localized on four oxygen sites:

$$\langle \hat{G}_z \rangle = \langle \hat{l}_{1z} - \hat{l}_{2z} + \hat{l}_{3z} - \hat{l}_{4z} \rangle = g_L \langle \hat{\sigma}_y \rangle, \qquad (2)$$

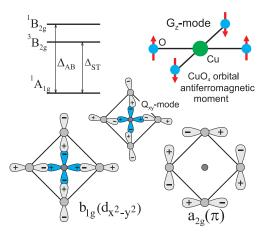


FIG. 2: (Color online) The term structure of the actual valent A-B multiplet for hole $\operatorname{CuO}_4^{5-}$ center together with single-hole basis b_{1g}^b and a_{2g}^b orbitals. Shown are antiferromagnetic (staggered) ordering of oxygen orbital magnetic moments within CuO_4 plaquette (G_z -mode) and quadrupole Q_{xy} -mode.

where $g_L \approx -1.0$, if to make use of estimates of the cluster model ¹⁷. In other words, maximal value of antiferromagnetic order parameter G_z corresponds to a staggered order of unexpectedly large oxygen orbital magnetic moments $m_z \approx 0.25 \beta_e$. In contrast with the net orbital moment M_z the G_z order cannot be easily quenched by low-symmetry crystal fields. Fig. 2 shows an illustration of the G_z order in the CuO₄ plaquette. In fact, both quadrupole moment $Q_{B_{2g}}$ and local antiferromagnetic ordering of oxygen orbital moments G_z do result from the ${}^{1}A_{1g} {}^{-1}B_{2g}$ mixing effect, in other words, these are a result of the symmetry breaking. It should be emphasized that the G_z order resembles the hotly discussed order of circulating currents, proposed by Varma².

Two unconventional vectorial order parameters are associated with the ${}^{1}A_{1g}{}^{-3}B_{2g}$ singlet-triplet mixing effect: $\langle \hat{\mathbf{V}}\hat{Q}_{xy} \rangle$ and $\langle \hat{\mathbf{V}}\hat{G}_{z} \rangle$. It should be noted that corresponding orderings do not imply independent $\langle \hat{\mathbf{V}} \rangle$, $\langle \hat{Q}_{xy} \rangle$ or $\langle \hat{G}_{z} \rangle$ orders. Moreover, the $\langle \hat{\mathbf{V}}\hat{Q}_{xy} \rangle$ and $\langle \hat{\mathbf{V}}\hat{G}_{z} \rangle$ orders imply all the mean values $\langle \hat{\mathbf{S}} \rangle$, $\langle \hat{\mathbf{V}} \rangle$, $\langle \hat{Q}_{xy} \rangle$, $\langle \hat{G}_{z} \rangle$ for CuO_{4}^{5-} center together with their on-site counterparts such as $\langle \hat{\mathbf{S}}_i \rangle$, $\langle \hat{Q}_{xy}(i) \rangle$, $\langle \hat{l}_{iz} \rangle$ ($i = Cu, O_{1,2,3,4}$) turn into zero, at least in first order on the ${}^{1}A_{1g}{}^{-3}B_{2g}$ mixing parameters. All novel orbital and spin-orbital order parameters appear to be strongly hidden, or the hard-to-detect ones and can be revealed only by specific experimental technique, for instance, by magnetic polarized neutron diffraction.

Novel orbital modes as seen by neutron diffraction. Matrix element of the spin interaction of a neutron with a CuO_4^{5-} center can be written as follows²¹:

$$\langle SM_S\Gamma\mu|\hat{V}_{\mathbf{pp}'}|S'M_{S'}\Gamma'\mu'\rangle = -\frac{4\pi\hbar^2}{m}r_0\gamma$$

$$\langle SM_S\Gamma\mu|\sum_{\nu}\hat{\mathbf{s}}_{\nu}e^{i\mathbf{q}\mathbf{r}_{\nu}}|S'M_{S'}\Gamma'\mu'\rangle\cdot(\mathbf{S}_n-(\mathbf{e}\cdot\mathbf{S}_n)\cdot\mathbf{e}),$$
(3)

where sum runs on the two holes ($\nu = 1, 2$); $\mathbf{s}_{l\nu}$ is the hole spin; $\mathbf{e} = \frac{\mathbf{q}}{q}$ a unit scattering vector; r_0 electromagnetic electron radius; $\gamma = -1.913$ neutron magnetic moment in nuclear Bohr magnetons. Introducing S - V representation we make a replacement for the spin magnetic amplitude:

$$\sum_{\nu} \hat{\mathbf{s}}_{\nu} e^{i\mathbf{q}\mathbf{r}_{\nu}} = \frac{1}{2} \hat{\mathbf{S}} (e^{i\mathbf{q}\mathbf{r}_{1}} + e^{i\mathbf{q}\mathbf{r}_{2}}) + \frac{1}{2} \hat{\mathbf{V}} (e^{i\mathbf{q}\mathbf{r}_{1}} - e^{i\mathbf{q}\mathbf{r}_{2}})$$
$$= \hat{\mathbf{S}} \hat{f}_{S}(\mathbf{q}) + \hat{\mathbf{V}} \hat{f}_{V}(\mathbf{q}). \tag{4}$$

In other words, we introduce the S- and V-type spinorbital operators for CuO_4^{5-} centers with corresponding order parameters which can be detected by polarized neutrons. As well as spin operator $\hat{\mathbf{V}}$ changes spin multiplicity, the $\hat{f}_V(\mathbf{q})$ operator changes orbital state. For nonzero orbital matrix elements neglecting two-site integrals we obtain

$$\langle {}^{1}A_{1g}|\hat{f}_{V}(\mathbf{q})|{}^{3}B_{2g}\rangle = -\frac{g_{L}}{4}(\cos q_{x}l + \cos q_{y}l)\langle p_{x}|e^{i\mathbf{q}\mathbf{r}}|p_{y}\rangle;$$
(5)

$$\langle {}^{1}A_{1g}|\hat{f}_{V}(\mathbf{q})^{3}E_{ux,y}\rangle = \mp \frac{ig_{L}}{2\sqrt{2}}(c_{\pi}\sin q_{y,x}l\langle p_{y,x}|e^{i\mathbf{q}\mathbf{r}}|p_{x,y}\rangle$$

$$-c_{\sigma}\sin q_{x,y}l\langle p_{x,y}|e^{i\mathbf{q}\mathbf{r}}|p_{x,y}\rangle); \qquad (6)$$

$$\langle p_{x,y}|e^{i\mathbf{q}\mathbf{r}}|p_{y,x}\rangle = -3\langle j_2(qr)\rangle_{2p}e_xe_y\,,\tag{7}$$

$$\langle p_{x,y} | e^{i\mathbf{q}\mathbf{r}} | p_{x,y} \rangle = \langle j_0(qr) \rangle_{2p} - \frac{3}{2} \langle j_2(qr) \rangle_{2p} (e_{x,y}^2 - e_{y,x}^2),$$
(8)

where $\langle j_l(qr) \rangle_{2p}$ is a radial average of spherical Bessel function, $l = R_{CuO} = a/2$, the "-" and "+" signs are assigned to matrix elements with E_{ux} and E_{uy} , respectively. It should be noted that at $\mathbf{q} = 0$: $\hat{f}_S(0) = 1$, $\hat{f}_V(0) = 0$.

Matrix element for the coupling of the neutron spin with the electron orbital moment can be written as (3), if the spin operator (4) to replace by an effective \mathbf{q} -dependent orbital operator as follows²¹

$$\hat{\mathbf{\Lambda}}(\mathbf{q}) = \frac{1}{4} \sum_{n=1}^{4} \sum_{\nu} \left\{ \hat{\mathbf{l}}_{n\nu}, f(\mathbf{q} \cdot \mathbf{r}_{n\nu}) \right\} e^{i\mathbf{q}\mathbf{R}_n}, \qquad (9)$$

where $\mathbf{I}_{n\nu}$ is the orbital moment operator for ν -hole on the *n*-th oxygen site, *n* runs over all four oxygen sites in the CuO₄⁵⁻ center, {, } is the anticommutator,

$$f(\mathbf{q} \cdot \mathbf{r}) = 2\sum_{n=0}^{\infty} \frac{(i\mathbf{q} \cdot \mathbf{r})^n}{n!(n+2)} = \sum_{l=0}^{\infty} i^l (2l+1)g_l(qr)P_l(\cos\theta),$$

where $P_l(\cos \theta)$ is the Legendre polynomial, θ being the angle between **q** and **r**. The functions $g_l(qr)$ are similar to the spherical Bessel functions $j_l(qr)$ which appear in the expansion of $e^{i\mathbf{q}\cdot\mathbf{r}}$ (see Ref.21 for detail).

For nonzero orbital matrix elements we obtain after some routine algebra

$$\langle {}^{1}A_{1g} | \hat{\mathbf{\Lambda}}(\mathbf{q}) | {}^{1}B_{2g} \rangle =$$

$$\frac{g_{L}}{8} (\cos q_{x}l - \cos q_{y}l) \langle p_{x} | \left\{ \hat{\mathbf{l}}, f(\mathbf{q} \cdot \mathbf{r}) \right\} | p_{y} \rangle; \qquad (10)$$

$$\langle {}^{1}A_{1g} | \hat{\mathbf{\Lambda}}(\mathbf{q}) | {}^{1}E_{ux,y} \rangle =$$

$$\pm \frac{ig_L}{4\sqrt{2}} c_\pi \sin q_{y,x} l \langle p_{y,x} | \left\{ \hat{\mathbf{l}}, f(\mathbf{q} \cdot \mathbf{r}) \right\} | p_{x,y} \rangle, \qquad (11)$$

where $\langle p_x | \left\{ \hat{\mathbf{l}}, f(\mathbf{q} \cdot \mathbf{r}) \right\} | p_y \rangle = - \langle p_y | \left\{ \hat{\mathbf{l}}, f(\mathbf{q} \cdot \mathbf{r}) \right\} | p_x \rangle$ and

$$\langle p_x | \left\{ \hat{l}_z, f(\mathbf{q} \cdot \mathbf{r}) \right\} | p_y \rangle =$$

$$i \left(2 \langle g_0(qr) \rangle_{2p} + \langle g_2(qr) \rangle_{2p} (1 - 3e_z^2) \right) ; \qquad (12)$$

$$\langle p_x | \left\{ \hat{l}_x, f(\mathbf{q} \cdot \mathbf{r}) \right\} | p_y \rangle = -3i \langle g_2(qr) \rangle_{2p} e_x e_z;$$
 (13)

$$\langle p_x | \left\{ \hat{l}_y, f(\mathbf{q} \cdot \mathbf{r}) \right\} | p_y \rangle = -3i \langle g_2(qr) \rangle_{2p} e_y e_z \,.$$
 (14)

The "+" and "-" signs in (11) are assigned to matrix elements with E_{ux} and E_{uy} , respectively. Thus, the orbital vectorial operator $\hat{\Lambda}(\mathbf{q})$ on the basis of the non-ZR multiplet can be replaced by an effective operator as follows:

$$\hat{\mathbf{\Lambda}}(\mathbf{q}) = \mathbf{L}_G(\mathbf{q})\hat{G}_z + \overleftrightarrow{\mathbf{L}}_T(\mathbf{q})\hat{\mathbf{T}}.$$
 (15)

In contrast with the spin moment the oxygen orbital moment directed perpendicular to the CuO_4 plaquette in the G_z or $T_{x,y}$ modes induces an effective magnetic coupling both with z- and x-, and/or y-components of the neutron spin. In other words, neutrons see the effective orbital magnetic moments to be tilted in \mathbf{c}^* -q plane. Only for $\mathbf{q} = 0 \langle g_0(qr) \rangle_{2p} = 1, \langle g_2(qr) \rangle_{2p} = 0$ that is $\mathbf{L}_G \parallel \mathbf{z}$, while for nonzero Bragg vectors such as $\mathbf{q} = (01L)$ or $(10L) \langle g_0(qr) \rangle_{2p}$ and $\langle g_2(qr) \rangle_{2p}$ are of a comparable magnitude 21 , that is \mathbf{L}_G can have sizeable xy-plane components. For illustration, in Fig 3 we present the q-dependence of $\langle g_{0,2}(qr) \rangle_{2p}$ given hydrogenic 2p functions that clearly supports our message. It is worth noting one more that this seeming tilting depends both on magnitude and direction of neutron scattering vector **q**.

We see that the the magnetic polarized neutron diffraction measurements provide an unique opportunity to

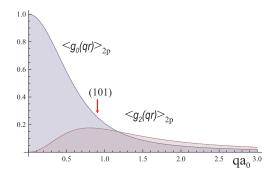


FIG. 3: q-dependence of $\langle g_{0,2}(qr) \rangle_{2p}$ given hydrogenic 2p functions (a₀ is Bohr radius). Arrow point to q-value for Bragg vector (101) in YBa₂Cu₃O_{6+x}.

inspect unconventional spin-quadrupole $\langle \hat{\mathbf{V}} \hat{Q}_{xy} \rangle$, spindipole $\langle \hat{\mathbf{V}} \hat{d}_{x,y} \rangle$, locally staggered oxygen orbital $\langle \hat{G}_z \rangle$, and oxygen toroidal orbital $\langle \hat{\mathbf{T}} \rangle$ orderings, which are determined by the mixing of the ZR singlet ${}^{1}A_{1g}$ with non-ZR terms ${}^{3}B_{2g}$, ${}^{3}E_{u}$, ${}^{1}B_{2g}$, ${}^{1}E_{u}$, respectively. Exps.(5)-(8) and (10)-(14) provide **q**-dependence of the formfactors for respective neutron scattering.

All these novel orbital and spin-orbital orders break both the time reversal and tetragonal (Z_4) symmetry, however, our analysis does show that polarized elastic neutron scattering measurements performed at the Bragg scattering wave vectors can detect two hidden modes which preserve translational symmetry of the lattice, these are the spin-quadrupole $\langle \hat{\mathbf{V}} \hat{Q}_{xy} \rangle$ -mode at $\mathbf{q} =$ (11L) (see Exps. (5) and (7)) or locally staggered orbital G_z -mode at the Bragg vectors such as $\mathbf{q} = (01L)$ or (10L)(see Exps. (10) and (12)-(14)). Namely the latter type of the long range magnetic order has been experimentally observed in the pseudogap phase for three different cuprate families, YBCO, Hg1201⁶, and Bi2212⁸. Similar short range bidimensional order while occuring at a temperature far below T^{*} has been observed in LSCO system 6 .

Furthermore, to explain the experimental data^{6,8} we do not need to engage the spin-orbital coupling, quantum corrections² or orbital currents involving the apical oxygens⁴ as the measured polarization effects can be explained with the locally staggered oxygen orbital moments orthogonal to the CuO₂ planes. It is worth noting that the G_z -type ordering preserving the translational symmetry cannot be detected in the polarized elastic neutron scattering measurements performed at the Bragg scattering wave vector such as $\mathbf{q} = (11L)$ that does explain earlier unsuccessful polarized neutron reports²².

Oxygen orbital moments must inevitably generate local magnetic fields, first of all it concerns a giant ~ 1 T field (given oxygen magnetic moment of ~ $0.1 \mu_B$) at the oxygen nuclei directed perpendicular to the CuO₂ plane. However, the ¹⁷O NMR data on very different cuprates ¹¹ do not reveal signatures of static G_z type mode. At present, there are no published ^{63,65}Cu or ¹⁷O NMR studies which give clear results concerning the existence or absence of fields of the predicted magnitude in YBCO, La-214, Hg1201 or Bi2212. The G_z -type orbital magnetic order, as any other moment patterns which have reflection symmetry across the Cu-O-Cu bonds would generate a zero magnetic field on yttrium and barium sites in $YBa_2Cu_3O_{6+\delta}$, $YBa_2Cu_4O_8$, $Y_2Ba_4Cu_7O_{15-\delta}$, thus making direct ⁸⁹Y and ^{135,137}Ba NQR/NMR methods as "silent local probes" despite their pronounced sensitivity for weak local magnetic fields. This reconciles the "non-observance" results obtained by 89 Y NMR in superconducting $Y_2Ba_4Cu_7O_{15-\delta}$ and $^{135,137}Ba$ NQR in superconducting $YBa_2Cu_4O_8$ ¹² with neutron scattering results⁶. The ZF- μ SR measurements in YBa₂Cu₃O_{6+ δ} and $La_{2-x}Sr_{x}CuO_{4}^{13}$ have also found no evidence for the onset of magnetic order at the pseudogap temperature T^{*}. The NMR and μ SR experiments clearly rule static G_z type order out. The failure to detect orbitallike magnetic order of the kind observed by spin-polarized neutron diffraction surely indicates that the local fields are rapidly fluctuating outside the μ SR or NMR time window or the order is associated with a small minority phase that evolves with hole doping 13 .

Summary. Instead of inactive ZR singlet the ground state of the hole $\operatorname{CuO}_4^{5-}$ center should be described by a complex ${}^1A_{1g}$ - ${}^{1,3}B_{2g}$ - ${}^{1,3}E_u$ valent multiplet with several unconventional hidden order parameters such as intraplaquette's staggered order of Ising-like oxygen orbital magnetic moments or a complex spin-quadrupole order-Non-ZR hole centers are believed to be an esing. sential ingredient of both the hole and electron doped cuprates 23 . In particular, these specify many features of the pseudogap regime (see, e.g., Refs. 7,24) which indeed manifests clearly seen competing orders. The most convincing evidence of the non-ZR hole centers in cuprates was obtained by experimental findings⁶ which provide the first direct evidence of a hidden order incompatible with simple ZR singlet. As we argue, firstly one needs to reconsider the role of oxygen orbitals, especially the inplane p-orbitals. Indeed, only the competition of the σ and π oxygen holes can explain the emergence of oxygen orbital moments. It is worth noting that the multiplet structure of the ground state makes the hole $[CuO_4]^{5-}$ centers in cuprates to be the pseudo-Jahn-Teller centers²⁵. Thus, the non-ZR hole centers can be responsible for different magnetic and lattice effects which are often addressed to be signatures of the magnetic (spinfluctuation) or electron-phonon mechanism of the hightemperature superconductivity.

We believe that a large body of puzzling effects governed by the non-ZR structure of the hole centers are secondary ones and are not of primary importance for the high-T_c superconductivity. However, we need to understand these phenomena to understand high-T_c puzzle itself. A full exhaustive explanation of all the cuprate physics governed by the non-ZR hole centers cannot be given at this point, but we propose a consistent picture that can be successfully used for the distinctive and complex description of today and future experimental findings.

- ¹ T M Rice, Kai-Yu Yang and F C Zhang, Rep. Prog. Phys. **75**, 016502 (2012).
- ² C.M. Varma, Phys. Rev. B 55, 14554 (1997); Nature 468, 184 (2010).
- ³ R. Thomale, and M. Greiter, Phys. Rev. B **77**,094511 (2008).
- ⁴ C. Weber, A. Laeuchli, F. Mila, T. Giamarchi, Phys. Rev. Lett. **102** 017005 (2009).
- ⁵ A. Kaminski, S. Rosenkranz, H.M. Fretwell, J.C. Campuzano, Z. Li, H. Raffy, W.G. Cullen, H. You, C.G. Olson, C.M. Varma, Nature (London) **416**, 610 (2002).
- ⁶ P. Bourges and Y. Sidis, Comptes Rendus Physique, **12**, 461 (2011).
- ⁷ Jing Xia, Elizabeth Schemm, G. Deutscher, S.A. Kivelson, D.A. Bonn, W.N. Hardy, R. Liang, W. Siemons, G. Koster, M.M. Fejer, and A. Kapitulnik, Phys. Rev. Lett. **100**, 127002 (2008).
- ⁸ S. De Almeida-Didry, Y. Sidis, V. Balédent, F. Giovannelli, I. Monot-Laffez, and P. Bourges, Phys. Rev. B 86, 020504 (2012).
- ⁹ R.-H. He, M. Hashimoto, H. Karapetyan, J.D. Koralek, J.P. Hinton, J.P. Testaud, V. Nathan, Y. Yoshida, Hong Yao, K. Tanaka, W. Meevasana, R.G. Moore, D.H. Lu, S.-K. Mo, M. Ishikado, H. Eisaki, Z. Hussain, T.P. Devereaux, S.A. Kivelson, J. Orenstein, A. Kapitulnik, Z.-X. Shen, Science **231**, 1579 (2011).
- ¹⁰ N.P. Armitage, J.P. Hu, Phil. Mag. Lett. **84**, 105 (2004);
 S.V. Borisenko, A.A. Kordyuk, A. Koitzsch, et al., Nature, **431**, 7004 (2004); M. Lindroos, V Arpiainen, A. Bansil, Phys. Rev. Lett. **105** 189702 (2010).
- ¹¹ Tomeno I, Machi T, Tai K, and Koshizuka N, Kambe S, Hayashi A, Ueda Y and Yasuoka H Phys. Rev. B **49**, 15327 (1994); P.M. Singer, T. Imai, F.C. Chou, K. Hirota, M. Takaba and T. Kakeshita, H. Eisaki, S. Uchida Phys. Rev. B **72**, 014537 (2005); B. Chen, S. Mukhopadhyay, W. P. Halperin, P. Guptasarma, and D. G. Hinks, Phys. Rev. B **77**, 052508 (2008); J. Crocker, A.P. Dioguardi, N. apRoberts-Warren, A.C. Shockley, H.-J. Grafe, Z. Xu, J. Wen, G. Gu, and N.J. Curro, Phys. Rev. B **84**, 224502 (2011).
- ¹² S. Strässle, J. Roos, M. Mali, H. Keller, and T. Ohno, Phys. Rev. Lett. **101**, 237001 (2008); S. Strässle, B. Graneli, M. Mali, J. Roos, and H. Keller, Phys. Rev. Lett. **106**, 097003

(2011).

- ¹³ G.J. MacDougall, A.A. Aczel, J.P. Carlo, T. Ito, J. Rodriguez, P.L. Russo, Y.J. Uemura, S. Wakimoto, and G.M. Luke, Phys. Rev. Lett. **101**, 017001 (2008); J.E. Sonier, V. Pacradouni, S.A. Sabok-Sayr, W.N. Hardy, D.A. Bonn, R. Liang, and H.A. Mook, Phys. Rev. Lett. **103**, 167002 (2009); W. Huang, V. Pacradouni, M.P. Kennett, S. Komiya, and J.E. Sonier, Phys. Rev. B **85**, 104527 (2012).
- ¹⁴ F.C. Zhang and T.M. Rice, Phys. Rev. B **37**, 3759 (1988).
- ¹⁵ H. Eskes, L.H. Tjeng, and G.A. Sawatzky, Phys. Rev. B 41, 288 (1990); H. Kamimura and Y. Suwa, J. Phys. Soc. Jpn, 62, 3368 (1993).
- ¹⁶ A.S. Moskvin, JETP Lett. **80**, 697 (2004).
- ¹⁷ A. S. Moskvin, Yu. D. Panov, Fiz. Nizk. Temp. (Low Temp. Phys.) **37**, 334 (2011).
- ¹⁸ L.H. Tjeng, B. Sinkovic, N.B. Brookes, J.B. Goedkoop, R. Hesper, E. Pellegrin, F.M.F. de Groot, S. Altieri, S.L. Hulbert, E. Shekel, and G. A. Sawatzky, Phys. Rev. Lett. **78**, 1126 (1997); N.B. Brookes, G. Ghiringhelli, O. Tjernberg, L.H. Tjeng, T. Mizokawa, T.W. Li, and A.A. Menovsky, Phys. Rev. Lett. **87**, 237003 (2001).
- ¹⁹ G. M. De Luca,G. Ghiringhelli, M. Moretti Sala, S. Di Matteo, M. W. Haverkort, H. Berger, V. Bisogni, J. C. Cezar, N. B. Brookes, and M. Salluzzo, Phys. Rev. B 82, 214504 (2010).
- ²⁰ Z. Viskadourakis, I. Radulov, A.P. Petrović, S. Mukherjee, B.M. Andersen, G. Jelbert, N.S. Headings, S.M. Hayden, K. Kiefer, S. Landsgesell, D.N. Argyriou, and C. Panagopoulos, Phys. Rev. B 85, 214502 (2012).
- ²¹ G.T. Trammell, Phys. Rev. **92**, 1387 (1953).
- ²² S.-H. Lee, S.K. Sinha, C. Stassis, H. Kawano, G.H. Lander, P.J. Brown, H.F. Fong, S-W. Cheong, H. Matsushita, K. Yamada, and Y. Endoh, Phys. Rev. B **60**, 10 405 (1999).
- ²³ A.S. Moskvin, Low Temp. Phys. **33**, 234 (2007); Phys. Rev. B **84**, 075116 (2011).
- ²⁴ C. Panagopoulos, M. Majoros, T. Nishizaki, and H. Iwasaki, Phys. Rev. Lett. **96**, 047002 (2006).
- ²⁵ A.S. Moskvin, Yu.D. Panov, JETP, 84, 354 (1997); Physica Status Solidi (b) 212, 141 (1999); J. Phys. Chem. Solids, 60, 607 (1999).