# Dependence of the leptonic decays of $H^{\pm}$ on the neutrino mixing angles $\theta_{13}$ and $\theta_{23}$ in models with neutrinophilic charged scalars

A.G. Akeroyd<sup>\*</sup> and S. Moretti<sup>†</sup>

School of Physics and Astronomy, University of Southampton Highfield, Southampton SO17 1BJ, United Kingdom and Particle Physics Department, Rutherford Appleton Laboratory, Chilton, Didcot, Oxon OX11 0QX, United Kingdom

Hiroaki Sugiyama<sup>‡</sup>

Maskawa Institute for Science and Culture, Kyoto Sangyo University, Kyoto 603-8555, Japan

# Abstract

In the Higgs Triplet Model and the neutrinophilic Two-Higgs-Doublet Model the observed neutrinos obtain mass from a vacuum expectation value which is much smaller than the vacuum expectation value of the Higgs boson in the Standard Model. Both models contain a singly charged Higgs boson  $(H^{\pm})$  whose Yukawa coupling is directly related to the neutrino mass (i.e. a "neutrinophilic charged Higgs"). The partial decay widths of  $H^{\pm}$  into a charged lepton and a neutrino  $(H^{\pm} \to \ell^{\pm}\nu)$ depend identically on the neutrino masses and mixings in the two models. We quantify the impact of the recent measurement of  $\sin^2 2\theta_{13}$ , which plays a crucial role in determining the magnitude of the branching ratio of  $H^{\pm} \to e^{\pm}\nu$  for the case of a normal neutrino mass ordering if the lightest neutrino mass  $m_0 < 10^{-3} \text{ eV}$ . We also discuss the sizeable dependence of  $H^{\pm} \to \mu^{\pm}\nu$  and  $H^{\pm} \to \tau^{\pm}\nu$  on  $\sin^2 \theta_{23}$ , which would enable information to be obtained on  $\sin^2 \theta_{23}$  and the sign of  $\Delta m_{31}^2$  if these decays are measured. Such information would help neutrino oscillation experiments to determine the CP-violating phase  $\delta$ .

PACS numbers: 14.80.Fd, 12.60.Fr, 14.60.Pq

<sup>\*</sup>Electronic address: a.g.akeroyd@soton.ac.uk

<sup>&</sup>lt;sup>†</sup>Electronic address: S.Moretti@soton.ac.uk

<sup>&</sup>lt;sup>‡</sup>Electronic address: sugiyama@cc.kyoto-su.ac.jp

### I. INTRODUCTION

The ATLAS [1] and CMS [2] experiments at the CERN Large Hadron Collider (LHC) have discovered a new boson with a mass of approximately 125 GeV. The measurements of its branching ratios (BRs) are consistent (within experimental error) with those predicted by the Higgs boson [3] of the Standard Model (SM). Current LHC data [4] also suggests that the new particle's spin and parity are compatible with the values expected for the SM Higgs boson. It is now widely believed that this discovery corresponds to a fundamental scalar particle with a vacuum expectation value (vev) i.e. it is a species of Higgs boson. Consequently, there is increased motivation to search for additional scalars which would belong to an extension of the SM with a non-minimal Higgs sector. Such models might also provide a mechanism for the generation of neutrino mass. Although the solitary Higgs boson in the SM can provide a Dirac mass term for the observed neutrinos by assuming the existence of three generations of right-handed neutrinos, such a mechanism would not be testable at the LHC. Extensions of the Higgs sector of the SM may involve an additional  $SU(2)_L$ -multiplet of scalar fields whose vev solely provides neutrino masses. We refer to these scalar fields as "neutrinophilic scalars". In this paper we will consider two such models which are potentially testable because they predict neutrinophilic charged scalars  $(H^{\pm})$  which might be light enough to be discovered at the LHC.

Neutrinos may obtain a Majorana mass via the vev of a neutral Higgs boson in an isospin triplet representation [5–9]. A particularly simple implementation of this mechanism of neutrino mass generation is the "Higgs Triplet Model" (HTM) in which the SM Lagrangian is augmented solely by an SU(2)<sub>L</sub>-triplet of scalar particles (denoted by  $\Delta$ ) with hypercharge Y = 2 [5, 8, 9]. In the HTM there are three electrically neutral Higgs scalars:  $h^0$  and  $H^0$ are CP-even, and  $A^0$  is CP-odd. These scalar eigenstates are mixtures of the doublet and triplet neutral fields, but the mixing angle is very small in most of the parameter space of the HTM because of the hierarchy of the vevs,  $v_{\Delta} \ll v$ , where v(= 246 GeV) is the vev of the neutral doublet field, and  $v_{\Delta}$  is the vev of the triplet field. There are also electrically charged scalars: a doubly charged scalar  $(H^{\pm\pm})$  and a singly charged scalar  $(H^{\pm})$ .

The Higgs sector of the SM may be extended with a second  $SU(2)_L$ -doublet scalar field of hypercharge Y = 1 (denoted by  $\Phi_{\nu}$ ) which has a Yukawa interaction only with right-handed neutrinos. The phenomenology is discussed in Ref. [10] for the case where the right-handed neutrinos also have their Majorana mass terms [11]. If right-handed neutrinos do not have Majorana masses [12–14] then the neutrinos are Dirac fermions, and their mass matrix  $(m_D)_{i\ell}$ is solely given by a product of new Yukawa coupling matrix  $(y_{\nu})_{i\ell}$  and the vev  $v_{\nu}$  of the second scalar doublet. The vev  $v_{\nu}$  is generated via spontaneous breaking of a global symmetry in Ref. [12] while it is obtained via soft-breaking of a global symmetry in Refs. [13, 14]. We refer to the model of Dirac neutrinos in Refs. [13, 14] as the "neutrinophilic Two Higgs Doublet Model" ( $\nu$ 2HDM). Like the HTM, the  $\nu$ 2HDM also predicts three electrically neutral Higgs scalars (two being CP-even, and one being CP-odd), as well as a singly charged scalar.

In the context of both the HTM and the  $\nu$ 2HDM the simplest candidate for the observed boson at ~ 125 GeV would be the lightest CP-even  $h^0$ . This scalar eigenstate has BRs which are very similar to those of the SM Higgs boson in most of the parameter space of the two models with  $v_{\Delta}, v_{\nu} \ll v$ . At present, the measured BRs of the 125 GeV boson are fully consistent with those of the Higgs boson of the SM. The current experimental errors allow deviations from the BRs of the SM Higgs boson of the order of 20% to 30%. The decay channel to two photons is sensitive to the virtual effects of  $H^{\pm}$  and  $H^{\pm\pm}$  [15–20], and the measurement of this decay now constrains the parameters of the scalar potentials in the above models, especially the mass of  $H^{\pm\pm}$  and the trilinear coupling  $h^0 H^{++} H^{--}$  in the HTM. The result of the ATLAS experiment [21] with all the data taken at  $\sqrt{s} = 7 \text{ TeV}$ and  $\sqrt{s} = 8 \text{ TeV}$  is  $R_{\gamma\gamma} = 1.65 \pm 0.24 (\text{stat})^{+0.25}_{-0.18} (\text{syst})$ , where  $R_{\gamma\gamma} = 1$  for the SM Higgs boson. The CMS experiment measures  $R_{\gamma\gamma} = 0.78 \pm 0.27$  with a Multi-Variate-Analysis and  $R_{\gamma\gamma} = 1.11 \pm 0.31$  with a cut-based analysis [22]. If future measurements show a statistically significant deviation from  $R_{\gamma\gamma} = 1$ , then this result could be readily explained by the presence of charged scalars.

The HTM and the  $\nu$ 2HDM provide identical dependences of the partial decay widths for  $H^{\pm\pm} \rightarrow \ell^{\pm}\nu$  on the six neutrino oscillation parameters and the unknown mass of the lightest neutrino, where the main uncertainty comes from the latter parameter. Quantitative studies were performed in the context of the HTM in Ref. [23], and in the  $\nu$ 2HDM in Refs. [13, 14]. In the HTM (in which the neutrinos are Majorana particles) the prediction for BR( $H^{\pm} \rightarrow \ell^{\pm}\nu$ ) is of particular importance because its value does not depend on the two unknown Majorana phases in the neutrino mass matrix. This result is in contrast to the prediction for BR( $H^{\pm\pm} \rightarrow \ell^{\pm}\ell^{\pm}$ ) in the HTM, which *does* depend on the values of the Majorana phases and thus such BRs have more uncertainty. Consequently, if a  $H^{\pm\pm}$  and  $H^{\pm}$  were discovered at the LHC, a measurement of BR( $H^{\pm} \rightarrow \ell^{\pm}\nu$ ) would provide a more robust means of determining whether the mass of the neutrinos arose solely from a triplet vev  $v_{\Delta}$  (which is the case in the HTM), or from a combination of mechanisms which may or may not include a triplet vev.

In this work we study the dependence of  $BR(H^{\pm} \rightarrow \ell^{\pm}\nu)$  on the neutrino oscillation parameters, in particular the mixing angles  $\sin^2 2\theta_{13}$  and  $\sin^2 \theta_{23}$  of  $U_{MNS}$ . Previous studies [13, 14, 23] considered the dependence of  $BR(H^{\pm} \rightarrow \ell^{\pm}\nu)$  on these parameters by scanning over their allowed ranges and presenting the results as scatter plots. The aim of the present work is to clarify the effect of varying each of these mixing angles individually, with special attention given to the impact of the recent measurement of  $\sin^2 2\theta_{13}$ . We also pay attention to the dependence on  $\sin^2 \theta_{23}$ , whose uncertainty (whether  $\sin^2 \theta_{23} > 0.5$  or  $\sin^2 \theta_{23} < 0.5$ ) might be the main hindrance in the determination of the CP-violating phase  $\delta$  in neutrino oscillation experiments.

Our work is organised as follows. In section II we briefly introduce the HTM and the  $\nu$ 2HDM, and discuss the ongoing measurements of the neutrino oscillation parameters. In section III we present our numerical results for BR $(H^{\pm} \rightarrow \ell^{\pm} \nu)$ . Conclusions are given in section IV.

#### II. THE HIGGS TRIPLET MODEL AND NEUTRINOPHILIC 2HDM

The HTM and the  $\nu$ 2HDM are models with a non-minimal Higgs sector in which the observed neutrinos obtain mass as a product of a Yukawa coupling and the vev of a new scalar field. The two models predict the same specific relationship between the neutrino parameters and the partial widths of the decay channels  $H^{\pm} \rightarrow \ell^{\pm}\nu$ . In this section we briefly introduce both models, and then summarise the current experimental status of the measurements of the neutrino parameters.

## A. HTM

In the HTM [5, 8, 9] a Y = 2 complex  $SU(2)_L$  isospin triplet of scalar fields,  $\mathbf{T} = (T_1, T_2, T_3)$ , is added to the SM Lagrangian. This model has the virtue of providing Majorana masses for the observed neutrinos without the introduction of  $SU(2)_L$  singlet neutrinos. The following  $SU(2)_L \otimes U(1)$  gauge-invariant Yukawa interaction is introduced:

$$\mathcal{L}_{\text{Yuk}}^{\text{HTM}} = -h_{\ell\ell'} L_{\ell}^T C i \sigma_2 \Delta L_{\ell'} + \text{h.c.}$$
(1)

Here  $h_{\ell\ell'}(\ell, \ell' = e, \mu, \tau)$  is a complex and symmetric coupling, C is the Dirac charge conjugation operator,  $\sigma_i(i = 1\text{-}3)$  are the Pauli matrices,  $L_\ell = (\nu_{\ell L}, \ell_L)^T$  is a left-handed lepton doublet, and  $\Delta$  is a 2 × 2 representation of the Y = 2 complex triplet fields:

$$\Delta = \mathbf{T} \cdot \frac{\sigma}{2} = T_1 \frac{\sigma_1}{2} + T_2 \frac{\sigma_2}{2} + T_3 \frac{\sigma_3}{2} = \begin{pmatrix} \Delta^+ / \sqrt{2} & \Delta^{++} \\ \Delta^0 & -\Delta^+ / \sqrt{2} \end{pmatrix},$$
(2)

where  $T_1 = (\Delta^{++} + \Delta^0)$ ,  $T_2 = i(\Delta^{++} - \Delta^0)$ , and  $T_3 = \sqrt{2} \Delta^+$ . A non-zero triplet vev  $v_{\Delta} \equiv \sqrt{2} \langle \Delta^0 \rangle$  arises from the minimisation of the scalar potential and leads to the following mass matrix for Majorana neutrinos:

$$(m_L)_{\ell\ell'} = \sqrt{2}h_{\ell\ell'}v_{\Delta}.$$
(3)

The most general  $\mathrm{SU}(2)_L \otimes \mathrm{U}(1)_Y$  invariant form of the scalar potential is given in Refs. [8, 24, 25] and a detailed study of the theoretical constraints on its parameters has been performed in Ref. [26]. The conservation of lepton number is broken by two units due to a soft-breaking term  $\mu \Phi^T i \sigma_2 \Delta^{\dagger} \Phi$  (here  $\mu$  is a dimensional coupling constant), which gives rise to  $v_{\Delta}$  and thus neutrino masses. This soft-breaking term might be suppressed by a radiative mechanism [27].

The direct connection between  $h_{\ell\ell'}$  and  $(m_L)_{\ell\ell'}$  in eq. (3) gives rise to phenomenological predictions for processes which depend on  $h_{\ell\ell'}$  (e.g. Ref. [24]) because  $(m_L)_{\ell\ell'}$  has been severely restricted by neutrino oscillation measurements [28–38]. One can write  $h_{\ell\ell'}$  in terms of the Maki-Nakagawa-Sakata (MNS) matrix  $U_{\rm MNS}$  [39] and the diagonalised neutrino mass matrix as follows:

$$h_{\ell\ell'} = \frac{1}{\sqrt{2} v_{\Delta}} (m_L)_{\ell\ell'} = \frac{1}{\sqrt{2} v_{\Delta}} \Big[ U_{\text{MNS}}^* \operatorname{diag}(m_1, m_2 e^{i\phi_1}, m_3 e^{i\phi_2}) U_{\text{MNS}}^\dagger \Big]_{\ell\ell'}, \tag{4}$$

where  $\phi_1$  and  $\phi_2$  are the so-called Majorana phases. The MNS matrix is parametrised as

$$U_{\rm MNS} = \begin{pmatrix} 1 & 0 & 0 \\ 0 & c_{23} & s_{23} \\ 0 & -s_{23} & c_{23} \end{pmatrix} \begin{pmatrix} c_{13} & 0 & s_{13}e^{-i\delta} \\ 0 & 1 & 0 \\ -s_{13}e^{i\delta} & 0 & c_{13} \end{pmatrix} \begin{pmatrix} c_{12} & s_{12} & 0 \\ -s_{12} & c_{12} & 0 \\ 0 & 0 & 1 \end{pmatrix},$$
(5)

where  $s_{ij}$  and  $c_{ij}$  denote  $\sin \theta_{ij}$  and  $\cos \theta_{ij}$ , respectively.

Clearly the decay widths of  $H^{\pm\pm} \to \ell^{\pm} \ell'^{\pm}$  depend on  $h_{\ell\ell'}$  through eq. (1). The first quantitative studies of BR $(H^{\pm\pm} \to \ell^{\pm} \ell'^{\pm})$  in the HTM were performed in Ref. [25], with further studies in Refs. [23, 40–42]. Importantly, BR $(H^{\pm\pm} \to \ell^{\pm} \ell'^{\pm})$  depends on the two

unknown Majorana phases and the absolute mass of the lightest neutrino i.e. parameters which cannot be probed in neutrino oscillation experiments. Thus information on such parameters can be obtained if  $BR(H^{\pm\pm} \to \ell^{\pm} \ell'^{\pm})$  are measured [41]. A study on the relation between  $BR(H^{\pm\pm} \to \ell^{\pm} \ell'^{\pm})$  and neutrinoless double beta decay was performed in Ref. [43].

A distinctive signal of the HTM would be the observation of  $H^{\pm\pm}$ , whose mass  $(m_{H^{\pm\pm}})$ may be of the order of the electroweak scale. Such particles could be produced with sizeable rates at hadron colliders through the processes  $q\bar{q} \to \gamma^*, Z^* \to H^{++}H^{--}$  [44–48] and  $q'\bar{q} \to W^* \to H^{\pm\pm}H^{\mp}$  [40, 44, 49]. Direct searches in these channels have been carried out by the ATLAS [50] and CMS collaborations [51], using about 5 fb<sup>-1</sup> of data at  $\sqrt{s} = 7$  TeV. The strongest limits are for the channels  $H^{\pm\pm} \to \ell^{\pm}\ell'^{\pm}$  where  $\ell, \ell'$  is  $e \text{ or } \mu$ . For the case of BR $(H^{\pm\pm} \to \ell^{\pm}\ell'^{\pm}) = 100\%$ , lower bounds of the order  $m_{H^{\pm\pm}} > 400$  GeV have been derived. For BR $(H^{\pm\pm} \to \ell^{\pm}\ell'^{\pm}) = 1\%$ . At present there have been no direct searches for the decay mode  $H^{\pm\pm} \to W^{\pm}W^{\pm(*)}$ , which is the dominant decay for  $v_{\Delta} > 1$  MeV. However, since  $H^{\pm\pm} \to W^{\pm}W^{\pm(*)}$  would also give rise to a multi-lepton signature with same-sign leptons, the study in Ref. [52] applies the selection cuts for a search for same-sign leptons in Ref. [53] to the case of  $H^{\pm\pm} \to W^{\pm}W^{\pm(*)}$  and obtains the lower bound  $m_{H^{\pm\pm}} > 60$  GeV. If  $m_{H^{\pm\pm}} > m_{H^{\pm}}$  then the decay  $H^{\pm\pm} \to H^{\pm}W^{\pm*}$  can be dominant, even for relatively small mass splittings  $m_{H^{\pm\pm}} - m_{H^{\pm}}$ . At present there has been no direct search in this channel.

In this work we will study in detail the branching ratios of the leptonic decays of the singly charged Higgs,  $\mathrm{BR}_{\ell\nu} \equiv \sum_i \mathrm{BR}(H^{\pm} \to \ell^{\pm}\nu_i)$ . We assume the scenario of  $v_{\Delta} < 0.1 \,\mathrm{MeV}$  for which  $\sum_{\ell} \mathrm{BR}_{\ell\nu} \sim 1$ , with  $\mathrm{BR}(H^{\pm} \to tb)$  and  $\mathrm{BR}(H^{\pm} \to WZ)$  (which are  $\propto v_{\Delta}^2$ ) being negligible (see e.g. Ref. [23]). In order to avoid decays of the form  $H^{\pm} \to H^0 W^*$  [23, 25, 40, 54, 55] and  $H^{\pm} \to H^{\pm\pm} W^*$  [56] (which can be dominant in the HTM) we assume  $m_{H^{\pm}} \simeq m_{H^0} \simeq m_{H^{\pm\pm}}$ . Since the vertex  $H^{\pm}tb$  is suppressed by  $v_{\Delta}$  the decay width for  $t \to H^{\pm}b$  with  $m_{H^{\pm}} < m_t - m_b$  is negligible, and thus searches at the LHC in this channel will have no sensitivity. There were searches at the CERN LEP experiment for  $e^+e^- \to H^+H^-$  with  $H^{\pm} \to \tau^{\pm}\nu$ , in which the limit  $m_{H^{\pm}} \gtrsim 90 \,\mathrm{GeV}$  was derived [57]. For the decay channels  $H^{\pm} \to e^{\pm}\nu$  and  $H^{\pm} \to \mu^{\pm}\nu$ , the limits from explicit searches at LEP for sleptons  $\tilde{\ell}$  in supersymmetric models can be applied [58] (i.e. searches for  $e^+e^- \to \tilde{\ell}^+\tilde{\ell}^-$  with  $\tilde{\ell}^{\pm} \to \ell^{\pm}\chi_1^0$  for  $\ell^{\pm} = e^{\pm}, \mu^{\pm}$ , where  $\chi_1^0$  is the lightest neutralino which appears as missing energy). Again, these limits can be satisfied by  $m_{H^{\pm}} \gtrsim 90 \,\mathrm{GeV}$ .

Previous studies of  $BR_{\ell\nu}$  in the HTM have been performed in Ref. [23]. The partial width of  $H^{\pm} \to \ell^{\pm}\nu_i$  is determined from eq. (1) and is proportional to  $|(U_{\text{MNS}}^T h)_{i\ell}|^2$ . After summing over the three mass eigenstates of neutrinos, the summed partial width  $\Gamma(H^{\pm} \to \ell^{\pm}\nu)$  is given by

$$\Gamma(H^{\pm} \to \ell^{\pm} \nu) = \frac{m_{H^{\pm}}}{8\pi} \left(h^{\dagger} h\right)_{\ell\ell} = \frac{m_{H^{\pm}}}{16\pi v_{\Delta}^2} \left(m_L^{\dagger} m_L\right)_{\ell\ell}.$$
(6)

Note that the summation ensures that the dependence on the Majorana phases vanishes, unlike the case for  $\Gamma(H^{\pm\pm} \to \ell^{\pm}\ell^{\pm})$ , and this notable result was first pointed out in Ref. [23].

Explicit forms of  $(m_L^{\dagger}m_L)_{\ell\ell}$  are given by

$$(m_L^{\dagger}m_L)_{ee} = m_1^2 + s_{13}^2 \Delta m_{31}^2 + s_{12}^2 c_{13}^2 \Delta m_{21}^2 \tag{7}$$

$$= m_3 + c_{13}\Delta m_{13} + s_{12}c_{13}\Delta m_{21}, \qquad (8)$$
$$(m_L^{\dagger}m_L)_{\mu\mu} = m_1^2 + s_{23}^2c_{13}^2\Delta m_{31}^2 + (c_{12}^2c_{23}^2 + s_{12}^2s_{23}^2s_{13}^2)\Delta m_{21}^2$$

$$-2c_{12}s_{12}c_{23}s_{23}s_{13}\Delta m_{21}^{2}\cos\delta \qquad (9)$$

$$= m_{3}^{2} + (1 - s_{23}^{2}c_{13}^{2})\Delta m_{13}^{2} + (c_{12}^{2}c_{23}^{2} + s_{12}^{2}s_{23}^{2}s_{13}^{2})\Delta m_{21}^{2} \qquad (9)$$

$$-2c_{12}s_{12}c_{23}s_{23}s_{13}\Delta m_{21}^2\cos\delta, \quad (10)$$
$$(m_L^{\dagger}m_L)_{\tau\tau} = m_1^2 + c_{23}^2c_{13}^2\Delta m_{31}^2 + (c_{12}^2s_{23}^2 + s_{12}^2c_{23}^2s_{13}^2)\Delta m_{21}^2$$

$$+ 2c_{12}s_{12}c_{23}s_{23}s_{13}\Delta m_{21}^2\cos\delta \qquad (11)$$
  
=  $m_3^2 + (1 - c_{23}^2c_{13}^2)\Delta m_{13}^2 + (c_{12}^2s_{23}^2 + s_{12}^2c_{23}^2s_{13}^2)\Delta m_{21}^2$ 

$$+ 2c_{12}s_{12}c_{23}s_{23}s_{13}\Delta m_{21}^2\cos\delta, \quad (12)$$

where  $\Delta m_{ij}^2 \equiv m_i^2 - m_j^2$ . The effect of the CP-violating phase  $\delta$  is negligible [59] because it appears with  $s_{13}\Delta m_{21}^2$ , which is much smaller than  $|\Delta m_{31}^2|$  (with an  $\mathcal{O}(1)$  coefficient) in the second term in the right hand-side of eqs. (9)-(12).

In the HTM the production process  $q'\overline{q} \to W \to H^{\pm\pm}H^{\mp}$  affords the best detection prospects for  $H^{\pm} \to \ell^{\pm}\nu$  for a given  $m_{H^{\pm}}$ . This mode (with  $m_{H^{\pm\pm}} = m_{H^{\pm}}$ ) has already been taken into account in the search for  $H^{\pm\pm}$  by the CMS collaboration in Ref. [51]. To our knowledge there has not been a dedicated search for  $q\overline{q} \to \gamma, Z \to H^+H^-$  at the LHC, and we are not aware of a simulation of the detection prospects for  $\sqrt{8}$  TeV and  $\mathcal{L} \simeq 20$  fb<sup>-1</sup>.

# B. $\nu$ 2HDM

In the  $\nu$ 2HDM, the SM is extended with three right-handed gauge singlet fermions  $\nu_{iR}$ and a second scalar SU(2)<sub>L</sub>-doublet  $\Phi_{\nu} = (\phi_{\nu}^+, \phi_{\nu}^0)^T$ , which is in the same representation as  $\Phi$  under the SM gauge group. A global U(1) symmetry is imposed, under which  $\Phi_{\nu}$  and the three  $\nu_{iR}$  have charge +1 and all the other fields are uncharged [13]. The following Yukawa interaction is added to that of the SM:

$$\mathcal{L}_{\text{Yuk}}^{\nu 2\text{HDM}} = (y_{\nu})_{i\ell} \,\overline{\nu_{iR}} \,\Phi_{\nu}^T \, i\sigma_2 \, L_{\ell} + \text{h.c.}, \tag{13}$$

where  $(y_{\nu})_{i\ell}$  is the 3 × 3 matrix of Yukawa coupling constants for neutrinos. Note that the U(1) symmetry forbids Majorana mass terms  $\frac{1}{2}m_{iR}(\nu_{iR})^T C \nu_{iR}$ . If the global U(1) symmetry is softly broken only by  $m_{12}^2 \Phi^{\dagger} \Phi_{\nu}$  [13], there arises a vev  $v_{\nu} \equiv \sqrt{2} \langle \phi_{\nu}^0 \rangle$  and lepton number is conserved.<sup>1</sup> The smallness of the neutrino masses can be naturally understood if the soft-breaking term is generated at the loop level [60, 61]. Then,  $\nu_{\ell L}$  and  $\nu_{iR}$  become three Dirac neutrinos whose mass matrix is simply given by

$$(m_D)_{i\ell} = (y_\nu)_{i\ell} \frac{v_\nu}{\sqrt{2}}.$$
 (14)

<sup>&</sup>lt;sup>1</sup> Since the Majorana mass terms of the right-handed neutrinos also softly break the global U(1) symmetry, it may be better to impose by hand the conservation of the lepton number on the Lagrangian.

One can take  $\nu_{iR}$  as the right-handed components of the mass eigenstates  $\nu_i$  without loss of generality, which leads to the following expression:

$$(y_{\nu})_{i\ell} = \frac{\sqrt{2}}{v_{\nu}} (m_D)_{i\ell} = \frac{\sqrt{2}}{v_{\nu}} \left[ \text{diag}(m_1, m_2, m_3) U_{\text{MNS}}^{\dagger} \right]_{i\ell}.$$
 (15)

The charged Higgs  $H^-$  in the  $\nu$ 2HDM decays into  $\ell_L \overline{\nu_R}$  while  $H^-$  in the HTM decays into  $\ell_L \nu_L$ . The partial decay widths for  $H^{\pm} \to \ell^{\pm} \nu$  (summed over all the neutrino species) are calculated as

$$\Gamma(H^{\pm} \to \ell^{\pm} \nu) = \frac{m_{H^{\pm}}}{16\pi} \left( y^{\dagger}_{\nu} y_{\nu} \right)_{\ell\ell} = \frac{m_{H^{\pm}}}{8\pi v_{\nu}^2} \left( m^{\dagger}_D m_D \right)_{\ell\ell}.$$
(16)

It is evident that  $(m_D^{\dagger}m_D)_{\ell\ell'} = (m_L^{\dagger}m_L)_{\ell\ell'}$  with eqs. (4) and (15), and explicit expressions are presented in eqs. (7)-(12). Thus, the dependence of  $\Gamma(H^{\pm} \to \ell^{\pm}\nu)$  on the neutrino parameters is identical in both the HTM and the  $\nu$ 2HDM. Previous studies of BR<sub> $\ell\nu$ </sub> in the  $\nu$ 2HDM have been performed in Ref. [13]. Detection prospect of  $H^{\pm}$  at LHC is discussed in Ref. [14].

In the  $\nu$ 2HDM, the cross section for  $q\bar{q} \rightarrow \gamma, Z \rightarrow H^+H^-$  is larger than that in the HTM by a factor of 2.7. This is a consequence of the different isospin of  $H^{\pm}$   $(I_3 = 0)$  in the HTM and  $H^{\pm}$   $(I_3 = \pm 1/2)$  in the  $\nu$ 2HDM. Hence the detection prospects in the channel  $q\bar{q} \rightarrow \gamma, Z \rightarrow H^+H^-$  are significantly better in the  $\nu$ 2HDM than in the HTM, as emphasised in Ref. [14].

## C. Neutrino oscillation parameters

As shown above, the decay widths of  $H^{\pm} \rightarrow \ell^{\pm} \nu$  depend on the neutrino parameters. Neutrino oscillation experiments involving solar [28], atmospheric [29], accelerator [30–32], and reactor neutrinos [33–38] are sensitive to the mass-squared differences and the mixing angles, and give the following preferred values and ranges:

$$\Delta m_{21}^2 \simeq 7.5 \times 10^{-5} \text{eV}^2, \quad |\Delta m_{31}^2| \simeq 2.3 \times 10^{-3} \text{eV}^2,$$
(17)

$$\sin^2 2\theta_{12} \simeq 0.85$$
,  $0.4 \lesssim s_{23}^2 \lesssim 0.6$ ,  $0.07 \lesssim \sin^2 2\theta_{13} \lesssim 0.11$ , (18)

where  $\theta_{12}$ ,  $\theta_{13} < \pi/4$ . We use these values in our numerical analysis unless otherwise mentioned. Varying  $|\Delta m_{31}^2|$ ,  $\Delta m_{21}^2$  and  $\sin^2 2\theta_{12}$  within their allowed ranges only causes a very small error in BR<sub> $\ell\nu$ </sub> e.g. the value of BR<sub> $e\nu$ </sub> in our analysis with  $m_1 \simeq 0$  ( $\Delta m_{31}^2 > 0$ ) has about a 10 % error in total from varying them, while the effect of varying  $\sin^2 2\theta_{13}$  (which we will study in detail) is much larger. Information on the mass  $m_0$  of the lightest neutrino and the Majorana phases cannot be obtained from neutrino oscillation experiments. This is because the oscillation probabilities are independent of these parameters, not only in vacuum but also in matter. If  $m_0 \gtrsim 0.2 \,\text{eV}$ , a future <sup>3</sup>H beta decay experiment [62] can measure  $m_0$ . Experiments which seek neutrinoless double beta decay (See e.g., Ref. [63] for a review) are only sensitive to a combination of neutrino masses and phases when neutrinos are Majorana fermions.

The value of  $\delta$  in completely unknown. Measurement of  $\delta$  is a main goal of oscillation experiments with accelerator neutrinos [64–67]. The measurement uses appearance modes (e.g.  $\nu_{\mu} \rightarrow \nu_{e}$ ) whose dominant terms are controlled by  $s_{23}^2$  and  $\sin^2(2\theta_{13})$ . Since this CP-violating

parameter is extracted by comparing measurements with a neutrino beam and an antineutrino beam (not on the anti-Earth), the measurement of  $\delta$  is affected by the sign of  $\Delta m_{31}^2$ due to the effect of the Earth's matter on the oscillations.

Since the sign of  $\Delta m_{31}^2$  is also undetermined at present, distinct neutrino mass spectrums are possible. The case with  $\Delta m_{31}^2 > 0$  is referred to as *Normal mass ordering* (NO) where  $m_1 < m_2 < m_3$  and the case with  $\Delta m_{31}^2 < 0$  is known as *Inverted mass ordering* (IO) where  $m_3 < m_1 < m_2$ . The sign of  $\Delta m_{31}^2$  can be determined by long baseline oscillation measurements (e.g. in the NOvA experiment [65]) and precise measurements of the oscillations of atmospheric neutrinos (e.g. with the Hyper-Kamiokande [66]).

An important recent result is the knowledge that the small mixing angle  $\theta_{13}$  is now known to be significantly different from zero. The nonzero value of  $\theta_{13}$  makes the measurement of leptonic CP-violation possible (which depends on  $s_{13} \sin \delta$ , as can be seen from Eq. (5)) at future experiments. Reactor experiments probe the probability of the disappearance of antielectron neutrinos ( $\overline{\nu}_e$ ), a process which is sensitive to  $\sin^2 2\theta_{13}$ . The Daya Bay collaboration has obtained the value  $\sin^2 2\theta_{13} = 0.089 \pm 0.010 \pm 0.005$  [34]; the RENO collaboration has obtained  $\sin^2 2\theta_{13} = 0.113 \pm 0.013 \pm 0.014$  [35]; the Double Chooz collaboration has obtained  $\sin^2 2\theta_{13} = 0.109 \pm 0.030 \pm 0.025$  (with a Gadolinium analysis) [36] and  $\sin^2 2\theta_{13} =$  $0.097 \pm 0.034 \pm 0.034$  (with an analysis which captures neutrons on hydrogen) [37]. Long baseline experiments search for the appearance of  $\nu_e$  from a beam of  $\nu_{\mu}$ , and this process is sensitive to the combination  $s_{23}^2 \sin^2 2\theta_{13}$ . Assuming  $\theta_{23} = \pi/4$ , T2K has obtained  $\sin^2 2\theta_{13} =$  $0.088^{+0.049}_{-0.034}$  [32] (See also a preliminary update [68]). The NOvA experiment [69] will also measure  $s_{23}^2 \sin^2 2\theta_{13}$ . The ultimate precision is expected to be about 0.005 at 68% confidence level (c.l.) at the Daya Bay (see e.g. Ref. [70]).

The mixing angle  $\sin \theta_{23}$  is known to be almost maximal. The currently preferred  $2\sigma$  range is  $0.4 \leq s_{23}^2 \leq 0.6$  [29]. Long baseline experiments [64, 65] will further improve the precision in the determination of  $s_{23}^2$  by studying the survival probability of  $\nu_{\mu}$ , which is proportional to  $\sin^2 2\theta_{23}$ . However, if  $\theta_{23}$  deviates enough from  $\pi/4$ , there are two possible values of  $\theta_{23}$  which give the same value of  $\sin^2 2\theta_{23}$ . For example,  $s_{23}^2 = 0.4$  and 0.6 are obtained for  $\sin^2 2\theta_{23} = 0.96$ ; this gives about  $\pm 20\%$  uncertainty in appearance probabilities (e.g.  $\nu_{\mu} \rightarrow \nu_{e}$ ) which will be used to measure  $\delta$ . The ambiguity (the "octant degeneracy") on whether  $s_{23}^2 > 0.5$  or not can be resolved by precise measurement of the atmospheric neutrino (e.g. with the Hyper-Kamiokande experiment [66]). It is also possible to resolve the ambiguity by e.g. utilising the complementarity of reactor and long baseline experiments [71].

# III. BR $(H^{\pm} \rightarrow \ell^{\pm} \nu)$ IN THE HTM AND IN THE NEUTRINOPHILIC 2HDM

The dependence of  $BR_{\ell\nu}$  on the neutrino parameters has been studied in Ref. [23] in the context of the HTM, and in Ref. [13] in the context of the  $\nu$ 2HDM. Both studies are in agreement, and present  $BR_{\ell\nu}$  as functions of the lightest neutrino mass  $(m_0)$  for both orderings of neutrino masses. In Refs. [13, 23] the BRs of the leptonic decay channels of  $H^{\pm}$  were displayed as scatter plots in which the neutrino mixing angles and mass differences were varied over the allowed intervals. From those studies it is not clear which values of  $s_{23}^2$ and  $\sin^2 2\theta_{13}$  correspond to the upper and lower limits of the allowed regions of the BRs. Correlations of BRs with respect to the neutrino parameters are not also clear. In this work we clarify the effect of varying  $s_{23}^2$  and  $\sin^2 2\theta_{13}$  individually, and quantify the impact of the recent measurement of  $\sin^2 2\theta_{13}$  on the leptonic BRs of  $H^{\pm}$ . Where comparison is possible our results are in agreement with those in Refs. [13, 23]. As explained earlier, we only consider the parameter space of  $v_{\Delta}(v_{\nu}) < 0.1 \,\text{MeV}$  for which  $\sum_{\ell} \text{BR}_{\ell\nu} \sim 1$ . Thus the dependence of  $\text{BR}_{\ell\nu}$  on  $m_{H^{\pm}}$  drops out, but for definiteness we fix  $m_{H^{\pm}} = 500 \,\text{GeV}$  (200 GeV) in the HTM ( $\nu$ 2HDM). Since we assume  $m_{H^{\pm}} = m_{H^{\pm\pm}}$  in the HTM, the choice of  $m_{H^{\pm}} = 500 \,\text{GeV}$ is necessary in order to comfortably satisfy current limits on  $m_{H^{\pm\pm}}$  from direct searches for  $H^{\pm\pm} \rightarrow \ell^{\pm}\ell^{\pm}$  at the LHC [50, 51]. We also fix  $v_{\Delta}(v_{\nu}) = 1000 \,\text{eV}$ . Although  $\text{BR}_{\ell\nu}$ is not sensitive to the exact value of  $v_{\Delta}(v_{\nu})$  for  $v_{\Delta}(v_{\nu}) < 0.1 \,\text{MeV}$ , contributions of the scalars  $H^{\pm\pm}$  (in the HTM) and  $H^{\pm}$  to lepton-flavour-violating decays such as  $\mu \rightarrow eee$  and  $\tau \rightarrow \ell\ell\ell$  (in the HTM), and  $\mu \rightarrow e\gamma$  are sensitive to the value [13, 25, 72]. Constraints from these decays are satisfied for  $v_{\Delta} \gtrsim 1000 \,\text{eV}$ , and so we fix  $v_{\Delta}(v_{\nu}) = 1000 \,\text{eV}$ .

In Fig. 1 (upper panel) for the normal mass ordering where  $m_0 = m_1$ , we plot  $BR_{e\nu}$  with light (red) lines and  $BR_{\mu\nu}$  with a dark (blue) line as functions of  $m_0$  for four different values of  $\sin^2 2\theta_{13}$ :

 $\sin^{2} 2\theta_{13} = 0.11 \qquad \text{(the upper limit at about 95\% c.l., a dashed line),} \\ \sin^{2} 2\theta_{13} = 0.09 \qquad \text{(the experimental central value, solid lines),} \\ \sin^{2} 2\theta_{13} = 0.07 \qquad \text{(the lower limit at about 95\% c.l., a dot-dashed line),} \\ \sin^{2} 2\theta_{13} = 0 \qquad \text{(which is now excluded, a dotted line).} \end{aligned}$ 

The values  $\sin^2 2\theta_{13} = 0.11$ , 0.09, and 0.07 correspond to  $s_{13}^2 = 0.028$ , 0.023, and 0.018, respectively. The maximal mixing  $s_{23}^2 = 0.5$  is used, and all other neutrino parameters are fixed as in eq. (18). For this choice of  $s_{23}^2$ , one has  $BR_{\mu\nu} \approx BR_{\tau\nu}$ , a result which is due to an approximate  $\mu$ - $\tau$  exchange symmetry of  $U_{MNS}$ . Since  $BR_{\mu\nu}$  and  $BR_{\tau\nu}$  are not very sensitive to  $\sin^2 2\theta_{13}$ , we used only  $\sin^2 2\theta_{13} = 0.09$  for  $BR_{\mu\nu}$ . They are much more sensitive to  $s_{23}$ . For  $m_0 < 10^{-2} \,\text{eV}$  it can be seen that  $BR_{e\nu}$  is very sensitive to the value of  $\sin^2 2\theta_{13}$ . This can be understood from the explicit expression for  $(m_L^{\dagger}m_L)_{ee}$  in eq. (7), in which the term  $s_{13}^2 \Delta m_{31}^2$  can be the dominant one for  $s_{13}^2 \gtrsim 0.01$  and  $m_1 \lesssim 5 \times 10^{-3} \,\text{eV}$ .

The shaded region in Fig. 1 (upper panel) between the curves for  $\sin^2 2\theta_{13} = 0.07$  and 0.11 corresponds to the allowed region of  $BR_{e\nu}$  at about 95% c.l. The lowest value is  $BR_{e\nu} \simeq 2.7\%$ , and is obtained for  $\sin^2 \theta_{13} = 0.07$  and  $m_0 < 10^{-3}$  eV. It is notable that this minimum  $BR_{e\nu}$  is considerably larger than the value  $BR_{e\nu} = 1\%$  which is obtained for the (now strongly disfavoured) case of  $\sin^2 2\theta_{13} = 0$ . Hence the measurement of  $\sin^2 2\theta_{13}$  has now disfavoured the parameter space of  $1\% < BR_{e\nu} < 2.7\%$ , and the minimum value of  $BR_{e\nu}$  is now three times larger than before for the case of the normal mass ordering. This result improves the detection prospects of the channel  $H^{\pm} \rightarrow e^{\pm}\nu$  at the LHC, and will be discussed in more detail below.

In Fig. 1 (lower panel) we show the  $m_0$ -dependence of BR<sub>e</sub> $\nu$  with a light (red) line and BR<sub>µν</sub> with dark (blue) lines for the case of the normal mass ordering, but this time we fix  $\sin^2 2\theta_{13} = 0.09$  and consider three different values of  $s_{23}^2$ :

$$s_{23}^2 = 0.6$$
 (the upper limit at about 95% c.l., a dashed line),  
 $s_{23}^2 = 0.5$  (maximal mixing, solid lines),  
 $s_{23}^2 = 0.4$  (the lower limit at about 95% c.l., a dot-dashed line).

Note that  $s_{23}^2$  does not appear in the expression for  $(m_L^{\dagger}m_L)_{ee}$  in eq. (7) and so BR<sub>e</sub> is completely insensitive to the value of  $s_{23}^2$ . Therefore in Fig .1 (lower panel) we plot BR<sub>e</sub> for  $s_{23}^2 = 0.5$  only. In contrast, BR<sub>µν</sub> and BR<sub>τν</sub> are quite sensitive to  $s_{23}^2$  e.g. for  $m_0 < 10^{-2} \,\text{eV}$ , where BR<sub>µν</sub> takes the values  $\simeq 57\%$ ,  $\simeq 48\%$  and  $\simeq 39\%$  for  $s_{23}^2 = 0.6$ , 0.5 and 0.4, respectively. Note that  $BR_{\tau\nu}$  for  $s_{23}^2 = 0.6$ , 0.5 and 0.4 are almost given by dot-dashed, solid and dashed curves of  $BR_{\mu\nu}$ , respectively. The case of  $s_{23}^2 > 0.5$  leads to  $BR_{\mu\nu} > BR_{\tau\nu}$ , while  $s_{23}^2 < 0.5$  leads to  $BR_{\mu\nu} < BR_{\tau\nu}$ . If  $BR_{\mu\nu} > 48\%$  is measured then this would require  $s_{23}^2 > 0.5$  and  $m_0 = m_1 \lesssim 10^{-2} \,\mathrm{eV}$ .

We now discuss the case of the inverted mass ordering where  $m_0 = m_3$ . Figure 2 (upper panel) is the analogue of Fig .1 (upper panel), and considers only two values of  $\sin^2 2\theta_{13}$ :  $\sin^2 2\theta_{13} = 0.11$  (approximately the 95% c.l. upper limit, a dashed line) and  $\sin^2 2\theta_{13} = 0$ (which is now excluded, a dotted line). Since the dominant contribution of  $\theta_{13}$  to the BRs comes from the combination  $c_{13}^2 \Delta m_{13}^2$  in eqs. (8), (10), and (12), one has the result that the BRs deviate by only a couple of percent when  $\sin^2 2\theta_{13} = 0.09$  and considering three different values of Fig. 1 (lower panel), again fixing  $\sin^2 2\theta_{13} = 0.09$  and considering three different values of  $s_{23}^2$  (=0.4, 0.5 and 0.6). Again one sees that the difference between BR<sub>µν</sub> and BR<sub>τν</sub> is determined by the deviation from maximal mixing for  $s_{23}^2$ . However, one has the result that  $s_{23}^2 > 0.5$  leads to BR<sub>τν</sub> > BR<sub>µν</sub> while  $s_{23}^2 < 0.5$  leads to BR<sub>τν</sub> < BR<sub>µν</sub>, which are opposite behaviours to those for the normal mass ordering. This result was not explicitly pointed out in Refs. [13, 23], and is due to the fact that dominant contributions of  $s_{23}^2$  to  $(m_L^{\dagger}m_L)_{\mu\mu}$  and  $(m_L^{\dagger}m_L)_{\tau\tau}$  come with  $\Delta m_{31}^2$ , whose sign is flipped depending on the neutrino mass ordering.

We now study the numerical value of the ratio of  $BR_{e\nu}$  and  $BR_{\mu\nu}$  as a function of  $m_0$ , for various values of  $\sin^2 2\theta_{13}$  and  $s_{23}^2$ . The ratio does not change even if other decay channels (such as  $H^{\pm} \to W^{\pm}Z$  for  $v_{\Delta}$   $(v_{\nu}) \gtrsim 0.1 \,\mathrm{MeV}$  and  $H^{\pm} \to W^{\pm}H^0$  for  $m_{H^{\pm}} > m_{H^0}$ ) have significant BRs. We note that the cross section for  $q\overline{q} \to H^+H^-$  depends on  $m_{H^{\pm}}$ , and approximate information on  $m_{H^{\pm}}$  can be obtained from the  $M_{T2}$  distribution of the signal, as shown in Ref. [14]. However, given the sizeable uncertainty in the extraction of  $m_{H^{\pm}}$ we propose to use the ratio of  $BR_{e\nu}$  and  $BR_{\mu\nu}$  in which this uncertainty essentially cancels out, thus enabling a more precise determination of the neutrino parameters. We note that there was no (explicit) quantitative study of this ratio in Refs. [13, 14, 23], although a qualitative discussion was given in Ref. [14]. In Fig. 3 (upper panel) we show  $BR_{e\nu}/BR_{\mu\nu}$ for a normal mass ordering. The central grey region corresponds to  $s_{23}^2 = 0.5$  and 0.07 < $\sin^2 2\theta_{13} < 0.11$ . The dashed line (dot-dashed line) corresponds to the largest (smallest) value of  $BR_{e\nu}/BR_{\mu\nu}$  for a given  $m_0$ , and is obtained for  $s_{23}^2 = 0.4(0.6)$  and  $\sin^2 2\theta_{13} = 0.11(0.07)$ . As expected, one can see that  $\sin^2 2\theta_{13}$  causes the most uncertainty in  $BR_{e\nu}/BR_{\mu\nu}$  for smaller values of  $m_0$ , while  $s_{23}^2$  gives the most uncertainty for larger  $m_0$ . Since the ratio changes monotonically in a wide range  $(0.05 \leq BR_{e\nu}/BR_{\mu\nu} \leq 0.9)$  with respect to  $m_0$ , a measurement of  $BR_{e\nu}/BR_{\mu\nu}$  would determine the value of  $m_0$ , which might be more difficult to obtain from  $H^{\pm\pm}$  decays alone due to the additional uncertainty from the Majorana phases. For example,  $BR_{e\nu}/BR_{\mu\nu} \simeq 0.3$  means  $m_0 \simeq 0.02 \,\text{eV}$  and  $\Delta m_{31}^2 > 0$ . In Fig. 3 (lower panel) we show  $BR_{\mu\nu}/BR_{e\nu}$  (i.e. the inverse of the ratio plotted in the upper panel of Fig. 3) for an inverted mass ordering. Again, the central grey region corresponds to  $s_{23}^2 = 0.5$  and  $0.07 < \sin^2 2\theta_{13} < 0.11$ . As expected, varying  $\sin^2 2\theta_{13}$  has very little effect on the ratio  $BR_{\mu\nu}/BR_{e\nu}$  for an inverted mass ordering. The maximum (minimum) value of  $BR_{\mu\nu}/BR_{e\nu}$ with a fixed  $m_0$  is again obtained for  $s_{23}^2 = 0.4(0.6)$  and  $\sin^2 2\theta_{13} = 0.11(0.07)$ . Hence a precise measurement of this ratio would provide simultaneous information on  $s_{23}^2$ ,  $m_0$  and the neutrino mass ordering. For example,  $BR_{\mu\nu}/BR_{e\nu} < 0.5$  indicates  $s_{23}^2 > 0.5$ ,  $m_0 \lesssim 0.01 \,\text{eV}$ , and  $\Delta m_{31}^2 < 0$ . If the ratio in a range 0.65-0.9 is observed one can obtain a lower bound on  $m_0$  (=  $m_3$ ).

We now discuss the phenomenology of  $H^{\pm}$  at the LHC by applying the above results to the

phenomenological discussion already given in Ref. [14]. In the  $\nu$ 2HDM the main production process of  $H^{\pm}$  is via  $q\bar{q} \rightarrow \gamma, Z \rightarrow H^{+}H^{-}$ . A simulation of the detection prospects of this process has been performed in Ref. [14], in which the signatures  $H^{+}H^{-} \rightarrow e^{+}e^{-}\nu\nu$ ,  $e^{\pm}\mu^{\mp}\nu\nu$  and  $\mu^{\pm}\mu^{\mp}\nu\nu$  were studied. Detection prospects are best for the case of an inverted neutrino mass ordering, because the sum of BR<sub>e</sub> and BR<sub>µ</sub> is always above 60%, while for the case of a normal mass ordering this sum of BRs can drop as low as 40%. By combining results for all three channels  $(e^+e^-\nu\nu, e^{\pm}\mu^{\mp}\nu\nu$  and  $\mu^+\mu^-\nu\nu)$ , detection at the  $5\sigma$  level in the  $\nu$ 2HDM for any choice of mass spectrum and mixing parameters was shown to be possible for  $m_{H^{\pm}} = 100 \text{ GeV}$  (300 GeV) with between 20 fb<sup>-1</sup> and 80 fb<sup>-1</sup> (57 fb<sup>-1</sup> and 450 fb<sup>-1</sup>) of integrated luminosity at  $\sqrt{s} = 14 \text{ TeV}$  [14]. Thus a signal could be possible in the early stages of the  $\sqrt{s} = 14 \text{ TeV}$  run of the LHC. In the HTM, 2.7 times larger integrated luminosity is required because of the different  $I_3$ .

For the region of  $m_0 < 10^{-3} \,\mathrm{eV}$  where the exact value of  $\sin^2 2\theta_{13}$  plays an important role for a normal mass ordering, the first signal of  $H^+H^-$  with  $m_{H^{\pm}} = 100 \text{ GeV}$  would come in the channel  $\mu^+\mu^-\nu\nu$  (for which between 10 fb<sup>-1</sup> and 80 fb<sup>-1</sup> of integrated luminosity would be necessary in the  $\nu$ 2HDM). The small value of BR<sub>e $\nu$ </sub> for  $m_0 < 10^{-3}$  eV ensures that detection of the  $H^+H^- \rightarrow e^+e^-\nu\nu$  signal would require very large (> 10<sup>4</sup> fb<sup>-1</sup>) integrated luminosities, which are possibly beyond the reach of an upgraded LHC. Reference [14] states that the detection of the channel  $e^{\pm}\mu^{\mp}\nu\nu$  for  $m_{\mu\pm} = 100 \,\text{GeV}$  would require integrated luminosities  $\simeq 650 \,\mathrm{fb}^{-1}$  in an optimistic case of  $\sin^2 2\theta_{13} \simeq 0.12$  (a region  $0 \le \sin^2 2\theta_{13} \lesssim 0.12$  is used in Ref. [14]). In a pessimistic case  $\sin^2 2\theta_{13} = 0$ , integrated luminosities of a several  $\times 10^3$  fb<sup>-1</sup> were required in the  $\nu$ 2HDM because of a smaller BR<sub>e $\nu$ </sub>. However, as already shown in Fig. 1, the lower bound on  $BR_{e\nu}$  have now been improved by a factor of three by virtue of the recent measurement of  $\sin^2 2\theta_{13}$ . The required luminosity to obtain a signal for  $e^{\pm}\mu^{\mp}\nu\nu$ for  $m_0 < 10^{-3} \,\mathrm{eV}$  has now been reduced to about 1000 fb<sup>-1</sup> even in a pessimistic case in the  $\nu$ 2HDM, which is well within the reach of an upgraded LHC. Of course, for  $m_0 > 10^{-3} \,\mathrm{eV}$ one sees from Fig. 1 that  $BR_{e\nu}$  starts to increase up to its maximum value of  $BR \sim 30\%$ , and thus signals in all three channels  $(H^+H^- \to e^+e^-\nu\nu, e^\pm\mu^\mp\nu\nu)$  and  $\mu^\pm\mu^\mp\nu\nu)$  would become a possibility with the envisaged integrated luminosities of the LHC.

The exact value of  $s_{23}^2$  plays a crucial role in determining how much integrated luminosity is required for discovery of  $H^{\pm}$ , because this parameter has a large effect on BR<sub>µν</sub> (which is easier to detect) and BR<sub>τν</sub>, unless the neutrinos are quasi-degenerate. If  $\sin^2 2\theta_{23} \simeq 1$ is precisely verified by long baseline experiments in the near future, then such a scenario would act to improve the predictions of BR<sub>µν</sub> and BR<sub>τν</sub>. Alternatively, if a significant deviation from  $\sin^2 2\theta_{23} = 1$  has been measured by long baseline experiments and  $H^{\pm}$  of the HTM or  $\nu$ 2HDM has been discovered at the LHC, then a measurement of BR( $H^{\pm} \rightarrow \mu^{\pm}\nu$ )/BR( $H^{\pm} \rightarrow e^{\pm}\nu$ ) could provide information on  $s_{23}^2$  (and the sign of  $\Delta m_{31}^2$ ) earlier than oscillation experiments, thereby removing the octant degeneracy. Such information would be helpful for CP-violation searches in future oscillation experiments.

## **IV. CONCLUSIONS**

We have studied the branching ratios (BRs) of  $H^{\pm} \to e^{\pm}\nu$ ,  $H^{\pm} \to \mu^{\pm}\nu$  and  $H^{\pm} \to \tau^{\pm}\nu$ in the context of the Higgs Triplet Model and the neutrinophilic Two-Higgs-Doublet Model. We went beyond the analyses of previous papers by quantifying the individual effect of the neutrino mixing angles  $\theta_{13}$  and  $\theta_{23}$  on the above BRs. We showed that the recent measurement of  $\sin^2 2\theta_{13} = 0.07 \cdot 0.11$  has important implications for BR $(H^{\pm} \to e^{\pm}\nu)$  in the case of a normal neutrino mass ordering. The above measurement of  $\sin^2 2\theta_{13}$  rules out (at about 95% c.l.) the previously allowed region of 1%  $< BR(H^{\pm} \rightarrow e^{\pm}\nu) < 2.7\%$ , while constraining the BR to lie in the region  $2.7\% < BR(H^{\pm} \rightarrow e^{\pm}\nu) < 30\%$ . This ensures that integrated luminosities of about 1000 fb<sup>-1</sup> (2700 fb<sup>-1</sup>) should be enough to observe a signal for  $q\bar{q} \rightarrow H^+H^- \rightarrow e^{\pm}\mu^{\mp}\nu\nu$  in the  $\nu$ 2HDM (HTM) at the upgraded LHC even if  $m_0 < 10^{-3} \,\text{eV}$ , where  $BR(H^{\pm} \rightarrow e^{\pm}\nu)$  has a minimum value.

We also showed that  $BR(H^{\pm} \to \mu^{\pm}\nu)$  and  $BR(H^{\pm} \to \tau^{\pm}\nu)$  can deviate by up to 20% depending on the value of  $s_{23}^2$ . For the case of  $s_{23}^2 > 0.5$  and a normal mass ordering one has the result  $BR(H^{\pm} \to \mu^{\pm}\nu) > BR(H^{\pm} \to \tau^{\pm}\nu)$ , while for  $s_{23}^2 < 0.5$  one has  $BR(H^{\pm} \to \mu^{\pm}\nu) < BR(H^{\pm} \to \tau^{\pm}\nu)$ . For the case of an inverted neutrino mass ordering one has the converse results. We proposed to use the ratio of  $BR_{e\nu}$  and  $BR_{\mu\nu}$  in which the uncertainty from  $m_{H^{\pm}}$  in the production cross section cancels out, thus enabling a more precise determination of the neutrino parameters than for the cases of using  $BR_{e\nu}$  and  $BR_{\mu\nu}$  alone. Accurate information on  $s_{23}$ ,  $m_0$  and the neutrino mass ordering could then be obtained, some of which might be difficult ( $m_0$  is impossible) to obtain at future neutrino oscillation experiments. Such information would be helpful for CP-violation searches in future oscillation experiments.

# Acknowledgements

We thank Koji Tsumura for a useful comment. S.M. is partially supported through the NExT institute. The work of H.S. was supported in part by JSPS KAKENHI Grant Number 23740210.

- [1] G. Aad *et al.* [ATLAS Collaboration], Phys. Lett. B **716**, 1 (2012).
- [2] S. Chatrchyan et al. [CMS Collaboration], Phys. Lett. B 716, 30 (2012).
- [3] F. Englert and R. Brout, Phys. Rev. Lett. 13, 321 (1964); P. W. Higgs, Phys. Lett. 12, 132 (1964); Phys. Rev. Lett. 13, 508 (1964); Phys. Rev. 145, 1156 (1966); G. S. Guralnik, C. R. Hagen and T. W. B. Kibble, Phys. Rev. Lett. 13, 585 (1964).
- [4] S. Chatrchyan *et al.* [CMS Collaboration], Phys. Rev. Lett. **110**, 081803 (2013); ATLAS Collaboration, ATLAS-CONF-2013-040.
- [5] W. Konetschny and W. Kummer, Phys. Lett. B **70**, 433 (1977).
- [6] R. N. Mohapatra and G. Senjanovic, Phys. Rev. Lett. 44, 912 (1980).
- [7] M. Magg and C. Wetterich, Phys. Lett. B 94, 61 (1980); G. Lazarides, Q. Shafi and C. Wetterich, Nucl. Phys. B 181, 287 (1981).
- [8] T. P. Cheng and L. F. Li, Phys. Rev. D 22, 2860 (1980).
- [9] J. Schechter and J. W. F. Valle, Phys. Rev. D 22, 2227 (1980).
- [10] E. Ma and M. Raidal, Phys. Rev. Lett. 87, 011802 (2001) [Erratum-ibid. 87, 159901 (2001)];
  N. Haba and M. Hirotsu, Eur. Phys. J. C 69, 481 (2010); N. Haba and O. Seto, Prog. Theor.
  Phys. 125, 1155 (2011); N. Haba and K. Tsumura, JHEP 1106, 068 (2011); N. Haba and
  T. Horita, Phys. Lett. B 705, 98 (2011); T. Morozumi, H. Takata and K. Tamai, Phys. Rev. D 85, 055002 (2012).
- [11] E. Ma, Phys. Rev. Lett. 86, 2502 (2001);
- [12] F. Wang, W. Wang and J. M. Yang, Europhys. Lett. 76, 388 (2006); S. Gabriel and S. Nandi, Phys. Lett. B 655, 141 (2007).

- [13] S. M. Davidson and H. E. Logan, Phys. Rev. D 80, 095008 (2009).
- [14] S. M. Davidson and H. E. Logan, Phys. Rev. D 82, 115031 (2010).
- [15] A. Arhrib, R. Benbrik, M. Chabab, G. Moultaka and L. Rahili, JHEP **1204**, 136 (2012).
- [16] A. Melfo, M. Nemevsek, F. Nesti, G. Senjanovic and Y. Zhang, Phys. Rev. D 85, 055018 (2012).
- [17] S. Kanemura and K. Yagyu, Phys. Rev. D 85, 115009 (2012); M. Aoki, S. Kanemura, M. Kikuchi and K. Yagyu, Phys. Rev. D 87, 015012 (2013).
- [18] A. G. Akeroyd and S. Moretti, Phys. Rev. D 86, 035015 (2012).
- [19] E. J. Chun, H. M. Lee and P. Sharma, JHEP 1211, 106 (2012).
- [20] P. S. Bhupal Dev, D. K. Ghosh, N. Okada and I. Saha, JHEP **1303**, 150 (2013) [Erratum-ibid. **1305**, 049 (2013)].
- [21] ATLAS Collaboration, ATLAS-CONF-2013-012.
- [22] CMS Collaboration, CMS-PAS-HIG-13-001.
- [23] P. Fileviez Perez, T. Han, G. y. Huang, T. Li and K. Wang, Phys. Rev. D 78, 015018 (2008).
- [24] E. Ma, M. Raidal and U. Sarkar, Phys. Rev. Lett. 85, 3769 (2000); E. Ma, M. Raidal and U. Sarkar, Nucl. Phys. B 615, 313 (2001).
- [25] E. J. Chun, K. Y. Lee and S. C. Park, Phys. Lett. B 566, 142 (2003).
- [26] A. Arhrib, R. Benbrik, M. Chabab, G. Moultaka, M. C. Peyranere, L. Rahili and J. Ramadan, Phys. Rev. D 84, 095005 (2011).
- [27] S. Kanemura and H. Sugiyama, Phys. Rev. D 86, 073006 (2012).
- [28] B. T. Cleveland et al., Astrophys. J. 496, 505 (1998); W. Hampel et al. [GALLEX Collaboration], Phys. Lett. B 447, 127 (1999); J. N. Abdurashitov et al. [SAGE Collaboration], Phys. Rev. C 80, 015807 (2009); K. Abe et al. [Super-Kamiokande Collaboration], Phys. Rev. D 83, 052010 (2011); G. Bellini et al. [Borexino Collaboration], Phys. Rev. Lett. 107, 141302 (2011); B. Aharmim et al. [SNO Collaboration], arXiv:1109.0763 [nucl-ex].
- [29] R. Wendell et al. [Super-Kamiokande Collaboration], Phys. Rev. D 81, 092004 (2010).
- [30] M. H. Ahn *et al.* [K2K Collaboration], Phys. Rev. D 74, 072003 (2006); P. Adamson *et al.* [MI-NOS Collaboration], Phys. Rev. Lett. 106, 181801 (2011); K. Abe *et al.* [T2K Collaboration], Phys. Rev. D 85, 031103 (2012).
- [31] P. Adamson et al. [MINOS Collaboration], Phys. Rev. Lett. 107, 181802 (2011).
- [32] K. Abe et al. [T2K Collaboration], arXiv:1304.0841 [hep-ex].
- [33] M. Apollonio et al. [CHOOZ Collaboration], Eur. Phys. J. C 27, 331 (2003).
- [34] F. P. An *et al.* [Daya Bay Collaboration], Phys. Rev. Lett. **108**, 171803 (2012); Chin. Phys. C **37**, 011001 (2013).
- [35] J. K. Ahn et al. [RENO Collaboration], Phys. Rev. Lett. 108, 191802 (2012).
- [36] Y. Abe *et al.* [Double Chooz Collaboration], Phys. Rev. D 86, 052008 (2012).
- [37] Y. Abe et al. [Double Chooz Collaboration], Phys. Lett. B 723, 66 (2013).
- [38] A. Gando et al. [KamLAND Collaboration], Phys. Rev. D 83, 052002 (2011).
- [39] Z. Maki, M. Nakagawa and S. Sakata, Prog. Theor. Phys. 28, 870 (1962).
- [40] A. G. Akeroyd and M. Aoki, Phys. Rev. D 72, 035011 (2005).
- [41] J. Garayoa and T. Schwetz, JHEP 0803, 009 (2008); M. Kadastik, M. Raidal and L. Rebane, Phys. Rev. D 77, 115023 (2008); A. G. Akeroyd, M. Aoki and H. Sugiyama, Phys. Rev. D 77, 075010 (2008).
- [42] F. del Aguila and J. A. Aguilar-Saavedra, Nucl. Phys. B 813, 22 (2009); A. G. Akeroyd and C. W. Chiang, Phys. Rev. D 80, 113010 (2009).
- [43] S. T. Petcov, H. Sugiyama and Y. Takanishi, Phys. Rev. D 80, 015005 (2009).

- [44] V. D. Barger, H. Baer, W. Y. Keung and R. J. N. Phillips, Phys. Rev. D 26, 218 (1982).
- [45] J. F. Gunion, J. Grifols, A. Mendez, B. Kayser and F. I. Olness, Phys. Rev. D 40, 1546 (1989); J. F. Gunion, C. Loomis and K. T. Pitts, eConf C960625, LTH096 (1996) [arXiv:hep-ph/9610237].
- [46] M. Muhlleitner and M. Spira, Phys. Rev. D 68, 117701 (2003).
- [47] T. Han, B. Mukhopadhyaya, Z. Si and K. Wang, Phys. Rev. D 76, 075013 (2007).
- [48] K. Huitu, J. Maalampi, A. Pietila and M. Raidal, Nucl. Phys. B 487, 27 (1997).
- [49] B. Dion, T. Gregoire, D. London, L. Marleau and H. Nadeau, Phys. Rev. D 59, 075006 (1999).
- [50] G. Aad *et al.* [ATLAS Collaboration], Eur. Phys. J. C 72, 2244 (2012).
- [51] S. Chatrchyan et al. [CMS Collaboration], Eur. Phys. J. C 72, 2189 (2012).
- [52] S. Kanemura, K. Yagyu and H. Yokoya, arXiv:1305.2383 [hep-ph].
- [53] G. Aad et al. [ATLAS Collaboration], JHEP **1212**, 007 (2012).
- [54] J. F. Gunion, Int. J. Mod. Phys. A13, 2277-2298 (1998).
- [55] S. Chakrabarti, D. Choudhury, R. M. Godbole and B. Mukhopadhyaya, Phys. Lett. B 434, 347 (1998).
- [56] A. G. Akeroyd and H. Sugiyama, Phys. Rev. D 84, 035010 (2011).
- [57] G. Abbiendi *et al.* [ALEPH and DELPHI and L3 and OPAL and The LEP working group for Higgs boson searches Collaborations], [arXiv:1301.6065 [hep-ex]].
- [58] G. Abbiendi et al. [OPAL Collaboration], Eur. Phys. J. C 32, 453 (2004); J. Abdallah et al. [DELPHI Collaboration], Eur. Phys. J. C 31, 421 (2003).
- [59] Z. -z. Xing and Y. -L. Zhou, arXiv:1305.5718 [hep-ph].
- [60] D. Chang and R. N. Mohapatra, Phys. Rev. Lett. 58, 1600 (1987).
- [61] S. Kanemura, T. Matsui and H. Sugiyama, arXiv:1305.4521 [hep-ph].
- [62] T. Thummler [KATRIN Collaboration], arXiv:1012.2282 [hep-ex].
- [63] F. T. Avignone, III, S. R. Elliott and J. Engel, Rev. Mod. Phys. 80, 481 (2008).
- [64] Letter of Intent: Neutrino Oscillation Experiment at JHF http://neutrino.kek.jp/jhfnu/loi/loi\_JHFcor.pdf
- [65] D. S. Ayres et al. [NOvA Collaboration], hep-ex/0503053.
- [66] K. Abe, T. Abe, H. Aihara, Y. Fukuda, Y. Hayato, K. Huang, A. K. Ichikawa and M. Ikeda et al., arXiv:1109.3262 [hep-ex].
- [67] S. Choubey et al. [IDS-NF Collaboration], arXiv:1112.2853 [hep-ex].
- [68] M. Wilking (for T2K collabolation), talk at EPS conference, 19 Jul. 2013, Stockholm.
- [69] R. B. Patterson [NOvA Collaboration], Nucl. Phys. Proc. Suppl. 235-236, 151 (2013).
- [70] X. Qian [Daya Bay Collaboration], arXiv:1211.0570 [hep-ex].
- [71] H. Minakata, H. Sugiyama, O. Yasuda, K. Inoue and F. Suekane, Phys. Rev. D 68, 033017 (2003) [Erratum-ibid. D 70, 059901 (2004)]; K. Hiraide, H. Minakata, T. Nakaya, H. Nunokawa, H. Sugiyama, W. J. C. Teves and R. Z. Funchal, Phys. Rev. D 73, 093008 (2006).
- [72] A. G. Akeroyd, M. Aoki and H. Sugiyama, Phys. Rev. D 79, 113010 (2009); T. Fukuyama,
   H. Sugiyama and K. Tsumura, JHEP 1003, 044 (2010).

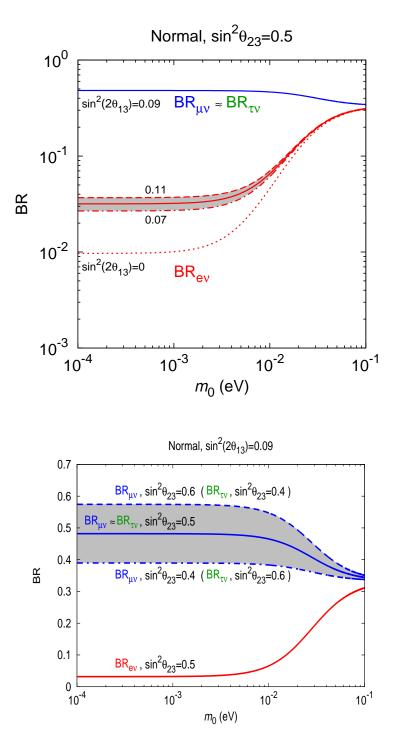


FIG. 1: BR $(H^{\pm} \rightarrow e^{\pm}\nu)$ , BR $(H^{\pm} \rightarrow \mu^{\pm}\nu)$  and BR $(H^{\pm} \rightarrow \tau^{\pm}\nu)$  are plotted as functions of  $m_0 \ (= m_1)$  for the case of a normal mass ordering. Upper panel: for three different values of  $\sin^2 2\theta_{13}$  and fixing  $s_{23}^2 = 0.5$ . Solid lines are obtained for  $\sin^2 2\theta_{13} = 0.09$ . Lower panel: for three different values of  $s_{23}^2$  and fixing  $\sin^2 2\theta_{13} = 0.09$ .

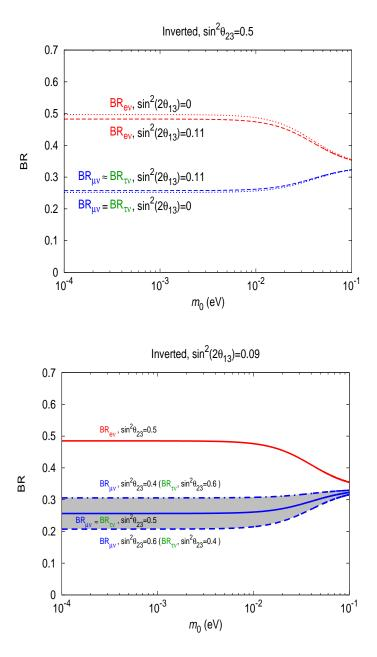


FIG. 2: BR $(H^{\pm} \rightarrow e^{\pm}\nu)$ , BR $(H^{\pm} \rightarrow \mu^{\pm}\nu)$  and BR $(H^{\pm} \rightarrow \tau^{\pm}\nu)$  are plotted as functions of  $m_0 (= m_3)$  for the case of inverted mass ordering. Upper panel: for three different values of  $\sin^2 2\theta_{13}$  and fixing  $s_{23}^2 = 0.5$ . Lower panel: for three different values of  $s_{23}^2$  and fixing  $\sin^2 2\theta_{13} = 0.09$ .

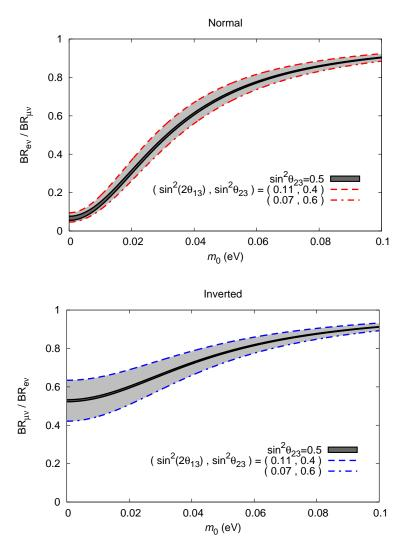


FIG. 3: Upper panel: the ratio  $BR_{e\nu}/BR_{\mu\nu}$  as a function of  $m_0(=m_1)$ , for various values of  $\sin^2 2\theta_{13}$  and  $s_{23}^2$  and a normal mass ordering. Lower panel:  $BR_{\mu\nu}/BR_{e\nu}$  as a function of  $m_0(=m_3)$  for an inverted mass ordering.