Radiative Generation of the Lepton Mass

Hiroshi Okada^{1,*} and Kei Yagyu^{2,†}

¹School of Physics, KIAS, Seoul 130-722, Korea

²Department of Physics and Center for Mathematics and Theoretical Physics,

National Central University, Chungli, Taiwan 32001, ROC

Abstract

We propose a new mechanism where both Dirac masses for the charged-leptons and Majorana masses for neutrinos are generated via quantum levels. The charged-lepton masses are given by the vacuum expectation values (VEVs) of the Higgs doublet field and that of a triplet field. On the other hand, neutrino masses are generated by two VEVs of triplet Higgs fields. As a result, the hierarchy between the masses for chargedleptons and neutrinos can be explained by the triplet VEVs which have to be much smaller than the doublet VEV due to the constraint from the electroweak rho parameter. We construct a concrete model to realize this mechanism with discrete \mathbb{Z}_2 and \mathbb{Z}_4 symmetries, in which masses for neutrinos and those for the muon and electron are generated at the one-loop level. As a bonus in our model, the deviation in the measured muon g - 2 from the standard model prediction can be explained by contributions of extra particle loops. Besides, the lightest \mathbb{Z}_2 -odd neutral particle can be a dark matter candidate. The collider phenomenology is also discussed, especially focusing on doubly-charged scalar bosons which are necessary to introduce to occur our mechanism.

PACS numbers:

^{*}Electronic address: hokada@kias.re.kr

[†]Electronic address: keiyagyu@ncu.edu.tw

I. INTRODUCTION

After the discovery of a Higgs boson at the CERN Large Hadron Collider (LHC) [1], we have completed to find all the elementary particles predicted in the Standard Model (SM), and the mechanism for the mass generation of the weak gauge bosons [2] have also been confirmed.

However, there are puzzles in the mechanism for the generation of fermion masses in the SM. First, neutrino masses are exactly predicted to be zero, although the establishment of existence of the neutrino oscillation suggests that neutrinos have tiny but non-zero masses typically of order 0.1 eV. That is one of strong reasons that we need to consider physics beyond the SM. Next, all the masses of charged fermions are given through the Yukawa interaction. Because only the vacuum expectation value (VEV) of the Higgs doublet field is the dimension full parameter in the SM, the magnitude of the measured fermion masses are accommodated by tuning the Yukawa coupling constants. That causes an unnatural situation especially for the charged-lepton sector. For instance, the electron mass is about 0.5 MeV which is obtained by taking the electron Yukawa coupling to be order of 10^{-5} .

Therefore, the questions are then following; (i) why lepton masses are quite small compared to the electroweak scale, i.e., $\mathcal{O}(100)$ GeV, (ii) why there is a large hierarchy between masses for neutrinos and those for charged-leptons. For instance, there is a difference of 6 orders between neutrino masses and the electron mass.

One of the attractive scenarios to explain the smallness of neutrino masses are known as so-called radiative seesaw models [3–5] in which neutrino masses are generated through quantum levels. In Ref. [6], another type of the radiative seesaw model has been proposed, in which the masses for the first and second generation quarks and charged-leptons are generated at the one-loop level. However, the above scenarios cannot explain the smallness of the masses for both charged-leptons and neutrinos simultaneously, and those hierarchy.

In this paper, we propose a new radiative seesaw model. The Dirac masses for charged-leptons and Majorana masses for neutrinos are respectively generated from the one-loop induced dimension five operators as

$$\frac{1}{16\pi^2} \frac{1}{\Lambda} \bar{L}_L e_R \Phi \Delta \quad \text{and} \quad \frac{1}{16\pi^2} \frac{1}{\Lambda'} \bar{L}_L^c L_L \Delta \Delta', \tag{1}$$

where $L_L(e_R)$ is the left (right) handed lepton field, and Φ is the isospin doublet scalar field. Δ and Δ' are respectively the isospin triplet scalar fields with the hypercharge Y = 0 and Y = 1. Typical mass scales are denoted by Λ and Λ' . The mass hierarchy between charged-leptons and

Particle	$L^i_L = (L^e_L, L^\mu_L, L^\tau_L)$	$e^a_R = (e_R, \mu_R)$	$ au_R$	E_L^{α}	E_R^{α}	Φ	ξ	χ	η	$\Phi_{3/2}$	S
$SU(2)_I, U(1)_Y$	2, -1/2	1, -1	1, -1	1, -1	1, -1	2, 1/2	3 , 0	3 , 1	2, 1/2	2, 3/2	1 , 0
$U(1)_L$	-1	-1	-1	-1	-1	0	0	0	0	0	0
\mathbb{Z}_2	+	+	+	_	_	+	+	+	-	_	_
\mathbb{Z}_4	1	-i	+i	1	1	-i	-1	-1	1	1	-i

TABLE I: The particle contents and their charge assignments under $SU(2)_I \times U(1)_Y \times U(1)_L \times \mathbb{Z}_2 \times \mathbb{Z}_4$, where $U(1)_L$ is the global lepton number symmetry. The index *i* (*a*) for L_L (*e_R*) runs over the first, second and third (first and second) generation.

neutrinos can be explained by the VEVs of triplet scalar fields which have to be much smaller than the doublet VEV because of the constraint from the electroweak rho parameter.

This paper is organized as follows. In Sec. II, we define our model, and we give the Lagrangian relevant to the generation of the lepton masses. In Sec. III, several observables in the lepton sector are calculated, e.g., masses for the charged-leptons and neutrinos, the muon g-2, and lepton flavor violating (LFV) processes. Sec. IV is devoted to discuss the collider phenomenology in our model. Conclusions and discussions are given in Sec. V.

II. THE MODEL

In order to realize this mechanism in the renormalizable theory, let us consider a following model whose particle contents and their charge assignments are shown in Table I. In our model, we introduce discrete \mathbb{Z}_2 (unbroken) and \mathbb{Z}_4 (softly-broken) symmetries in addition to the SM gauge symmetries in order to forbid the tree level Dirac masses for charged-leptons and Majorana masses for neutrinos via the so-called type-II seesaw mechanism [7]. The charge of the global lepton number symmetry $U(1)_L$ is assigned to be -1 for all the lepton fields.

We add two isospin $SU(2)_I$ singlet vector-like charged-leptons E_L^{α} and E_R^{α} with the α flavor. The scalar sector is also extended from the SM one, which is composed of two $SU(2)_I$ triplet scalar fields ξ and χ with the hypercharge Y = 0 and Y = 1, respectively, and three doublet scalar fields Φ (Y = 1/2), η (Y = 1/2) and $\Phi_{3/2}$ (Y = 3/2) and a singlet neutral scalar field S. Among these scalar fields, Φ , ξ and χ are assigned to be \mathbb{Z}_2 -even, so that they can have non-zero VEVs. Although we can construct a model in which all the charged-lepton masses are generated at the one-loop level, we here consider the case with radiative generation for the muon and electron masses. Thus, only the tauon mass is generated at the tree level. That is the reason why the \mathbb{Z}_4 charge assignment only for the right-handed tauon field τ_R is different from that for e_R^a as seen in Table I.

The Lagrangian relevant to the generation of the lepton masses is given by

$$-\mathcal{L} \supset M_{\alpha}\overline{E_{R}^{\alpha}}E_{L}^{\alpha} + y_{\tau}^{i}\overline{L_{L}^{i}}\Phi\tau_{R} + y_{S}^{a\alpha}\overline{e_{R}^{a}}E_{L}^{\alpha}S + y_{\eta}^{i\alpha}\overline{L_{L}^{i}}\eta E_{R}^{\alpha} + y_{3/2}^{i\alpha}\overline{L_{L}^{ic}}(i\tau_{2})\Phi_{3/2}E_{L}^{\alpha} + \text{h.c.}$$
$$+ \kappa_{e}\eta^{\dagger}\xi\Phi S + \kappa_{\nu}\Phi_{3/2}^{\dagger}\xi\chi\eta + \text{h.c.},$$
(2)

where M_{α} is the mass of the α -th vector-like lepton. We note that the $y_{3/2}^{i\alpha}$ term explicitly breaks the lepton number symmetry $U(1)_L$ as we can see the charge assignments shown in Table I, which turns to be a source of Majorana masses for neutrinos. Thus, the Yukawa coupling $y_{3/2}^{i\alpha}$ could be expected to be tiny compared to the other Yukawa couplings given in Eq. (2) due to the analogy of the canonical seesaw mechanism.

The scalar fields can be parameterized as

$$\Phi = \begin{bmatrix} \phi^{+} \\ \phi^{0} \end{bmatrix}, \quad \xi = \begin{bmatrix} \frac{\xi^{0}}{\sqrt{2}} & \xi^{+} \\ \xi^{-} & -\frac{\xi^{0}}{\sqrt{2}} \end{bmatrix}, \quad \chi = \begin{bmatrix} \frac{\chi^{+}}{\sqrt{2}} & \chi^{++} \\ \chi^{0} & -\frac{\chi^{+}}{\sqrt{2}} \end{bmatrix}, \\
\Phi_{3/2} = \begin{bmatrix} \Phi_{3/2}^{++} \\ \Phi_{3/2}^{+} \end{bmatrix}, \quad \eta = \begin{bmatrix} \eta^{+} \\ \frac{1}{\sqrt{2}}(\eta_{R} + i\eta_{I}) \end{bmatrix}, \quad S = \frac{1}{\sqrt{2}}(S_{R} + iS_{I}).$$
(3)

The VEVs for the above scalar fields are defined as $\langle \phi^0 \rangle = v_{\phi}/\sqrt{2}$, $\langle \chi^0 \rangle = v_{\chi}/\sqrt{2}$ and $\langle \xi^0 \rangle = v_{\xi}$, which are related to the Fermi constant G_F by $v^2 \equiv v_{\phi}^2 + 2v_{\chi}^2 + 4v_{\xi}^2 = 1/(\sqrt{2}G_F) = (246 \text{ GeV})^2$. The electroweak rho parameter ρ deviates from unity due to the non-zero value of v_{ξ} and v_{χ} at the tree level as

$$\rho = \frac{v^2}{v^2 + 2v_\chi^2 - 4v_\xi^2}.$$
(4)

The experimental value of the rho parameter is close to unity, so that both the triplet VEVs are constrained from the above to be of order 1 GeV^1 .

Thanks to the unbroken \mathbb{Z}_2 parity, the scalar fields with \mathbb{Z}_2 -even and those with \mathbb{Z}_2 -odd do not mix with each other. The mass eigenstates for the CP-even, CP-odd and singly-charged scalar

¹ If two triplet VEVs are aligned as $v_{\chi} = \sqrt{2}v_{\xi}$, then the deviation in the rho parameter from unity is cancelled, which has been known in the Georgi-Machacek model [8]. In our model, we do not assume the alignment for the triplet VEVs to avoid such a fine tuning.

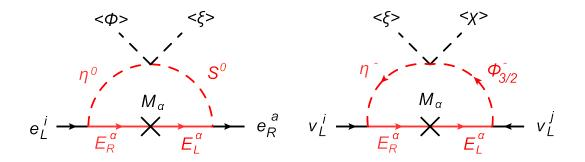


FIG. 1: The left and right panels respectively show the mass matrix for the charged-lepton and that for the neutrinos. The particles indicated by the red font have the \mathbb{Z}_2 -odd parity.

states with the \mathbb{Z}_2 -odd parity can be obtained by introducing the three mixing angles as

$$\begin{pmatrix} S_R \\ \eta_R \end{pmatrix} = R(\theta_R) \begin{pmatrix} H_S \\ H_\eta \end{pmatrix}, \quad \begin{pmatrix} S_I \\ \eta_I \end{pmatrix} = R(\theta_I) \begin{pmatrix} A_S \\ A_\eta \end{pmatrix}, \quad \begin{pmatrix} \Phi_{3/2}^{\pm} \\ \eta^{\pm} \end{pmatrix} = R(\theta_C) \begin{pmatrix} H_{3/2}^{\pm} \\ H_\eta^{\pm} \end{pmatrix},$$
with $R(x) = \begin{pmatrix} \cos x & -\sin x \\ \sin x & \cos x \end{pmatrix}.$
(5)

The above mixing angles are expressed as

$$\sin 2\theta_R = -\frac{\kappa_e v_\phi v_\xi}{m_{H_\eta}^2 - m_{H_S}^2}, \quad \sin 2\theta_I = -\frac{\kappa_e v_\phi v_\xi}{m_{A_\eta}^2 - m_{A_S}^2}, \quad \sin 2\theta_C = -\frac{\kappa_\nu v_\xi v_\chi}{m_{H_\eta}^2 - m_{H_{3/2}}^2}, \tag{6}$$

where m_{φ}^2 are the mass eigenvalues for the physical scalar bosons $\varphi (= H_{\eta}, H_S, A_{\eta}, A_S, H_{\eta}^{\pm}$ and $H_{3/2}^{\pm})^2$. The lightest neutral scalar boson among φ can be a dark matter candidate.

We here comment on the SM-like Higgs boson which is mainly composed of $\operatorname{Re}(\phi^0)$ in Eq. (3). Although there are mixings among $\operatorname{Re}(\phi^0)$, ξ^0 and $\operatorname{Re}(\chi^0)$, it can be neglected because of the suppression by the factor of v_{ξ}/v or v_{χ}/v . Thus, the current LHC results regarding the 126 GeV Higgs boson can be explained by the SM-like Higgs boson as well as by the SM Higgs boson.

² The mass difference between a CP-even state and a CP-odd state with \mathbb{Z}_2 -odd can be generated from the softbreaking terms of \mathbb{Z}_4 . For example, the mass difference between S_R and S_I can be explained by the S^2 term.

III. OBSERVABLES IN THE LEPTON SECTOR

After the spontaneous symmetry breaking, the mass matrices for the charged-leptons and neutrinos depicted in Fig. 1 are obtained by

$$M_{ia}^{\ell} = \sum_{\alpha} \frac{M_{\alpha}}{64\pi^2} y_{\eta}^{i\alpha*} y_S^{a\alpha} \sin 2\theta_R F\left(\frac{m_{H_S}^2}{M_{\alpha}^2}, \frac{m_{H_{\eta}}^2}{M_{\alpha}^2}\right) - \left[(H_S, H_{\eta}, \theta_R) \to (A_S, A_{\eta}, \theta_I)\right],\tag{7}$$

$$M_{ij}^{\nu} = \sum_{\alpha} \frac{M_{\alpha}}{32\pi^2} (y_{\eta}^{i\alpha*} y_{3/2}^{j\alpha} + y_{\eta}^{j\alpha*} y_{3/2}^{i\alpha}) \sin 2\theta_C F \left(\frac{m_{H_{3/2}}^2}{M_{\alpha}^2}, \frac{m_{H_{\eta}}^2}{M_{\alpha}^2}\right), \tag{8}$$

where

$$F(x,y) = \frac{-x\ln x + y\ln y + xy\ln\frac{x}{y}}{(1-x)(1-y)}.$$
(9)

From Eq. (7), it is seen that all the matrix elements vanish when there is no mass difference between the mass of the CP-even scalar boson and that of the corresponding CP-odd scalar boson. In the following, we consider the case with $\alpha = 3$. In fact, the case with $\alpha = 2$ is enough to obtain two non-zero eigenvalues of M^{ℓ} . However, in that case, there is no parameter sets to get the diagonal form of M^{ℓ} without introducing any unitary matrices. Non-zero values for the off diagonal elements in M^{ℓ} causes dangerous LFV processes such as $\mu \to e\gamma$, so that the case without such a off diagonal element is better to avoid the constraint from the $\mu \to e\gamma$ data. We note that in general, there are $e - \tau$ and $\mu - \tau$ mixings at the tree level from y_{τ} couplings and at the one-loop level via the y_{η} couplings.

To explicitly show how we can get the masses for the charged-leptons, we take the following assumptions 3

$$M_{1} = M_{2} = M_{3} = M,$$

$$y_{\eta}^{ij} = y_{\eta}^{33} = \bar{y}_{\eta}, \quad \text{for } i \neq j,$$

$$y_{S}^{12} = y_{S}^{21} = 0, \quad y_{S}^{13} = -y_{S}^{11}, \quad y_{S}^{23} = -y_{S}^{22},$$

$$y_{\tau}^{1} = y_{\tau}^{2} = 0.$$
(10)

Besides, all the elements in y_{η} and y_{S} are assumed to be real numbers. Under the above assump-

³ We can move to the basis with $y_{\tau}^1 = y_{\tau}^2 = 0$ by the transformation of the left-handed lepton fields; i.e., $L_L \to O_L L'_L$, where O_L is the orthogonal matrix. However, this transformation cannot be completely absorbed due to the different Z_4 charge assignment between e_R/μ_R and τ_R . We here simply take $y_{\tau}^1 = y_{\tau}^2 = 0$ instead of the base transformation as in Eq. (10). We would like to thank referee to draw our attention to this issue.

tions, the mass matrix for the charged-leptons can be expressed by

$$M^{\ell} = \begin{bmatrix} \tilde{M} \left(y_{\eta}^{11} - \bar{y}_{\eta} \right) y_{S}^{11} & 0 & 0 \\ 0 & \tilde{M} \left(y_{\eta}^{22} - \bar{y}_{\eta} \right) y_{S}^{22} & 0 \\ 0 & 0 & \frac{v_{\phi}}{\sqrt{2}} y_{\tau}^{3} \end{bmatrix},$$
(11)

where

$$\tilde{M} \equiv \frac{M}{64\pi^2} \sin 2\theta_R F\left(\frac{m_{H_S}^2}{M^2}, \frac{m_{H_\eta}^2}{M^2}\right) - \left[(H_S, H_\eta, \theta_R) \to (A_S, A_\eta, \theta_I)\right].$$
(12)

In Fig. 2, we show the contour plots of \tilde{M} in the $m_{H_{\eta}}$ - m_{H_S} plane in the case of $\kappa_e v_{\xi} = 10 \text{ GeV}$ which contains in $\sin 2\theta_R$ [see Eq. (6)]. The mass of the vector-like lepton M is taken to be 300 GeV (left panel), 500 GeV (center panel) and 1 TeV (right panel). We here show the contribution only from the CP-even scalar bosons; i.e., H_{η} and H_S . The typical value of \tilde{M} is seen to be of order 10^{-2} GeV in these cases, so that the Yukawa coupling constants $(y_{\eta}^{22} - \bar{y}_{\eta})y_S^{22}$ should be taken to be of order 10 to reproduce the muon mass about 0.1 GeV. We can obtain slightly larger values for \tilde{M} in the cases with smaller M. The electron mass is simply obtained by taking the ratio $(y_{\eta}^{11} - \bar{y}_{\eta})y_S^{11}/(y_{\eta}^{22} - \bar{y}_{\eta})y_S^{22}$ to be $m_e/m_{\mu} \simeq 0.005$.

For the masses of neutrinos, there are additional suppression factors compared to the chargedlepton masses from v_{χ}/v and $y_{3/2}$ which is expected to be much smaller than y_S and y_{η} as we already mentioned before. Because there are enough degrees of freedom in $y_{3/2}$ to reproduce the neutrino mixings, we here give an order estimation for relevant parameters giving the order of neutrino masses; i.e., $\mathcal{O}(0.1)$ eV. When we take M = 1 TeV, $m_{\varphi} = \mathcal{O}(100)$ GeV and $\kappa_{\nu} = \mathcal{O}(1)$, the product $v_{\chi} \times y_{3/2}$ should be taken to be 10^{-7} GeV.

The muon anomalous magnetic moment has been measured at Brookhaven National Laboratory. The current average of the experimental results is given by [9]

$$a_{\mu}^{\exp} = 11659208.0(6.3) \times 10^{-10},$$

which has a discrepancy from the SM prediction by 3.2σ [10] to 4.1σ [11] as

$$\Delta a_{\mu} = a_{\mu}^{\exp} - a_{\mu}^{SM} = (29.0 \pm 9.0 \text{ to } 33.5 \pm 8.2) \times 10^{-10}.$$

In our model, the vector-like charged-leptons and extra neutral scalar bosons can contribute to the

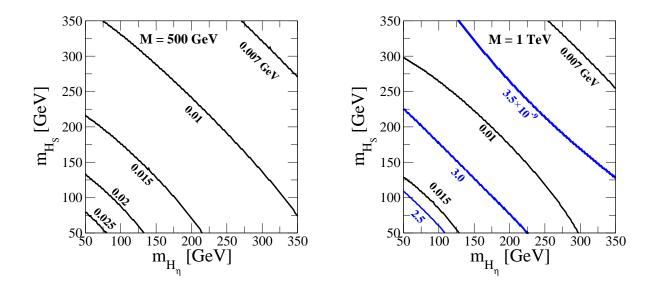


FIG. 2: Contour plots for \tilde{M} are shown by the black curves in the $m_{H_{\eta}}$ - m_{H_S} plane in the case of $\kappa_e v_{\xi} = 10$ GeV. The left and right panels respectively show the cases with M = 500 GeV and 1 TeV. In the right panel, the prediciton of $|\Delta a_{\mu}|$ using Eq. (15) is also shown as the blue contours.

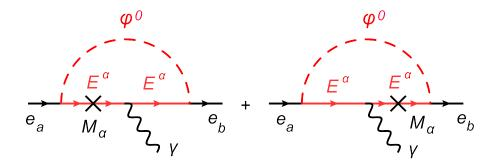


FIG. 3: Dominant contributions to the $\ell_a \to \ell_b \gamma$ processes. φ^0 denote H_η , H_S , A_η and A_S .

 $\ell_a \rightarrow \ell_b \gamma$ processes as shown in Fig. 3. The amplitude for these processes is calculated by

$$\Delta a_{ab} \simeq \sum_{\alpha=1}^{3} \frac{m_{\mu} \sin 2\theta_R}{64\pi^2 M_{\alpha}} (y_S^{a\alpha*} y_{\eta}^{b\alpha} + y_S^{b\alpha*} y_{\eta}^{a\alpha}) \left[G\left(\frac{m_{H_S}^2}{M_{\alpha}^2}\right) - G\left(\frac{m_{H_{\eta}}^2}{M_{\alpha}^2}\right) \right] - \left[(H_S, H_{\eta}, \theta_R) \to (A_S, A_{\eta}, \theta_I) \right],$$

$$\tag{13}$$

with
$$G(x) = \frac{1 - 4x + 3x^2 - 2x^2 \ln x}{2(1 - x)^3},$$
 (14)

where terms proportional to $(y_S^{a\alpha})^2$ and $(y_\eta^{a\alpha})^2$ are neglected, because they give the contribution of order m_{μ}^2/M_{α}^2 . Moreover, we neglect the contribution from the $\Phi_{3/2}^{\pm\pm}$ loop diagram which is proportional to $(y_{3/2}^{a\alpha})^2$, and it is tiny enough, as mentioned in the above. Under the assumptions given in Eq. (10), Eq. (13) can be rewritten by

$$\Delta a_{ab} = 2\left(\frac{m_{\mu}}{M^2}\right) \times \left(\frac{\tilde{G}}{\tilde{F}}\right) \times (M^{\ell})_{ab},\tag{15}$$

where

$$\tilde{F} = F\left(\frac{m_{H_S}^2}{M^2}, \frac{m_{H_\eta}^2}{M^2}\right), \quad \tilde{G} = G\left(\frac{m_{H_S}^2}{M^2}\right) - G\left(\frac{m_{H_\eta}^2}{M^2}\right).$$
(16)

By taking $a = b = \mu$ in Eq. (15), we obtain the contribution to Δa_{μ} as

$$\Delta a_{\mu} = 2 \left(\frac{m_{\mu}}{M}\right)^2 \times \left(\frac{\tilde{G}}{\tilde{F}}\right),\tag{17}$$

where $(M^{\ell})_{\mu\mu} = m_{\mu}$ is used.

In Fig. 2 (right panel), we show the contour plots for the prediction of $|\Delta a_{\mu}|$ by the blue curves in the case of M = 1 TeV and $\kappa_e \times v_{\xi} = 10$ GeV. It can be seen that $|\Delta a_{\mu}| = 3 \times 10^{-9}$ can be explained when $m_{H_{\eta}} + m_{H_S} \simeq 275$ GeV which is corresponding to the case with $\tilde{M} \simeq 0.01$. Because Δa_{ab} depends on $1/M^2$, smaller values of M tend to get too large values of Δa_{ab} . For example, when we take M = 500 GeV, the magnitude of Δa_{ab} is about 5 times larger than that in the case with M = 1 TeV. Therefore, we can explain the discrepancy in the g - 2 value in the case with M = O(1) TeV in which we need to take $y_{\eta}^{22} \times y_{S}^{22}$ to be of order 10 to reproduce the muon mass as we discussed in the above.

In the end of this section, we discuss the LFV process, especially for the $\mu \to e\gamma$, because it gives the most stringent constraint. The 95% confidence level upper limit of the branching ratio is given by $\mathcal{B}(\mu \to e\gamma) \leq 5.7 \times 10^{-13}$ from the MEG experiment [12]. In our model, the branching ratio is calculated as

$$\mathcal{B}(\mu \to e\gamma) \simeq \frac{24\pi^3 \alpha_{\rm em}}{G_F^2 m_\mu^4} |\Delta \alpha_{\mu e}|^2, \tag{18}$$

where $\alpha_{\rm em}$ is the fine structure constant. The point is that the amplitude for $\mu \to e\gamma$ given in Eq. (18) depends on the same matrix Δa as in the amplitude for the muon g - 2. Therefore, this constraint can be avoided as long as we choose the parameter sets which gives the diagonal form of Δa_{ab} . One example for such a parameter sets is given in Eq. (10).

IV. HIGGS PHENOMENOLOGY

Finally, we give an outline of the collider phenomenology in our model. There are two pairs of doubly-charged scalar bosons $\chi^{\pm\pm}$ and $\Phi_{3/2}^{\pm\pm}$ which do not mix with each other due to the opposite

Parameters	М	m_{arphi}	$v_{\xi} \times \kappa_e$	$v_{\chi} \times y_{3/2}$	$y_\eta^{22} y_S^{22}$	$y^{11}_\eta y^{11}_S$	κ_{ν}
Typical values	$\simeq 1 \text{ TeV}$	$\mathcal{O}(100)$ GeV	$\simeq 10 \text{ GeV}$	$\mathcal{O}(10^{-7}) \text{ GeV}$	$\simeq 10$	$\simeq 0.05$	$\mathcal{O}(1)$

TABLE II: Typical values of the parameters giving correct orders of the observables in the lepton sector under the assumptions in Eq. (10).

assignment for the unbroken \mathbb{Z}_2 charge. In addition, the isospin charge is also different; namely, $\chi^{\pm\pm}$ and $\Phi_{3/2}^{\pm\pm}$ respectively come from the triplet field and the doublet field, so that their properties can be quite different. The phenomenology of $\chi^{\pm\pm}$ is similar⁴ to that in the minimal Higgs triplet model [7]. When the mass of $\chi^{\pm\pm}$ is the smallest among the component scalar fields in χ , $\chi^{\pm\pm}$ can mainly decay into the same sign diboson $\chi^{\pm\pm} \to W^{\pm}W^{\pm}$. Collider signatures in such a scenario have been discussed in Refs. [13]. Recently in Ref. [14], the lower mass bound for $\chi^{\pm\pm}$ has been found to be about 60 GeV by using the current LHC data.

On the other hand, the decay of $\Phi_{3/2}^{\pm\pm}$ depends on the mass spectrum of the \mathbb{Z}_2 -odd particles⁵. When the mass of E_{α} is smaller than that of $\Phi_{3/2}^{\pm\pm}$, the decay process $\Phi_{3/2}^{\pm\pm} \rightarrow \ell^{\pm} E_{\alpha}^{\pm} \rightarrow \ell^{\pm} \mu^{\pm} \varphi^0$ is allowed, where φ^0 is a neutral \mathbb{Z}_2 -odd scalar boson, and ℓ^{\pm} represent e^{\pm} , μ^{\pm} or τ^{\pm} . In this process, we note that the decay of E_{α} is determined by the structure of the charged-lepton mass matrix, so that E_{α} prefer to decay into a muon and φ^0 . Thus, at least one of two leptons with the same-sign is muon in the signal event from the decay of $\Phi_{3/2}^{\pm\pm}$. When the mass of E_{α} is larger than that of $\Phi_{3/2}^{\pm\pm}$, which is rather preferred scenario from the generation of lepton masses, the decay process can be $\Phi_{3/2}^{\pm\pm} \rightarrow \chi^{\pm\pm}\varphi^0$ or $\Phi_{3/2}^{\pm\pm} \rightarrow \chi^{\pm}\varphi^0 W^{+*}$ via the κ_{ν} coupling defined in Eq. (2). The decay of $\chi^{\pm\pm}$ are already discussed in the above, and that of χ^{\pm} depend on various parameters such as the mixing between ξ^{\pm} . When the mixing is not so important, χ^{\pm} can decay into $W^{\pm}Z$.

V. CONCLUSIONS AND DISCUSSIONS

We have constructed the new type of the radiative seesaw model which provides masses for charged-leptons and neutrinos at the one-loop level in a TeV scale physics. In our model, the mass hierarchy between charged-leptons and neutrinos is naturally explained due to the smallness of

⁴ In our model, χ does not couple to the lepton fields, so that $\chi^{\pm\pm}$ cannot decay into the same-sign dilepton. Such a same-sign lepton decay of $\chi^{\pm\pm}$ can be allowed in the minimal Higgs triplet model when the triplet VEV is taken to be smaller than about 0.1 MeV.

to be smaller than about 0.1 MeV. ⁵ The collider phenomenology for $\Phi_{3/2}^{\pm\pm}$ has been discussed in Ref. [15], but its decay process is different from that of $\Phi_{3/2}^{\pm\pm}$ in our model, because of the particle content.

the VEVs of triplet Higgs fields and the lepton number violating Yukawa coupling constant. In Table II, we summarize the typical values of the parameters giving correct orders of the masses of charged-leptons and neutrinos under the assumptions in Eq. (10). We have found that the deviation in the measured muon g - 2 from the SM prediction can be explained in the parameter sets given in Table II by the loop effects of the vector-like leptons E_{α} and extra neutral \mathbb{Z}_2 -odd scalar bosons. The decay rate of $\mu \to e\gamma$ can be neglected in this case due to the diagonal structure of the Δa matrix given in Eq. (15). We then have discussed the collider phenomenology focusing on two pairs of doubly-charged scalar bosons.

Our model has several bosonic dark matter candidates; namely, the lightest neutral \mathbb{Z}_2 -odd scalar boson H_η , A_η , H_S or A_S . In the case of $SU(2)_I$ doublet-like scalar boson $(H_\eta \text{ or } A_\eta)$, it has been already discussed in Ref. [16], in which the dark matter mass is in favor of at around the half of the observed Higgs boson mass, i.e., about 63 GeV, from the constraint of WMAP and the direct detection search in XENON100. In the case of $SU(2)_I$ singlet-like boson $(H_S \text{ or } A_S)$, it could explain the Fermi-LAT 130 GeV γ -ray excess [17] based on the model in Ref. [18] if the mixing angles θ_R and θ_I are tiny enough to satisfy the current upper bound reported by XENON LUX [19]. Such a situation can be achieved in our framework.

Acknowledgments

The authors would like to thank Yuji Kajiyama for fruitful discussions. H.O. thanks to Prof. Eung-Jin Chun and Dr. Takashi Toma for useful discussions. K.Y. was supported in part by the National Science Council of R.O.C. under Grant No. NSC-101-2811-M-008-014.

- G. Aad *et al.* [ATLAS Collaboration], Phys. Lett. B **716**, 1 (2012); S. Chatrchyan *et al.* [CMS Collaboration], Phys. Lett. B **716**, 30 (2012).
- [2] P. W. Higgs, Phys. Rev. Lett. 13, 508 (1964); P. W. Higgs, Phys. Rev. 145, 1156 (1966); F. Englert and R. Brout, Phys. Rev. Lett. 13, 321 (1964); G. S. Guralnik, C. R. Hagen and T. W. B. Kibble, Phys. Rev. Lett. 13, 585 (1964).
- [3] As for one-loop neutrino models: see, e.g., A. Zee, Phys. Lett. B 93, 389 (1980) [Erratum-ibid. B 95, 461 (1980)]; E. Ma, Phys. Rev. D 73, 077301 (2006).
- [4] As for two-loop neutrino models: see, e.g., A. Zee, Phys. Lett. B 161, 141 (1985); A. Zee, Nucl. Phys. B 264, 99 (1986); K. S. Babu, Phys. Lett. B 203, 132 (1988); M. Aoki, J. Kubo and H. Takano, Phys. Rev. D 87, 116001 (2013); Y. Kajiyama, H. Okada and K. Yagyu, Nucl. Phys. B 874, 198 (2013).
- [5] As for three-loop neutrino models: see, e.g., L. M. Krauss, S. Nasri and M. Trodden, Phys. Rev. D 67,

085002 (2003); M. Aoki, S. Kanemura and O. Seto, Phys. Rev. Lett. **102**, 051805 (2009); M. Gustafsson,
J. M. No and M. A. Rivera, Phys. Rev. Lett. **110**, 211802 (2013); Y. Kajiyama, H. Okada and K. Yagyu,
JHEP **10**, 196 (2013).

- [6] E. Ma, D. Ng, J. T. Pantaleone and G. -G. Wong, Phys. Rev. D 40, 1586 (1989); E. Ma, D. Ng and G. -G. Wong, Z. Phys. C 47, 431 (1990).
- [7] T. P. Cheng and L. F. Li, Phys. Rev. D 22, 2860 (1980); J. Schechter and J. W. F. Valle, Phys. Rev. D 22, 2227 (1980); G. Lazarides, Q. Shafi and C. Wetterich, Nucl. Phys. B 181, 287 (1981);
 R. N. Mohapatra and G. Senjanovic, Phys. Rev. D 23, 165 (1981); M. Magg and C. Wetterich, Phys. Lett. B 94, 61 (1980).
- [8] H. Georgi and M. Machacek, Nucl. Phys. B 262, 463 (1985); M. S. Chanowitz and M. Golden, Phys. Lett. B 165, 105 (1985).
- [9] G. W. Bennett et al, [Muon g 2 Collaboration], Phys. Rev. D 73, 072003 (2006).
- [10] F. Jegerlehner and A. Nyffeler, Phys. Rept. 477, 1 (2009).
- [11] M. Benayoun, P. David, L. Delbuono and F. Jegerlehner, Eur. Phys. J. C 72, 1848 (2012).
- [12] J. Adam et al. [MEG Collaboration], Phys. Rev. Lett. 110, 201801 (2013).
- T. Han, B. Mukhopadhyaya, Z. Si and K. Wang, Phys. Rev. D 76, 075013 (2007); P. Fileviez Perez,
 T. Han, G. -y. Huang, T. Li and K. Wang, Phys. Rev. D 78, 015018 (2008). C. -W. Chiang, T. Nomura and K. Tsumura, Phys. Rev. D 85, 095023 (2012).
- [14] S. Kanemura, K. Yagyu and H. Yokoya, Phys. Lett. B 726, 316 (2013).
- [15] M. Aoki, S. Kanemura and K. Yagyu, Phys. Lett. B **702**, 355 (2011) [Erratum-ibid. B **706**, 495 (2012)].
- [16] Y. Kajiyama, H. Okada and T. Toma, Eur. Phys. J. C 73, 2381 (2013).
- [17] T. Bringmann, X. Huang, A. Ibarra, S. Vogl and C. Weniger, JCAP **1207**, 054 (2012); C. Weniger, JCAP **1208**, 007 (2012).
- [18] T. Toma, Phys. Rev. Lett. 111, 091301 (2013); F. Giacchino, L. Lopez-Honorez and M. H. G. Tytgat, JCAP 1310, 025 (2013).
- [19] D. S. Akerib et al. [LUX Collaboration], arXiv:1310.8214 [astro-ph.CO].