Atomic correlation energies and the generalized gradient approximation

Kieron Burke,¹ Antonio Cancio,² Tim Gould,³ and Stefano Pittalis⁴

¹Department of Chemistry, University of California, Irvine, CA 92697

²Department of Physics and Astronomy, Ball State University, Muncie, IN 47306

³Qld Micro- and Nanotechnology Centre, Griffith University, Nathan, Qld 4111, Australia

⁴CNR-Istituto di Nanoscienze, Via Campi 213A, I-41125 Modena, Italy

(Dated: February 21, 2022)

Careful extrapolation of atomic correlation energies suggests that $E_{\rm C} \rightarrow -AZlnZ+BZ$ as $Z \rightarrow \infty$, where Z is the atomic number, A is known, and B is about 38 milliHartrees. The coefficients roughly agree with those of the high-density limit of the real-space construction of the generalized gradient approximation. An asymptotic coefficient, missed by previous derivations, is included in a revised approximation. The exchange is also corrected, reducing atomic errors considerably.

PACS numbers: 71.15.Mb 31.15.E- 31.15.ve 31.15.xp

Modern density functional theory (DFT) is applied to a huge variety of molecules and materials with many impressive results[1]. But hundreds of different approximations are available[2], many of which contain empirical parameters that have been optimized over some set of training data[3, 4]. The most popular non-empirical approximations are those of Perdew and co-workers, which eschew empiricism in favor of exact conditions using only the uniform and slowly-varying electron gases for input. But even this non-empirical approach can require judicious choice among exact conditions[5], which can appear at odds with claims of DFT being first-principles[1].

A unified, systematic approach to functional approximation is possible. Lieb and Simon[6] showed that the ground-state energy in Thomas-Fermi (TF) theory becomes relatively exact in a specific high-density, large particle number limit. In a peculiar sense the density, $n(\mathbf{r})$, also approaches that of TF [7]. For model systems, the leading corrections to TF, derived semiclassically, have been shown to be much more accurate than typical density functional approximations[8]. The simplest example of this limit is $Z \to \infty$ for neutral atoms, where the local density approximation (LDA) to the exchange energy, $E_{\rm x}$, becomes relatively exact[9]. Some modern generalized gradient approximations (GGA's) yield the leading energetic correction[10, 11]. While such limits themselves do not wholly determine approximations, they do indicate precisely which limits a non-empirical approximation must satisfy [5]. Understanding of this limit was key to the PBEsol approximation that was designed to improve lattice parameters in solids[12].

Here, we extend this idea to correlation, and ask: Does LDA yield the dominant term, and should GGA recover the leading correction? From GGA, we derive a simple formula for the large-Z correlation energy of atoms. Reference quantum chemical (QC) energies for spherical atoms[13] match this form, and asymptotic coefficients can be extracted numerically. We find that the real-space cutoff construction of a GGA roughly reproduces this number, validating both that procedure[14] and the seminal idea of Ma and Bruckner[15]. Fig. 1 shows non-empirical GGAs like PBE are highly accurate

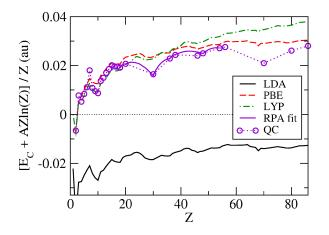


FIG. 1. Atomic correlation energies per electron, with the leading large-Z contribution removed. Accurate quantum chemical (QC) results (see text) and approximate self-consistent DFT results.

in this limit, while empirical formulas such as LYP[4] fail.

Taking advantage of this insight, we explore the behavior of the GGA at large Z, finding an important new condition for correlation. A new approximation is created that satisfies this condition. To test this form, we fill in atomic correlation energies over more of the periodic table, by performing random phase appoximation (RPA) calculations for non-spherical atoms up to Xe, and correct them to yield accurate correlation energies. The errors of the new approximation across periods are consistent with its semiclassical derivation, and are smaller by a factor of 2 than those of PBE. A related correction to the PBE exchange then yields errors smaller by a factor of 4. These results indisputably tie the uniform and slowly-varying gases to real systems.

We begin our analysis with the uniform electron gas (jellium). In a landmark of electronic structure theory, Gell-Mann and Brueckner[16] applied the random phase approximation (RPA) to find:

$$\epsilon_{\rm c}^{\rm unif} = c_0 \ \ln r_s - c_1 + \dots, \quad r_{\rm s} \to 0 \tag{1}$$

where $r_{\rm s} = (3/(4\pi n))^{1/3}$ is the Wigner-Seitz radius of density $n, c_0 = 0.031091$, and $c_1^{\rm RPA} = 0.07082$. We use

atomic units (energies in Hartrees) and give derivations for spin-unpolarized systems for simplicity, but all calculations include spin-polarization, unless otherwise noted. Our aim is to find the non-relativistic limit and all results are for this case. In fact, Eq. (1) yields the exact highdensity limit if $c_1 = 0.04664$, the correction from RPA being due to second-order exchange. An accurate modern parametrization that contains these limits is given in Ref. [17]. Then[18]

$$E_{\rm c}^{\rm LDA}[n] = \int d^3r \, n(\mathbf{r}) \, \epsilon_{\rm c}^{\rm unif}(n(\mathbf{r})), \qquad (2)$$

which greatly overestimates the magnitude of the correlation energy of atoms (factor of 2 or more). For atoms with large Z, insert $n^{\text{TF}}(\mathbf{r})$ into Eq. (2) to find:

$$E_{\rm c}^{\rm LDA} = -AZ \,\ln Z \,+ B^{\rm LDA}Z + \dots, \tag{3}$$

where $A = 2c_0/3 = 0.02072$ and $B^{\text{LDA}} = -0.00451$. The first term is exact for atoms[19], so we define

$$B = \lim_{Z \to \infty} (E_{\rm c}(Z)/Z + A \ln Z).$$
(4)

Fig. 1 suggests B is finite, undefined in LYP, finite but inaccurate in LDA, and roughly correct in PBE.

To understand why PBE should be accurate, we review the history of non-empirical GGAs. Again within RPA, Ma and Brueckner (MB) derive the leading gradient correction for the correlation energy of a slowly varying electron gas[15]. Defining

$$\Delta E_{\rm C} = E_{\rm C} - E_{\rm C}^{\rm LDA},\tag{5}$$

the gradient expansion approximation yields

$$\Delta \epsilon_{\rm c}^{\rm GEA}(\mathbf{r}) = \beta t^2(\mathbf{r}), \qquad (r_{\rm s} \to 0) \tag{6}$$

where $t = |\nabla n|/(2k_s n)$ is the dimensionless gradient for correlation, $\beta = 0.066725$ and $k_s = 2(3n/\pi)^{1/6}$ is the TF screening length[20]. This so strongly overcorrects E_c^{LDA} for atoms that some E_c become positive. MB showed that a simple Pade approximant works much better, creating the first modern GGA, and inspiring the work of Langreth and Perdew[21], among others.

But underlying some GGAs is the non-empirical realspace cutoff (RSC) procedure for the XC hole[14]. Write

$$E_{\rm xc} = \frac{1}{2} \int d^3r \int d^3r' \, \frac{n(\mathbf{r}) \, n_{\rm xc}(\mathbf{r}, \mathbf{r}')}{|\mathbf{r} - \mathbf{r}'|}.$$
 (7)

The LDA can be considered as approximating the true XC hole by that of a uniform gas:

$$n_{\rm xc}^{\rm LDA}(\mathbf{r}, \mathbf{r}') = n(\mathbf{r}) \left(\bar{g}^{\rm unif}(r_{\rm s}(\mathbf{r}), |\mathbf{r} - \mathbf{r}'|) - 1 \right)$$
(8)

where \bar{g}^{unif} is the (coupling-constant averaged) paircorrelation function of the uniform gas[22]. Insertion of this approximate hole into Eq. (7) yields $E_{\text{xc}}^{\text{LDA}}[n]$. While $e_{\text{xc}}^{\text{unif}}(n(\mathbf{r}))$ is not accurate point-wise[23], the system- and spherical average of the LDA hole is. This is because the

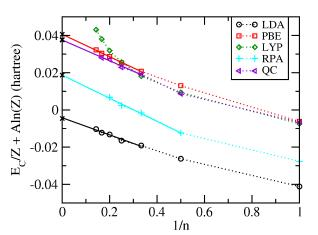


FIG. 2. Same as Fig 1, but plotted against inverse principal quantum number, and using only noble gases. Solid lines are straight-line extrapolations to estimate B of Eq. (4).

LDA hole satisfies some basic conditions (normalized to -1 and $n_{\rm x}(\mathbf{r}, \mathbf{r}') \leq 0$), so it roughly mimics the exact hole. Hence the reliability and systematic errors of LDA [23].

This analysis shows why the gradient expansion fails: $n_{\rm xc}^{\rm GEA}$ for a non-slowly varying system has large unphysical corrections to $n_{\rm xc}^{\rm LDA}$, violating the exact conditions[24]. The RSC construction sharply cuts off the parts of the hole that violate these conditions. The PBE functional is a parametrization of RSC and the paper also showed how the basic features could be deduced by restraining simple forms with exact conditions[20]. Its form for correlation is

$$\Delta \epsilon_{\rm c}^{\rm PBE}(r_{\rm s},t) = c_0 \, \ln\left[1 + \beta \, t^2 \, F(\tilde{A}t^2)/c_0\right], \qquad (9)$$

where $F = (1 + x)/(1 + x + x^2)$, and

$$\beta \tilde{A}^{-1} = c_0 \left[\exp(-\epsilon_{\rm c}^{\rm unif}/c_0) - 1 \right]. \tag{10}$$

This form yields a finite $E_{\rm c}$ in the high-density limit of finite systems, zero correlation as $t \to \infty$, and recovers the gradient expansion for small t, just as RSC does[20].

Everything discussed so far is long known. Our analysis begins by noting that accurate values of B cannot be extracted directly from Fig. 1. The extrapolation to $Z \to \infty$ is obscured by the oscillations across the periodic table. Using methods developed in Ref. [25], in Fig. 2 we include only noble gases and plot as a function of inverse principal quantum number. By linear extrapolation, we find B is about 0.038 for QC, and 0.0406 for PBE. The analogous plots for alkali earths give asymptotes 1 to 2 milliHartree higher. We can also find $B^{\rm PBE}$ analytically. As $r_{\rm s} \to 0$, $\tilde{A} \to 0$ and $F \to 1$, yielding

$$\Delta \epsilon_{\rm c}^{\rm PBE}(0,t) = c_0 \,\ln(1 + \beta t^2/c_0). \tag{11}$$

Inserting an accurate[26] $n^{\text{TF}}(\mathbf{r})$ yields $B^{\text{PBE}} = 0.0393$ exactly[10]. The agreement within a few milliHartree validates the extrapolation.

We pause to discuss the message of Figs 1 and 2. First, the original idea of MB, that of resumming the gradient expansion, is validated, but the real-space construction for the correlation hole is needed. Second, the LDA and RSC determine the correlation energies of atoms for large Z, explaining their relevance to atomic and molecular systems. Third, the large-Z expansion determines which conditions in functional construction ensure accurate energies. Any approximation, such as LYP, which does not produce the $AZ \ln Z$ dependence, worsens with increasing Z: LYP is not optimal even for 3d transition metal complexes[27].

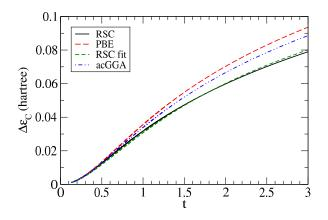


FIG. 3. $\Delta \epsilon_{\rm C}(0,t)$ for real-space cutoff (RSC), PBE, our fit to RSC, and the asymptotically correct GGA (acGGA).

The accuracy of $B^{\rm PBE}$ suggests the real-space cut-off procedure is highly accurate here. To check this, we derive RSC in the large-Z limit. Appendix C of Ref. [14] gives formulas for RSC as $r_{\rm s} \rightarrow 0$. Solving the RSC equations numerically, we find Fig. 3, which compares PBE and RSC for the high-density limit. The result is rather surprising. Although PBE follows RSC almost perfectly for t < 1/2, they clearly differ for large t. They both have the same $\ln t$ divergence for large t, but differ in the next order. Define

$$C = \lim_{t \to \infty} (\Delta \epsilon_{\rm c}^{\rm GGA}(0, t) - 2c_0 \,\ln t), \tag{12}$$

to find $C^{\text{PBE}} = c_0 \ln(\beta/c_0) = 0.0237$. For the real-space construction, define

$$\gamma = \lim_{\epsilon \to 0} \int_{\epsilon}^{\infty} dv \, \frac{f_1(v) - 4c_0}{2v},\tag{13}$$

where $v = k_{\rm s} u$ and $f_1(v)$ is the dimensionless radial $n_{\rm c}^{\rm LDA}(u)$ in RPA. Then

$$C^{\text{RSC}} = c_0 (3 - 2\ln(3\pi\sqrt{6c_0})) + \gamma,$$
 (14)

which is about -0.0044 with the models of Ref. [14]. We use this to fit the RSC curve with a simple form:

$$\Delta \epsilon_{\rm c}^{\rm RSC}(0,t) = c_0 \ln \left[1 + \beta t^2 P(t)/c_0 \right]$$
(15)

where $P(t) = (1 + t/\tau)/(1 + \tilde{c}t/\tau)$, $c_0 \ln \tilde{c} = C^{\text{PBE}} - C^{\text{RSC}}$, and $\tau = 4.5$ is chosen to match the RSC curve. This satisfies all the conditions of PBE correlation, plus one more: it contains the RSC leading correction to $\ln t$, unlike PBE. Then $B^{\text{RSC}} = 0.0327$. The difference from PBE is small, because t is < 1 for most of the TF atom (see Fig 9 of Ref. [26]), reflecting the uncertainty in RSC in this limit.

To construct an approximation without this uncertainty, we keep τ the same, but choose $\tilde{c}_{AC} = 1.467$, which reproduces our best estimate of *B*. Our asymptotically corrected GGA (acGGA) is then

$$\Delta \epsilon_{\rm c}^{\rm acGGA}(r_s, t) = c_0 \, \ln\left[1 + \beta \tilde{t}^2 F(\tilde{t}^2)/c_0\right]. \tag{16}$$

where $\tilde{t} = t\sqrt{P(t)}$. acGGA satisfies *all* the conditions of PBE correlation, but also reproduces the correct large-Z behavior for atoms. Unlike other suggestions[12, 28], this is not a change of the constants in the PBE form, but a new form without which this condition cannot be satisfied.

We need more data to test and understand our approximation: Z up to 18[29] is too far from the asymptotic region, and the spherical atoms alone[13] are too sparse. For $19 \leq Z \leq 54$ we have performed RPA calculations, evaluating the coupling constant integration using the fluctuation-dissipation theorem at imaginary frequency. We used the optimized effective potential $v_{\text{LEXX}}(\mathbf{r})$ for the linear exact exchange (LEXX)[30] functional (found via the Krieger, Li and Iafrate approximation[31]). Even for open-shell systems $v_{\text{LEXX}}(\mathbf{r})$ is independent of both spin and angle, and includes important features of the exact potential due to its inclusion of static correlation. Details can be found in Refs. 30 and 32, and its extension to d shells via ensemble averaging[33] will be discussed in a longer paper. We then fit the correction:

$$E^{\rm QC} \approx E^{\rm RPA} + Z(0.0199 + 0.00246/n(Z) + ...)$$
 (17)

where $n(Z) = (6Z+8)^{1/3}-2$. This agrees almost exactly with spherical atoms in the range $19 \le Z \le 54$ (Fig. 1), and with all atoms in $11 \le Z \le 18$, another illustration of the power of asymptotic analysis. All energies are listed in Supplementary Information.

	$E_{\rm C}$					$E_{\rm XC}$		
р	RPA+	LDA	LYP	PBE	ac	PBE	b88-ac	ac
1							0.038	
2	0.074	0.941	0.038	0.069	0.053	0.287	0.071	0.032
3	0.020	1.032	0.045	0.041	0.013	0.297	0.024	0.103
4	0.010	1.000	0.085	0.111	0.062	0.357	0.018	0.113
5	0.020	1.087	0.103	0.049	0.008	0.428	0.009	0.087
all	0.026	1.019	0.089	0.074	0.038	0.365	0.025	0.086

TABLE I. Mean absolute error (eV) of energy components per electron, taken with respect to our reference data set, and averaged over each period (p) of the periodic table.

The left side of Table I lists average errors for atomic correlation with respect to this reference set. LDA overestimates by about 1 eV per electron, consistent with its error for B. PBE reduces this error by about a factor of 10, consistent with its (almost) exact value for B. acGGA reduces this error by a further factor of 2, by being exact for *B*. The nefarious LYP does best for Z < 10, vital to organic chemistry, but is far worse past period 3. Even RPA+[34], which requires RPA correlation energies, is only slightly better than acGGA.

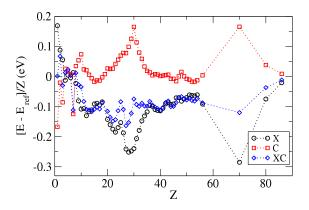


FIG. 4. Errors in energy components per electron as a function of Z for acGGA for X, C, and XC together. PBE errors are significantly larger (see Table I) and do not often cancel.

We close by applying the same methodology to E_x . In Ref. [11], it was shown that both B88[35] and PBE are asymptotically accurate for E_x . But close inspection of Table 1 of Ref. [11] shows a small underestimate in the coefficient from PBE. To correct this, we simply increase μ in the formula for E_x^{PBE} by 13%, to 0.249. We combine this with our correlation approximation to make acGGA, and plot XC energy errors per electron in Fig. 4. Remarkably, the bad actors (Z = 10, 30, 70) are the same for both X and C. To understand why these

- A. Pribram-Jones, D. A. Gross, and K. Burke, Annual Review of Physical Chemistry (2014).
- [2] M. A. Marques, M. J. Oliveira, and T. Burnus, Computer Physics Communications 183, 2272 (2012).
- [3] A. D. Becke, The Journal of Chemical Physics 98, 5648 (1993).
- [4] C. Lee, W. Yang, and R. G. Parr, Phys. Rev. B 37, 785 (1988).
- [5] P. Haas, F. Tran, P. Blaha, L. S. Pedroza, A. J. R. da Silva, M. M. Odashima, and K. Capelle, Phys. Rev. B 81, 125136 (2010).
- [6] E. Lieb and B. Simon, Phys. Rev. Lett. **31**, 681 (1973).
- [7] E. H. Lieb, Rev. Mod. Phys. 53, 603 (1981).
- [8] P. Elliott, D. Lee, A. Cangi, and K. Burke, Phys. Rev. Lett. 100, 256406 (2008).
- [9] J. Schwinger, Phys. Rev. A 24, 2353 (1981).
- [10] J. P. Perdew, L. A. Constantin, E. Sagvolden, and K. Burke, Phys. Rev. Lett. 97, 223002 (2006).
- [11] P. Elliott and K. Burke, Can. J. Chem. Ecol. 87, 1485 (2009).
- [12] J. P. Perdew, A. Ruzsinszky, G. I. Csonka, O. A. Vydrov, G. E. Scuseria, L. A. Constantin, X. Zhou, and K. Burke, Physical Review Letters **100**, 136406 (2008).
- [13] S. P. McCarthy and A. J. Thakkar, The Journal of Chem-

are bad, note that the semiclassical expansion performs worst when only the lowest level of a spatial orbital is occupied[36]. Writing $n(\mathbf{r})$ as a sum over contributions from different l-values, the bad actors are those at which a new *l*-shell has been filled for the first time (2p, 3d, 4f, respectively). A small energy error per electron keeps adding until that shell is filled. No such error occurs in the following period, so that even periods have much large acGGA errors than odd periods in Table 1. The X and C errors are like mirror images, so that they somewhat cancel each other, just as in LDA. This is reflected in the right side of Table I. For XC together, the acGGA MAE is less than a quarter of PBE's. In fairness, we note that the empirical B88 exchange functional is so asymptotically accurate that, combined with acGGA correlation, its error is three times smaller again.

Our results are quite general. Lieb-Simon scaling can be applied to any system, if bond lengths are also scaled[7]. TF energies become relatively exact, and we believe LDA X and C both do too. We expect B^{acGGA} to be highly accurate for molecules and solids, so our acGGA for XC may well prove more accurate than PBE for more than just atoms.

KB and SP thank NSF CHE-1112442 for support. SP acknowledges funding by the European Commission (Grant No. FP7-NMP-CRONOS). TG recognises computing support from the Griffith University Gowonda HPC Cluster. No empirical parameters were used in the construction of the approximation suggested here. Explicit formulas are given in Supplemental Information, and a more detailed account is in preparation.

ical Physics 134, 044102 (2011).

- [14] K. Burke, J. P. Perdew, and Y. Wang, "Derivation of a generalized gradient approximation: The pw91 density functional," in *Electronic Density Functional Theory: Recent Progress and New Directions*, edited by J. F. Dobson, G. Vignale, and M. P. Das (Plenum, NY, 1997) p. 81.
- [15] S.-K. Ma and K. Brueckner, Phys. Rev. 165, 18 (1968).
- [16] M. Gell-Mann and K. Brueckner, Phys. Rev. 106, 364 (1957).
- [17] J. P. Perdew and Y. Wang, Phys. Rev. B 45, 13244 (1992).
- [18] W. Kohn and L. J. Sham, Phys. Rev. 140, A1133 (1965).
- [19] H. Kunz and R. Rueedi, Phys. Rev. A 81, 032122 (2010).
- [20] J. P. Perdew, K. Burke, and M. Ernzerhof, Phys. Rev. Lett. 77, 3865 (1996), *ibid.* 78, 1396(E) (1997).
- [21] D. C. Langreth and J. P. Perdew, Phys. Rev. B 21, 5469 (1980).
- [22] J. P. Perdew and Y. Wang, Phys. Rev. B 46, 12947 (1992).
- [23] R. Jones and O. Gunnarsson, Rev. Mod. Phys. 61, 689 (1989).
- [24] K. Burke, J. P. Perdew, and M. Ernzerhof, The Journal of Chemical Physics 109, 3760 (1998).

- [25] L. A. Constantin, J. C. Snyder, J. P. Perdew, and K. Burke, The Journal of Chemical Physics 133, 241103 (2010).
- [26] D. Lee, L. A. Constantin, J. P. Perdew, and K. Burke, J. Chem. Phys. **130**, 034107 (2009).
- [27] F. Furche and J. Perdew, J. Chem. Phys. **124**, 044103 (2006).
- [28] Y. Zhang and W. Yang, Phys. Rev. Lett. 80, 890 (1998).
- [29] S. J. Chakravorty, S. R. Gwaltney, E. R. Davidson, F. A.
- Parpia, and C. F. Fischer, Phys. Rev. A 47, 3649 (1993).
 [30] T. Gould and J. F. Dobson, The Journal of Chemical Physics 138, 014103 (2013).
- [31] J. B. Krieger, Y. Li, and G. J. Iafrate, Phys. Rev. A 45, 101 (1992).
- [32] T. Gould and J. F. Dobson, The Journal of Chemical Physics 138, 014109 (2013).
- [33] J. P. Perdew, R. G. Parr, M. Levy, and J. L. Balduz, Phys. Rev. Lett. 49, 1691 (1982).
- [34] S. Kurth and J. P. Perdew, Phys. Rev. B 59, 10461 (1999).
- [35] A. D. Becke, Phys. Rev. A 38, 3098 (1988).
- [36] A. Cangi, D. Lee, P. Elliott, and K. Burke, Phys. Rev. B 81, 235128 (2010).