Effects of systematic phase errors on optimized quantum random-walk search algorithm

Zhang Yu-Chao, ^{1,2} Bao Wan-Su, ^{1,2}, * Wang Xiang, ^{1,2} and Fu Xiang-Qun^{1,2}

¹ Zhengzhou Information Science and Technology Institute, Zhengzhou, 450004, China

² Synergetic Innovation Center of Quantum Information and Quantum Physics,

University of Science and Technology of China, Hefei, Anhui 230026, China

(Dated: March 3, 2022)

This paper researches how the systematic errors in phase inversions affect the success rate and the number of iterations in optimized quantum random-walk search algorithm. Through geometric description of this algorithm, the model of the algorithm with phase errors is established and the relationship between the success rate of the algorithm, the database size, the number of iterations and the phase error is depicted. For a given sized database, we give both the maximum success rate of the algorithm and the required number of iterations when the algorithm is in the presence of phase errors. Through analysis and numerical simulations, it shows that optimized quantum random-walk search algorithm is more robust than Grover's algorithm.

PACS numbers: 03.67.Dd, 03.67.Hk

I. INTRODUCTION

Quantum computation follows the laws of quantum mechanics such as quantum interference, superposition and entanglement to achieve a new computing pattern of information processing with a powerful parallel computing capability. In 1996, the Grover algorithm^[1] proposed by Grover is one of the most typical quantum algorithms. It only needs $O(\sqrt{2^n})$ computational complexity to complete a 2^n -sized database search, achieving quadratic speed-up compared with the classical exhaustive algorithm. Grover's algorithm makes people see the great power of quantum algorithms. Since then further research based on Grover's algorithm is proposed continuously.^[2,3,4] Grover's algorithm has also been proved to be physically implemented.^[5]

In practice, errors in the implementation of phase inversion are inevitable, including systematic errors and random errors. The error of each step may be very small, but the scale of quantum computation is usually exponential level. So, it may lead to big errors finally and affect the algorithm results. The robustness of the algorithm to the error refers to the stability when it is affected by error interference. It can be measured by the change of success rate before and after the introduction of errors. In 2000, Gui Lu Long found systematic errors in phase inversions and random errors in Hadmard-Walsh transformations are the dominant effects in Grover's algorithm.^[6] In 2003, Shenvi studied the robustness of Grover's algorithm to a random phase error in the oracle and the error tolerability of the algorithm.^[7] It has a significant value in studying the robustness of quantum algorithms to errors, which can improve the reliability of quantum algorithms and benefiting the implementation of algorithms.

*Electronic address: 2010thzz@sina.com

In recent years, quantum random walk has become a research hot topic. Quantum random walk is the counterpart of the classical random walk. It evolves with quantum state and is affected by the quantum interference. In 2003, Shenvi proposed a quantum random-walk search algorithm (SKW algorithm). [8] It iterates $\frac{\pi}{4}\sqrt{2^{n+1}}$ times and the success rate is 0.5, which is the first algorithm using quantum random walk to reach quadratic speed-up on an unstructured 2^n -sized database. In 2008, Potocek put forward optimized quantum random-walk search algorithm (optimized SKW algorithm)^[9] on the basis of the former. It iterates $\frac{\pi}{4}\sqrt{2^n}$ times and the success rate is 1 approximately, achieving the same calculation results of Grover's algorithm. Since then, some quantum algorithms based on quantum random walks have been proposed.[10,11,12,13]

In 2006, Li Yun studied the effects of errors in phase inversions on SKW algorithm^[14] and found that in addition to reducing the probability of marked state eventually, the error also reduces the maximum probability of the unmarked state, which is different from Grover's algorithm. While in the relevant experiments (such as NMR), as long as the probability of the marked state is much higher than other states, the algorithm is still successful. One of the main differences between SKW algorithm and Grover's algorithm is the use of the Grover diffusion operator, $G = 2 |S^C\rangle \langle S^C| - I$. The Hilbert space of SKW algorithm is the tensor product $H = H^C \otimes H^S$, where \mathbf{H}^C is the n dimensional space associated with the quantum coin, and H^S is the 2^n dimensional Hilbert space representing the vertex. The Grover diffusion operator as the coin operator only acts on the n dimensional coin space, thus, $\left|S^{C}\right\rangle = \frac{1}{\sqrt{n}}\sum_{d=1}^{n}\left|d\right\rangle$. But in Grover's algorithm, it acts on the 2^n dimensional database, corresponding to the vertex space in SKW algorithm, thus, $|S^C\rangle = \frac{1}{\sqrt{2^n}} \sum_{x=1}^{2^n} |x\rangle$. The increment of work space will

increase the difficulty of quantum gates implementation and design costs. Also, it may result in introducing more errors, causing more interferences to the algorithm. From a practical point of view, the search algorithm based on random walk may have more advantages over Grover's algorithm. Therefore, its in-depth study has important theoretical significance and practical value. Currently, there is no research about the effects of errors on optimized SKW algorithm.

This paper studies the effects of systematic phase errors produced by the Grover diffusion operator in optimized SKW algorithm. With theoretical analysis and numerical simulations methods, we establish the model of the algorithm with phase errors and depict the relationship between the success rate of the algorithm, the database size, the phase error and the number of iterations. For a given sized database, the relationship between the maximum success rate of the algorithm and the phase error is given. The relationship between the required number of iterations and the phase error is also given. A critical value of the database scale is obtained. The algorithm will be almost unaffected by the error if the database scale is smaller than that. Numerical simulations show that optimized SKW algorithm is more robust than Grover's algorithm.

The rest of this paper is organized as follows. In Section 2, we introduce optimized SKW algorithm. The geometric description of optimized SKW algorithm is proposed in Section 3. Section 4 establishes the model of the algorithm with phase errors. In Section 5, we give the results of numerical simulation and make a robustness comparison with Grover's algorithm. The conclusion is summarized in Section 6.

II. OPTIMIZED SKW ALGORITHM

Optimized quantum random walk search is based on a quantum random walk on a hypercube. The n dimensional hypercube is a graph with 2^n vertices, each of which can be labelled by an n-bit binary string. Two vertices are connected by an edge if their Hamming distance is 1. The data in the 2^n -sized database is expressed in binary, $\vec{x} = (x_1, x_2 \cdots x_n)$, $x_i = \{0, 1\}$. $|\vec{x}|$ is its Hamming weight and $p(\vec{x}) = |\vec{x}| \mod 2$ is its parity bit. Then they can be mapped to a 2^{n+1} dimensional space, $\vec{x} \to \vec{x}' = \vec{x}||p(\vec{x})$, i.e. adding the parity bit at last. As the oracle contains information of the marked state and it is one-to-one with \vec{x}' , we suppose the oracle is still able to identify the marked state after mapping.

When \vec{x}' corresponds to the vertex of a dimensional n+1 hypercube, the Hamming weights of these vertices are even. Assuming that the marked vertex is $|0\rangle$, its selection does not affect the final result since the hypercube is symmetrical. This database search problem is then equivalent to searching for a single marked vertex amongst the even vertices on the hypercube.

In detail, optimized SKW algorithm can be described

by the repeated application of a unitary evolution operator UU' on the Hilbert space $\mathbf{H} = \mathbf{H}^C \otimes \mathbf{H}^S$ of n+1 dimensional hypercube. Each state in H can be described as $|d, \vec{x}\rangle$, where d specifies the state of the coin and \vec{x} specifies the position on the hypercube. The operators can be written as

$$U = S \cdot C_0, \tag{1}$$

$$U' = S \cdot C',\tag{2}$$

where the shift operator is

$$S = \sum_{x=0}^{2^{n+1}-1} \sum_{d=1}^{n+1} |d, \vec{x} \oplus \vec{e}_d\rangle \langle d, \vec{x}|.$$
 (3)

It depends on the state of the coin to map a state $|d, \vec{x}\rangle$ onto the state $|d, \vec{x} \oplus \vec{e}_d\rangle$, where $|\vec{e}_d\rangle = |0 \cdots 010 \cdots 0\rangle$ is a null vector except for a single 1 entry at the dth component. The coin operator can be written as

$$C' = C_0 \otimes I + (C_1 - C_0) \otimes |0\rangle \langle 0|. \tag{4}$$

It consists of two parts C_0 and C_1 . C_0 acts on unmarked vertices, which is generally chosen as Grover operator.

$$C_0 = G = 2 \left| S^C \right\rangle \left\langle S^C \right| - I,\tag{5}$$

where $|S^C\rangle = \frac{1}{\sqrt{n+1}} \sum_{d=1}^{n+1} |d\rangle$ is the equal superposition over all n+1 directions. C_1 acts on the marked vertex, which is generally chosen as -I.

Optimized SKW algorithm is implemented as follows:

- (1) Initialize the quantum computer to the equal superposition over all states, $|\psi_0\rangle = |S^C\rangle \otimes |S^S\rangle$. By orthogonal projection P_e , $|\psi_0\rangle$ is mapped to the basis vectors that Hamming weight of vertices are even to obtain the initial state $|\psi_0^{(e)}\rangle$.
- (2) Apply the evolution operator $UU' = S \cdot (C_0 \otimes I) \cdot S \cdot C'$ to the initial state $\left| \psi_0^{(e)} \right\rangle$ with $\frac{\pi}{4} \sqrt{2^n}$ times. C' is used to flip the phase of the marked state, $C' \left| S^C \right\rangle \otimes |x\rangle = (-1)^{f(x)} \left| S^C \right\rangle \otimes |x\rangle$, when $|x\rangle = |0\rangle$, f(x) = 1; when $|x\rangle \neq |0\rangle$, f(x) = 0.
- (3) Measure the quantum state. The probability of marked state $|S^C\rangle \otimes |0\rangle$ is $1-O(\frac{1}{n+1})$.

The coin operator C' changes the phase to mark state in the algorithm, taking on the function of an oracle. It iterates $\frac{\pi}{4}\sqrt{2^n}$ times under ideal conditions and the success rate is 1 approximately. Each iteration is equivalent to twice walks on the hypercube, containing four operations with two coin-flip operations and two transfer operations. C' is only applied once, so each iteration only calls oracle once.

In order to establish and analyze the model of optimized SKW algorithm with phase errors, the geometric description of optimized SKW algorithm will be given in the following.

III. GEOMETRIC DESCRIPTION OF OPTIMIZED SKW ALGORITHM

In order to simplify the problem, let us first show that the random walk on the hypercube can be collapsed onto a random walk on the line. We use the method presented in [8]. Let P_{ij} be the permutation operator defined in Theorem 1 of [8].

Theorem 1 U and U' are the unitary operators in Section 2 and P_{ij} is the permutation operator. Then UU' and P_{ij} satisfy $P_{ij}^+UU'P_{ij} = UU'$.

Proof: It can be obtained from Theorem 1 in [8] that $P_{ij}^+UP_{ij}=U$ and $P_{ij}^+U'P_{ij}=U'$. We multiply these two equations by the left and right respectively and the theorem is proved.

Since the initial state $\left|\psi_0^{(e)}\right\rangle$ is an eigenvector of P_{ij} with eigenvalue 1 for all i and j. According to Theorem 1, any intermediate state $(UU')^t\left|\psi_0^{(e)}\right\rangle$ must also be an eigenvector of eigenvalue 1 with respect to P_{ij} . Thus $(UU')^t$ preserves the symmetry of $\left|\psi_0^{(e)}\right\rangle$ with respect to bit swaps. Define 2n basis states, $|R,0\rangle,|L,1\rangle,|R,1\rangle\cdots|R,n-1\rangle,|L,n\rangle$, that their specific forms are the same with equation (10) and (11) in [8]. Based on the above basis states, the coin operator and shift operator will be rewrote respectively by equation (13) and (12) in [8]. So, the unitary operators also become the form of (14) and (15) in [8].

As both U and U' are real matrices, UU and UU' are also real matrices. Their eigenvalues and eigenvectors are complex conjugate pairs. Before analyzing the eigenvalue spectrum of UU', let's analyze the eigenvalue spectrum of UU first.

The eigenvalue spectrum of U is already given in [15]. Since $UU \left| v_{\vec{k}} \right\rangle = U(e^{\pm i\omega_k} \left| v_{\vec{k}} \right\rangle) = e^{\pm i2\omega_k} \left| v_{\vec{k}} \right\rangle$, we obtain the eigenvalue spectrum of UU,

$$e^{\pm i2\omega_k} = \cos 2\omega_k \pm i \sin 2\omega_k = 1 + \frac{8k(k-n)}{n^2} \pm i \frac{4(n-2k)}{n^2} \sqrt{k(n-k)}.$$
 (6)

Theorem 2 U and U' are the unitary operators in Section 2. Then there are two eigenvectors of UU' with eigenvalues close to 1.

proof: Supposing the size of the database is 2^{n-1} and n is a multiple of 4. We construct two approximate eigenvectors of UU', $\left|\psi_0^{(e)}\right\rangle$ and $\left|\psi_1\right\rangle$,

$$\begin{split} \left| \psi_0^{(e)} \right> &= \frac{1}{\sqrt{2^{n-1}}} \left| R, 0 \right> + \frac{1}{\sqrt{2^{n-1}}} \left| L, n \right> \\ &+ \sum_{x=1}^{\frac{n}{2}-1} \left(\sqrt{\frac{\binom{n-1}{2x}}{2^{n-1}}} \left| R, 2x \right> \right. \\ &+ \sqrt{\frac{\binom{n-1}{2x-1}}{2^{n-1}}} \left| L, 2x \right> \right), \end{split}$$

$$|\psi_1\rangle = \frac{1}{c} \left(\sum_{x=0}^{\frac{n}{4}-1} \frac{1}{\sqrt{\binom{n-1}{2x}}} |R, 2x\rangle - \frac{1}{\sqrt{\binom{n-1}{2x+1}}} |L, 2x+2\rangle \right).$$
 (7)

where
$$c = \sqrt{\sum_{x=0}^{\frac{n}{2}-1} \frac{1}{\binom{n-1}{x}}}$$
. We evaluate

$$UU' \left| \psi_0^{(e)} \right\rangle = \left| \psi_0^{(e)} \right\rangle - \frac{2}{\sqrt{2^{n-1}}} \left(\frac{2-n}{n} \left| R, 0 \right\rangle + \frac{2\sqrt{n-1}}{n} \left| L, 2 \right\rangle \right), \tag{8}$$

obtaining

$$\left\langle \psi_0^{(e)} \middle| UU' \middle| \psi_0^{(e)} \right\rangle = 1 - \frac{1}{2^{n-2}}.$$
 (9)

So, when n is large enough, $|\psi_0^{(e)}\rangle$ is an eigenvector of UU' with eigenvalue close to 1. Then we evaluate

$$UU' |\psi_{1}\rangle = |\psi_{1}\rangle - \frac{1}{c}(1 - \frac{2}{n}) \frac{1}{\sqrt{\left(\frac{n-1}{\frac{n}{2}} - 2\right)}} (|R, \frac{n}{2} - 2\rangle + |L, \frac{n}{2} + 2\rangle)$$

$$-\frac{1}{c} \frac{2}{n} \frac{1}{\sqrt{\left(\frac{n-1}{\frac{n}{2}} - 1\right)}} (|R, \frac{n}{2}\rangle + |L, \frac{n}{2}\rangle)$$

$$(10)$$

in the same way to obtain

$$\langle \psi_1 | UU' | \psi_1 \rangle = 1 - \frac{1}{c^2 \begin{pmatrix} n-1 \\ n/2 \end{pmatrix}}.$$
 (11)

Since $1 < c^2 < 1 + \frac{2}{n}$, $|\psi_1\rangle$ is also an eigenvector of UU' with eigenvalue close to 1. The theorem is proved.

Then according to Theorem 2,3 in [8] and the eigenvalue spectrum of UU, it can be obtained that there are exactly two eigenvalues $e^{i\omega'_0}$, $e^{-i\omega'_0}$ of UU' with their real parts bigger than

$$L = 1 - \frac{8n}{3(n+1)^2}. (12)$$

Set the corresponding eigenvectors $|\omega'_0\rangle$ and $|-\omega'_0\rangle$, satisfying $|\omega'_0\rangle = |-\omega'_0\rangle^*$. According to the Theorem 4 in [8], $|\omega'_0\rangle$ and $|-\omega'_0\rangle$ can be also proved to be approximately composed of the linear combination of $|\psi_0^{(e)}\rangle$ and $|\psi_1\rangle$,

$$|\omega'_0\rangle \approx \frac{1}{\sqrt{2}}(|\psi_0^{(e)}\rangle + i|\psi_1\rangle),$$
 (13)

$$|-\omega'_0\rangle \approx \frac{1}{\sqrt{2}}(\left|\psi_0^{(e)}\right\rangle - i\left|\psi_1\right\rangle).$$
 (14)

Finally, we evaluate the range of ω_0' . First we evaluate to obtain

$$\langle \psi_1 | UU' | \psi_0^{(e)} \rangle = \langle \psi_1 | \psi_0^{(e)} \rangle + \frac{1}{c} \frac{2}{\sqrt{2^n}}, \quad (15)$$

$$\left\langle \psi_0^{(e)} \middle| UU' \middle| \psi_1 \right\rangle = \left\langle \psi_0^{(e)} \middle| \psi_1 \right\rangle - \frac{1}{c} \frac{2}{\sqrt{2^n}}. \tag{16}$$

Supposing $|\alpha\rangle = \frac{1}{\sqrt{2}}(\left|\psi_0^{(e)}\right\rangle + i\left|\psi_1\right\rangle)$, according to the Theorem 5 in [8],

$$|e^{i\omega'_{0}} - \langle \alpha | U' | \alpha \rangle |$$

$$\leq 2\left(\frac{3(n+1)^{2}}{n \cdot 2^{n+4}} + \frac{3(n+1)^{2}}{16c^{2} \cdot n \cdot \left(\frac{n}{2} + 1\right)}\right) = O\left(\frac{3/2}{2^{n}}\right)$$
(17)

is obtained. The imaginary part is

$$\operatorname{Im} \langle \alpha | U' | \alpha \rangle = \frac{1}{2} \left(\left\langle \psi_0^{(e)} \middle| UU' | \psi_1 \right\rangle - \left\langle \psi_1 \middle| UU' \middle| \psi_0^{(e)} \right\rangle \right)$$
$$= -\frac{1}{c} \frac{2}{\sqrt{2^n}}. \tag{18}$$

On the other hand, because of

$$|\sin \omega_0' - \operatorname{Im} \langle \alpha | U' | \alpha \rangle| = |\operatorname{Im} (e^{i\omega'_0} - \langle \alpha | U' | \alpha \rangle)|$$

$$\leq |e^{i\omega'_0} - \langle \alpha | U' | \alpha \rangle| \leq O(\frac{n^{3/2}}{2^n}) \quad (19)$$

so,

$$|\sin \omega_0' + \frac{2}{c \cdot \sqrt{2^n}}| \le O(\frac{n^{3/2}}{2^n}).$$
 (20)

When ω_0' tends to 0, there will be $\sin \omega_0' = \omega_0' + O({\omega_0'}^3)$. So

$$-\frac{2}{c\cdot\sqrt{2^n}} - O(\frac{n^{3/2}}{2^n}) \le \omega_0' \le -\frac{2}{c\cdot\sqrt{2^n}} + O(\frac{n^{3/2}}{2^n}). \tag{21}$$

At last this algorithm can be geometrically described through the above conclusions. Starting with the initial state $|\psi_0^{(e)}\rangle$, it successively iterates t times,

$$(UU')^{t} \left| \psi_{0}^{(e)} \right\rangle = \frac{1}{\sqrt{2}} \left(e^{i\omega'_{0}t} \left| \omega'_{0} \right\rangle + e^{-i\omega'_{0}t} \left| -\omega'_{0} \right\rangle \right)$$
$$= \cos \omega'_{0}t \left| \psi_{0}^{(e)} \right\rangle - \sin \omega'_{0}t \left| \psi_{1} \right\rangle. (22)$$

Each iteration is equivalent to a rotation of angle $|\omega_0'|$ on the plane composed of the initial state $|\psi_0^{(e)}\rangle=\frac{1}{\sqrt{2}}(|\omega_0'\rangle+|-\omega_0'\rangle)$ and $|\psi_1\rangle=\frac{i}{\sqrt{2}}(|\omega_0'\rangle-|-\omega_0'\rangle)$ (shown in Fig. 1). Because of $\langle\psi_0^{(e)}|\psi_1\rangle=0$, the required iteration times is $\frac{\pi}{2|\omega_0'|}=\frac{\pi}{4}\sqrt{2^n}$. After obtaining $|\psi_1\rangle$, the marked state $|R,0\rangle$ can be measured with probability $p=|\langle R,0|\psi_1\rangle|^2=\frac{1}{c^2}$. So the success rate of the algorithm is $1-O(\frac{1}{n+1})$. Both the number of iterations and the success rate meet the conclusions in [9]. The geometric description of optimized SKW algorithm has been presented.

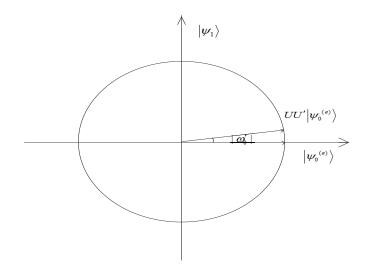


FIG. 1: Each iteration of the algorithm UU' can be viewed as a rotation on the plane composed of the initial state $|\psi_0^{(e)}\rangle$ and the final state $|\psi_1\rangle$. The rotation angle is $|\omega_0'|$

IV. MODEL OF THE ALGORITHM WITH PHASE ERRORS

A. Build the model

The model of the algorithm with phase errors can be built after the geometric description of the original algorithm. Let the database size be 2^{n-1} . As the Grover operator imperfections in phase inversions of the algorithm are systematic, the explicit form of the inaccurate operator can be written as

$$\widetilde{C_0} = G = (1 - e^{i\theta}) \left| S^C \right\rangle \left\langle S^C \right| - I, \tag{23}$$

where $\theta = \pi + \delta$ and δ is a constant error. When $\delta = 0$, it recovers the original operator. Then the coin operator with errors can be written as

$$\widetilde{C'} = \widetilde{C_0} \otimes I + (C_1 - \widetilde{C_0}) \otimes |0\rangle \langle 0|.$$
 (24)

The evolution operator becomes

$$\widetilde{U} = S \cdot \widetilde{C_0},\tag{25}$$

$$\widetilde{U'} = S \cdot \widetilde{C'}. \tag{26}$$

Each iteration of the algorithm becomes $\widetilde{U}\widetilde{U}'$.

We analyze the eigenvalue spectrum of $\widetilde{U}\widetilde{U}$ first. The eigenvalue spectrum of \widetilde{U} is already given by [14] with

$$e^{i\widetilde{\omega_k}} = \frac{1}{2}(1 - e^{i\theta}) - (1 - e^{i\theta})\frac{k}{n} \mp \frac{1}{2}\sqrt{(1 - e^{i\theta})^2 \frac{(n - 2k)^2}{n^2} + 4e^{i\theta}},$$
(27)

 $k\neq 0, k\neq n.$ When $k=0, \ e^{i\widetilde{\omega_0}}=-e^{i\theta}=\cos\delta+i\sin\delta;$ $k=n, \ e^{i\widetilde{\omega_n}}=e^{i\theta}.$ The introduction of errors lead to an δ angle deviation between $e^{i\widetilde{\omega_0}}$ and $e^{i\omega_0}=1$ on the polar coordinate plane (see fig. 4.1 in [17]). The eigenvalue spectrum of $\widetilde{U}\widetilde{U}$ is $e^{2i\widetilde{\omega_k}}$, when $k=0, \ e^{2i\widetilde{\omega_0}}=e^{2i\theta}=\cos2\delta+i\sin2\delta.$ So, there is an 2δ angle deviation between $e^{2i\widetilde{\omega_0}}$ and $e^{2i\omega_0}$ on the polar coordinate plane. Eigenvalues are no longer complex conjugate pairs.

For the eigenvalue of $\widetilde{UU'}$, it only needs to analyze $e^{i\widetilde{\omega'}_0}$, $e^{i\widetilde{\omega'}_1}$, which originally correspond to the eigenvectors $|\omega'_0\rangle$ and $|-\omega'_0\rangle$, because they determine the initial state and the final state of the algorithm. These two eigenvalues are conjugate pairs originally. But the introduction of errors lead to them being no longer conjugate. When δ increases, the difference of these two eigenvalues gradually increased. $e^{i\widetilde{\omega'}_0}$ and $e^{i\widetilde{\omega'}_1}$ will gradually approach 1 and $e^{i2\theta}$ respectively according to [14]. If δ is very small, they are still in the vicinity of 1.

According to Theorem 1 and [14], the random walk which introduces phase errors can also be collapsed onto a random walk on the line. To redefine the operator, where

$$\widetilde{U'} = \widetilde{U} - (1 - e^{i\theta}) |L, 1\rangle \langle R, 0|, \qquad (28)$$

the specific form of \widetilde{U} has been redefined in [14].

Expanding eigenvalues of $\widetilde{U}\widetilde{U}$ to the second order with respect to δ and using the Theorem 2 and Theorem 3 in [8], it is can be proved that there are exactly two eigenvalues of $\widetilde{U}\widetilde{U}'$ with their real parts \widetilde{L} bigger than

$$1 - \frac{1}{3} \left[\left(\frac{8}{n} - \frac{8}{n^2} \right) - \left(2 - \frac{4}{n} \right) \frac{\sqrt{n-1}}{n} \delta + 3 \left(\frac{1}{3} + \frac{2}{n^2} - \frac{2}{n} \right) \delta^2 \right]. \tag{29}$$

When $\delta = 0$ and n is replaced by n + 1, it is equal to equation (13). Then we evaluate

$$\widetilde{U}\widetilde{U'} \left| \psi_0^{(e)} \right\rangle = e^{2i\theta} \left| \psi_0^{(e)} \right\rangle - \frac{1 - e^{i\theta}}{\sqrt{2^{n-1}}} \left(\frac{1 - e^{i\theta} - n}{n} \left| R, 0 \right\rangle \right. \\ \left. + \frac{(1 - e^{i\theta})\sqrt{n-1}}{n} \left| L, 2 \right\rangle \right), \tag{30}$$

so

$$\left\langle \psi_0^{(e)} \middle| \widetilde{U}\widetilde{U}' \middle| \psi_0^{(e)} \right\rangle = e^{2i\theta} - \frac{(e^{i\theta} - 1)e^{i\theta}}{2^{n-1}}$$

$$= e^{2i\delta} - \frac{(e^{i\delta} + 1)e^{i\delta}}{2^{n-1}}.$$

$$(31)$$

In the same way

$$\widetilde{U}\widetilde{U'}|\psi_{1}\rangle = |\psi_{1}\rangle - \frac{(1-e^{i\theta})^{2}}{c\cdot 4}(1-\frac{2}{n})\frac{1}{\sqrt{\left(\frac{n-1}{\frac{n}{2}}-2\right)}}(\left|R,\frac{n}{2}-2\right\rangle + \left|L,\frac{n}{2}+2\right\rangle)$$

$$-\frac{1}{c}(\frac{1-e^{i2\theta}}{4} + \frac{(1-e^{i\theta})^{2}}{2n})\frac{1}{\sqrt{\left(\frac{n-1}{\frac{n}{2}}-1\right)}}(\left|R,\frac{n}{2}\right\rangle + \left|L,\frac{n}{2}\right\rangle),$$
(32)

SO

$$\langle \psi_1 | \widetilde{U}\widetilde{U}' | \psi_1 \rangle = 1 - \frac{(e^{i\theta} - 1)e^{i\theta}}{2c^2 \binom{n-1}{n/2}} = 1 - \frac{(e^{i\delta} + 1)e^{i\delta}}{2c^2 \binom{n-1}{n/2}}.$$
(33)

From the above equations (32) and (34), when n is big enough, $\left|\psi_0^{(e)}\right\rangle$ is an eigenvector of $\widetilde{U}\widetilde{U'}$ with eigenvalue close to $e^{2i\delta}$ and $|\psi_1\rangle$ is an eigenvector of $|\psi_1\rangle$ with eigenvalue close to 1. Because $e^{2i\delta}=\cos 2\delta+i\sin 2\delta$, its real part can be expanded by Taylor expansion $\cos 2\delta=1-2\delta^2$. Based on the analysis above, when the error is small, the algorithm can still be viewed as rotation on the two-dimensional plane composed of (7) and (8).

B. analysis of the algorithm

With the error increasing gradually, $\left|\widetilde{\omega'_0}\right\rangle$ and $\left|\widetilde{\omega'_1}\right\rangle$ are no longer conjugate. They can't be expressed as the linear combination of (14) and (15). So the algorithm can't rotate from $\left|\psi_0^{(e)}\right\rangle$ to $\left|\psi_1\right\rangle$ completely, and the probability to obtain $\left|\psi_1\right\rangle$ becomes small finally.

Expanding $|\psi_0^{(e)}\rangle$ and $|\psi_1\rangle$ with $|\widetilde{\omega'_0}\rangle$ and $|\widetilde{\omega'_1}\rangle$ respectively, we obtain

$$\left|\psi_0^{(e)}\right\rangle = a_0 \left|\widetilde{\omega'_0}\right\rangle + a_1 \left|\widetilde{\omega'_1}\right\rangle + \sqrt{1 - a_0^2 - a_1^2} \left|\gamma_0\right\rangle, (34)$$

$$|\psi_1\rangle = b_0 \left|\widetilde{\omega'_0}\right\rangle + b_1 \left|\widetilde{\omega'_1}\right\rangle + \sqrt{1 - b_0^2 - b_1^2} \left|\gamma_1\right\rangle, \quad (35)$$

where $|\gamma_0\rangle$ and $|\gamma_1\rangle$ are the normalized vectors orthogonal to $|\widetilde{\omega'_0}\rangle$ and $|\widetilde{\omega'_1}\rangle$. a_0, a_1, b_0, b_1 are the complex numbers, decided by δ and n. Evaluating

$$1 - \frac{1}{2^{n-2}} - \delta^{2}(2 - \frac{5}{2^{n}})$$

$$= \operatorname{Re}(\left\langle \psi_{0}^{(e)} \middle| \widetilde{U}\widetilde{U}' \middle| \psi_{0}^{(e)} \right\rangle)$$

$$= \sum_{j} \cos \widetilde{\omega_{j}} \middle| \left\langle \widetilde{\omega_{j}} \middle| \psi_{0}^{(e)} \right\rangle^{2} \middle|$$

$$= a_{0}^{2} \cos \widetilde{\omega_{0}} + a_{1}^{2} \cos \widetilde{\omega_{1}} + \sum_{j \neq 0, 1} \cos \widetilde{\omega_{j}} \middle| \left\langle \widetilde{\omega_{j}} \middle| \psi_{0}^{(e)} \right\rangle^{2} \middle|$$

$$< a_{0}^{2} + a_{1}^{2} + \widetilde{L}(1 - a_{0}^{2} - a_{1}^{2}) , \qquad (36)$$

we obtain

$$a_0^2 + a_1^2 > 1 - \frac{1}{1 - \widetilde{L}} \left[\frac{1}{2^{n-2}} + (2 - \frac{5}{2^n}) \delta^2 \right].$$
 (37)

In the same way, evaluating Re $\langle \psi_1 | \widetilde{U}\widetilde{U}' | \psi_1 \rangle$, we obtain

$$b_0^2 + b_1^2 > 1 - \frac{1}{1 - \widetilde{L}} \left(\frac{4 - 5\delta^2}{4c^2 \binom{n - 1}{n/2}} \right).$$
 (38)

Now the algorithm in the presence of phase errors can be geometrically described through the above conclusions. Applying the operator on the initial state $\left|\psi_0^{(e)}\right\rangle$ successively with t times, we get

$$\begin{split} &(\widetilde{U}\widetilde{U'})^t \left| \psi_0^{(e)} \right\rangle \\ &= a_0 e^{i\widetilde{\omega'}_0 t} \left| \widetilde{\omega'}_0 \right\rangle + a_1 e^{i\widetilde{\omega'}_1 t} \left| \widetilde{\omega'}_1 \right\rangle + \sqrt{1 - a_0^2 - a_1^2} \left| \gamma_0^t \right\rangle \\ &= \frac{a_0 b_1 e^{i\widetilde{\omega'}_0 t} - a_1 b_0 e^{i\widetilde{\omega'}_1 t}}{a_0 b_1 - a_1 b_0} (\left| \psi_0^{(e)} \right\rangle - \sqrt{\varepsilon_0} \left| \gamma_0 \right\rangle) \\ &- \frac{a_0 a_1 (e^{i\widetilde{\omega'}_0 t} - e^{i\widetilde{\omega'}_1 t})}{a_0 b_1 - a_1 b_0} (\left| \psi_1 \right\rangle - \sqrt{\varepsilon_1} \left| \gamma_1 \right\rangle) + \sqrt{\varepsilon_0} \left| \gamma_0^t \right\rangle, \\ &\qquad \qquad (39) \\ \text{where } \left| \gamma_0^t \right\rangle &= (\widetilde{U}\widetilde{U'})^t \left| \gamma_0 \right\rangle, \ \sqrt{1 - a_0^2 - a_1^2} &= \sqrt{\varepsilon_0} \ \text{and} \\ \sqrt{1 - b_0^2 - b_1^2} &= \sqrt{\varepsilon_1}. \ \text{So, the amplitude of } \left| \psi_1 \right\rangle \text{ is} \end{split}$$

$$w = \frac{a_0 a_1 (e^{i\widetilde{\omega'}_0 t} - e^{i\widetilde{\omega'}_1 t})}{a_0 b_1 - a_1 b_0},\tag{40}$$

decided by eigenvalues $e^{i\widetilde{\omega'_0}}$, $e^{i\widetilde{\omega'_1}}$, iteration times t and coefficients a_0, a_1, b_0, b_1 .

When $\delta=0$, there are $e^{i\widetilde{\omega'_0}}=e^{i\omega'_0}$, $e^{i\widetilde{\omega'_1}}=e^{-i\omega'_0}$, $a_0=a_1=\frac{1}{\sqrt{2}},\ b_0=-b_1=\frac{i}{\sqrt{2}}$ and $\varepsilon_0,\varepsilon_1\to 0$. So $w=\sin\omega_0 t$, it means that $\left|\psi_0^{(e)}\right\rangle$ can completely rotate to $|\psi_1\rangle$ finally. The probability to obtain $|\psi_1\rangle$ is nearly 1. When $\delta\neq 0$, $\varepsilon_0,\varepsilon_1$ are no longer close to 0 and there is another state other than $|\psi_1\rangle$ at last. So the probability to obtain $|\psi_1\rangle$ will decrease. On the other hand, $\left\langle\psi_1\mid\psi_0^{(e)}\right\rangle=0,\ \left|\psi_0^{(e)}\right\rangle$ needs to rotate angle of $\frac{\pi}{2}$ on the plane composed of $\left|\psi_0^{(e)}\right\rangle$ and $\left|\psi_1\right\rangle$ in theory. It is equivalent to making $\left|\widetilde{\omega'_0}t-\widetilde{\omega'_1}t\right|=\pi$ at last. When δ increases, the difference between eigenvalues $\widetilde{\omega'_0}-\widetilde{\omega'_1}$ will increase. So, the number of iterations t to reach maximum t0 will decrease. There is t1 in the equation (41), so it is a periodic function. Therefore when the algorithm is in the presence of phase errors, its success rate will still periodically change with the number of iterations.

The above analysis shows that, after the introduction of errors, the success rate of the algorithm decreases and the required number of iterations decreases too. The success rate still periodically changes with the number of iterations.

V. NUMERICAL SIMULATIONS AND ROBUSTNESS COMPARISON

Through the above analysis and proof, the relationship between the size of database, the phase error, the number of iterations and the amplitude of the marked state is obtained. We also simply analyze the effects of the phase error on the algorithm. In this section, we will respectively analyze the impact of phase errors on the success rate and the number of iterations through numerical simulations. Finally, the quantitative relationship between the size of database, the phase error, the number of iterations and the success rate is given.

Firstly, we simulate the relation between the number of iterations and the success rate when n=8. We compare the two cases, where $\delta=0$ and $\delta=0.2$, as shown in Fig. 2.

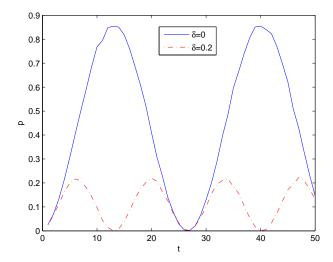


FIG. 2: The relation between the success rate of the algorithm p and the number of iterations t when n=8. The solid line represents $\delta=0.2$ and the dotted line represents $\delta=0$

The solid line indicates that the algorithm without errors iterates 13 times to reach the maximum probability. The dotted line represents that it needs 6 iteration times to reach the maximum probability when the error is 0.2. But this time the maximum probability decreases compared to the former. Both the success rates periodically change with the number of iterations. Simulation results are consistent with the theoretical analysis in Section 4.2.

Then we study the relationship between the maximum success rate of the algorithm, the size of database and the phase error. Each curve represents different phase errors, with $\delta=0, \delta=0.01, \delta=0.001$ and $\delta=0.0001$, as shown in Fig. 3.

It is shown in Fig. 3 that the maximum success rate increases with the increment of the database size first. When it reaches a threshold, the maximum success rate decreases exponentially. And the larger the error is, the smaller the database scale will be when the maximum success rate begins to decrease. With curve fitting, we obtain the expression about the maximum success rate $p_{\rm max}$, the size of database 2^n and the phase error δ ,

$$p_{\text{max}} = \frac{3.8p_0}{3.8 + \delta^2 2^n}. (41)$$

 p_0 is the success rate of the algorithm without errors. It

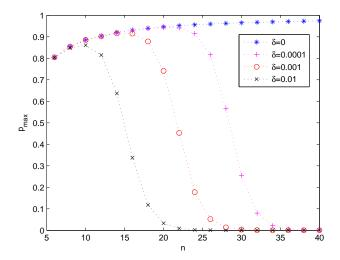


FIG. 3: The maximum success rate of the algorithm $p_{\rm max}$ vs the scale of the database n with different phase errors. The asterisks line for $\delta=0$, the + line for $\delta=0.0001$, the circles line for $\delta=0.001$, the x line for $\delta=0.01$

can be obtained from Section 4

$$p_0 = \frac{1}{\frac{n}{2^{-1}}} = \frac{1}{c^2} \to 1.$$
 (42)

Combining the above two equations (42) and (43), we obtain

$$p_{\text{max}} = \frac{19}{c^2 (19 + 5\delta^2 \cdot 2^n)}. (43)$$

It can be known from equation (44) that before the search in order to ensure the success rate of the algorithm, we need to predict the size of the phase error to limit the size of the database. For example, if the requirements of the success rate is not less than 0.5, the database size can't be more than $\frac{3.8}{\delta^2}$.

Then we study the relationship between the iteration times required to reach the maximum success rate, the size of the database and the phase error. The corresponding simulation results are shown in Fig. 4.

It is shown in Fig. 4 that the required iteration times t_o increases with the increment of the database first. Then it remains the same. When the required iteration times begin to remain the same, the larger the error is, the smaller the database scale will be. With curve fitting, we obtain the expression about iteration times t_o , the size of the database 2^n and the phase error δ ,

$$t_o = \frac{\pi}{\sqrt{16/2^n + 4\delta^2}}. (44)$$

From the above analysis, when it is in the presence of phase errors, as long as the database scale does not

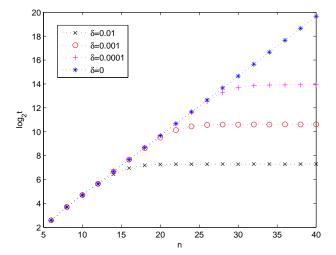


FIG. 4: The scale of the required iteration times $\log_2 t$ vs the scale of the database n with different phase errors. The asterisks line for $\delta=0,$ the + line for $\delta=0.0001$, the circles line for $\delta=0.001$, the x line for $\delta=0.01$

exceed a critical value, the maximum success rate of the algorithm and the required number of iterations are the same with the original algorithm respectively. It suggests that this algorithm has certain tolerance to this kind of errors. Comparing Fig. 3 with Fig. 4 for the same error, we find that the corresponding database scale when $p_{\rm max}$ begins to decrease is smaller than that when t_o begins to remain the same. It is shown $p_{\rm max}$ is more sensitive to the influence of the error. So, we take the value of n when $p_{\rm max}$ begins to decrease as the critical value. $p_{\rm max}$ is already obtained. When $p_{\rm max}$ begins to decrease, we obtain the corresponding (δ, \mathbf{n}) by numerical simulations. The expression about the database scale n and the phase error δ is

$$n = 1.806 \cdot \log_2^{\frac{0.4642}{\delta}}. (45)$$

So, when the algorithm is in the presence of errors, it is almost unaffected as long as the database scale satisfies $n \leq 1.806 \cdot \log_2^{\frac{0.4642}{\delta}}.$

Now we respectively obtain the maximum success rate p_{\max} and the required iteration times t_o expressions about the phase error δ and the database size 2^n . From the analysis in Section 4.2, the probability to obtain marked state p is a periodic function, which can also be confirmed from Fig. 2. So, making use of equation (44) and (45), we obtain an expression of the database size 2^n , the phase error δ , the number of iterations t and the success rate p,

$$p = \frac{19}{c^2(19 + 5\delta^2 \cdot 2^n)} \sin^2(\sqrt{\frac{4}{2^n} + \delta^2} \cdot t).$$
 (46)

According to equation (47), before the search it can depend on the requirement of the success rate to weigh

the number of iterations according to the given sized database and the predicted error. It will improve the algorithm efficiency. It is shown in Fig. 5 when n=8. When $\delta=0$ or $\delta=0.2$, it is observed exactly the same as that in Fig. 2.

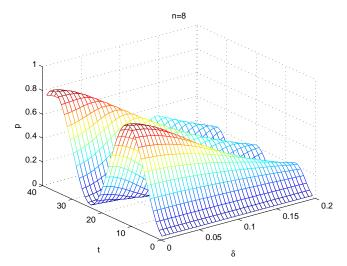


FIG. 5: The three-dimensional graph of equation (47) when n=8. The x-axis is the number of iterations t. The y-axis is the phase error δ and the z-axis is the success rate of the algorithm p

Finally, we make a simple comparison between optimized SKW algorithm and Grover's algorithm of robustness to the phase error. The definition of probability gap is the probability difference between the marked state and the maximum rest state^[16]. It is defined as

$$\Delta p = p_{out} - \max(p_2, p_3 \cdots p_{N-1}). \tag{47}$$

In practice, as long as there is sufficient probability gap, the probability of finding the marked state is much higher than other states at the end of the algorithm. It is still successful. If the algorithmic probability gap varies little before and after the presence of errors, its robustness is strong. So, we can measure the difference between their probability gaps before and after the presence of errors to compare robustness.

According to [17], the expression of the database size, the phase error and the maximum success rate is given in Grover's algorithm,

$$p_{\text{max}} = \frac{4}{4 + \delta^2 2^n}. (48)$$

So, the probability gap of Grover's algorithm is

$$\Delta p_2 = p_{\text{max}} - \frac{1 - p_{\text{max}}}{2^n - 1}. (49)$$

Firstly, we simulate the probability gap of optimized SKW algorithm Δp_1 with different phase errors. It is

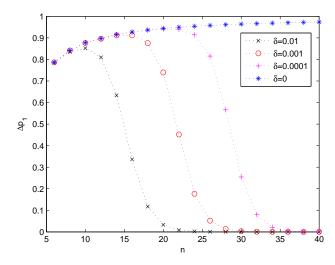


FIG. 6: the probability gap of optimized SKW algorithm Δp_1 vs the scale of the database n with different phase errors. The asterisks line for $\delta=0$, the + line for $\delta=0.0001$, the circles line for $\delta=0.001$, the x line for $\delta=0.01$

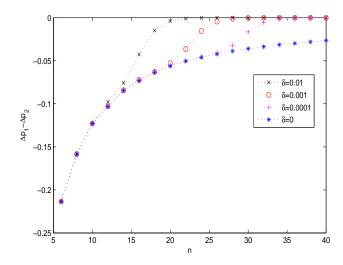


FIG. 7: the difference between the probability gaps $\Delta p_1 - \Delta p_2$ vs the scale of the database n with different phase errors. The asterisks line for $\delta=0,$ the + line for $\delta=0.0001$, the circles line for $\delta=0.001$, the x line for $\delta=0.01$

shown in Fig. 6. Then we simulate the difference between the probability gaps $\Delta p_1 - \Delta p_2$, shown in Fig. 7.

There is a tendency that the probability gap of optimized SKW algorithm decreases exponentially with the increment of errors, shown in Fig. 6. But for the same size of databases the difference between the probability gaps increases gradually, as shown in Fig. 7. This means that the probability gap of Grover's algorithm decreases faster, and optimized SKW algorithm is more robust.

VI. CONCLUSION

This paper studies the effects of systematic errors in phase inversions on optimized SKW algorithm in detail. The geometric description of the algorithm is given out first. Then the model of this algorithm with phase errors can be built. It is found that phase errors will reduce both the number of iterations and the success rate of the algorithm through theoretical analysis and numerical simulations. The larger error will lead to the smaller maximum success rate of the algorithm and the fewer required iteration times. We obtain two expressions about the maximum success rate of the algorithm and the required iteration times, which are both related to the phase error and the database size. Then we obtain a critical value of the database scale n. When

 $n \leq 1.806 \cdot \log_2^{\frac{0.4642}{\delta}}$, the algorithm is almost unaffected by the error. Based on the above relationships, we depict the relationship between the success rate of the algorithm, the phase error, the number of iterations and the database size. Finally, Analysis and numerical simulations show that optimized SKW algorithm is more robust than Grover's algorithm.

ACKNOWLEDGMENTS

The authors gratefully acknowledge the financial support from the National Basic Research Program of China (Grant No. 2013CB338002).

- [1] L. Grover 1996 Proceedings of the 28th annual ACM symposium on Theory of computing, (New York: ACM Press) p212
- [2] Long GL 2001 Phys. Rev. A 64 022307
- [3] Li T, Bao WS, Lin WQ, Zhang H and Fu XQ 2014 Chin. Phys. Lett 31 050301
- [4] Wang X, Bao WS and Fu XQ 2011 Chin. Sci. Bull 56
- [5] Chuang I L, Gershenfeld N and Kubinec M 1998 Phys. Rev. L 80 3408
- [6] Long GL, Li YS, Zhang WL and Tu CC 2000 Phys. Rev. A 61 042305
- [7] Shenvi N, Brown KR and Whaley KB 2003 Phys. Rev. A 68 052313
- [8] Shenvi N, Kempe J and Whaley KB 2003 Phys. Rev. A 67 052307
- [9] Potocek V, Gbris A, Kiss T and Jex I 2009 Phys. Rev. A 79 012325

- [10] Childs AM and Goldstone J 2004 Phys. Rev. A $\bf 70$ 022314
- [11] Ambainis A 2008 SIAM J COMPUT 37 210-239
- [12] Tulsi A 2008 Phys. Rev. A 78 012310
- [13] Magniez F, Nayak A, Roland J and Santha M 2011 SIAM J COMPUT 40 142-164
- [14] Li Y, Ma L and Zhou J 2006 J. Phys. A: Mathematical and General 39 9309
- [15] Moore C and Russell A 2002 Randomization and Approximation Techniques in Computer Science, (Berlin Heidelberg: Springer) p. 164
- [16] Ma L, Du JF, Li Y and L H 2006 $\it Chin.$ Phys. Lett 23 $\,$ 779
- [17] Li Y 2006 Investigations on Quantum Random-Walk Search Algorithm (MS Thesis) (Shanghai: East China Normal University) p34 (in Chinese)