arXiv:1501.04957v4 [quant-ph] 18 Mar 2015

Practical quantum oblivious transfer and bit commitment protocols

Ya-Qi Song ^{1,2,3}, Li Yang^{1,2*}

 1.State Key Laboratory of Information Security, Institute of Information Engineering, Chinese Academy of Sciences, Beijing 100093, China
 2.Data Assurance and Communication Security Research Center, Chinese Academy of Sciences, Beijing 100093, China
 3. University of Chinese Academy of Sciences, Beijing, 100049, China

We propose a practical quantum oblivious transfer and a bit commitment

protocols which replace the single-photon source with weak coherent pulses and allow error and loss in channel and detectors. These protocols can be realized with available optoelectronic apparatus.

Keywords: quantum cryptography, oblivious transfer, bit commitment protocol, practical protocol

1. Introduction

Quantum oblivious transfer(QOT) and quantum bit commitment(QBC) protocols are basic aspects of quantum cryptography. The study of QOT was started by Crépeau and Kilian [1]. In 1992, a practical QOT protocol was been proposed [2]. However, in these two protocols, if Bob measures the pulses after Alice discloses the bases, he will get both messages and Alice's privacy can be destroyed. In 1993, a well-known QBC scheme was been presented [3], which usually referred to as BCJL scheme was once believed as a provably secure scheme. Crépeau proposed a QOT protocol [4] on top of this QBC scheme in 1994 to ensure Bob cannot delay his measurement. Then Yao proved it a secure protocol based on the security of QBC [5]. Unfortunately, Mayers found that the BCJL scheme was insecure [6]. Later, Mayers, Lo and Chau separately present no-go theorem and prove that there is no

^{*}Corresponding author. Email: yangli@iie.ac.cn

non-interactive quantum bit commitment protocols with statistical security [7–9]. Therefore, researchers believe that QOT protocols whose security are usually based on QBC are insecure.

However, it isn't the only way to construct a QOT protocol based on QBC. Several researchers have made efforts in this direction[10–12]. In this paper, we construct a random oblivious transfer protocol based on non-orthogonal states transmission over a quantum channel. Then, as that usually do in modern cryptography[13], construct a one-out-of-two oblivious transfer protocol on top of the R-OT protocol. In this scheme, Alice does not tell Bob the bases and there is no need to forbid Bob to delay the measurement by QBC protocols[14]. The protocols can be applied in the practical application allowing the imperfect of sources, the quantum channel and detectors. Then we present a bit commitment protocol based on this QOT protocol. Considering error-correcting code and tolerable error rate, we describe the protocols in detail and analyze the security and problem we probably face to in practice.

2. Conditions in practice

As a practical protocol, these situations should be considered:

- 1. Alice's emission apparatus. As practical and efficient single-photon sources have yet to be realized, weak coherent pulses with typical average photon number of μ_S which can be easily prepared by standard semiconductor lasers and calibrated attenuators are used in the following protocols. The error rate caused by the emission apparatus is ε_S . A pulse is requested to contain only one kind of polarization but more than one photons in a pulse are allowed.
- 2. Channel loss and error. The existence of channel loss leads to an imperfect transfer efficiency. And the noises in channel lead to channel error. Suppose the transfer efficiency of the channel is η_C , the error rate caused by channel is ε_C .
- 3. Bob's detection apparatus. In practice it is impossible that Bob has detectors with perfect efficiency. The quantum efficiency η_D is the probability that the detector registers a count when one photon comes in. And the error rate caused by the detection apparatus is ε_D , which the main error source is the dark count d.

To simplify the protocol, assume that Alices emission apparatus and Bobs detection apparatus are both prepared by the trusted third party. They all know the quantum efficiency η_D , the dark count rate d of Bobs detectors and the typical average photon number μ_S of light pulses that Alice will send to Bob and the transfer efficiency η_C . Suppose the the typical average photon number in detectors is $\mu = \mu_S \eta_C \eta_D$, the overall error rate is $\varepsilon = 1 - (1 - \varepsilon_S)(1 - \varepsilon_C)(1 - \varepsilon_D)$.

3. Practical protocols

Definition 1. (Random Oblivious Transfer (R-OT) Channel) Alice sends a random bit r to Bob via a channel, if

- 1. Bob obtains the bit value r with a probability p satisfies $0 < \beta < p < \alpha$, $\alpha < \frac{1}{2}$, α and β are any two real numbers;
- 2. Alice cannot know whether Bob has get the value of her bit.

Then, the channel is named a R-OT channel (an extended Rabin's OT channel).

To construct a quantum R-OT protocol, we use two non-orthogonal states. There is no measuring apparatus can distinguish between these two states with certainty, only some probabilistic information can be obtained. Let Alice send a sequence of photons in two quantum states $|\Psi_0\rangle$, $|\Psi_1\rangle$ randomly, where $\langle \Psi_0 | \Psi_1 \rangle = \cos \varphi$. Here we choose $\varphi = \frac{\pi}{6}$. Although there are kinds of measurements for Bob, to simplify the protocol to be a practical one, we choose an easy one: Bob measures the coming photons in two basis, $B_0 = \{|\Psi_0\rangle, |\Psi_0\rangle^{\perp}\}$ and $B_1 = \{|\Psi_1\rangle, |\Psi_1\rangle^{\perp}\}$ randomly. If his measurement results in $|\Psi_x\rangle$, he could not distinguish which state was sent by Alice. If his measurement results in $|\Psi_{x\oplus 1}\rangle$ and therefore was $|\Psi_x\rangle$. In an ideal world, Alice's probability of sending $|\Psi_x\rangle$ is $\frac{1}{2}$ and Bob's probability of detecting a proton in $B_{x\oplus 1}$ is also $\frac{1}{2}$. Therefore, the probability of getting a conclusive result is

$$p_{ideal} = \frac{1}{2} \times \frac{1}{2} \langle \Psi_x | \Psi_{x\oplus 1}^{\perp} \rangle \langle \Psi_{x\oplus 1}^{\perp} | \Psi_x \rangle \times 2 = \frac{1}{2} \sin^2 \frac{\pi}{6} = \frac{1}{8}$$
(1)

Protocol 1. Practical quantum R-OT protocol

1. Alice and Bob decide on a series of security parameters. The number of photons in a pules with typical average photon number of μ_S obey Poisson distribution.

$$p_n(\mu_S) = \frac{e^{-\mu_S} \mu_S^n}{n!} \tag{2}$$

Form Equation (2), the probability of no photons in the pulse is $p_0(\mu_S) = e^{-\mu_S}$. It is easily to see the Poisson probability of detecting the photons in a pulse with typical average photon number μ_S through a channel with transfer efficiency η_C by a detector with quantum efficiency η_D is $1 - e^{-\mu}$. They can set the fraction a which is the probability Alice expects Bob to detect successfully around to $1 - e^{-\mu}$ and set error rate ε_{set} to ε or a little bit higher to allow other noises. The parameters are in accord with the equation $H(2\varepsilon_{set}) < \frac{1}{2} - (1 - e^{-\mu_S} - \mu_S e^{-\mu_S})/2a$ to resist photon number splitting attack[2]. They agree on a security parameter N which will be used below. They choose an information reconciliation scheme for about aN bits words with expected error rate ε_{set} . After using these, the error rate will reduce to ε'_1 .

2. Alice and Bob perform two tests with their apparatus.

First, they compare the sending time t_i with the receiving time t'_i for each pulse. Since the distance between them is fixed, they can easily get the traveling time θ , i.e. $\theta = t'_i - t_i$. This test can not only mark the address of each pulse, but also decrease the error caused by noises and dark counts.

Second, Alice sends sequence of pulses through a quantum channel and tells Bob the bases of the pulses through a classical channel. Bob detects the pulses in the other bases. If and only if he detects the pulses successfully with a probability greater than a and a error rate less than ε_{set} , he agrees to continue the protocol. Otherwise, they take counsel together to adjust the parameter a or ε_{set} .

- 3. Bob prepares a random qubit string $|\Phi_1\rangle, ..., |\Phi_n\rangle$ and sends it to Alice, where $|\Phi_i\rangle \in \{|0\rangle, |1\rangle, |+\rangle, |-\rangle\}$
- 4. Alice generates random bit string $(r_1, ..., r_N) \in \{0, 1\}^N$. When $r_i = 0$, she keeps the *i*th qubit unchanged and sends it back to Bob; when $r_i = 1$,

she rotates the state along y axis with $\frac{\pi}{6}$, and sends the qubit back to Bob, that is

$$\begin{cases} r_i = 0, & |\Phi_i\rangle \longrightarrow |\Phi_i\rangle, \\ r_i = 1, & |\Phi_i\rangle \longrightarrow |\Phi_i + \frac{\pi}{6}\rangle \end{cases}$$

She also tells Bob the sending time t_i of each pulses through a classical channel, $i \in \{1, 2, ..., N\}$.

- Bob tells Alice the receiving time of the receiving pulses. The number of them is expected to be aN. He chooses B₀ or B₁ randomly to measure the pulses coming from Alice, where |Ψ₀⟩ = |Φ_i⟩ and |Ψ₁⟩ = |Φ_i + π/6⟩. He records the receiving time t'_i of each pulse and compares with the sending time. If and only if t'_i = t_i+θ, he admits |Ψ_{ri}⟩ a receiving pulse. From these receiving pulses, if and only if his measurement results in state |Ψ_x⟩[⊥], he accepts a pulse as a conclusive pulse and takes the bit value of this pulse as x ⊕ 1.
- 6. Alice and Bob use the information reconciliation scheme mentioned in Step 1 to reduce the error in the receiving bits.

If Alice can get a bit's value and ensure that it is a conclusive bit, the qubit Bob obtained must be in a pure state. Therefore, Alice cannot execute EPR attack, and then, she cannot know whether a bit with a given value has been taken as a conclusive bit by Bob.

Protocol 2. OT_1^2 protocol

- 1. Alice and Bob execute protocol 1. Bob's probability of getting a conclusive bit is $p_{con}(\mu)$, which is to be analyzed later. Therefore Bob is supposed to obtain $Np_{con}(\mu)$ conclusive bits after this step.
- 2. Bob selects $I = \{i_1, \ldots, i_k\}$ and $J = \{j_1, \ldots, j_k\}$ with $I \cap J = \emptyset$. The k bits r_{i_1}, \ldots, r_{i_k} are chosen from his conclusive bits. In practice, if the conclusive bits in Bob's hand are a little less than k, he should random adds it to k.
- 3. Bob chooses a random bit with value m. If m = 0, he sends $\{X, Y\} = \{I, J\}$ to Alice. Otherwise, he sends $\{X, Y\} = \{J, I\}$.

4. After receiving (X, Y), Alice generates local random bit-string $R_0, R_1 \in \{0, 1\}^k$ and encrypts her messages b_0, b_1 as

$$\begin{cases} c_0 = E_x(R_0, b_0) \in \{0, 1\}^{k+1}, x = (r_i | i \in X), \\ c_1 = E_y(R_1, b_1) \in \{0, 1\}^{k+1}, y = (r_i | i \in Y), \end{cases}$$

where x, y are the encryption keys. Alice sends c_0, c_1 to Bob and keeps R_0, R_1 secret.

5. Bob decrypts that coming from Alice to obtain $(R_m, b_m) = D_{key}(c_m)$ with $key = (r_i | i \in I)$.

In practice, the physical system and the coded bit string are necessary to cause error. Therefore, this kind of OT protocols has a certain probability of error. But it does not impact us to construct a bit commitment protocol.

If Alice regards the two bits in Protocol 2 as a committed bit, her best cheating strategy is to commit 0 with a probability $\frac{1}{2}$ and commit 1 with a probability $\frac{1}{2}$. And change half of them in open phase. For each bit, the probability that a cheating Alice can not be detected is 25%. Thus even the error rate of OT_1^2 is 20%, a cheating Alice could be detected by Bob.

We can construct a bit commitment protocol by executing the protocol l times as follows:

Protocol 3. Bit commitment protocol

Commit phase:

- 1. Alice randomly divides her commit value as $b = b_0^{(i)} \oplus b_1^{(i)}$, i = 1, ..., l. Then there are l same value of b.
- 2. Bob generates local random numbers $\{m_i = 0, 1 | i = 1, \dots, l\}$.
- 3. Alice executes protocol 2 with Bob l times, and Bob can obtain the values $\{b_{m_i}^{(i)}|i=1,\ldots,l\}$ and $\{R_{m_i}^{(i)}|i=1,\ldots,l\}$.

Open phase:

- 1. Alice opens $\{b_0^{(i)}, b_1^{(i)}; R_0^{(i)}, R_1^{(i)}; r_{i_1(i)}^{(i)}, \dots, r_{i_k(i)}^{(i)}; r_{j_1(i)}^{(i)}, \dots, r_{j_k(i)}^{(i)} | i = 1, \dots l\}.$
- 2. Bob verifies whether $\{b_0^{(i)}, b_1^{(i)}; R_0^{(i)}, R_1^{(i)}; r_{i_1(i)}^{(i)}, \dots, r_{i_k(i)}^{(i)}; r_{j_1(i)}^{(i)}, \dots, r_{j_k(i)}^{(i)}|i = 1, \dots, l\}$ is consistent with his $\{b_{m_i}^{(i)}; R_{m_i}^{(i)}; r_{i_1(i)}^{(i)}, \dots, r_{i_k(i)}^{(i)}|i = 1, \dots, l\}$ and those conclusive bits in J. If the consistency holds, he admits Alice's commit value as b.

4. Analysis on error rate

Alice and Bob use (63, 57, 3) Hamming code and the specific information reconciliation scheme executed in Protocol 1 Step 5 is as follows.

- 1. l_{obt} denotes the number of k bits in set I or J before using this scheme. Alice divides both of l_{obt} bits into 63-bit blocks and performs the wire link permutation W on it. When $l_{obt} = 63 \left\lceil \frac{l_{obt}}{63} \right\rceil - \Delta$, Δ bits of the block in front should be added to the last block. Then calculate the syndromes s_{A_i} and discard the check bits of each block. Repeat above operations four times and send these syndromes to Bob.
- 2. Bob divides his l_{obt} bits into 63-bit blocks and performs the wire link permutation W on it. When $l_{obt} = 63 \left\lceil \frac{l_{obt}}{63} \right\rceil - \Delta$, Δ bits of the block in front should be added to the last block. For each round, he calculates the syndromes s_{B_i} and $s_i = s_{A_i} \oplus s_{B_i}$. Correct the error in each block and discards all check bits.

After discard all check bits, the remain bits as the bits in set I or J in Protocol 2.

$$k = 57 \left\lceil \frac{l_{obt}}{63} \right\rceil - \Delta = l_{obt} - 6 \left\lceil \frac{l_{obt}}{63} \right\rceil.$$
(3)

Suppose the error rate of each bit in Protocol 1 is $\varepsilon_1 = 0.3\%$. After information reconciliation, the error rate can be reduced to $\varepsilon'_1 = 0.0757\%[15]$.

Assume as long as there is one bit error in key used in the decryption algorithm, Bob can not obtain b_m or R_m in Protocol 2. The error rate of Protocol 2 is ε_2 . The relation of ε_2 and ε'_1 is

$$\varepsilon_2 = 1 - (1 - \varepsilon_1')^k \tag{4}$$

When $\varepsilon'_1 = 0.0757\%$, ε_2 is shown in Figure 1.

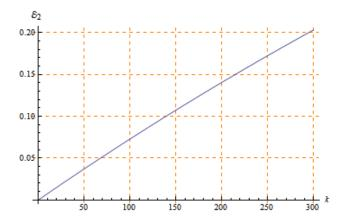


Figure 1: The error rate of Protocol 2 with respect to the size of sets

When the sets contain less than 295 bits, the error rate of Protocol 2 can be less than 20%.

5. Analyze what Bob can obtain and determine the parameteres

5.1. Analysis on honest Bob

Let $|n_0\rangle$ and $|n_{\frac{\pi}{6}}\rangle$ denote n-photon state of polarization 0 and $\frac{\pi}{6}$, respectively. For an honest Bob, if he chooses the measurement bases B_1 to detect $|1_0\rangle$, the probability of the state collapse to $|1_{\frac{2\pi}{3}}\rangle$ is $\frac{1}{4}$. For $|n_0\rangle$, the probability of at least one of the photons collapse to the state with polarization of $\frac{2\pi}{3}$ is $1 - \left(\frac{3}{4}\right)^n$. Therefore, the probability of getting a conclusive resulting in a pulse which contains n photons is

$$p(n) = \frac{1}{2} \times \left[1 - \left(\frac{3}{4}\right)^n\right].$$
(5)

From Equation(2) and Equation(5), the probability of getting a conclusive bit in a pulse is

$$p_{con}(\mu) = \sum_{n=1}^{\infty} [p_n(\mu) \times p(n)]$$

= $\sum_{n=1}^{\infty} \left\{ \frac{1}{2} \left[1 - \left(\frac{3}{4}\right)^n \right] \frac{e^{-\mu}\mu^n}{n!} \right\}$
= $\frac{1}{2} \left[\sum_{n=1}^{\infty} \frac{e^{-\mu}\mu^n}{n!} - e^{-\frac{\mu}{4}} \sum_{n=1}^{\infty} \frac{e^{-\frac{3\mu}{4}} \left(\frac{3\mu}{4}\right)^n}{n!} \right]$
= $\frac{1}{2} \left(1 - e^{-\frac{\mu}{4}} \right).$ (6)

It can be seen that an honest Bob is supposed to obtain $Np_{con}(\mu)$ conclusive bits. The probability of getting a conclusive bit in one pulse with different μ can be seen in Figure 2. The larger μ_S of emission apparatus and more efficient detector they use, the higher efficiency the protocol is.

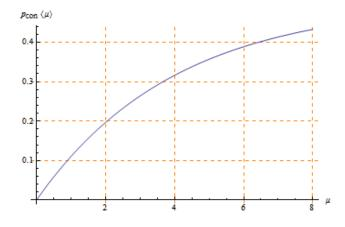


Figure 2: The probability of an honest Bob gets a conclusive bit with respect to μ

5.2. Analysis on malicious Bob

A malicious Bob can separate n photons by photon number splitting attack. For single-photon, the successful probability of optimal measurement to differentiate the two non-orthogonal states is $1 - \cos\varphi$, which has been proven[16–18]. For n photons, a malicious Bob's probability of differentiating the two-orthogonal states is

$$p'(n) = 1 - \cos^n \varphi. \tag{7}$$

Then a malicious Bob using photon number splitting attack and optimal measurement for single-photon can get conclusive bits with the probability of

$$p'_{con}(\mu) = \sum_{n=1}^{\infty} p_n(\mu) \times p'(n) = 1 - e^{-\mu(1 - \frac{\sqrt{3}}{2})}.$$
(8)

Here we consider that the malicious Bob has an ideal detector, the quantum efficient η'_D of which is 1. Thus, $\mu' = \mu_S \eta_C = \frac{\mu}{\eta_D}$. Assume the protocols are executed over atmospheric channel, the quantum efficiency of honest Bob's detector η_D is 80% and this kind of detector has been already realized in laboratory. The cheating Bob's probability of getting a conclusive bit is

$$p_{con}''(\mu_S) = 1 - e^{-\frac{5\mu}{4}(1 - \frac{\sqrt{3}}{2})} \tag{9}$$

A malicious Bob will get about $1 - e^{-\frac{5\mu}{4}(1-\frac{\sqrt{3}}{2})}N$ conclusive bits.

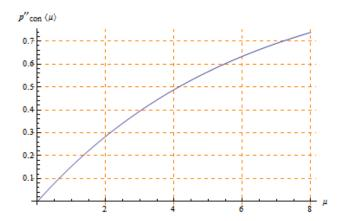


Figure 3: The probability of a malicious Bob gets a conclusive bit with respect to μ

5.3. Contrastive analysis

The difference between an honest Bob's probability of obtaining a conclusive bit and half of a malicious Bob's probability of obtaining a conclusive bit is $p_{diff}(\mu) = p_{con}(\mu) - \frac{1}{2}p''_{con}(\mu)$, which can be seen in Fig 4.

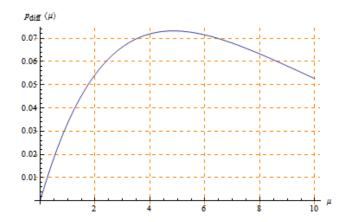


Figure 4: The difference between an honest Bob's probability of obtaining a conclusive bit and half of a malicious Bob's probability of obtaining a conclusive bit with respect to μ

When $\mu = 4.85$, the function has a maximum 0.0732. The probability of obtaining *i* conclusive bits is p_{obt} , which is referred to the binomial distribution.

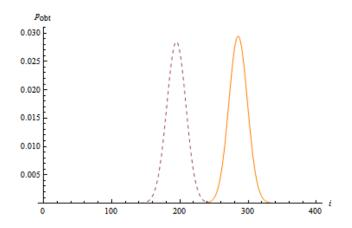


Figure 5: The solid line denotes the probability of an honest Bob obtains *i* conclusive bits when N = 800, $\mu = 5$. It can be seen an honest Bob can obtain more than 259 conclusive bits with a great probability. The dashed line denotes the probability of a malicious Bob obtains i + 259 conclusive bits.

5.4. Determine the parameters in practical protocols

Suppose the probability of the cases that the number of conclusive bits obtained by an honest Bob is equal to or less than l_{obt} be p_1 , and the probability of the cases that the number of conclusive bits obtained by a malicious

Bob is equal to or greater than $2l_{obt}$ be p_2 .

$$p_1 = \sum_{\substack{i=0\\N}}^{l_{obt}} C_N^i [p_{con}(\mu)]^i [1 - p_{con}(\mu)]^{N-i}$$
(10)

$$p_2 = \sum_{i=2l_{obt}}^{N} C_N^i [p'_{con}(\mu)]^i [1 - p'_{con}(\mu)]^{N-i}$$
(11)

As the honest Bob should execute Protocol 2 successfully and the malicious Bob can not obtain both b_0 and b_1 , p_1 and p_2 should be small enough.

The probability of an honest Bob cannot execute Protocol 2 successfully is p.

$$p = 1 - (1 - \varepsilon_2)(1 - p_1). \tag{12}$$

To detect a cheating Alice, p should less than 20%. Given a ε_2 , p_1 has a upper bound p_{1t} to ensure $p \leq 20\%$. To ensure the concealing of the bit commitment protocol, p_2 should be controlled to be a magnitude of 10^{-6} .

Table 1: When p = 20%, N = 800, p_2 is controlled to be a magnitude of 10^{-6} , the selection of parameters with different μ .

μ	$p_{con}(\mu)$	$p_{con}^{\prime}(\mu)$	l_{obt}	k	ε_2	p_{1t}	p_1	p_2
2	0.197	0.285	143	131	0.0944	0.117	0.107	3.25×10^{-6}
3	0.264	0.395	190	172	0.122	0.0887	0.0484	1.85×10^{-6}
4	0.316	0.488	228	210	0.147	0.0621	0.0312	1.53×10^{-6}
5	0.357	0.567	260	236	0.164	0.0435	0.0324	$7.45 imes 10^{-7}$
6	0.388	0.634	283	259	0.178	0.0267	0.0236	4.73×10^{-6}

When μ is too low, the difference between the probability of obtaining a conclusive bit by an honest or a malicious Bob is not large enough to select proper parameters. When μ is too large, a proper k is too large to lead to a large ε_2 and we cannot select proper parameters either. It can be seen from Table 1, when $2 \leq \mu \leq 6$, we can always find other proper parameters to execute the protocols successfully.

6. Security

6.1. Concealing of bit commitment protocol

Suppose the probability of a malicious Bob obtains both of two messages in OT_1^2 protocol p_2 is controlled to be a magnitude of 10^{-6} , the times of executing OT_1^2 protocol in bit commitment protocol l is 25, a malicious Bob can obtain what Alice has committed before open phase with a probability of

$$p_{br} = 1 - (1 - 10^{-6})^{25} \approx 2.5 \times 10^{-5}$$
(13)

In practical protocol, the probability of breaking the concealing of bit commitment around 5×10^{-5} is allowed.

6.2. Binding of bit commitment protocol

When Alice tries to attack the binding of bit commitment protocol, she changes the value of $b_0^{(i)}$ or $b_1^{(i)}$. But some of these values are fixed after execute Protocol 2, and Alice has no idea about which bits Bob obtains, even no-go attack can not help. If OT_1^2 is secure, what she only can do is to choose randomly the changing bit between $b_0^{(i)}$ and $b_1^{(i)}$ for each *i*. The probability that Bob can obtain a correct b_0 or b_1 successfully is 1 - p = 0.8and the probability that a cheating Alice can be detected is 0.4. Therefore, for l = 25, Alice's success probability of attacking is

$$p'_{br} = (1 - 0.4)^{25} \approx 2.8 \times 10^{-6} \tag{14}$$

In practical protocol, the probability of breaking the binding of the bit commitment around 2.8×10^{-6} is allowed.

7. Discussions

In this paper, we analyze the situation that the protocols are executed on atmospheric window with a high efficiency detector of 80%. Otherwise, if a malicious Bob has a greater ability to obtain information near Alice's site and has a super channel, the transfer efficiency could be 100%. To defend the attack, the efficiency of transfer and an honest Bob's detector $\eta_C \eta_D$ should be increased to 80%.

If we execute the protocols in optical fiber, the bit commitment protocol can be realized between two parties with a long distance. For a malicious Bob who uses photon number splitting attack and has a detector with a efficiency less than $\eta_D/80\%$, the analysis and security of the protocol also hold true. It means that our protocols is probably applied over a long distance in future.

8. Conclusion

Based on two non-orthogonal states, we construct a random oblivious transfer protocol. Then we construct a one-out-of-two oblivious transfer protocol on top of the random OT protocol. Finally, we present a bit commitment protocol based on the one-out-of-two protocol. The security of concealing is kept by measurement hypothesis and superposition principle of state in quantum mechanics. Since the no-go theorem type attack can not work because of random $|\Phi_i\rangle$, the binding of the bit commitment protocol is secure[14]. By using weak coherent pulses and allowing some error, our protocols can be applied in practice. With the advent of the higher efficiency detectors in optical fiber, our protocol can be realized with a long distance.

References

- C. Crépeau, J. Kilian, Achieving oblivious transfer using weakened security assumptions, in: Foundations of Computer Science, 1988, 29th Annual Symposium on IEEE, 1988, pp. 42–52.
- [2] C. Bennett, G. Brassard, C. Crépeau, M.-H. Skubiszewska, Practical quantum oblivious transfer, in: Advances in Cryptology CRYPTO 91, Lecture Notes in Computer Science, 1992, pp. 351–366.
- [3] G. Brassard, C. Crépeau, R. Jozsa, D. Langlois, A quantum bit commitment scheme provably unbreakable by both parties, in: Foundations of Computer Science, 1993. Proceedings., 34th Annual Symposium on, 1993, pp. 362–371.
- [4] C. Crépeau, Quantum oblivious transfer, Journal of Modern Optics (1994) 2445–2454.
- [5] A. C.-C. Yao, Security of quantum protocols against coherent measurements (1995) 67–75.
- [6] D. Mayers, The trouble with quantum bit commitment, e-print arXiv: 9603015 (1996).
- [7] D. Mayers, Unconditionally secure quantum bit commitment is impossible, Physical Review Letters 78 (1997) 3414–3417.

- [8] H.-K. Lo, H. F. Chau, Is quantum bit commitment really possible?, Physical Review Letters 78 (1997) 3410–3413.
- [9] G. Brassard, C. Crépeau, D. Mayers, L. Salvail, A brief review on the impossibility of quantum bit commitment, e-print arXiv: 9712023 (1997).
- [10] G. He, Z. Wang, Oblivious transfer using quantum entanglement, Physical Review A 73 (2006) 012331. PRA.
- [11] R. Namiki, T. Hirano, Efficient-phase-encoding protocols for continuousvariable quantum key distribution using coherent states and postselection, Physical Review A 74 (2006) 32302.
- [12] U. Rhrmair, Oblivious transfer based on physical unclonable functions, in: Trust and Trustworthy Computing, Lecture Notes in Computer Science, 2010, pp. 430–440.
- [13] C. Crpeau, Equivalence between two flavours of oblivious transfers, in: Advances in Cryptology CRYPTO 87, volume 293 of *Lecture Notes in Computer Science*, Springer Berlin Heidelberg, 1988, pp. 350–354.
- [14] L. Yang, Bit commitment protocol based on random oblivious transfer via quantum channel, e-print arXiv: 1306.5863 (2013).
- [15] L. Yang, Z. Li, One-way information reconciliation schemes of quantum key distribution, e-print arXiv: 1201.1196 (2012).
- [16] I. D. Ivanovic, How to differentiate between non-orthogonal states, Physics Letters A 123 (1987) 257–259.
- [17] A. Peres, How to differentiate between non-orthogonal states, Physics Letters A 128 (1988) 19.
- [18] B. Huttner, A. Muller, J. D. Gautier, H. Zbinden, N. Gisin, Unambiguous quantum measurement of nonorthogonal states, Physical Review A 54 (1996) 3783–3789.