SAMPLE NO IEE 15070003 DESCRIPTION: AMMOCOETES OF LETHENTERON CAMTSCHATICUM (TILESIUS, 1811) (PETROMYZONTIDAE, PETROMYZONTIFORMES) FROM MALAYA KHUZI RIVER (SAKHALIN)

A.V. KUCHERYAVYY, E.A. KIRILLOVA

Laboratory of the Lower Vertebrate Behavior, Institute of Ecology and Evolution, Russian Academy of Sciences, Leninskii prospect, 33, Moscow, Russia

Contact e-mails: scolopendra@bk.ru; lisaveta_m@mail.ru

Key words: Arctic lamprey; larvae; downstream migrants; measurements; counts; age; gonad development

Abstract – Paper provides biological description of both males and females of Arctic lamprey, *Lethenteron camtschaticum* ammocoetes from one of Sakhalin rivers, Malaya Khuzi. It briefly describes stages of development of the larvae gonads and cases of infantilism and transverse.

Introduction

Expanding Collection of lampreys at the Laboratory of the lower vertebrate behavior, Institute of Ecology and Evolution, Russian Academy of Sciences has led to the idea of generally available Database creation. By the present time this base is being developed, its goal is to help researchers to receive reliable information on lampreys, various stages of their ontogenesis, distribution, classification and features etc. The database will be connected to several Internet resources, like Freshwater Ecoregions of the World (feow.org) and other. The samples descriptions, i.e. this one, are to be published on the

open-access sources, to get referenced and cited at the sample brief description on the Database.

Material and Methods

Specimen body proportions were measured as described in [1; 2]. Stage of gonad development estimated acc. to [3]. Measurements were taken on specimens preserved in 4% solution of formaldehyde. Tissues were taken from the middle of the ammocoete body and studied acc. to the standard protocol for gonads preparation in Ehrlich's hematoxylin-eosin. Sections thickness was 4-5 μm. Measurements and counts abbreviations: FES, freshwater ecosystem [4]; first stage of ovary development, FSO; second stage of ovary development, SSO; transverse gonad, TNS; infernal gonad, INF; total body length, ab; body wet weight, m; number of trunk myomers, n.mio; maximal body depth, dc; preocular length, ag; prebranchial length, ae; branchial length, ej; head length aj; trunk length jl; tail length lb; distance between 1st and 2nd branchial openings, e₁e₂; length of oocyte, Ø; condition factor, as log₁₀(ab/m), CF. Specimens are combined into a group in case if at least 6 representatives have the same signs of aggregation, otherwise description is given for each individual.

Label information

Sample ID 15070003

Det. as *Lethenteron camtschaticum* (Tilesius,

1811)

Stage of development Ammocoetes

Sample size n=66

Coll. by: Kirillova; Kirillov Det. by: Kucheryavyy

Date of coll. Jun, 3 – Jul, 16 2015 **Place** Malaya Khuzi **N.B.!** Specimens were caught during downstream migration sur

Specimens were caught during downstream migration survey at night time. Survey site was at the right side of the river; depth, 0.8–0.5 m; water temperature, 2.1–15.6 °C; velocity, 3-0.9 m/s. Distance from the sea 1.1 km. Downstream migrants were caught by a cone trap made of bolting silk no. 10. The trap with square inlet with a 0.5 m side was set on the rope, attached to a line stretched across the river channel. Length of the trap, 2.5 m. A plastic bucket with a removable lid was attached to the top of the cone trap. Samples were taken every 30 minutes, exposition of the trap, 0.5–5 min.

Geographic description

Sublocality	Lower course of mountain-type river	Locality	Fig. 1			
River	Malaya Khuzi	Topography	click here			
Cluster	Sakhalin	FES	641, click here			
Subgroup	Sakhalin – Eastern	Group	Okhotsk and Primorye			
	Sikhote Alin					
Marine Basine	Sea of Okhotsk	Ocean	Pacific			
Subprovince	Eastokhotian	Province	Okhotian mountain			
Subregion	Easteurosiberian	Region	Eurosiberian taiga			
			(boreal)			

Grouping criteria

Sign of aggregation	Applicability	Comments			
Sex	YES	3 groups (\mathcal{P} , \mathcal{O} , unspecified)			
Feature	Gonad development	5 groups (Table 1)			

Morphology

Sample description. Young postmetamorphic specimens, abs. Adults, abs. Sample consists of 66 ammocoetes with total length of 31-150 mm. For morphological analysis and gonads histology 26 specimens are taken. Gonads analysis discovered three sexual groups, i.e. males (group 1), females (groups 2-3) and unspecified (groups 4-5). In females there were specimens with ovaries of the first (group 2) and second (group 3) stages of development. In the sexually unspecified group there were three specimens of infernal stage (group 5) and one (group 4) transverse (Table 1).

Sample analysis and conclusion. Ammocoetes have a typical eel-like shape with 2 dorsal fins. Paired fins lack. Body wet weight in specimens 50-150 mm, 0.2-5.0 g. Body proportions, as percentage of total length: prebranchial length, 6.5-11.0; branchial length, 18.1-26.3; trunk length, 45.5-62.6; tail length, 15.8-36.3; eye length, unrec.; disc length, abs. Urogenital papilla, abs. Trunk myomeres, 63-76. Dentition, abs. Velar tentacles, abs. Caudal fin shape, spade-like. Oral fimbriae, abs. Oral papillae, abs. Detailed information, Table 1.

Maximal body length, 150 mm; maximal body weight, 5.0 g; maximal age estimated as four years (Fig 2, 3). 4 age classes (I-IV). General sample

length-weight parameters described as the equation, $m=0.049e^{0.0313ab}$; $R^2=0.9752$ (Fig.4).

Field works and sample study are supported by the RNF 14-14-01171

References

- 1. Kucheryavyi A.V., Savvaitova K.A., Pavlov D.S., Gruzdeva M.A., Kuzishchin K.V., Stanford J.A. 2007. Variations of life history strategy of the Arctic lamprey *Lethenteron camtschaticum* from the Utkholok River (Western Kamchatka). *Journal of Ichthyology* 47: 37-52. DOI: 10.1134/S0032945207010055.
- Renaud C.B., Naseka A.M. 2015. Redescription of the Far Eastern brook lamprey *Lethenteron reissneri* (Dybowski, 1869) (Petromyzontidae). *ZooKeys* 506: 75-93. DOI: 10.3897/zookeys.506.9817.
- 3. Fukuyama S., Takahashi H. 1983. Sex differentiation and development of the gonad in the sand lamprey, *Lampetra reissneri*. *Bull. Fac. Fish. Hokkaido Univ*. 34(4): 279-290.
- 4. Abbel R., and 27 other Authors. 2008. Freshwater Ecoregions of the World: A New Map of Biogeographic Units for Freshwater Biodiversity Conservation. *BioScience* 58(5): 403-414. DOI: doi:10.1641/B580507.

Table 1. Detailed description of *Lethenteron camtschaticum* ammocoetes from Malaya Khuzi, collected on June – July, 2015

	Males Females					Unspecified				
Feature	(n=8)	FSO,	FSO,	FSO,	SSO (n=11)	TNS,	INF,	INF,	INF,	
		1	1 2 3	3		1	1	2	3	
Group	1		2		3	4		5		
ab, mm	98-141 128.5±15.56	105	105	94	87-143 111.9±17.69	134	127	147	98	
m, g	$\frac{1.0-3.8}{2.74\pm1.02}$	1.3	1.2	0.9	4.8-5.8 5.51±0.31	3.1	3.0	3.8	1.2	
n.mio	67-76 70.5±2.93	67	63	66	63-73 68.50±3.38	67	66	75	66	
In $\%$, ab										
dc	4.8-5.8 5.41±0.36	5.3	5.3	4.7	4.8-5.8 5.51±0.31	5.6	5.7	5.1	5.2	
ag	$\frac{2.3-3.0}{2.69\pm0.19}$	2.7	2.7	2.8	2.2-3.0 2.77±0.25	2.8	2.5	2.4	3.4	
ae	$\frac{7.0-11.0}{8.10\pm1.24}$	7.7	8.5	8.7	6.6-9.9 8.37±1.24	7.2	7.9	6.7	8.2	
ej	$\frac{12.6-15.2}{13.79\pm0.82}$	13.8	13.8	13.7	11.8-16.4 14.03±1.35	13.5	14.6	13.1	13.8	
aj	20.4-26.2 21.88±1.86	21.4	22.3	22.4	18.3-26.3 22.40±2.43	20.7	22.6	19.8	22.0	
jl	50.0-54.6 51.62±1.69	49.5	48.6	47.3	45.5-62.6 52.09±5.09	49.3	55.9	50.3	50.0	
lb	23.8-28.3 23.48±1.57	29.0	29.2	30.2	15.8-36.3 25.52±6.44	30.1	21.5	29.9	28.0	
e_1e_2	$\frac{2.0-2.9}{2.27\pm0.36}$	1.9	1.9	2.0	$\frac{1.8-2.6}{2.19\pm0.30}$	1.9	3.1	2.0	1.9	
Ø	-	20.3	16.0	29.0	50.2-88.5 70.64±12.20	-	-	-	-	
CF	1.6-2.0 1.70±0.15	1.9	1.9	2.0	1.5-2.0 1.81±0.14	1.6	1.6	1.6	1.9	

Note: in groups 1 and 3 above the line, limits; under the line M±SD

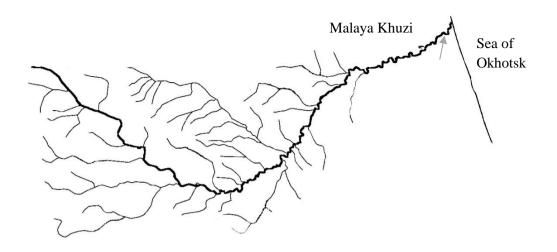




Figure 1. Site of the sample collection of *Lethenteron camtschaticum* ammocoetes in June – July, 2015

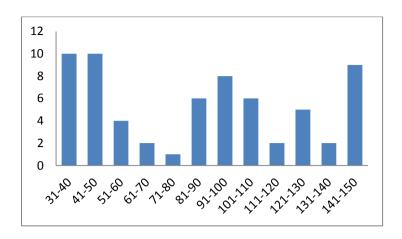


Figure 2. Size composition of *Lethenteron camtschaticum* ammocoetes sample from Malaya Khuzi, collected on June – July, 2015. Abscises, total body length, mm; ordinates, number of specimens.

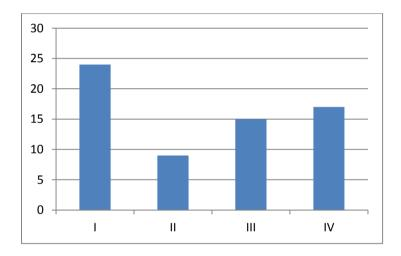


Figure 3. Age composition of *Lethenteron camtschaticum* ammocoetes sample from Malaya Khuzi, collected on June – July, 2015. Abscises, estimated age, y; ordinates, number of specimens.

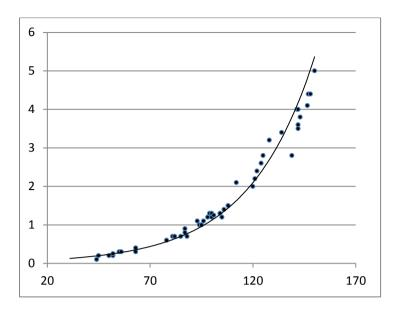


Figure 4. Body length – body weight correlation for *Lethenteron camtschaticum* ammocoetes sample from Malaya Khuzi, collected on June – July, 2015. Abscises, total body length, mm; ordinates, body wet weight, g.