# Cosmology with all-sky surveys

Maciej Bilicki<sup>1.2.3</sup>

1. Leiden Observatory, Leiden University, The Netherlands

2. Janusz Gil Institute of Astronomy, University of Zielona Góra, Poland

3. Department of Astronomy, University of Cape Town, South Africa

2. Janusz Gil Institute of Astronomy, University of Zielona Góra, Poland
3. Department of Astronomy, University of Cape Town, South Africa **1000 1000 1010**</

and reaching as deep in redshift as possible. To date, the most successful in this has been the Sloan Digital Sky Survey (SDSS), collecting spectra on  $\sim 25\%$  of the sky. However, even within such an immense survey, a trade-off between how much of the sky is covered and how deep it can reach must be made: observing the wide-angle three-dimensional (3D) galaxy distribution is expensive and time-consuming.

At the same time, various cosmological probes require all-sky, i.e.  $\leq 4\pi$  sterad, galaxy samples, and preferably in 3D. This is needed to obtain a complete picture of the Universe and to test some of the fundamental assumptions of the standard cosmological model. For instance, the CMB tells as that the early Universe was very homogeneous and isotropic, but the validity of he Copernican Principle (CP) today still needs to be studied observationally. Some of the question that arise include: are the CMB anomalies, detected first by WMAP and then confirmed by Planck,

imprinted as today's anisotropy and/or inhomogeneity in galaxy distribution? How large are the bulk flows of galaxies, are they in conflict with the CP? What structures pull the Local Group of galaxies? These issues cannot be fully resolved without deep all-sky 3D probes. In addition, many other cosmological tests, such as the integrated Sachs-Wolfe effect (ISW), gravitational lensing of the CMB on LSS or the baryonic acoustic oscillations, benefit from surveys of as large angular coverage and volume as possible.

Several observational programs have mapped the entire sky, both from the ground and space; with a few exceptions, these were mostly photometric surveys. The Two Micron All Sky Survey Extended Source Catalog (2MASS XSC, Skrutskie et al. 2006; Jarrett et al. 2000) is still the largest all-sky catalog of confirmed extragalactic extended sources<sup>1</sup>, containing 1.6 million galaxies with  $JHK_s$  photometric information and completeness limit of  $K_s \sim 13.9$  (Vega), equivalent to  $\langle z \rangle \sim 0.1$ . Its  $K_s < 11.75$  flux-limited subset, 2MASS Redshift Survey of 44,000 galaxies (2MRS, Huchra et al. 2012), is until now the biggest complete spectroscopic dataset covering the whole sky, despite peaking only at  $\langle z \rangle = 0.03$ .

There do exist all-sky samples much deeper than 2MASS, provided by the Widefield Infrared Survey Explorer (WISE, Wright et al. 2010) as well as the SuperCOS-MOS scans of photographic plates (SCOS, Hambly et al. 2001). WISE satellite data include an all-sky photometric catalog at 3.4, 4.6, 12 and 23  $\mu$ m, with almost 750 million detections in its 'AllWISE' release; however, only the two former bands are uniformly measured to the full depth of the survey (about 17 Vega mag in the 3.4  $\mu$ m channel). SCOS includes photometric and morphological information of almost 1 billion objects in the B, R, I passbands, only a fraction of which are however reliable detections useful for constructing uniform all-sky galaxy catalogs. In general, the two datasets are on their own limited by the lack of unambiguous source type identification; both also severely suffer from star blending at low Galactic latitudes.

In the present proceedings I summarize how using the above-listed datasets *in concert* – in the spirit of modern multi-wavelength astrophysics – allowed us to produce value-added catalogs which are now being used for various cosmological applications, many of them inaccessible beforehand.

#### 2 2MPZ and its cosmological applications

At present, about 1/3 of all 2MASS galaxies have spectroscopic redshifts (spec-z) from different wide-angle surveys (see 2M++ by Lavaux & Hudson 2011). A possibility is now emerging that the remaining 2/3 will be supplemented with spec-z as well, thanks to the starting TAIPAN<sup>2</sup> and proposed LoRCA (Comparat et al., 2015) surveys. However, before this happens, the only way to add the 3rd dimension to 2MASS at its full depth is through *photometric redshifts* (photo-z). This was done earlier by Jarrett (2004) using only 2MASS data, and by Francis & Peacock (2010) who added also SCOS. Thanks to WISE all-sky information, released in 2012, it was possible to gather 8-band photometry (from B to 4.6  $\mu$ m) for the majority (~ 95%) of 2MASS extended sources. By training the ANNz algorithm (Collister & Lahav, 2004) on the spec-z subsample, we derived unbiased and precise photo-zs for these objects, with a scatter of  $\sigma_{\delta z} \sim 0.013$  (see Bilicki et al. 2014 for details). The resulting 2MASS

<sup>&</sup>lt;sup>1</sup>Note however that extragalactic sources can also be extracted from the 2MASS *Point* Source Catalog, as shown by Kovács & Szapudi (2015) and confirmed by Rahman et al. (2015). <sup>2</sup>http://www.taipan-survey.org/




Fig. 1: Distribution of 2MPZ galaxies in Aitoff projection in Galactic coordinates, color-coded by photometric redshift. Plot courtesy of Tom Jarrett.

Photometric Redshift sample (2MPZ) of almost 1 million galaxies covering most of the sky is publicly available<sup>3</sup> and is illustrated in Fig. 1.

2MPZ has largely contributed to the recent revival of interest in using 2MASS data for cosmological applications, some of which with the involvement of the present author. For instance, the Planck team used 2MPZ to reconstruct the gravitational potential in the context of their ISW analysis (Planck Collaboration et al., 2015). Appleby & Shafieloo (2014) tested global isotropy employing this dataset, finding no deviations therefrom in the local Universe. Alonso et al. (2015) showed that 2MPZ galaxy distribution is inconsistent with simple fractal models. Very recently, Kovács & García-Bellido (2015) proposed an explanation of the CMB 'cold spot' as an imprint of a chain of elongated voids identified in 2MPZ and 6dFGS data. In a forthcoming paper, we show that 2MPZ is too shallow to provide an all-sky detection of the ISW, even through a tomographic analysis, once systematics are accounted for (Steward et al., in prep.). The catalog is now also used for an angular correlation analysis in redshift shells, as a test-bed for future surveys such as Euclid (Balaguera-Antolínez et al., in prep.). I expect that 2MPZ will find many more applications in the coming years, as it will remain the most comprehensive all-sky 3D census of  $z \sim 0.1$  galaxies until all the 2MASS galaxies are measured spectroscopically.

### 3 WISE×SuperCOSMOS

The depth of 2MPZ is limited by the shallowest of the parent surveys, 2MASS. It was then an obvious exercise to cross-match WISE with only SCOS and generate photo-zs for the resulting sample. A proof of concept was provided already in Bilicki et al. (2014) and the final results are now described in detail in Bilicki et al. (2016). Here it was not possible to cover as much of the sky as in 2MPZ due to severe stellar blending in the two component catalogs, which mimics extended sources, as well as because of extinction blocking optical light; still, about  $3\pi$  sterad are reliably covered

<sup>&</sup>lt;sup>3</sup>http://ssa.roe.ac.uk/TWOMPZ.html

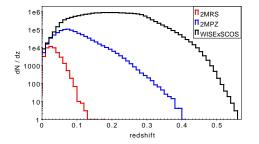
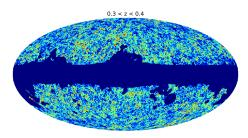


Fig. 2: Redshift distributions of three all-sky datasets: 2MRS, 2MPZ, and WISE×SuperCOSMOS.



by the sample. Stellar contamination is in general an issue here, due to the limited quality of SCOS data and a large, 6", beam of WISE. Out of 170 million sources from a cross-match of *extended* SCOS objects with WISE at  $|b| > 10^{\circ}$  within fiducial flux limits, only about 20 million are indeed galaxies. This number was obtained in Bilicki et al. (2016) from an adaptive, WISE-based color cut, but is also confirmed in an independent machine-learning analysis by Krakowski et al. (in prep.) (see also Małek et al. in this volume).

Despite only 4-band photometry available for the full WISE×SCOS sample (B, R, 3.5 & 4.6  $\mu$ m), we were able to derive reliable photo-zs for all the 20 million galaxies, with overall  $\sigma_{\delta z} = 0.033$  and other statistics comparable to the 2MPZ case. This was done using also the ANNz algorithm, and was possible thanks to the availability of excellent GAMA-II spectroscopic data for calibration, very complete to r < 19.8 in 3 equatorial fields (Liske et al., 2015). The median redshift of the resulting sample is  $z \sim 0.2$ , but its relatively flat redshift distribution probes the LSS up to  $z \sim 0.4$  (Fig. 2). At these redshifts, WISE×SCOS is the only photo-z dataset with such a sky coverage, which makes it suitable for various applications that benefit from these properties. Fig. 3 gives an example of a map in the photo-z shell of 0.3 < z < 0.4, illustrating the LSS roughly 4 billion years ago.

We plan to release the final WISE×SCOS catalog in 2016, hoping that it will find at least as many uses as 2MPZ has already had. In the meantime, some of its applications are already ongoing. Peacock & Bilicki (in prep.) will present the results of a tomographic cross-correlation of the dataset with the CMB lensing convergence field measured by Planck, to provide constraints on the redshift evolution of the growth of structure. In Cuoco et al. (in prep.), Fermi-LAT  $\gamma$ -ray background will be cross-correlated with WISE×SCOS in redshift shells to look for signals of selfannihilating or decaying dark matter (cf. Cuoco et al. 2015). In general, the catalog should be useful for cosmological applications that require very wide-angle coverage, but are impractical with shallower surveys such as those based on 2MASS. It should also find similar uses as 2MPZ, but at a 3 times larger depth, at a price of smaller sky coverage and more severe systematics.

## 4 All-sky probes: the promise of WISE

WISE is much deeper than both 2MASS (by  $\sim 3$  mag) and SCOS. It detects  $L^*$  galaxies up to  $z \sim 0.5$  but probes the LSS possibly to  $z \sim 1$  or more (Jarrett et al., 2016). This should in principle provide another "layer" of all-sky data for observational cosmology, beyond 2MPZ and WISE×SCOS. However, this cosmological potential is very difficult to take full advantage of, as the WISE data are dominated by stars even at high Galactic latitudes (Jarrett et al., 2011). Lack of an extended source catalog in WISE, as well as the availability of only 2 bands at its full depth, make general star/galaxy separation in this dataset a challenging problem. In Kurcz et al. in this volume we present first steps towards identifying stars, galaxies and QSOs in WISE in an automatized way; more details will be provided in a forthcoming paper (Kurcz et al., in prep.).

At the full depth of WISE there is no other all-sky catalog that could be used to supplement the former with reliable photo-zs, as was possible in 2MPZ and WISE×SCOS. At present, and in the near future, the only possibility to add the 3rd dimension to WISE is by combining it with other datasets, preferably deeper, although covering (much) less of the sky. The examples here are the Vista Hemisphere Survey (near-IR,  $2\pi$  sterad), Dark Energy Survey (optical, 5000 deg<sup>2</sup>) or the Kilo Degree Survey (optical, 1500 deg<sup>2</sup>). Using such catalogs should provide several additional passbands for WISE sources and lead to such studies as tomographic analyses (based on photo-zs) or identification of specific sources, as QSOs, some of which being rare (e.g. at very high redshifts).

Last but not least, when working with catalogs such as from WISE, we are getting prepared for forthcoming and future datasets, where objects will be counted in billions rather than millions: LOFAR, SKA, LSST, Euclid... However, even in this 'very big data' observational cosmology era, the catalogs presented here, or at least analyses based on them, may be still of use. For instance, both Euclid and especially LSST will not have full spectroscopic redshift coverage, being mostly photometric probes. On the other hand, radio surveys such as LOFAR or SKA will need source identification and/or multiwavelength information from the optical and IR.

### 5 Summary

To summarize the present proceedings, let me first reiterate that all-sky galaxy surveys are essential to comprehensively map the cosmic web. In addition, many key cosmological applications require very wide-angle coverage in 3D. Unfortunately, in the coming years the full extragalactic sky will not be mapped spectroscopically beyond  $z \sim 0.1$  or so<sup>4</sup>. Probing the third dimension at such angular scales is currently possible only with photometric redshifts, and thanks to 2MASS, SuperCOSMOS and WISE, we now have access to cosmologically useful volumes over  $3\pi$  sterad of the sky. The new 'all-sky' galaxy catalogs, presented here, reach up to  $z \sim 0.4$ , thus opening windows for new cosmological studies.

Acknowledgements. The work presented here was supported by: the Polish National Science Center (NCN) under contract #UMO-2012/07/D/ST9/02785; the South African National Research Foundation (NRF); the Netherlands Organization for Scientific Research, NWO, through grant #614.001.451; and the European Research Council through FP7 grant

<sup>&</sup>lt;sup>4</sup>This can however change in the longer term thanks to the SPHEREX concept (Doré et al., 2014).

#279396.

#### References

- Alonso, D., et al., Homogeneity and isotropy in the Two Micron All Sky Survey Photometric Redshift catalogue, MNRAS 449, 670 (2015), 1412.5151
- Appleby, S., Shafieloo, A., Testing isotropy in the local Universe, J. Cosmology Astropart. Phys. 10, 070 (2014), 1405.4595
- Bilicki, M., et al., Two Micron All Sky Survey Photometric Redshift Catalog: A Comprehensive Three-dimensional Census of the Whole Sky, ApJS 210, 9 (2014), 1311.5246
- Bilicki, M., et al.,  $WISE \times SuperCOSMOS$  photometric redshift catalog: 20 million galaxies over  $3\pi$  steradians, ApJS submitted (2016)
- Collister, A. A., Lahav, O., ANNz: Estimating Photometric Redshifts Using Artificial Neural Networks, PASP 116, 345 (2004), astro-ph/0311058
- Comparat, J., et al., The Low Redshift survey at Calar Alto (LoRCA), arXiv:1510.00147 (2015), 1510.00147
- Cuoco, A., et al., Dark Matter Searches in the Gamma-ray Extragalactic Background via Cross-correlations with Galaxy Catalogs, ApJS 221, 29 (2015), 1506.01030
- Doré, O., et al., Cosmology with the SPHEREX All-Sky Spectral Survey, ArXiv e-prints (2014), 1412.4872
- Francis, C. L., Peacock, J. A., Integrated Sachs-Wolfe measurements with photometric redshift surveys: 2MASS results and future prospects, MNRAS 406, 2 (2010), 0909.2494
- Hambly, N. C., et al., The SuperCOSMOS Sky Survey I. Introduction and description, MNRAS 326, 1279 (2001), astro-ph/0108286
- Huchra, J. P., et al., The 2MASS Redshift Survey—Description and Data Release, ApJS 199, 26 (2012), 1108.0669
- Jarrett, T. H., Large Scale Structure in the Local Universe The 2MASS Galaxy Catalog, PASA 21, 396 (2004), astro-ph/0405069
- Jarrett, T. H., et al., 2MASS Extended Source Catalog: Overview and Algorithms, AJ 119, 2498 (2000), astro-ph/0004318
- Jarrett, T. H., et al., The Spitzer-WISE Survey of the Ecliptic Poles, ApJ 735, 112 (2011)
- Jarrett, T. H., et al., Galaxy and Mass Assembly (GAMA): Exploring the WISE Cosmic Web in G12, ApJ submitted (2016)
- Kovács, A., García-Bellido, J., Cosmic troublemakers: the Cold Spot, the Eridanus Supervoid, and the Great Walls, ArXiv e-prints (2015), 1511.09008
- Kovács, A., Szapudi, I., Star-galaxy separation strategies for WISE-2MASS all-sky infrared galaxy catalogues, MNRAS 448, 1305 (2015)
- Lavaux, G., Hudson, M. J., The 2M++ galaxy redshift catalogue, MNRAS **416**, 2840 (2011), 1105.6107
- Liske, J., et al., Galaxy And Mass Assembly (GAMA): end of survey report and data release 2, MNRAS 452, 2087 (2015), 1506.08222
- Planck Collaboration, et al., Planck 2015 results. XXI. The integrated Sachs-Wolfe effect, ArXiv e-prints (2015), 1502.01595
- Rahman, M., Ménard, B., Scranton, R., Exploring the 2MASS Extended and Point Source Catalogs with Clustering Redshifts, ArXiv e-prints (2015), 1508.03046
- Skrutskie, M. F., et al., The Two Micron All Sky Survey (2MASS), AJ 131, 1163 (2006)
- Wright, E. L., et al., The Wide-field Infrared Survey Explorer (WISE): Mission Description and Initial On-orbit Performance, AJ 140, 1868 (2010), 1008.0031