4-connected planar graphs are in B_3 -EPG

Therese Biedl^a and Claire Pennarun^b

^aDavid R. Cheriton School of Computer Science, University of Waterloo, biedl@cs.uwaterloo.ca ^bLaBRI, Univ. Bordeaux, UMR 5800, F-33400 Talence, claire.pennarun@labri.fr

Abstract

We show that every 4-connected planar graph has a B_3 -EPG representation, i.e., every vertex is represented by a curve on the grid with at most three bends, and two vertices are adjacent if and only if the corresponding curves share an edge of the grid. Our construction is based on a modification of the representation by touching thickened *L*-shapes proposed by Gonçalves et al. [4].

1 Introduction

A VPG-representation of a graph G consists of assigning to each vertex of G a path on a rectangular grid such that two vertices are adjacent in G if and only if their corresponding paths share at least one point. It is called a B_k -VPG-representation if every vertex-path has at most k bends. Very recently, it was shown that every planar graph has a B_1 -VPG representation, and in fact, every vertex-curve has the shape of an L [4].

An *EPG-representation* of a graph G also consists of assigning to each vertex of G a path in the rectangular grid, but this time two vertices are adjacent in G if and only if their corresponding paths share at least one grid edge. It is called a B_k -*EPG-representation* if every vertex-path has at most k bends (see Figure 1 for an example). It is known that every planar graph has a B_4 -EPG-representation, and that there are planar graphs that need at least three bends for every vertex-path [5].

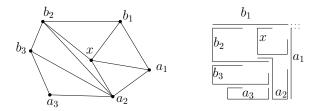


Figure 1: A 2-sided near-triangulation T and a B_3 -EPG representation of $T - (a_1, b_1)$ created with our algorithm. (To represent (a_1, b_1) , add the dotted segments.)

We refer to [4] and [5] for more background and results regarding VPG-representations and EPG-representations. The contribution of this short note is the following:

Theorem 1. All 4-connected planar triangulations have a B₃-EPG-representation.

In consequence, any graph G that is an induced subgraph of a 4-connected planar trangulation H also has a B_3 -EPG-representation, by taking the one of H and deleting the paths of vertices in H - G. Using this, we can show: **Corollary 2.** Let G be a planar graph with an embedding without separating triangle. Then G has a B_3 -EPG-representation.

We strongly suspect that separating triangles can also be handled, i.e., any planar graph has a B_3 -EPG-representation, but this remains for future work.

2 Proof of Theorem 1

We first give an idea for the proof of Theorem 1 that seems simple, but does not quite work out. Gonçalves et al. [4] showed that every 4-connected planar graph can be represented as the contact graph of thickened unrotated L-shapes. Using this, one can define a grid-path P(v)for every vertex v by walking along the outside edges of the L-shape L(v) representing v (see Figure 2(a)). Clearly then P(v) has three bends.

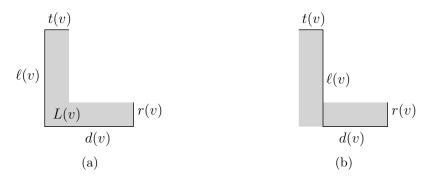


Figure 2: Converting a thickened L-shape L(v) into a hooked L-shape in two different ways.

However, the details of this approach are not so easy. Let us assume that some L-shape L(w) attached on the vertical edge incident to the reflex vertex of L(v). Since the curve P(v) runs along the outside edges of L(v), then P(w) does not share a grid-edge with L(v). One could fix this by letting P(v) run along the inside edges of L(v) instead (see Figure 2(b)), but then the same issue arises with L-shapes attaching on the left side of L(v). One can argue that with a suitable choice (and by extending the "hooks" if needed) one can always obtain a B_3 -EPG representation this way, but the construction rules are quite complicated and require deep insights into how the L-shape contact representation of [4] was obtained. Rather than explaining these details, we instead create the B_3 -EPG contact representation from scratch, with the same recursive approach that Gonçalves et al. used.

2.1 Some definitions

We review some definitions from [4] first. Let G be a planar graph with a fixed planar embedding. We say that G is a *near-triangulation* if it is a triangulated disk, i.e., it is 2-connected and every inner face is a triangle, and if G has no *separating triangle*, i.e., a triangle T that is not a face.¹

Definition 2.1. [4] A near-triangulation G is 2-sided if we can enumerate the outer-face of G in clockwise order as $a_1, \ldots, a_p, b_q, b_{q-1}, \ldots, b_2, b_1$ such that there is no edge (a_i, a_j) for |j - i| > 1 and no edge (b_i, b_j) for |j - i| > 1.

¹Some other references (see [2, 3]) use the term *W*-triangulation for such graphs, since they were first studied by Whitney [6].

Lemma 2.2. [4] Let T be a 2-sided near-triangulation with at least 4 vertices. Then one of the following situations occurs (see Figure 3):

- An a_p -removal: We have $p \ge 2$, and if we remove vertex a_p , then the resulting graph T' is a 2-sided near-triangulation with respect to the outer-face $a_1, \ldots, a_{p-1}, b_{q+r}, b_{q+r-1}, \ldots, b_{q+1}, b_q, \ldots, b_1$, where b_{q+1}, \ldots, b_{q+r} are the neighbours of a_p not previously on the outer-face.
- A b_q -removal: We have $q \ge 2$, and if we remove vertex b_q , then the resulting graph T' is a 2-sided near-triangulation with respect to the outer-face $a_1, \ldots, a_p, a_{p+1}, \ldots, a_{p+r}, b_{p-1}, \ldots, b_1$, where a_{p+1}, \ldots, a_{p+r} are the neighbours of b_q not previously on the outer-face.
- A split: The unique common neighbour x of a_p and b_q has a neighbour a_i for i < p and a neighbour b_j for j < q, and with a suitable choice of such i, j all of the following hold:
 - The graph T' bounded by $a_1, \ldots, a_i, x, b_j, b_{j-1}, \ldots, b_1$ is a 2-sided near-triangulation if we consider x to be the new a_{i+1} for this graph.
 - The graph T_a bounded by $a_i, a_{i+1}, \ldots, a_p, x$ is a 2-sided near-triangulation if we consider x to be the new b_1 for this graph.
 - The graph T_b bounded by $x, b_q, b_{q-1}, \ldots, b_j$ is a 2-sided near-triangulation if we consider x to be the new a_1 for this graph.

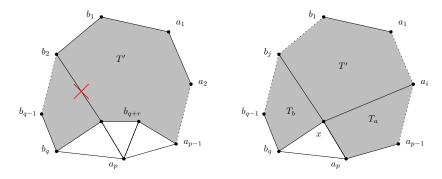


Figure 3: The a_p -removal operation and the split operation on a 2-sided neartriangulation (adapted from [4] with permission).

2.2 The invariant

Observe that any 4-connected triangulation is a 2-sided near-triangulation if we enumerate the outer-face arbitrarily as a_1, a_2, b_1 . To prove Theorem 1, it therefore suffices to create B_3 -EPG-representations for any 2-sided near-triangulation T. We will actually create a B_3 -VPG representation of $T - (a_1, b_1)$, but with such restrictions on the curves for a_1 and b_1 that adding a shared grid-edge for $P(a_1)$ and $P(b_1)$ can be done easily by adding short horizontal segments (see Figure 1). For purpose of illustration, we consider that two paths share a grid-edge if they are drawn very close to each other on parallel lines.

Our representation is not only a B_3 -EPG-representation, but the grid path P(v) representing vertex v has a particular shape (up to lengthening of segments). Define a *hooked L-shape* to be the following (see also Figure 2): It consists of a vertical ("left") segment $\ell(v)$ and a horizontal ("down") segment d(v) that form an L, i.e., the bottom end of $\ell(v)$ coincides with the left end of d(v). It may or may not have two more segments t(v) ("top") or r(v) ("right"), where one end of t(v) coincides with the top end of $\ell(v)$ and one end of r(v) coincides with the right end of d(v). We show the following result:

Lemma 2.3. Let G be a 2-sided near-triangulation with outer-face $a_1, \ldots, a_p, b_q, \ldots, b_1$. Then $G - (a_1, b_1)$ has a B_3 -EPG-representation Γ that satisfies the following (see Figure 4):

- 1. $P(a_1)$ is a vertical segment $\ell(a_1)$,
- 2. $P(b_1)$ is a horizontal segment $d(b_1)$,
- 3. all other grid-paths P(v) are hooked L-shapes,
- 4. the boundary of the representation is a (possibly degenerate) orthogonal 6-gon B with the following properties:
 - (a) The open south-west quadrant of the reflex corner of B is empty.
 - (b) $d(b_1)$ forms the top side of B. The rightmost grid-edge of $d(b_1)$ belongs exclusively to $d(b_1)$ (i.e., belongs to no other grid-path).
 - (c) $\ell(a_1)$ forms the right side of B. The topmost grid-edge of $\ell(a_1)$ belongs exclusively to $\ell(a_1)$.
 - (d) The left side of B contains from top to bottom: the left endpoint of $d(b_1)$, gridedges that belong exclusively to $\ell(b_2)$, grid-edges that belong exclusively to $\ell(b_3), \ldots,$ grid-edges that belong exclusively to $\ell(b_q)$.
 - (e) The bottom side of B contains from right to left: the bottom endpoint of $\ell(b_1)$, gridedges that belong exclusively to $d(a_2)$, grid-edges that belong exclusively to $d(a_3), \ldots$, grid-edges that belong exclusively to $d(a_p)$.
 - (f) The vertical side incident to the reflex corner of B belongs to $\ell(a_p)$; the bottommost grid-edge of it belongs exclusively to $\ell(a_p)$.
 - (g) The horizontal side incident to the reflex corner of B belongs to $d(b_q)$; the leftmost grid-edge of it belongs exclusively to $d(b_q)$.
- 5. If q = 1, then removing the segment $t(a_p)$ from the representation gives an EPG-representation of $G - (a_1, b_1) - (a_p, b_1)$. In other words, with the exception of edge (a_p, b_1) , all incident edges of a_p are realized at segments of $P(a_p)$ other than $t(a_p)$.
- 6. If p = 1, then removing the segment $r(b_q)$ from the representation gives an EPG-representation of $G (a_1, b_1) (a_1, b_q)$.

2.3 Constructing the representation

We prove the lemma by induction on the number of vertices. In the base case, n = 3 and T is a triangle. Figure 5 shows the construction, both for when we enumerate the outer-face as a_1, a_2, b_1 and when we enumerate it as a_1, b_2, b_1 . One easily verifies the claim.

Now presume that $n \geq 4$, and apply Lemma 2.2 to split T into smaller 2-sided neartriangulation(s) T' and (possibly) T_a and T_b . Recursively find B_3 -EPG-representations for these subgraphs (minus the edge (a_1, b_1)). It remains to argue how, for each operation, we combine the drawings and add grid-paths for missing vertices and edges.

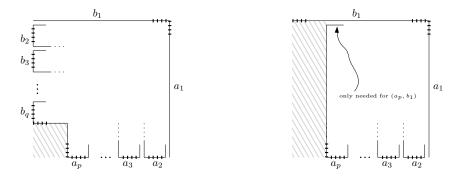


Figure 4: The invariant of the bounding box B of the EPG-representation of $G-(a_1, b_1)$ with outer-face $a_1, \ldots, a_p, b_q, \ldots, b_1$. The dashed region is empty. Hatched grid-lines are exclusively owned. The right figure indicates the special case q = 1.

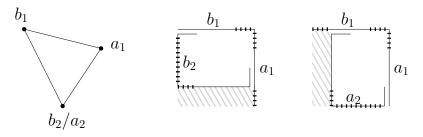


Figure 5: The base case of the induction: T is a triangle that can be represented using at most 3 bends per vertex-path. Recall that we represent $T - (a_1, b_1)$, hence the grid-paths of a_1 and b_1 have no edge in common.

 a_p -removal Let Γ' be the B_3 -EPG-representation obtained recursively for $T' - (a_1, b_1)$, and let B' be its boundary (see Figure 6). Along the left side of B', we encounter (from top to bottom) the left end of $d(b_1)$ and then $\ell(b_2), \ldots, \ell(b_{q+r})$. We now change the grid-paths $P(b_1), \ldots, P(b_{q+r})$ by moving the ends of their left sides leftward and extending the incident segments correspondingly. By Invariant 4d, we know that no grid-edge of $\ell(b_j)$ (for $2 \le j \le q$) belongs to any other grid-path, so moving $\ell(b_j)$ leftward does not change which grid-paths intersect. We move $P(b_1), \ldots, P(b_q)$ leftward by two units, and $P(b_{q+1}), \ldots, P(b_{q+r})$ leftward by one unit.

We now add a grid-path $P(a_p)$ for a_p as follows. Start at the left endpoint s of $d(a_{p-1})$ (or, for p = 2, at the bottom endpoint of $\ell(a_1)$). We know that the grid-edge above s belongs exclusively to $P(a_{p-1})$ by Invariant 4f; add this grid-edge to $P(a_p)$. Now $P(a_p)$ and $P(a_{p-1})$ share a grid-edge as required. Grid-path $P(a_p)$ continues from s leftward until one unit before the left side, and then goes upward until it hits $d(b_q)$, say at point t. (This must happen since we extended $d(b_q)$ leftward by two units.) Since we moved $\ell(b_{q+1}), \ldots, \ell(b_{q+r})$ by one unit, the segment of $P(a_p)$ below t shares grid-edges with $P(b_{q+1}), \ldots, P(b_{q+r})$ as required. Finally, add the grid-edge to the right of t to $P(a_p)$; this grid-edge is then shared by a_p and b_q (and also b_{q+1} if $r \geq 1$), and is not shared by any other grid-path since we moved $\ell(b_q)$ and $\ell(b_{q+1})$ leftward. One easily verifies that all conditions are satisfied.

Figure 6 also demonstrates the special case q = 1; observe that Invariant 5 holds since $t(a_p)$ belongs to $d(b_1)$ and $t(b_2)$ and to no other grid-path, but edge (b_2, a_p) is also represented by a common grid-edge of $\ell(a_p)$ and $\ell(b_2)$.

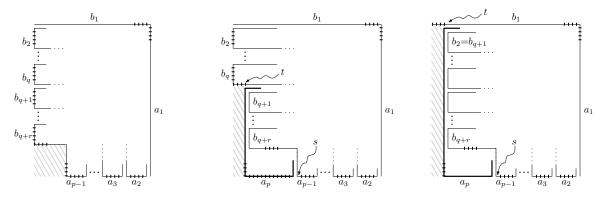


Figure 6: The a_p -removal operation: (a) The drawing of $T' - (a_1, b_1)$. (b) Extending the grid-paths $P(b_1), \ldots, P(b_{q+r})$ leftwards and the grid-paths $P(a_1), \ldots, P(a_{p-1})$ downwards allows to add a new grid-path for vertex a_p (drawn heavier). (c) The a_p -removal operation in the case p = 1.

 b_q -removal This case is symmetric to the case of an a_p -removal and makes use of Invariants 4e and 4g.

Splitting Assume now that we split T, using the common neighbour x of a_p and b_q , into the three subgraphs T', T_a and T_b . Let Γ' , Γ_a , Γ_b be the recursively obtained B_3 -EPG-representations. We merge these as illustrated in Figure 7. Before doing this, we need to modify the drawings a little bit.

- We modify Γ_a as follows. Recall that in T_a vertex x plays the role of b_1 , and this is the only vertex on the "b-side". Therefore, the point o_a where $\ell(a_p)$ meets d(x) lies on the top side of the bounding box of Γ_a , and the only thing on its left is d(x). We remove $t(a_p)$ from Γ_a , and replace it by a new $t(a_p)$ that goes leftward from o_a . This represents the same graph by Invariant 5.
- We modify Γ_b similarly, but not exactly symmetrically. Let o_b be the point where $d(b_q)$ meets $\ell(x)$ in Γ_b . The only thing below this point is $\ell(x)$, and we cut off this part. We also remove $r(b_q)$, and add a grid-edge to the right of the bottom-right corner that is assigned to both x and b_q . By Invariant 6, this represents the same graph.
- We modify Γ' by moving the bottom segments of a_i, \ldots, a_2 downwards and extending $\ell(a_1)$ downwards. The amount of extension is equal to the height of Γ_a .

We also need to stretch all drawings so that they fit within each other, and furthermore, that segments that belong exclusively to one path are long enough that we do not have to worry about creating unwanted shared grid-edges.

- Consider the segment $d(b_j)$, which occurs in both Γ_b and Γ' ; we use $d_b(b_j)$ and $d'(b_j)$ to distinguish these two segments. We know that the leftmost grid-edge of $d'(b_j)$ and the rightmost grid-edge of $d_b(b_j)$ belongs exclusively to b_j . Expand the leftmost grid-edge of $d'(b_j)$ (by inserting empty columns into Γ') until it is as wide as the non-exclusive rest of $d_b(b_j)$. Similarly expand the rightmost grid-edge of $d_b(b_j)$ until it is as wide as the non-exclusive rest of $d'(b_j)$.
- In a similar way we insert empty rows in Γ_b and Γ' to ensure that every grid-edge of $\ell(x)$ that occurs in both Γ_b and Γ' is exclusive to x in at least one of the drawings.

• Finally we insert empty columns into Γ' to widen d(x) such that its width equals the width of Γ_a .

Observe that with this, Γ_b "fits" to the left of $\ell(x)$ and below $d(b_q)$ in Γ' , and Γ_a "fits" below d(x) and left of $\ell(a_i)$ in Γ' . Since x and a_i spans the top and right of Γ_a and x and b_j span the right and top side of Γ_b , merging the drawings here means that the two grid-paths of x, a_i, b_j can become one. All invariants are easily verified. Notice that Invariants (5) and (6) do not need to hold, since in the splitting-step we have $p, q \geq 2$.

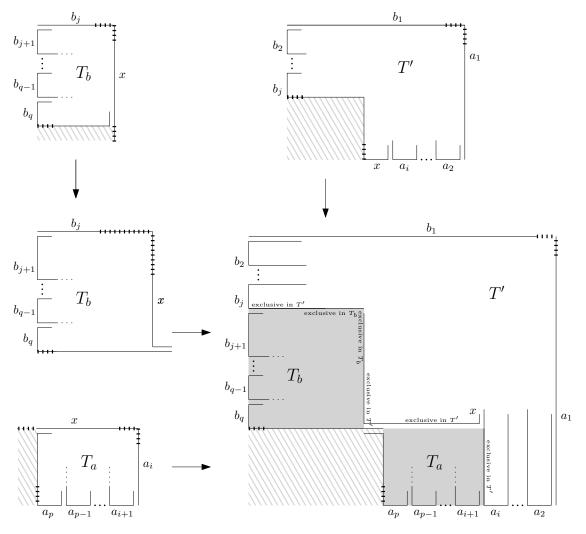


Figure 7: Modifying the drawings and then inserting Γ_a and Γ_b into Γ' .

We claim that we do not create any unwanted shared grid-edges, i.e., grid-edges that belong to two paths of non-adjacent vertices. This could happen only at the boundaries of two merged drawings, i.e., at $d(b_j), \ell(x), d(x)$ or $\ell(a_i)$. We do not create any unwanted shared grid-edges at $d(b_j)$ and $\ell(x)$ due to our modifications. We do not create any unwanted shared grid-edges at d(x) since d(x) belongs exclusively to x in Γ' by Invariant 4e. We do not create any unwanted shared grid-edges at $\ell(a_i)$, since we moved $d(a_i)$ downwards and hence this stretch of $\ell(a_i)$ is exclusive to a_i in the (modified) Γ' .

On the other hand, we must show that for all adjacencies we have created shared grid-edges. This is for the most part obvious, since these adjacencies also exist in one of the subgraphs. Edge (b_j, x) is not represented in Γ_b , but it is represented in Γ' . Likewise (x, a_i) is represented (also in Γ'). Finally edge (a_p, b_q) is represented at the rightmost grid-edge of $d(b_q)$, which is shared by a_p, b_q and x.

Therefore we found a suitable B_3 -EPG representation in all cases and the lemma holds.

3 Graphs without separating triangles

We have hence shown that there exists a B_3 -EPG representation for all 4-connected triangulated planar graphs. We now prove Corollary 2, i.e., we argue that the same result holds for all planar graphs that have a planar embedding without a separating triangle, by arguing that they are induced subgraphs of a 4-connected triangulated planar graph.

Lemma 3.1. Let G be a planar graph that has an embedding without separating triangle. Then G is an induced subgraph of a 4-connected triangulation T.

We first mention that a similar result was proved in [4], but they assumed that G has no triangles whatsoever. One possible proof of the lemma is hence to take their proof and observe that triangles that are faces can be handled, simply by not adding anything inside them. For completeness' sake, we give here a separate (and possibly simpler) proof.

Proof. Let us first assume that G is a *wheel-graph*, i.e., it consists of a cycle C and one vertex v adjacent to all vertices of C. Then the lemma obviously holds by letting T be the graph obtained by adding a second vertex w adjacent to all of C.

So we may assume that G is not the wheel-graph. We then know that we can add edges to G such that the resulting graph H is a 4-connected triangulated graph [1]. Let H' be the graph obtained from H by subdividing all edges in H - G, and observe that G is an induced subgraph of H'. Furthermore, since H is 4-connected, H' is 2-connected and the only cutting pairs are those vertex pairs $\{v, w\}$ that are the ends of an edge of H - G. In particular therefore, all faces of H' are simple cycles, and no face f of H' can have a *chord*, i.e., no two non-consecutive vertices of f can be adjacent. For if there were such a chord (v, w), then $\{v, w\}$ would be a cutting pair, hence in H we would have had both the edge (v, w) that exists in H' and the edge (v, w) that has been subdivided. This implies a multi-edge in H, a contradiction. Therefore we can now *stellate* each face of H', i.e., insert a new vertex inside each face f and make it adjacent to all vertices of f, without creating a separating triangle. The graph T that results from stellating all faces of H' hence is a 4-connected triangulation that contains G as induced subgraph.

References

- T. Biedl, G. Kant, and M. Kaufmann. On triangulating planar graphs under the fourconnectivity constraint. *Algorithmica*, 19(4):427–446, 1997.
- [2] Jérémie Chalopin and Daniel Gonçalves. Every planar graph is the intersection graph of segments in the plane. In Proceedings of the forty-first annual ACM symposium on Theory of computing, pages 631–638. ACM, 2009.
- [3] Jérémie Chalopin, Daniel Gonçalves, and Pascal Ochem. Planar graphs have 1-string representations. Discrete & Computational Geometry, 43(3):626–647, 2010.
- [4] D. Gonçalves, L. Isenmann, and C. Pennarun. Planar graphs as *L*-intersection or *L*-contact graphs. Technical Report 1707.08833, arXiv, 2017. Submitted.

- [5] Daniel Heldt, Kolja Knauer, and Torsten Ueckerdt. On the bend-number of planar and outerplanar graphs. *Discrete Applied Mathematics*, 179:109–119, 2014.
- [6] Hassler Whitney. A theorem on graphs. Annals of Mathematics, 32(2):378–390, 1931.