Structure of ⁵⁵Sc and development of the N = 34 subshell closure

D. Steppenbeck,^{1,*} S. Takeuchi,² N. Aoi,³ P. Doornenbal,¹ M. Matsushita,⁴ H. Wang,¹ H. Baba,¹

S. Go,^{4,†} J. D. Holt,⁵ J. Lee,^{1,‡} K. Matsui,⁶ S. Michimasa,⁴ T. Motobayashi,¹ D. Nishimura,⁷

T. Otsuka,^{4,6,†} H. Sakurai,^{1,6} Y. Shiga,⁸ P.-A. Söderström,^{1,§} S. R. Stroberg,⁵ T. Sumikama,^{9,†} R. Taniuchi,^{1,6} J. A. Tostevin,¹⁰ Y. Utsuno,¹¹ J. J. Valiente-Dobón,¹² and K. Yoneda¹

¹RIKEN Nishina Center, 2-1, Hirosawa, Wako, Saitama 351-0198, Japan

²Department of Physics, Tokyo Institute of Technology, Meguro, Tokyo 152-8551, Japan

³Research Center for Nuclear Physics, University of Osaka, Ibaraki, Osaka 567-0047, Japan

⁴Center for Nuclear Study, University of Tokyo, Hongo, Bunkyo, Tokyo 113-0033, Japan

⁵TRIUMF, 4004 Wesbrook Mall, Vancouver, British Columbia V6T 2A3, Canada

⁶Department of Physics, University of Tokyo, Hongo, Bunkyo, Tokyo 113-0033, Japan

⁷Department of Physics, Tokyo City University, Setagaya, Tokyo 158-8557, Japan

⁸Department of Physics, Rikkyo University, Toshima, Tokyo 171-8501, Japan

⁹Department of Physics, Tohoku University, Sendai, Miyagi 980-8578, Japan

¹⁰Department of Physics, University of Surrey, Guildford, Surrey GU2 7XH, United Kingdom

¹¹ Japan Atomic Energy Agency, Tokai, Ibaraki 319-1195, Japan

¹²Istituto Nazionale di Fisica Nucleare, Laboratori Nazionali di Legnaro, Legnaro 35020, Italy

(Dated: February 25, 2022)

The low-lying structure of 55 Sc has been investigated using in-beam γ -ray spectroscopy with the ${}^{9}\text{Be}({}^{56}\text{Ti},{}^{55}\text{Sc}+\gamma)X$ one-proton removal and ${}^{9}\text{Be}({}^{55}\text{Sc},{}^{55}\text{Sc}+\gamma)X$ inelastic-scattering reactions at the RIKEN Radioactive Isotope Beam Factory. Transitions with energies of 572(4), 695(5), 1539(10), 1730(20), 1854(27), 2091(19), 2452(26), and 3241(39) keV are reported, and a level scheme has been constructed using $\gamma\gamma$ coincidence relationships and γ -ray relative intensities. The results are compared to large-scale shell-model calculations in the sd-pf model space, which account for positiveparity states from proton-hole cross-shell excitations, and to *ab initio* shell-model calculations from the in-medium similarity renormalization group that includes three-nucleon forces explicitly. The results of proton-removal reaction theory with the eikonal model approach were adopted to aid identification of positive-parity states in the level scheme; experimental counterparts of theoretical $1/2_1^+$ and $3/2_1^+$ states are suggested from measured decay patterns. The energy of the first $3/2^$ state, which is sensitive to the neutron shell gap at the Fermi surface, was determined. The result indicates a rapid weakening of the N = 34 subshell closure in pf-shell nuclei at Z > 20, even when only a single proton occupies the $\pi f_{7/2}$ orbital.

PACS numbers: 23.20.Lv, 27.40.+z, 29.38.Db

I. INTRODUCTION

Investigations of exotic, radioactive nuclei—isotopes that lie far from the line of β stability on the chart of nuclides—have highlighted structural changes that occur relative to stable systems [1, 2] owing to differences in the ordering of single-particle orbitals that define the traditional nuclear shell model [3, 4]. A few noteworthy examples of such phenomena include the onset of a neutron shell gap at N = 16 along the oxygen isotopic chain [5–8], and the weakening of the traditional neutron magic numbers N = 20 and 28 in nuclei around ${}^{32}Mg$ [9, 10] and ⁴²Si [11, 12], respectively. In the neutronrich pf shell, which is bounded by the proton and neu-

tron numbers Z = 20-28 and N = 28-40, the onset of new subshell closures at N = 32 and 34 have received much attention on both the experimental and theoretical fronts. Development of the N = 32 subshell gap was first suggested from a decay study of 52 K by Huck *et al.* [13], and confirmed more recently along the Ca [14, 15], Ti [16, 17], and Cr [18–20] isotopic chains from investigations of first 2^+ state energies $[E(2^+_1)]$, reduced transition probabilities $[B(E2; 0_1^+ \rightarrow 2_1^+)]$, and high-precision mass measurements. The first direct evidence for the onset of a new subshell closure at N = 34 in exotic Ca isotopes was presented from the structure of ⁵⁴Ca [21], while earlier studies on 56 Ti [17, 22] indicated that no significant N = 34 subshell closure resides in titanium isotopes. Moreover, the persistence of the N = 32 subshell gap below the Z = 20 shell closure has been reported in exotic K [23] and Ar [24] isotopes; however, recent evidence indicating a large, unexpected increase in the nuclear charge radii of neutron-rich Ca isotopes beyond N = 28 has emerged from laser spectroscopy experiments [25], which may challenge the proposition of a significant N = 32 subshell closure. On the theoretical side, the developments of N = 32 and 34 subshell gaps

^{*}steppenbeck@riken.jp

[†]Present address: RIKEN Nishina Center, 2-1, Hirosawa, Wako, Saitama 351-0198, Japan.

[‡]Present address: Department of Physics, University of Hong Kong, Pokfulam Road, Hong Kong.

[§]Present address: Institut für Kernphysik, Technische Universität Darmstadt, 64289 Darmstadt, Germany.

have been investigated, for example, in the framework of tensor-force-driven shell evolution [26, 27], which indicates that a weakening of the attractive proton-neutron $(\pi - \nu)$ interaction between the $\pi f_{7/2}$ and $\nu f_{5/2}$ orbitals in isotones approaching Z = 20 is responsible for the appearance of these closures in exotic systems. Much effort has also been afforded to theoretical calculations that employ three-nucleon forces (3NFs) [28]; some examples along the oxygen and calcium isotopic chains include investigations of nuclear masses [15, 29–31], charge radii [25, 32, 33], energy systematics [34–39], electromagnetic moments [40], the location of the neutron drip line [27, 41], and very recently, the neutron distribution and skin thickness in the doubly magic nucleus 48 Ca [42], and the impact on spectroscopic factors [43]. Theoretical interactions involving 3NFs have also been applied to investigate the structure of the medium-mass nucleus ⁷⁸Ni [44]. Furthermore, advances in many-body methods now allow for the construction of shell-model Hamiltonians in a fully *ab initio* manner [39, 45, 46]. In particular, when the valence-space formulation of the in-medium similarity renormalization group (VS-IM-SRG) [47-49] is combined with the ensemble normal ordering procedure introduced in Ref. [50], ab initio calculations can be extended to ground and excited states of essentially all light- and medium-mass nuclei with an accuracy comparable to that in closed-shell systems. Here, the VS-IM-SRG has been used to perform the first calculations of spectroscopy in neutron-rich Sc isotopes.

The structure of neutron-rich Sc isotopes around N =34 has been investigated over recent years using β decay, multinucleon transfer, and nucleon-knockout reactions. For the N = 32 isotope, ⁵³Sc, γ -ray transitions have been reported to depopulate states at 2283(18) and 2617(20)keV from multinucleon transfer with the $^{238}U+^{48}Ca$ reaction in inverse kinematics [51], and a single transition at 2109.0(3) keV was deduced from the β decay of ⁵³Ca [52, 53], which was placed in the level scheme feeding the ground state directly. These excited states were assigned tentative spin-parity quantum numbers of $9/2^-$, $11/2^-$, and $3/2^{-}$, respectively. In Refs. [52, 53], the structure of ⁵³Sc was discussed in the context of the extreme singleparticle model; the coupling of the valence $\pi f_{7/2}$ proton to the first excited 2⁺ state of 52 Ca $[\pi f_{7/2} \otimes {}^{52}$ Ca $(2^+_1)]$ is expected to produce a quintet of states with spins and parities of $3/2^-$, $5/2^-$, $7/2^-$, $9/2^-$, and $11/2^-$. The fact that the three excited states in ${}^{53}Sc$, reported at 2.11, 2.28, and 2.62 MeV [51-53], lie at energies comparable to that of the 2_1^+ state in ${}^{52}Ca$ (2.56 MeV [13, 14]), and were assigned spin-parity values consistent with the members of the expected quintet, highlights the success of the simple coupling scheme in this particular case and provides support for a robust N = 32 subshell gap. The 2.11-MeV state was later confirmed using the ${}^{9}\text{Be}({}^{54}\text{Ti}, {}^{53}\text{Sc}+\gamma)X$ one-proton removal reaction, in addition to the measurement of four new γ -ray transitions in ⁵³Sc [54]. Although the new transitions could not be placed in the ${}^{53}Sc$ level scheme, the authors of Ref. [54] attribute the positiveparity states populated by the reaction to the removal of sd-shell protons, which highlights the role of cross-shell excitations in such reactions. It is noted that this mechanism is important for the interpretation of ${}^{55}Sc$ in the present work.

The low-lying structure of the even-A isotopes ${}^{54}Sc$ and 56 Sc was also reported by Crawford *et al.* [53] from the decays of isomeric states and, in the case of ⁵⁴Sc, from the β decay of ⁵⁴Ca. A γ -ray peak at 247 keV was reported from the ⁵⁴Ca decay study, which confirms the transition previously reported by Mantica et al. [55]. A 110-keV isomeric state in ⁵⁴Sc was originally reported by Grzywacz et al. [56], and later confirmed by Refs. [53, 57, 58]. In the case of ⁵⁶Sc, two β -decaying states were reported [57] with half-lives of 35(5) and 60(7) ms, and spin-parity values of (1^+) and $(6^+, 7^+)$, respectively, although the energies of the states could not be deduced in that study. The half-lives of the two states were confirmed in Ref. [53], where the respective values were reported as 26(6) and 75(6) ms, and the lower-spin β -decaying state was assigned as the ⁵⁶Sc ground state. Moreover, the spins and parities of the states were reexamined, and values of $(5,6)^+$ were assigned to the higher-spin isomer [53]. The low-lying structure of ⁵⁶Sc was investigated via population of a 290(30)-ns, $(4)^+$ isomeric level at 775 keV, and excited states at 587 and 727 keV were reported in a level scheme that was constructed using $\gamma\gamma$ coincidence relationships [53]; it is noted that some of the γ rays measured from the decay of the 290-ns isomer were first reported in Ref. [57], although the transitions could not be placed in a level scheme in that study.

The one-neutron removal reaction was studied at relativistic energies ($\approx 420 \text{ MeV/u}$) for neutron-rich Sc isotopes in Ref. [59], where inclusive longitudinal momentum distributions and cross-sections are reported for projectiles from ⁵¹Sc to ⁵⁵Sc. The contributions from $\ell = 1$ and $\ell = 3$ orbitals (neutron removal from the $\nu p_{3/2}$) $\nu p_{1/2}$ and $\nu f_{7/2} - \nu f_{5/2}$ spin-orbit partners, respectively) were estimated by fitting experimental data with theoretical, weighted momentum distributions. In the case of the ${}^{9}\text{Be}({}^{55}\text{Sc}, {}^{54}\text{Sc})X$ reaction, it was deduced that the $\ell = 1$ component dominates the inclusive cross-section, with only a small contribution from the $\ell = 3$ orbitals. The negligible contribution from the $\nu f_{7/2}$ orbital was attributed to the fact that the majority of the spectroscopic strength is located in states that lie above the neutron threshold in the residual nucleus, ⁵⁴Sc. The results also suggest that the $\nu f_{5/2}$ orbital does not play a significant role in the one neutron-removal reaction, at least not at N < 34.

While properties of the nuclear ground state have been reported for ⁵⁵Sc [55, 57, 60], where the most recent study [53] indicates a half-life and tentative spin-parity quantum numbers of 96(2) ms and $7/2^-$, respectively, no information on excited states of the N = 34 isotope was reported prior to the present work. It is noted that preliminary results on ⁵⁵Sc are provided in Refs. [61, 62]. In the present article, the low-lying structure of ⁵⁵Sc has been investigated using the ${}^{9}\text{Be}({}^{56}\text{Ti},{}^{55}\text{Sc}+\gamma)X$ one-proton removal and ${}^{9}\text{Be}({}^{55}\text{Sc},{}^{55}\text{Sc}+\gamma)X$ inelastic-scattering reactions in order to track directly the development of the N = 34 subshell closure approaching Z = 20 and, moreover, to provide a deeper understanding of the evolution of nuclear single-particle orbitals in systems far from the valley of β stability.

II. EXPERIMENT

The experiment was performed at the Radioactive Isotope Beam Factory, operated by RIKEN Nishina Center and Center for Nuclear Study, University of Tokyo, using a primary beam of 70 Zn³⁰⁺ ions at 345 MeV/nucleon. The BigRIPS separator [63] was employed to produce a secondary, radioactive beam that was optimized for the transmission of ${}^{55}Sc$, although ${}^{56}Ti$ also fell within the acceptance of the spectrometer. The secondary beam was focused on a 10-mm-thick ⁹Be target at the eighth focal plane along the beam line, which was surrounded by the DALI2 γ -ray detector array [64] to measure photons emitted from nuclear excited states. Further downstream, the reaction products were identified using the ZeroDegree spectrometer [63] operating in the largeacceptance mode. Other results from the present experiment are reported in Refs. [21, 24, 61, 62, 65], where particle-identification plots and further details on the experimental conditions are provided. It is noted that the experimental conditions were not appropriate for determination of intrinsic angular momenta using nucleonremoval reactions in the present work.

III. RESULTS

The Doppler-corrected γ -ray energy spectra deduced from the ${}^{9}\text{Be}({}^{56}\text{Ti}, {}^{55}\text{Sc}+\gamma)X$ and ${}^{9}\text{Be}({}^{55}\text{Sc}, {}^{55}\text{Sc}+\gamma)X$ reactions are presented in Figs. 1(a) and 1(c), respectively. It is noted that Insets 1(b) and 1(d), which display zoomed regions around the two lowest-energy peaks reported in the present work, were deduced using a more restrictive angular cut on the detectors of the DALI2 array in order to minimize contamination from low-energy atomic background and the e^+e^- annihilation peak, which lies at 511 keV in the laboratory frame of reference (more specifically, an angular selection of $\theta \sim 52^{\circ}-60^{\circ}$, where θ is the polar angle relative to the beam line, was adopted for Insets 1(b) and 1(d), whereas the main panels, Figs. 1(a) and 1(c), present data from detectors in the angular range $\theta \sim 52^{\circ}-131^{\circ}$). The transitions, which are summarized in Table I, are reported in the present work for the first time. The peaks at 572(4), 695(5), and 1539(10) keV were measured in both reactions, and the two energy values deduced for each transition are consistent within uncertainties. Moreover, the peaks at 1730(20), 1854(27), 2091(19), and 2452(26) keV were only observed in the one-proton removal reaction

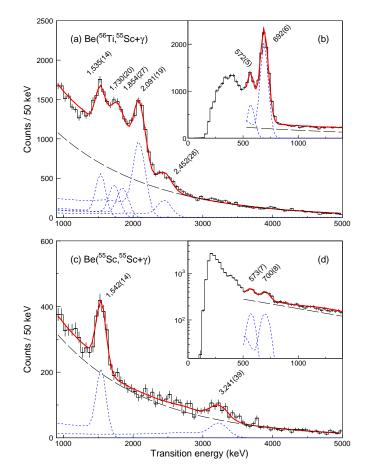


FIG. 1: (Color online) Doppler-corrected γ -ray energy spectra for the (a) ${}^{9}\text{Be}({}^{56}\text{Ti},{}^{55}\text{Sc}+\gamma)X$ and (c) ${}^{9}\text{Be}({}^{55}\text{Sc},{}^{55}\text{Sc}+\gamma)X$ reactions. The (black) long- and (blue) short-dashed lines are exponential fits to background regions and GEANT4 [66] simulated γ -ray response functions, respectively, and the (red) solid lines are the total fits. Insets (b) and (d) present data from the same respective reactions as panels (a) and (c), but for histograms with 25 keV/bin and more restrictive angular cuts on DALI2 detectors (see text for details); simulations for the higher-energy peaks are not displayed in the insets to avoid clutter in the spectra, but are included in the total fits. Data with γ -ray multiplicity selections of $M_{\gamma} = 1$ were used for all panels except for Inset (d), which presents $M_{\gamma} \geq 1$ data. Peaks are labeled by their energies in keV.

of Fig. 1(a), and the peak at 3241(39) keV only appears in the inelastic-scattering spectrum of Fig. 1(c), at least within the limit of sensitivity of the present experiment. Errors on γ -ray energies are statistical and systematic uncertainties combined in quadrature; the systematic component contains contributions from the energy calibration and possible shifts in peak positions owing to indirect feeding from higher-lying states, which were estimated using the code GEANT4 [66] by assuming excited-state lifetimes comparable to projectile times-of-flight through the reaction target.

In order to place the transitions in a level scheme, $\gamma\gamma$ coincidence relationships were investigated, which are displayed in Fig. 2 for the ${}^{9}\text{Be}({}^{56}\text{Ti}, {}^{55}\text{Sc}+\gamma)X$ reaction.

TABLE I: Summary of the γ -ray transitions reported in the present work. Adopted (weighted-mean) values are provided for the peaks measured in both reactions. All energies (values listed in the first, second, and third columns) are given in keV, and the γ -ray relative intensities (I_{γ}) were extracted from ${}^{9}\text{Be}({}^{56}\text{Ti}, {}^{55}\text{Sc}+\gamma)X \ (M_{\gamma} \geq 1)$ data fitted with GEANT4 [66] simulations assuming isotropic angular distributions.

$\mathrm{Be}(^{56}\mathrm{Ti}, ^{55}\mathrm{Sc} + \gamma)X$	$\mathrm{Be}(^{55}\mathrm{Sc},^{55}\mathrm{Sc}+\gamma)X$	Adopted	I_{γ}
572(5)	573(7)	572(4)	50.3(57)
692(6)	700(8)	695(5)	100(11)
1535(14)	1542(14)	1539(10)	16.8(22)
1730(20)	—	_	3.5(13)
1854(27)	—	-	14.2(21)
2091(19)	-	-	32.7(38)
2452(26)	-	-	10.0(14)
	3241(39)	_	-

It is noted that the spectra presented in all of the panels have been background subtracted by applying $\gamma\gamma$ coincidence gates in background regions at energies higher than the γ -ray peak values. For example, the spectrum presented in Fig. 2(a), which displays a backgroundsubtracted $\gamma\gamma$ coincidence spectrum for the 695-keV transition, was obtained by subtracting the normalized $\gamma\gamma$ coincidence spectrum deduced from an energy gate set in the region between the 695- and 1539-keV peaks; the normalization factor was deduced from the total number of events within the limits of the energy gate $(M_{\gamma} \geq 1)$ set in the background region, and the number of background events within the energy gate set on the peak itself, which was estimated using fits of the experimental $M_{\gamma} > 1$ spectrum with simulated γ -ray response functions from the code GEANT4 [66]. It is noted that the spectrum displayed in Fig. 2(a) can be fit in a satisfactory manner using simulated response functions for the peaks at 572, 1539, 1854, 2091, and 2452 keV, indicating coincidence relationships between each of those five transitions and the 695-keV peak. In fact, out of all of the peaks identified in Figs. 1(a) and 1(b)—with the exception of the 695-keV peak itself—only the 1730-keV transition provides no evidence for $\gamma\gamma$ coincidence relationships with the 695-keV transition.

The spectrum of Fig. 2(b) indicates the result of a wider γ -ray energy gate that encompasses both the 572and 695-keV peaks, and can be compared to the result of Fig. 2(a) to shed light on the $\gamma\gamma$ coincidence relationships of the 572-keV transition itself. First, it is noted that the fit of the spectrum of Fig. 2(b) requires inclusion of the simulated response function for the 695-keV peak, which confirms the coincidence relationship between these two transitions, as discussed above. Second, it is noted that the number of peaks required to reproduce the multiplet of transitions above 1.5 MeV remains the same; however, the amplitude factors of the peaks in the multiplet provide further insight into which transitions lie in coincidence with the peak at 572 keV. Indeed, one would expect the amplitude factors of the simulated response functions of the 1539-, 1854-, 2091-, and 2452-keV transitions to increase relative to the values in Fig. 2(a), because the wider energy gate applied in Fig. 2(b) contains a larger number of $\gamma\gamma$ coincidence events owing to the inclusion of the Compton component of the 695-keV transition. In fact, the increase in the number of counts of the 695-keV transition (including counts in the full-energy photopeak and the Compton-scattered events) within the energy gate of Fig. 2(b) relative to Fig. 2(a) is ~ 1.2 and, therefore, one may naively expect an increase in the amplitude factors of the coincident transitions of at least a similar magnitude. Indeed, the increase of the amplitude factor for the fit of the 572-keV peak is 1.3(1), which is consistent with the naive expectation for this transition. Similarly, the increases of the amplitude factors for the 2091- and 2452-keV γ rays are 1.4(1) and 1.3(3), respectively, which are consistent with the value for the 572-keV line, suggesting that no coincidence relationships exist between either of these two γ rays and the 572-keV transition. In the case of the peaks at 1539 and 1854 keV, however, the increases of the amplitude factors are significantly larger—2.7(4) and 2.2(4), respectively highlighting the coincidence relationships between each of these two transitions and the the one at 572 keV.

Figure 2(c) displays the result of a γ -ray coincidence gate placed over the entire multiplet. In this case, and similarly for Figs. 2(d) and 2(e), which are discussed below, the coincidence gate used for the background subtraction procedure was applied at energies higher than the 2452-keV γ ray, which is the highest-energy peak in the multiplet. Although the result of Fig. 2(c) alone cannot be used to distinguish which of the five transitions in the multiplet form $\gamma\gamma$ coincidences with the peaks at 572 and 695 keV, the result does, however, indicate that no transition within the multiplet forms $\gamma\gamma$ coincidence relationships with any of the other members and, therefore, the five transitions should be placed in parallel decay paths in the level scheme. Figs. 2(d) and 2(e) present background-subtracted $\gamma\gamma$ coincidence spectra for respective energy gates set on the 2452-keV peak, and a wider gate that encompasses both the 2091- and 2452-keV lines. The result of the narrow γ -ray gate—the spectrum displayed in Fig. 2(d)—indicates a coincidence relationship between the 695- and 2452-keV transitions, confirming one of the conclusions discussed above from Fig. 2(a). The result of the wider γ -ray gate—that of Fig. 2(e) indicates $\gamma\gamma$ coincidences between the 695- and 2091-keV transitions, which is also in agreement with the result of Fig. 2(a). It is important to realize that while an increase in the number of events in the 695-keV peak by a factor of at least ~ 1.6 is naively expected, owing to real coincidences with the Compton component of the 2452-keV transition that falls within the wider energy gate, the actual increase in the number of events is notably larger than that value (~ 5), which highlights the additional coincidence relationship between the 695- and

2091-keV transitions. In fact, this number is consistent with the ratio (R) of the number of events of the 2452and 2091-keV fitted response functions that lie within the respective wide and narrow γ -ray coincidence gates of Figs. 2(e) and 2(d), which is $R \sim 5.0$ (it is noted that a minor contribution from the 1854-keV peak within the wider energy gate was neglected, which changes R by only ~ 0.1). Furthermore, Figs. 2(d) and 2(e) provide no evidence for $\gamma\gamma$ coincidences between either the 2091- or the 2452-keV γ rays and the 572-keV transition, which also confirms the conclusions drawn from the spectra of Figs. 2(a) and 2(b). It is noted that statistics were insufficient to confirm the proposed $\gamma\gamma$ coincidence relation-ships using the ${}^{9}\text{Be}({}^{55}\text{Sc},{}^{55}\text{Sc}+\gamma)X$ inelastic-scattering data.

IV. DISCUSSION

The level scheme constructed from the $\gamma\gamma$ coincidence measurements discussed above, the γ -ray relative intensities listed in Table I, and γ -ray energy sum rules is displayed in Fig. 3(a). The 695-keV transition is placed in the level scheme feeding the ground state because it carries the largest relative intensity and, as discussed above, forms $\gamma\gamma$ coincidence relationships with each of the 572-, 1539-, 1854-, 2091-, and 2452-keV γ rays. Owing to the fact that the 2091- and 2452-keV transitions do not exhibit $\gamma\gamma$ coincidence relationships with the peak at 572 keV, they are placed in the level scheme in parallel to that transition, feeding the 695-keV level. Since it was deduced that the 1539- and 1854-keV γ rays exhibit $\gamma\gamma$ coincidence relationships with the 572-keV line, they are both placed in the level scheme feeding the state at 1267 keV. It is noted that the energy sum of the 572(4)- and 1854(27)-keV γ rays is consistent, within uncertainties, with the energy of the 2452(26)-keV peak and, therefore, the 1854- and 2452-keV transitions are placed depopulating a common energy level at 3135 keV. It is also important to realize that, although the energy sum of the 572(4)- and 1539(10)-keV transitions is consistent with the energy of the 2091(19)-keV line, the 1539- and 2091keV transitions are *not* placed in the level scheme depopulating a common state. This is owing to the fact that while the 1539-keV line is observed in both the ${}^{9}\text{Be}({}^{56}\text{Ti}, {}^{55}\text{Sc}+\gamma)X$ and ${}^{9}\text{Be}({}^{55}\text{Sc}, {}^{55}\text{Sc}+\gamma)X$ reactions of Figs. 1(a) and 1(c), respectively, the 2091-keV transition is only present in the one-proton removal reaction, indicating that these two γ rays must depopulate two distinct energy levels; indeed, it is perhaps not surprising that these excited states are separated by only ~ 20 keV considering the density of predicted levels around 2.8 MeV displayed in Figs. 3(b) and 3(c) (the details of these calculations are discussed below). It was established that the 1730-keV transition does not form $\gamma\gamma$ coincidences with any of the other measured γ rays and, therefore, it is placed in the level scheme feeding the ground state directly. Owing to insufficient statistics in

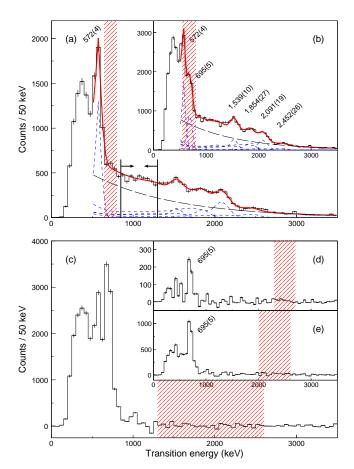


FIG. 2: (Color online) Background-subtracted $\gamma\gamma$ coincidence relationships for transitions measured in the ⁹Be(⁵⁶Ti,⁵⁵Sc+ γ)X reaction. The (black) long- and (blue) short-dashed lines in panels (a) and (b) are exponential fits to background regions and GEANT4 [66] simulated γ -ray response functions, respectively, and the (red) solid lines are the total fits. The shaded regions represent the widths of the γ -ray energy gates applied in each panel, and the region selected for the background subtraction process in panel (a) is indicated by the horizontal arrows as an example. Peaks are labeled by their energies in keV, where given (note that the adopted, weighted-mean energies are displayed here, where relevant). See text for further details.

the ${}^{9}\text{Be}({}^{55}\text{Sc},{}^{55}\text{Sc}+\gamma)X$ reaction, the 3241-keV transition could not be placed in the level scheme. It should also be realized that the present experiment was not sensitive to low-energy γ rays ($E_{\gamma} \lesssim 0.5$ MeV) owing to DALI2 detector threshold settings; for example, γ -ray transitions between the 3135-keV level and the states at 2786 or 2806 keV ($\Delta E \lesssim 350$ keV) cannot be ruled out.

We now calculate the spectrum of 55 Sc using the VS-IM-SRG approach, beginning from the 1.8/2.0 (EM) NN+3N chiral Hamiltonian developed in Refs. [67, 68]. While fit to reproduce only two-, three-, and four-body data, this interaction predicts saturation properties in infinite nuclear matter and has been shown to reproduce ground-state energies throughout the light and medium-

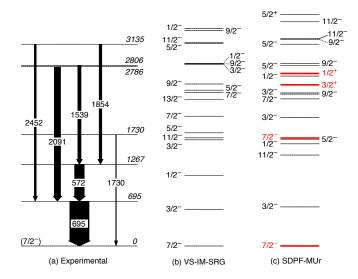


FIG. 3: (Color online) (a) Level scheme for ${}^{55}Sc$ deduced in the present work. The widths of the γ -ray lines are proportional to relative intensities measured in the ${}^{9}\text{Be}({}^{56}\text{Ti}, {}^{55}\text{Sc}+\gamma)X$ reaction. The columns labeled (b) VS-IM-SRG and (c) SDPF-MUr are predictions of ⁵⁵Sc spectra using the *ab initio* many-body method and large-scale shellmodel calculations, respectively (see text for details). Note that a maximum of three states are displayed for each spinparity in columns (b) and (c) in order to avoid clutter in the figure; in column (c), the four states with sizable cross sections as predicted by nuclear reaction theory for the oneproton removal reaction in Table II (the $7/2^{-}$ ground state and the $7/2^-$, $3/2^+$, and $1/2^+$ excited states predicted at 1.7, 2.5, and 2.7 MeV, respectively), which is discussed in the text below, are highlighted by thick red lines and red text. Spinparity and energy labels on the levels are given by regular and italic fonts, respectively.

mass region [69]. With all calculation details given in Ref. [69], we use the Magnus formulation of the IM-SRG [70] to sequentially decouple the 40 Ca core as well as a pf-shell valence-space Hamiltonian in which 3NFs among the 15 valence nucleons are captured via ensemble normal ordering [50]. Finally, we diagonalize with the NuShellX shell-model code [71] to obtain negative-parity states in 55 Sc.

The resulting theoretical energy levels of ⁵⁵Sc using the VS-IM-SRG and the SDPF-MUr shell-model effective interaction (a modified version of SDPF-MU [72] that includes the changes described in Ref. [24]), which predicts positive-parity states from proton *sd-pf* crossshell excitations, are displayed in Figs. 3(b) and 3(c), respectively. It is noted that the tentative spin-parity assignment (J^{π}) for the ground state, $7/2^{-}$ [53], is reproduced successfully by both sets of calculations. Moreover, both theories predict that the $3/2_1^{-}$ level is the first excited state, and the energies of the predicted states are in good agreement ($\lesssim 150 \text{ keV}$) with the experimental level at 695(5) keV. It is, therefore, probable that the 695-keV level is the first $J^{\pi} = 3/2^{-}$ state. At higher energies, discrepancies between the two theories arise; for example, VS-IM-SRG predicts the second excited state to be the $1/2_1^-$ level at ~1.1 MeV, while the SDPF-MUr Hamiltonian predicts the $1/2_1^-$ state ~0.5 MeV higher, and instead the $11/2_1^-$ level is placed above the $3/2_1^$ state by the effective shell-model interaction. However, it should be realized that the energy difference between the $1/2_1^-$ and $11/2_1^-$ states predicted by the SDPF-MUr Hamiltonian is not significant (< 200 keV). A spin-parity assignment of $J^{\pi} = 1/2^{-}$ for the level at 1267 keV is likely, because no direct decay to the $7/2^-$ ground state was measured; although an assignment of $J^{\pi} = 5/2^{-1}$ for this state cannot be completely ruled out, transition probabilities predicted by SDPF-MUr indicate that the $5/2_1^- \rightarrow 7/2_1^-$ and $5/2_1^- \rightarrow 3/2_1^-$ transition rates are comparable and, therefore, an assignment of $J^{\pi} = 5/2^{-1}_{1}$ is not consistent with the experimental level scheme. It is, therefore, suggested that the 1267-keV state is the experimental counterpart of the $1/2_1^-$ level, and it is noted that the energy of this state is reproduced in a satisfactory manner (< 200 keV) by VS-IM-SRG. The level at 1730 keV is a candidate for the $7/2_2^-$ state. According to the SDPF-MUr effective interaction, the decay of the $7/2_2^-$ level is dominated by the transition to the $7/2_1^$ ground state (branching ratio $\sim 98\%$), which is consistent with the experimental observations. Although an assignment of $J^{\pi} = 11/2^{-}_{1}$ for the 1730-keV level cannot be completely ruled out, theoretical proton-removal calculations (discussed below) indicate sizable feeding of the $7/2_2^-$ level in the ${}^9\text{Be}({}^{56}\text{Ti}, {}^{55}\text{Sc})X$ reaction (see Table II). Thus, owing to the fact that the 1730-keV level is not populated indirectly from higher-lying states via γ -ray decay (at least within the sensitivity of the present experiment), the most probable spin-parity assignment for the 1730-keV state is $7/2_2^-$.

Population of positive-parity states inthe ${}^{9}\text{Be}({}^{56}\text{Ti}, {}^{55}\text{Sc}+\gamma)X$ reaction from sd-pf cross-shell excitations was investigated with theoretical protonremoval reaction calculations using the eikonal model approach [73]. The single-particle cross sections for removal from each available orbital follow the systematic approach detailed in Section III of Ref. [74]. The geometries of the complex distorting potentials and the real potentials that bind the removed protons are deduced from the neutron and proton densities of ${}^{55}Sc$ and the root-mean-squared (rms) radii of the active valence and core proton orbitals, respectively, both given by spherical Hartree-Fock (HF) calculations [75]. A Gaussian ⁹Be target density with rms radius of 2.36 fm and a zero-range effective two-nucleon (NN) interaction were also assumed in constructing the ⁵⁵Sc-target and proton-target interactions. The Woods-Saxon proton binding potentials in this case have fixed diffuseness (0.7)fm) and spin-orbit strength (6 MeV). The deduced radius parameters, r_0 , were 1.294, 1.328, 1.221, and 1.252 fm for the $0f_{7/2}$, $0f_{5/2}$, $1p_{3/2}$, and $1p_{1/2}$ valence orbitals and 1.315, 1.326, and 1.318 fm for the $0d_{5/2}$, $0d_{3/2}$, and $1s_{1/2}$ sd-shell core orbitals, respectively. The depth of each potential was adjusted to reproduce the physical

TABLE II: Theoretical spectroscopic factors (C^2S) and cross sections (σ_{theory}) for the ⁹Be $({}^{56}\text{Ti}, {}^{55}\text{Sc})X$ one-proton removal reaction at 200 MeV/u for final states in ${}^{55}\text{Sc}$ with energies (E_{theory}) predicted by the SDPF-MUr effective interaction. Only the states with $C^2S > 0.010$ are listed here.

$E_{\rm theory} \ ({\rm MeV})$	J^{π}	C^2S	$\sigma_{\rm theory} \ ({\rm mb})$
0.000	$7/2_{1}^{-}$	1.390	10.60
0.607	$3/2_1^-$	0.070	0.55
1.676	$7/2_{2}^{-}$	0.438	3.20
2.285	$7/2_{3}^{-}$	0.028	0.20
2.503	$3/2_1^+$	2.524	13.92
2.679	$1/2_{1}^{+}$	1.160	8.03
3.594	$5/2_1^+$	0.207	1.25
3.721	$5/2^+_2$	0.049	0.29
3.937	$3/2^+_2$	0.290	1.54
4.213	$1/2^+_2$	0.305	2.02
4.238	$3/2_3^+$	0.275	1.46

separation energy for the removal reaction to the final state of interest. The ground-state to ground-state proton separation energy was 16.52 MeV [76], and the beam energy at mid-target in the calculations was 200 MeV/u. The theoretical single-particle cross sections, multiplied by the spectroscopic factors from the nuclear structure calculations (SDPF-MUr effective interaction), predict the partial cross sections to each final state; the theoretical spectroscopic factors and partial cross sections are provided in Table II for reference.

As indicated in Fig. 3(c), the SDPF-MUr Hamiltonian predicts several positive-parity states at $E \ge 2.5$ MeV: the respective $1/2_1^+$, $3/2_1^+$, and $5/2_1^+$ states at 2.7, 2.5, and 3.6 MeV. In the case of the ${}^{9}\text{Be}({}^{54}\text{Ti}, {}^{53}\text{Sc}+\gamma)X$ oneproton removal reaction of Ref. [54], it was estimated that $\gtrsim 60\%$ of the reaction cross section populates excited states and, moreover, it was argued that a sizable fraction of the spectroscopic strength to ${}^{53}Sc$ excited states can be attributed to proton-hole (sd-pf cross-shell) excitations. In a similar manner, the proton-removal reaction theory for ⁵⁵Sc in the present work suggests sizable crosssections for population of the $1/2_1^+$ and $3/2_1^+$ states from sd-shell proton-hole excitations; the calculations indicate that the exclusive cross-sections for both states (8.0 and 13.9 mb, respectively) are comparable to the value for the population of the $7/2^-$ ground state (10.6 mb), while direct population of individual negative-parity states from the one-proton removal reaction are relatively low (≤ 0.2 mb) with the exception of the $3/2^{-}_{1}$ (0.5 mb) and $7/2^{-}_{2}$ (3.2 mb) states, the latter of which was discussed above and suggested to correspond to the 1730-keV state. More specifically, the suggested spin-parity assignments for the 2786- and 3135-keV states are $1/2_1^+$ and $3/2_1^+$, respectively. It is noted that the SDPF-MUr calculated B(E1)matrix element for the transition from the $1/2_1^+$ state to the $3/2_1^-$ state ($\sim 10^{-4} e^2 \text{fm}^2$) dominates over the predicted value to the $1/2_1^-$ state ($\sim 10^{-6} e^2 \text{fm}^2$), which is consistent with the experimental decay pattern of the 2786-keV level. It is also worthwhile noting that the predicted $1/2_1^+$ state reproduces the energy of the level at 2786 keV rather well ($\Delta E \sim 100 \text{ keV}$). The E1 matrix elements describing the decays to the $1/2_1^-$ and $3/2_1^$ states from the predicted $3/2_1^+$ level are rather small, but comparable to one another ($\sim 10^{-6} e^2 \text{fm}^2$), and because the reaction theory indicates significant population of the $3/2_1^+$ state in the one-proton removal reaction, the 3135keV level is suggested to be the experimental counterpart of this state, despite the relatively large discrepancy between the predicted and experimental excitation energies ($\sim 0.6 \text{ MeV}$).

The level at 2806 keV was also populated in the ${}^{9}\mathrm{Be}({}^{55}\mathrm{Sc},{}^{55}\mathrm{Sc}{+}\gamma)X$ inelastic-scattering reaction, and it is suggested to be a negative-parity state, although its spin value is uncertain; the fact that it is observed to populate only the suggested $1/2_1^-$ level at 1267 keV indicates that the spin of the 2806-keV state is likely limited to $J \leq 5/2$. In the case of the one-proton removal reaction, it is probable that this state is fed indirectly from the γ ray decay of the 3135-keV level based on the predictions of the reaction theory calculations, which do not indicate significant feeding of any negative-parity excited states except for the $7/2_2^-$ level; however, as discussed above, measurements of γ -ray peaks at relatively low energies $(\lesssim 0.5 \text{ MeV})$ is ambiguous in the present work owing to detector threshold settings. Thus, the $3135 \rightarrow 2806$ keV transition ($\sim 330 \text{ keV}$) is suggested here, but requires confirmation from future measurements.

In Refs. [52, 53] the structure of ${}^{53}Sc$ was discussed in the context of the extreme single-particle model by considering the coupling of the valence $\pi f_{7/2}$ proton to excited states of 52 Ca. It was reported that the $3/2_1^$ state, which lies at 2.11 MeV in 53 Sc [52–54], as well as the tentative $9/2^-$ and $11/2^-$ levels at 2.28 and 2.62 MeV [51], respectively, are part of the quintet of states that result from the $\pi f_{7/2} \otimes^{52} \operatorname{Ca}(2^+_1)$ configuration; the fact that the energies of the states are comparable to that of the first 2^+ state of 52 Ca (2.56 MeV [13, 14]) indicates the success of the extreme single-particle model in this particular case and, in turn, highlights the robust nature of the N = 32 subshell closure in Ca and Sc isotopes. Indeed, the $3/2^-_1$ level is expected to be the lowest-lying state of the quintet of states, and is sensitive to the magnitude of the neutron shell gap at the Fermi surface. In the case of ${}^{55}Sc$, the robustness of the N = 34 subshell gap can be assessed in a similar manner by comparing the energy of the $3/2_1^-$ level to the energy of the first 2^+ state of 54 Ca [21]. The level at 695(5) keV in 55 Sc, which is the lowest-lying excited state identified in the present study, is suggested to be the $3/2^{-}_{1}$ level and lies at an energy that is notably lower than $E(2^+_1)$ of the Ca core— 2.04(2) MeV—in contrast to the situation at N = 32. This result, therefore, suggests a breakdown of the extreme single-particle model in this case owing to a rapid weakening of the N = 34 subshell closure as protons are

added to the $\pi f_{7/2}$ orbital, which confirms the suggestion made in Ref. [53]. The nature of the first $3/2^{-}$ level was investigated using the SDPF-MUr Hamiltonian: this shell-model effective interaction indicates that the $3/2_1^$ state is dominated by the $\pi(f_{7/2}^1) - \nu(p_{3/2}^4 p_{1/2}^1 f_{5/2}^1)$ configuration, corresponding to the $\nu(p_{1/2} \to f_{5/2})$ neutron excitation, which contributes 71% to the wave function. The $\pi(p_{3/2}^1) - \nu(p_{3/2}^4 p_{1/2}^2)$ configuration, which is the result of the $\pi(f_{7/2} \to p_{3/2})$ proton excitation, contributes only 12% to the wave function, while other configurations are less significant and have probabilities < 5%each. It is also noted that the first 2^+ state of ${}^{54}Ca$ is dominated by the same neutron excitation as that predicted for the $3/2_1^-$ state of ${}^{55}Sc$ —the $\nu(p_{1/2} \rightarrow f_{5/2})$ excitation—which contributes 93% to the wave function of the 2^+_1 excited state in the calcium isotone. Similarly, the single-particle occupancies extracted from the VS-IM-SRG calculations suggest that the first $3/2^{-}$ state of ⁵⁵Sc is predominantly based on the $\nu(p_{1/2} \rightarrow f_{5/2})$ neutron excitation. In the case of the Ti isotopes, it was reported that no significant N = 34 subshell gap is present [17, 22] owing to the increased strength of the attractive nucleon-nucleon interaction between the $\pi f_{7/2}$ and $\nu f_{5/2}$ orbitals [26] at Z = 22. According to the SDPF-MUr effective interaction, the magnitude of the $\nu p_{1/2} - \nu f_{5/2}$ single-particle energy gap in Ti isotopes is ~ 1.8 MeV (calculated for 56 Ti), where the gap is defined as the energy required to promote a nucleon from the highest occupied orbital, $\nu p_{1/2}$, to the lowest unoccupied orbital, $\nu f_{5/2}$, evaluated with the monopole interaction. Development of a weak N = 34 subshell closure becomes apparent in the Sc isotopes, where the magnitude of the shell gap is calculated to be ~ 2.2 MeV for ⁵⁵Sc, while a larger N = 34 subshell closure is present in the Ca isotopes (~ 2.6 MeV for ${}^{54}Ca$) owing to the removal of the final proton from the $\pi f_{7/2}$ orbital. However, it is stressed that nuclear shell gaps—such as the $\nu p_{1/2} - \nu f_{5/2}$ single-particle energy gap discussed here—are not experimental observables [77], and their magnitudes are dependent on the adopted shell-model interaction and the valence space in which the theoretical framework is applied. Further input on the development of the N = 34subshell gap around Z = 20 should build on the result of the present work by, for example, extracting neutron separation energies from mass measurements of Ca and Sc isotopes beyond N = 34.

The low-lying structure of ${\rm ^{55}Sc}$ has been investigated using the ${\rm ^9Be}({\rm ^{56}Ti},{\rm ^{55}Sc}+\gamma)X$ one-proton removal and ${}^{9}\text{Be}({}^{55}\text{Sc}, {}^{55}\text{Sc}+\gamma)X$ inelastic-scattering reactions at $\sim 200 \text{ MeV/u}$ at the RIKEN Radioactive Isotope Beam Factory. The level scheme, which was constructed using measurements of $\gamma\gamma$ coincidence relationships and γ -ray relative intensities, was compared to theoretical calculations using the *ab initio* many-body method with the valence-space formulation of the in-medium similarity renormalization group (VS-IM-SRG) [47–50], largescale shell-model calculations with a modified SDPF-MU effective interaction (SDPF-MUr) [24, 72], and protonremoval reaction theory with the eikonal model approach [73]. The reaction theory calculations indicate sizable populations of the $1/2_1^+$ and $3/2_1^+$ states in the oneproton removal reaction, and are suggested to correspond to the experimental levels at 2786 and 3135 keV, respectively. The VS-IM-SRG and SDPF-MUr calculations both predict a low-lying $3/2_1^-$ state, which is suggested to be the counterpart of the experimental level at 695(5)keV. This state lies significantly lower in energy than the first 2^+ state of 54 Ca (2.04 MeV [21]), and suggests a rapid weakening of the N = 34 subshell gap as protons are added to the $\pi f_{7/2}$ orbital.

Acknowledgments

We thank the RIKEN Nishina Center accelerator staff and BigRIPS team for their contributions to the experiment. This work is part of the CNS-RIKEN joint research project on large-scale nuclear-structure calculations. J.A.T. acknowledges the support of the Science and Technology Facilities Council (UK) grant ST/L005743, and J.D.H. acknowledges support from the National Research Council of Canada and NSERC. We thank K. Hebeler, J. Simonis, and A. Schwenk for providing the 3N matrix elements used in this work and for valuable discussions. Computations were performed with an allocation of computing resources at the Jülich Supercomputing Center (JURECA).

- A. Gade and T. Glasmacher, Prog. Part. Nucl. Phys. 60, 161 (2008).
- [2] O. Sorlin and M.-G. Porquet, Prog. Part. Nucl. Phys. 61, 602 (2008).
- [3] M. Goeppert Mayer, Phys. Rev. 75, 1969 (1949).
- [4] O. Haxel, J. H. D. Jensen, and H. E. Suess, Phys. Rev. 75, 1766 (1949).
- [5] A. Ozawa, T. Kobayashi, T. Suzuki, K. Yoshida, and I. Tanihata, Phys. Rev. Lett. 84, 5493 (2000).
- [6] C. R. Hoffman *et al.*, Phys. Rev. Lett. **100**, 152502 (2008).
- [7] C. R. Hoffman *et al.*, Phys. Lett. B **672**, 17 (2009).
- [8] R. Kanungo et al., Phys. Rev. Lett. 102, 152501 (2009).
- [9] D. Guillemaud-Mueller, C. Detraz, M. Langevin, F. Naulin, M. de Saint-Simon, C. Thibault, F. Touchard, and M. Epherre, Nucl. Phys. A 426, 37 (1984).
- [10] T. Motobayashi et al., Phys. Lett. B 346, 9 (1995).
- [11] B. Bastin et al., Phys. Rev. Lett. 99, 022503 (2007).

- [12] S. Takeuchi et al., Phys. Rev. Lett. 109, 182501 (2012).
- [13] A. Huck, G. Klotz, A. Knipper, C. Miehé, C. Richard-Serre, G. Walter, A. Poves, H. L. Ravn, and G. Marguier, Phys. Rev. C 31, 2226 (1985).
- [14] A. Gade *et al.*, Phys. Rev. C **74**, 021302(R) (2006).
- [15] F. Wienholtz et al., Nature (London) 498, 346 (2013).
- [16] R. V. F. Janssens et al., Phys. Lett. B 546, 55 (2002).
- [17] D.-C. Dinca et al., Phys. Rev. C 71, 041302(R) (2005).
- [18] J. I. Prisciandaro *et al.*, Phys. Lett. B **510**, 17 (2001).
- [19] A. Bürger *et al.*, Phys. Lett. B **622**, 29 (2005).
- [20] S. Zhu *et al.*, Phys. Rev. C **74**, 064315 (2006).
- [21] D. Steppenbeck *et al.*, Nature (London) **502**, 207 (2013).
- [22] S. N. Liddick *et al.*, Phys. Rev. Lett. **92**, 072502 (2004).
- [23] M. Rosenbusch *et al.*, Phys. Rev. Lett. **114**, 202501 (2015).
- [24] D. Steppenbeck *et al.*, Phys. Rev. Lett. **114**, 252501 (2015).
- [25] R. F. Garcia Ruiz et al., Nature Physics 12, 594 (2016).
- [26] T. Otsuka, T. Suzuki, R. Fujimoto, H. Grawe, and Y. Akaishi, Phys. Rev. Lett. 95, 232502 (2005).
- [27] T. Otsuka, Phys. Scr. **T152**, 014007 (2013).
- [28] K. Hebeler, J. D. Holt, J. Menéndez, and A. Schwenk, Annu. Rev. Nucl. Part. Sci. 65, 457 (2015).
- [29] A. T. Gallant et al., Phys. Rev. Lett. 109, 032506 (2012).
- [30] H. Hergert, S. K. Bogner, T. D. Morris, S. Binder, A. Calci, J. Langhammer, and R. Roth, Phys. Rev. C 90, 041302(R) (2014).
- [31] V. Somà, A. Cipollone, C. Barbieri, P. Navrátil, and T. Duguet, Phys. Rev. C 89, 061301(R) (2014).
- [32] A. Ekström, G. R. Jansen, K. A. Wendt, G. Hagen, T. Papenbrock, B. D. Carlsson, C. Forssén, M. Hjorth-Jensen, P. Navrátil, and W. Nazarewicz, Phys. Rev. C 91, 051301(R) (2015).
- [33] V. Lapoux, V. Somà, C. Barbieri, H. Hergert, J. D. Holt, and S. R. Stroberg, Phys. Rev. Lett. **117**, 052501 (2016).
- [34] J. D. Holt, T. Otsuka, A. Schwenk, and T. Suzuki, J. Phys. G: Nucl. Part. Phys. **39**, 085111 (2012).
- [35] G. Hagen, M. Hjorth-Jensen, G. R. Jansen, R. Machleidt, and T. Papenbrock, Phys. Rev. Lett. 109, 032502 (2012).
- [36] T. Otsuka and T. Suzuki, Few-Body Syst. 54, 891 (2013).
- [37] J. D. Holt, J. Menéndez, and A. Schwenk, J. Phys. G: Nucl. Part. Phys. 40, 075105 (2013).
- [38] J. D. Holt, J. Menéndez, J. Simonis, and A. Schwenk, Phys. Rev. C 90, 024312 (2014).
- [39] G. R. Jansen, J. Engel, G. Hagen, P. Navratil, and A. Signoracci, Phys. Rev. Lett. **113**, 142502 (2014).
- [40] R. F. Garcia Ruiz *et al.*, Phys. Rev. C **91**, 041304(R) (2015).
- [41] T. Otsuka, T. Suzuki, J. D. Holt, A. Schwenk, and Y. Akaishi, Phys. Rev. Lett. 105, 032501 (2010).
- [42] G. Hagen *et al.*, Nature Physics **12**, 186 (2016).
- [43] H. L. Crawford *et al.*, Phys. Rev. C **95**, 064317 (2017).
- [44] G. Hagen, G. R. Jansen, and T. Papenbrock, Phys. Rev. Lett. 117, 172501 (2016).
- [45] S. K. Bogner, H. Hergert, J. D. Holt, A. Schwenk, S. Binder, A. Calci, J. Langhammer, and R. Roth, Phys. Rev. Lett. 113, 142501 (2014).
- [46] E. Dikmen, A. F. Lisetskiy, B. R. Barrett, P. Maris,

A. M. Shirokov, and J. P. Vary, Phys. Rev. C **91**, 064301 (2015).

- [47] K. Tsukiyama, S. K. Bogner, and A. Schwenk, Phys. Rev. C 85, 061304(R) (2012).
- [48] S. R. Stroberg, H. Hergert, J. D. Holt, S. K. Bogner, and A. Schwenk, Phys. Rev. C 93, 051301(R) (2016).
- [49] H. Hergert, S. K. Bogner, T. D. Morris, A. Schwenk, and K. Tsukiyama, Phys. Rep. **621**, 165 (2016).
- [50] S. R. Stroberg, A. Calci, H. Hergert, J. D. Holt, S. K. Bogner, R. Roth, and A. Schwenk, Phys. Rev. Lett. 118, 032502 (2017).
- [51] S. Bhattacharyya et al., Phys. Rev. C 79, 014313 (2009).
- [52] H. L. Crawford et al., Acta Phys. Pol. B 40, 481 (2009).
- [53] H. L. Crawford *et al.*, Phys. Rev. C 82, 014311 (2010).
- [54] S. McDaniel *et al.*, Phys. Rev. C **81**, 024301 (2010).
- [55] P. F. Mantica et al., Phys. Rev. C 77, 014313 (2008).
- [56] R. Grzywacz *et al.*, Phys. Rev. Lett. **81**, 766 (1998).
- [57] S. N. Liddick *et al.*, Phys. Rev. C **70**, 064303 (2004).
- [58] D. Kameda *et al.*, Phys. Rev. C **86**, 054319 (2012).
- [59] S. Schwertel *et al.*, Eur. Phys. J. A **48**, 191 (2012).
- [60] O. Sorlin *et al.*, Nucl. Phys. A **632**, 205 (1998).
- [61] D. Steppenbeck et al., JPS Conf. Proc. 6, 020019 (2015).
- [62] D. Steppenbeck *et al.*, Proc. Sci., PoS(INPC2016)030 (2017).
- [63] T. Kubo *et al.*, Prog. Theor. Exp. Phys. **2012**, 03C003 (2012).
- [64] S. Takeuchi, T. Motobayashi, Y. Togano, M. Matsushita, N. Aoi, K. Demichi, H. Hasegawa, and H. Murakami, Nucl. Instrum. Methods Phys. Res., Sect. A **763**, 596 (2014).
- [65] D. Steppenbeck *et al.*, J. Phys.: Conf. Series **445**, 012012 (2013).
- [66] S. Agostinelli *et al.*, Nucl. Instrum. Methods Phys. Res., Sect. A **506**, 250 (2003).
- [67] K. Hebeler, S. K. Bogner, R. J. Furnstahl, A. Nogga, and A. Schwenk, Phys. Rev. C 83, 031301(R) (2011).
- [68] J. Simonis, K. Hebeler, J. D. Holt, J. Menéndez, and A. Schwenk, Phys. Rev. C 93, 011302(R) (2016).
- [69] J. Simonis, S. R. Stroberg, K. Hebeler, J. D. Holt, and A. Schwenk, Phys. Rev. C 96, 014303 (2017).
- [70] T. D. Morris, N. M. Parzuchowski, and S. K. Bogner, Phys. Rev. C 92, 034331 (2015).
- [71] B. A. Brown and W. D. M. Rae, Nucl. Data Sheets 120, 115 (2014).
- [72] Y. Utsuno, T. Otsuka, B. A. Brown, M. Honma, T. Mizusaki, and N. Shimizu, Phys. Rev. C 86, 051301(R) (2012).
- [73] P. G. Hansen and J. A. Tostevin, Annu. Rev. Nucl. Part. Sci. 53, 219 (2003).
- [74] A. Gade *et al.*, Phys. Rev. C 77, 044306 (2008).
- [75] B. A. Brown, Phys. Rev. C 58, 220 (1998).
- [76] M. Wang, G. Audi, A. H. Wapstra, F. G. Kondev, M. MacCormick, X. Xu, and B. Pfeiffer, Chin. Phys. C 36, 1603 (2012).
- [77] T. Duguet, H. Hergert, J. D. Holt, and V. Somà, Phys. Rev. C 92, 034313 (2015).