# Investigation of confinement-deconfinement transition via probability distributions

Kouji Kashiwa<sup>1,\*</sup> and Akira Ohnishi<sup>1,†</sup>

<sup>1</sup>Yukawa Institute for Theoretical Physics, Kyoto University, Kyoto 606-8502, Japan

We investigate the confinement-deconfinement transition at finite temperature in terms of the probability distribution of Polyakov-loop complex-phase via the Jensen-Shannon divergence. The Jensen-Shannon divergence quantifies the difference of two probability distributions, namely the target and reference probability distributions. We adopt the complex-phase distributions of the spatially averaged Polyakov loop at  $\mu/T = 0$  and  $\mu/T = i\pi/3$  as the target and reference distributions, respectively. It is shown that the Jensen-Shannon divergence has the inflection point when the target system approaches the Roberge-Weiss endpoint temperature even in the finite-volume system. This means that we can detect the confinement-deconfinement transition from the structural change of probability distributions when we suitably set the reference probability distribution. It is also shown that we can pick up the information of the confinement-deconfinement transition from the quark number density by using the Fourier decomposition; Fourier coefficients have a long tail at around the transition temperature and show a divergent series in calculating the normalized kurtosis.

PACS numbers: 11.30.Rd, 21.65.Qr, 25.75.Nq

### I. INTRODUCTION

Understanding nonperturbative properties of Quantum Chromodynamics (QCD) at finite temperature (T)and real quark chemical potential  $(\mu_{\rm R})$  is one of the important and interesting subjects in the nuclear and elementary particle physics. There are two important and famous non-perturbative phenomena in QCD; the chiral and confinement-deconfinement transitions. The chiral phase transition is well understood from the spontaneous chiral symmetry breaking, but the confinementdeconfinement transition is rather unclear. In the pure Yang-Mills limit, the Polyakov loop representing the gauge invariant holonomy becomes the exact orderparameter of the confinement-deconfinement transition. In comparison, the Polyakov loop is no longer an order parameter of the confinement-deconfinement transition in the system with dynamical quarks. This may mean that we cannot discuss the confinement-deconfinement transition by using the spontaneous symmetry breaking.

Recently, a new determination of the confinementdeconfinement transition has been proposed by using the imaginary chemical potential ( $\mu_{\rm I}$ ) in the system with dynamical quarks [1]. The main idea is based on an analogy of the topological order discussed in the condensed matter physics [2] and QCD at T = 0 [3] where the groundstate degeneracy is used to clarify the transition associated with the topological order. Actually, the non-trivial free-energy degeneracy at finite  $\theta \equiv \mu_{\rm I}/T$  is used to replicate the ground-state degeneracy in Ref. [1]; the topological order is based on the topological modification of the system and thus we introduce the imaginary chemical potential to modify the system's topological structure. The lattice QCD action has the Roberge-Weiss (RW) Z<sub>3</sub> symmetry,  $U_{\nu}(x) \to e^{-i2k\pi/N_c} U_{\nu}(x)$  and  $\theta \to \theta + 2k\pi/N_c$ with U and k being the link variable and an integer, respectively, and the states before and after the RW transformation can be interpreted as different states when non-trivial degeneracy exists. By using the determination, we can clarify the confinement-deconfinement transition from topological points of view even if thermodynamics indicate the crossover behavior; see appendix V for details. Then, the quantum order-parameter which is so called the quark number holonomy can be constructed by considering the contour-integral of the quark number density along  $\theta = 0 \sim 2\pi$  [4]. Unfortunately, the quark number holonomy in the finite size system becomes exactly zero at any T without the extrapolation to infinite volume limit. Thus, the quark number holonomy is not easy to obtain in the lattice QCD simulation.

In this article, we propose a new order parameter of the confinement-deconfinement transition which has better properties than the quark number holonomy; we employ the Jensen-Shannon divergence [5] of the Polyakovloop complex-phase distribution. The Jensen-Shannon divergence which is based on the Kullback-Leibler divergence [6] is defined by using two probability distributions, namely the reference and target probability distributions, and it quantifies the difference between them. Thus, it has been widely used in the several research field such as the machine learning, statistical dynamics and information theory. For example in physics, the Kullback-Leibler divergence provides the important understanding of the mean-field approximation. In this article, we try to apply it to detect the confined and deconfined phases by devising the reference probability distribution. We demonstrate that the Jensen-Shannon divergence rapidly grows as a function of T at around the transition temperature.

We also discuss the quark number density to detect the confinement-deconfinement transition. Unfortunately, bulk quantities are expected to be insensitive to topologically determined confinement-deconfinement transition

<sup>\*</sup> kouji.kashiwa@yukawa.kyoto-u.ac.jp

<sup>&</sup>lt;sup>†</sup> ohnishi@yukawa.kyoto-u.ac.jp

and thus we employ the Fourier decomposition to pick up non-trivial correlation between the quark and hadronic dynamics. By performing the Fourier decomposition of the quark number density at finite  $\theta$ , we find that the Fourier coefficients have a long tail at large baryon numbers. This long tail leads to a divergent series in the calculation of the kurtosis, the fourth order cumulant of the net baryon number.

This paper is organized as follows. Section. II shows the Jensen-Shannon divergence and our setting to clarify the topological confinement-deconfinement transition. Several discussions are shown in Sec. III and Sec. IV is devoted to summary.

## **II. JENSEN-SHANNON DIVERGENCE**

In this section, we briefly explain the Jensen-Shannon divergence which is proposed in the information theory. We start from the cross entropy which is closely related with the Shannon entropy. The cross entropy is defined as

$$H(p,q) = -\sum_{x} p(x) \ln q(x).$$
(1)

where p and q are the discrete reference and target probability distributions, respectively. In the case with the continuous probability distributions, Eq. (1) is turned into the form

$$H(p,q) = -\int p(x)\ln q(x) \, dx, \qquad (2)$$

The cross entropy can be expressed as

$$H(p,q) = H(p) + D_{\mathrm{KL}}(p||q), \qquad (3)$$

with

$$H(p) \equiv -\int p(x)\ln p(x) \, dx,$$
$$D_{\rm KL}(p||q) \equiv \int p(x)\ln\left[\frac{p(x)}{q(x)}\right] \, dx, \tag{4}$$

where  $D_{\text{KL}}(p||q)$  means the Kullback-Leibler divergence and H(p) is the entropy for p.

Since the probability distributions must be positive, the Kullback-Leibler divergence should be positive for any p and q. In the case with p(x) = q(x), we have  $D_{\mathrm{KL}}(p||p) = 0$  which is the minimal value of the Kullback-Leibler divergence, namely the minimum principle. It should be noted that the exchange of pand q leads to an asymmetric relation,  $D_{\mathrm{KL}}(p||q) \neq D_{\mathrm{KL}}(q||p)$ . In addition, the Kullback-Leibler divergence is not bounded above. Because of these undesirable properties, we use the Jensen-Shannon entropy below.

The Jensen-Shannon divergence is an extended quantity of the Kullback-Leibler divergence which is symmetric against exchange of p and q and also bounded above. The definition of the Jensen-Shannon divergence  $(D_{\rm JS})$  is

$$D_{\rm JS} = \frac{1}{2} \Big[ D_{\rm KL}(p||M) + D_{\rm KL}(q||M) \Big], \tag{5}$$

where M = (p+q)/2. This quantity is symmetric because of the structure of M and exists in the range;

$$0 \le D_{\rm JS} \le \ln 2. \tag{6}$$

 $D_{\rm JS}$  is zero when two distributions are the same, and becomes  $\ln 2$  when two distributions have no overlap. Because of these good properties, we employ the Jensen-Shannon entropy instead of the cross entropy and the Kullback-Leibler divergence in this article.

#### A. Application of Jensen-Shannon divergence

In this study, we set the target and reference probability distributions at  $\mu/T = 0$  and  $\mu/T = i\pi/3$  at the same T, respectively. The actual probability distribution may be prepared by using the histogram of the spatially averaged Polyakov-loop phase ( $\phi$ ) in the lattice QCD simulation;

$$p(\phi) = \frac{n(\phi; \theta = 0)}{n_{\text{conf}}},\tag{7}$$

$$q(\phi) = \lim_{\epsilon \to 0} \frac{n(\phi - \theta; \theta = \frac{\pi}{3})}{n_{\text{conf}}},$$
(8)

where  $n(\phi; \theta)$  means the number of the configurations at  $\phi$  with  $\theta$  and  $n_{\text{conf}}$  are total number of configurations. In Eq. (8), we take into account the phase shift of  $\phi$  by  $-\theta$  because there is the trivial phase shift of the probability distribution and it is not desirable in this study because we just wish to compare the shape difference of the target and reference probability distributions. Intuitively, the structural change of q are induced by the appearance of sufficiently strong quark-gluon dynamics comparing with hadronic dynamics in the thermodynamic system. Thus, it is natural to think that the structural change of q reflects the confinement and deconfinement dynamics of QCD. Actually, this is the indirect support for Ref. [1].

In the actual lattice QCD calculation, we cannot have infinite number of the configurations and thus we may fit the histogram for finite number of configurations to obtain the continuous probability distributions by the analytic function. It should be noted that we must consider bins of  $\phi$  to construct the histogram for the discrete distributions before the fitting and then the fitted histogram depends on the bin size. This procedure is nothing but the coarse graining. Therefore, we should use the same bin size for all calculations. It should be noted that there is another choice to generate the distributions; we can calculate the Polyakov loop on each lattice site and thus we can construct the histogram as a function of  $\phi$  without the spatially averaging. In this case, statistics may be improved because the number of configurations is effectively enhanced.

The extension of the present Jensen-Shannon divergence to the finite density is straightforward; we should introduce the same value of the real chemical potential  $(\mu_{\rm R})$  to the reference and target probability distributions. Therefore, we do not show explicit form of the Jensen-Shannon divergence at finite  $\mu_{\rm R}$  in this article. From the viewpoint of the extension, the Jensen-Shannon divergence is better quantity than the quark number holonomy because we do not need the complex chemical potential in the calculation of the Jensen-Shannon divergence at finite  $\mu_{\rm R}$ .

#### B. Gaussian distribution

To discuss the qualitative behavior of the Jensen-Shannon divergence, we start from the Gaussian distribution which is the ideal situation where probability distributions have one peak and are localized. We can expect different type of the probability distribution in QCD such as the two or more peak structural distribution near the phase transition which are discussed in the next subsection.

The probability distributions are limited in the  $-\pi \leq \phi < \pi$  region in our case, but we may approximate these by the Gaussian distribution when the variance is sufficiently small. The continuous Gaussian distribution is

$$f(x;\sigma^2,x_0) = \frac{1}{\sqrt{2\pi\sigma^2}} \exp\left[-\frac{(x-x_0)^2}{2\sigma^2}\right],$$
 (9)

where  $\sigma^2$  is the variance and  $x_0$  is the expectation value of x. If we set  $p = f(\phi; \sigma_p^2, \phi_p)$  and  $q = f(\phi; \sigma_q^2, \phi_q)$ , the Kullback-Leibler divergence becomes

$$D_{\rm KL}(p||q) = \frac{1}{2} \left[ \ln \left( \frac{\sigma_q^2}{\sigma_p^2} \right) + \frac{\sigma_p^2 + (\phi_p - \phi_q)^2}{\sigma_q^2} - 1 \right].$$
(10)

If we consider corrections for the approximation, Eq. (10) should contain the exponential and error functions. We can clearly see that the variance strongly affects the Kullback-Leibler divergence and equivalently the Jensen-Shannon divergence. If the configurations are well localized and its probability distribution has one peak, the Kullback-Leibler divergence obeys Eq. (10). In the lattice QCD simulation, it may be happen if the artifact of the hybrid Monte-Carlo method provides the localized one-peak probability distributions in the case with the first-order transition.

When we can correctly generate configurations in the case with the first-order transition, the Kullback-Leibler divergence behaves differently from the simple Gaussian distribution case. The phase transition is smeared by the finite size effect, but the remnant of the phase transition survives in the structure of the effective potential and thus the variance and mean value can feel the smeared phase transition. For example, the spreading tendency of configurations in the  $\phi$ -axis at the RW transition can be found in Fig. 1 of Ref. [7]. We demonstrate it in the next subsection.

#### C. Model distribution in QCD

In this section, we estimate the asymptotic behavior of the Jensen-Shannon divergence and calculate it by using a QCD effective model, numerically.

### 1. Estimation

At low T, we can expect that the target and reference probability distributions (p and q) have the onepeak structure with the same peak positions. Then, the Jensen-Shannon divergence can become small when the difference between the variances are small; the Jensen-Shannon entropy is only written in terms of the ratio,  $\sigma_p^2/\sigma_q^2$ . Therefore, we can never have  $\ln 2$  at low T.

At the temperature above the RW endpoint, q has two peaks, since the two states related by the RW transformation,  $\phi \simeq 0$  and  $\phi \simeq -2\pi/3$ , have the same free-energy at  $\theta = \pi/3$ . If we can approximate the two peak structure by summing up two Gaussian distributions  $(f_1 \text{ and } f_2)$ , the peak position of  $f_1$  and  $f_2$  is departed from  $\phi = 0$ and then the mean values joins the calculation. When the system volume increases, the variance of  $f_1$  and  $f_2$ becomes small and thus the second term of Eq. (10) becomes the dominant contribution. Then, the overlap between p and q should be small. In the zero-overlap limit of p and q, the Jensen-Shannon divergence becomes  $\ln 2$ and thus it should be the asymptotic value. Therefore, we can expect the T-dependence of the Jensen-Shannon divergence as  $0 \rightarrow \ln 2$  with increasing T. In the infinite volume limit, the Jensen-Shannon entropy becomes  $\ln 2$ above RW endpoint and this behavior is universal for the second and first order RW endpoints.

#### 2. Demonstration

To demonstrate the situation with the smeared firstorder transition in the finite volume system, we here use the Polyakov-loop quark (PQ) model; this model is corresponding to the Polyakov-loop extended Nambu–Jona-Lasinio (PNJL) model [8] without the chiral symmetry breaking. The PQ model can reproduce the RW periodicity and its transition and thus it is enough to use in this study.

The Lagrangian density of the PQ model is

where the covariant derivative is  $D_{\nu} = \partial_{\nu} - igA_{\nu}\delta_{\nu4}$ ,  $\Phi$ ( $\bar{\Phi}$ ) denotes the Polyakov loop (its conjugate) and  $\mathcal{V}_{gluon}$ expresses the gluonic contribution. With the mean-field approximation, the effective potential is expressed as

$$\mathcal{V} = \mathcal{V}_{\text{quark}} + \mathcal{V}_{\text{gluon}},\tag{12}$$

where  $\mathcal{V}_{quark}$  is the quark contribution. The actual form of  $\mathcal{V}_{quark}$  becomes

$$\mathcal{V}_{\text{quark}} = -2N_{\text{f}} \int \frac{d^3p}{(2\pi)^3} \Big[ T \ln \Big( f^- f^+ \Big) \Big], \qquad (13)$$

where we ignore the  $\Phi$ -independent term and

$$f^{-} = 1 + 3(\Phi + \bar{\Phi}e^{-\beta E_{\mathbf{p}}^{-}})e^{-\beta E_{\mathbf{p}}^{-}} + e^{-3\beta E_{\mathbf{p}}^{-}},$$
  
$$f^{+} = 1 + 3(\bar{\Phi} + \Phi e^{-\beta E_{\mathbf{p}}^{+}})e^{-\beta E_{\mathbf{p}}^{+}} + e^{-3\beta E_{\mathbf{p}}^{+}}, \qquad (14)$$

with  $E_{\mathbf{p}}^{\mp} = E_{\mathbf{p}} \mp \mu = \sqrt{\mathbf{p}^2 + M^2} \mp \mu$ . In this paper, we choose the polynomial Polyakov-loop potential [9] as the gluonic contribution;

$$\mathcal{V}_{\text{gluon}} = T^4 \Big[ -\frac{b_T}{2} \Phi \bar{\Phi} - \frac{b_3}{6} (\Phi^3 + \bar{\Phi}^3) + \frac{b_4}{4} (\Phi \bar{\Phi})^2 \Big], \quad (15)$$

where

$$b_T = a_0 + a_1 \left(\frac{T_0}{T}\right) + a_2 \left(\frac{T_0}{T}\right)^2 + a_3 \left(\frac{T_0}{T}\right)^3, \quad (16)$$

because this form does not have the singularity unlike the logarithmic Polyakov-loop potential and thus it is convenient to prepare the probability distributions. The parameters are set to reproduce the lattice QCD data in the pure Yang-Mills limit as

$$a_0 = 6.75, a_1 = -1.95, a_2 = 2.62, a_3 = -7.44,$$
  
 $b_3 = 0.75, b_4 = 7.5,$  (17)

with  $T_0 = 270$  MeV. This Polyakov-loop potential leads to the second-order RW endpoint.

We construct the target and reference probability distributions by integrating out the absolute value of the Polyakov loop (R) as

prob. dist. = 
$$\frac{\int e^{-\frac{V}{T} \mathcal{V}} dR}{\int e^{-\frac{V}{T} \mathcal{V}} dR \ d\phi},$$
 (18)

where V means the three-dimensional volume,  $\phi$  is the phase of the Polyakov loop. In this paper, we estimate  $\mathcal{V}$  in the thermodynamic limit and take finite V in the calculation of the Jensen-Shannon divergence to mimic the finite size system.

Firstly, we show the probability distributions in the PQ model at  $V = 500 \text{ GeV}^{-3} \sim 3.8 \text{ fm}^3$  in Fig. 1. At low T, the overlap between the probability distributions are large; the Jensen-Shannon divergence should be small. In comparison, the overlap between p and q are small at high T and thus Jensen-Shannon divergence should be

large.

The top panel of Fig. 2 shows the Jensen-Shannon divergence as a function of T in the PQ model. We can clearly see that it approaches to  $\ln 2$  as estimated in Sec. II C 1 around the RW endpoint temperature;  $T_{\rm RW}$ is about 300 MeV in the present model. Also, we can see that the volume dependence strongly appears in the deconfined phase. The bottom panel of Fig. 2 shows the T-derivative of the Jensen-Shannon divergence. We can see that the peak position of  $dD_{\rm JS}/dT$  approaches to  $T_{\rm RW}$  with increasing V. When we determine the pseudo-critical temperature from  $d\Phi/dT$ , the pseudocritical temperature of the confinement-deconfinement transition is about 230 MeV and it is much lower than  $T_{\rm RW}$ . This value is irrelevant to the topological phase transition. Actually, the Polyakov loop only feels the target probability distribution and thus this result seems to be trivial.

If we interpret the present Jensen-Shannon divergence as the information blocking process along  $\theta$  by the thermal system, we can say that the deconfined phase strongly blocks the information propagation than that in the confined phase. In other words, the target probability distribution is not very sensitive to changing of degree of freedoms by the thermal bath.

### III. DISCUSSION

In this section, we investigate the possibility to detect the topologically determined confinement-deconfinement transition from the quark number density because it is more physicist-friendly quantity than the Jensen-Shannon divergence.

Bulk quantities such as the pressure and the quark number density are expected to be insensitive to the topologically determined confinement-deconfinement transition, but we may see the information from these quantities by employing the Fourier decomposition because it can pick up the structural change at finite  $\theta$ . Actually, we here employ the quark number density and the actual behavior of it in the PQ model in the T- $\theta$  plane is shown in Fig. 3.

The quark number density is fitted by using  $\theta$ -odd periodic functions such as

$$F_{\rm fit} = c_1(T)\sin\theta + \sum_k c_{N_{\rm c}k}(T)\sin(N_{\rm c}k\theta), \qquad (19)$$

where c are fitting parameters. Since there is the RW transition at  $\theta = \pi/3$ , we restrict the fitting region as  $0 \leq \theta \leq \pi/3 - 0$ . This fit is nothing but the Fourier decomposition. Since the quark number density is a  $2\pi/N_c$ -periodic function of  $\theta$ ,  $\sin(N_c k\theta)$  terms should be enough in the Fourier series in principle, but the discontinuity at  $\theta = \pi/N_c$  makes the convergence slower. Here, we introduce the one-quark-like contribution which is the first term in Eq. (19) and sufficient

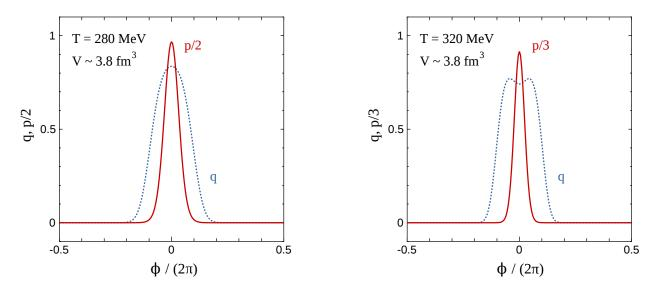


FIG. 1. The left (right) panel shows the probability distributions at T = 280 (320) MeV with  $V \sim 3.8$  fm<sup>3</sup> in the PQ model as a function of  $\phi/(2\pi)$ .

number of hadronic contributions which is the second term of Eq. (19). By introducing the first term with  $c_1 = \text{Im}(n_q)(\theta)/\sin\theta|_{\theta\to\pi/N_c-0}$ , we can remove the discontinuity at  $\theta = \pi/N_c$ . The Fourier coefficients in the *T-k* plane is shown in Fig. 4. The Fourier coefficients,  $c_{N_ck} = c_{3k}$ , rapidly decrease at  $T < T_{\text{RW}}$ , but its behavior is slow at  $T > T_{\text{RW}}$ . Also, there is the peak structure of  $c_{N_ck}$  around  $T = T_{\text{RW}}$ . The actual behavior of  $c_{3k}$  around  $T_{\text{RW}}$  can be approximated as

$$c_{3k} \sim \frac{(-1)^{k-1}}{k(k+1)},$$
 (20)

with some exponential factors depending on T. This behavior of  $c_{3k}$  can be judged to be long-tailed. For example, the Fourier coefficients in the free massless baryons behave as  $c_{3k} \propto (-1)^{k-1}/k^3$ . The long tail suggests that the contribution of other Fourier components, such as  $\sin 2\theta$ .

There are some implications of the Fourier coefficients in observables such as the normalized kurtosis [10, 11]. The definition at  $\mu = 0$  is

$$\kappa \sigma^2 = \chi_\mu^{(4)} / \chi_\mu^{(2)},$$
 (21)

where

$$\chi_{\mu}^{(2)} = \frac{1}{VT^3} \frac{\partial^2 \ln \mathcal{Z}}{\partial (\mu/T)^2} = \frac{1}{T^3} \frac{\partial n_q}{\partial (\mu/T)} = \frac{1}{T^3} \frac{\partial \operatorname{Im}(n_q)}{\partial \theta},$$
$$\chi_{\mu}^{(4)} = \frac{1}{VT^3} \frac{\partial^4 \ln \mathcal{Z}}{\partial (\mu/T)^4} = -\frac{1}{T^3} \frac{\partial^3 \operatorname{Im}(n_q)}{\partial \theta^3}.$$
(22)

We can easily understand that there is the region where the Fourier series fails to converge in calculating the normalized kurtosis around  $T = T_{\rm RW}$  from the behavior of  $c_{3k}$ ,

$$\chi_{\mu}^{(4)} = \frac{c_1}{T^3} + \sum_k \frac{N_c^3 k^3 c_{3k}}{T^3} . \tag{23}$$

If we calculate the normalized kurtosis in the present way, we may need the resummation of the  $c_{3k}$  and the actual resummation will be discussed elsewhere. This failure behavior indicates non-trivial correlations between quark and hadronic dynamics. Therefore, we can access the topologically determined confinement-deconfinement transition from the behavior of Fourier coefficient even if we can not find any signals from bulk quantities.

### IV. SUMMARY

In this study, we have considered the Jensen-Shannon divergence as the new order-parameter of the topological confinement-deconfinement transition at finite temperature (T). The Jensen-Shannon divergence was proposed in the information theory and it can detect the difference between two probability distributions, namely the reference and target probability distributions.

For the determination of the topological confinementdeconfinement transition, we set the target and reference probability distributions at  $\mu/T = 0$  and  $\mu/T = i\pi/3$ with the same T. Actually, we consider the histogram of configurations in the lattice QCD simulation as a function of the Polyakov-loop phase as the probability distributions. To compare the shape difference between the probability distributions, we shift the phase of the reference probability distribution to remove the trivial rotation of the probability distribution by  $\theta$ . In the actual calculation, it is convenient to use the fitting of the histogram by analytic functions because we cannot

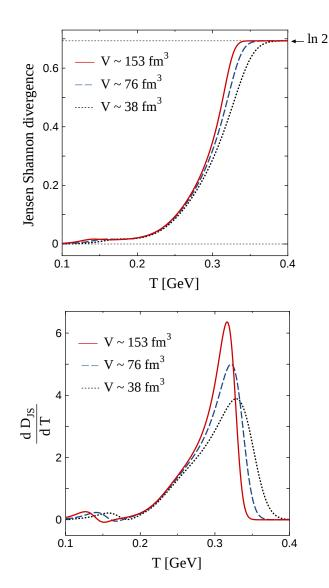


FIG. 2. The top panel shows the Jensen-Shannon divergence as a function of T in the PQ model and the bottom one does its derivative by T. The dotted, dashed and solid lines represent the results with  $V \sim 38$ , 76 and 153 fm<sup>3</sup>, respectively.

gather the infinite number of configurations. Then, the coarse graining should be cared because the value of the Jensen-Shannon divergence depends on it. With these treatments, we can calculate the continuous form of the Jensen-Shannon divergence.

Even in the case with the smeared first-order transition, the variance and the mean value of the probability distributions can feel the transition existing in the infinite volume system. From the estimation by using the Gaussian distribution, we can expect that the Jensen-Shannon divergence becomes small in the confined phase and it approaches to ln 2 in the deconfined phase. We demonstrate it by using the Polyakov-loop quark model. The numerical results exactly support the simple estimation and then we can detect the topological confinementdeconfinement transition from the Jensen-Shannon diver-

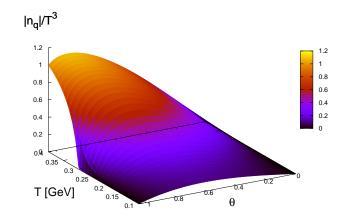


FIG. 3. The absolute value of the quark number density in the  $T{\text -}\theta$  plane.

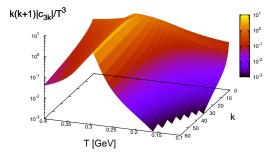


FIG. 4. Fourier coefficients in the T-k plane. The coefficients are normalized by  $k(k+1)/T^3$ .

gence.

To explore the possibility to detect the topologically determined confinement-deconfinement transition, we investigate the Fourier decomposition of the quark number density and discuss the normalized kurtosis. We found that the Fourier coefficients  $(c_{3k})$  has peak around the RW endpoint temperature. The behavior of  $c_{3k}$  indicates that there is the region where the normalized kurtosis calculated from the Fourier coefficients fails to converge. We can consider that this behavior shows how strong the quark and hadronic dynamics are non-trivially correlated in the thermal system.

Advantages of the present Jensen-Shannon divergence are following: We can calculate it even in the finite size system because the variance and the mean value of the probability distribution can feel the smeared phase transition in the finite volume system. Also, we can easily introduce the fluctuation around the global minima of the effective potential even in the effective model computations. This philosophy is similar to the study with the Polyakov-loop fluctuation [12]. In usual discussions of the confinement-deconfinement transition, we concentrate on the mean value of expectation values, but the present study sheds light on the structure of the probability distributions itself via the Jensen-Shannon divergence and shows the importance of the selection of the suitable reference probability distribution.

#### ACKNOWLEDGMENTS

This work is supported in part by the Grants-in-Aid for Scientific Research from JSPS (Nos. 15K05079, 15H03663, 16K05350), the Grants-in-Aid for Scientific Research on Innovative Areas from MEXT (Nos. 24105001, 24105008), and by the Yukawa International Program for Quark-hadron Sciences (YIPQS).

#### V. TOPOLOGICALLY DETERMINED CONFINEMENT-DECONFINEMENT TRANSITION

The famous topological properties of QCD at finite  $\mu_{\rm I}$ are the Roberge-Weiss (RW) periodicity and its transition [13]. The RW periodicity is the special  $2\pi/N_{\rm c}$  periodicity of the grand-canonical partition function ( $\mathcal{Z}$ ) as a function of  $\theta \equiv \mu_{\rm I}/T$ ;

$$\mathcal{Z}(\theta) = \mathcal{Z}\left(\theta + \frac{2\pi k}{N_{\rm c}}\right),\tag{24}$$

where  $k \in \mathbb{Z}$ . Existence of the RW periodicity and its properties have been energetically explored in the lattice QCD simulations [7, 14–22]. The RW periodicity appears in all T region, but the origins are different at low and high T regions. This difference relates to the first-order RW transition line exists at high T region; it appears along the T-axis at  $\theta = (2k - 1)\pi/N_c$ . This first-order RW transition line is ended at certain temperature which is so called the RW endpoint temperature  $(T_{\rm RW})$ . At low T, the grand-canonical partition function and some other thermodynamic quantities are smoothly oscillating along the  $\theta$ -direction, but these have non-analyticity at high T. This non-analyticity characterizes the RW transition. Actually, the quark number density has the gap at  $\theta = (2k-1)\pi/N_c$  in the high T region and then we can use it to clarify the confined and deconfined phase based on the analogy of the topological order, namely the non-trivial free-energy degeneracy [1].

The points  $\theta = (2k-1)\pi/3$  where the RW transition appears are considered as the most sensitive region for changing of the degree of freedoms in the system, namely which degree of freedoms, quarks and hadrons, has the supremacy. It should be noted that  $\theta$  does not introduce the additional energy scale to the system unlike the external magnetic field and  $\mu_{\rm R}$  and thus it is suitable quantity to investigate the response of the system. Similar procedure is possible in the condensed matter physics such as the one-dimensional quantum wired system bridged on two superconductors with different phases of the superconducting gap [23]; the origin of the periodicity of the energy band along the difference of the superconductinggap phase  $(\theta_{sc})$  are different in the topologically trivial and nontrivial phases. In this case,  $\theta_{sc}$  does not introduce the additional energy scale and also there is the RW-like periodicity. This indicates that we can investigate the topological phase transition by investigating the system response against the periodic external variables if it does not introduce the additional energy scale to the system. Our conjecture of the determination of the confinementdeconfinement transition is based on it.

In the system with dynamical quarks, the Polyakov loop is no longer the order parameter of the confinementdeconfinement transition and thus we propose the *quark number holonomy* to determine the transition based on the different realization of the RW periodicity [4]. The functional form of the quark number holonomy is defined as

$$\Psi = \int_{-\pi}^{\pi} \operatorname{Im}\left(\frac{\partial \tilde{n}_q}{\partial \theta}\Big|_T\right) \, d\theta, \tag{25}$$

where  $\tilde{n}_q$  is dimensionless quark number density such as  $n_q/T^3$ . The quark number holonomy can count gapped points in the region  $-\pi \leq \theta \leq \pi$ . Thus, it is characterized by the nontrivial free-energy degeneracy because the quark number density should have the gap when the free-energy is non-trivially degenerated.

- K. Kashiwa and A. Ohnishi, Phys. Lett. B750, 282 (2015), arXiv:1505.06799 [hep-ph].
- [2] X. G. Wen, Int.J.Mod.Phys. **B4**, 239 (1990).
- [3] M. Sato, Phys.Rev. D77, 045013 (2008), arXiv:0705.2476 [hep-th].
- [4] K. Kashiwa and A. Ohnishi, Phys. Rev. D93, 116002 (2016), arXiv:1602.06037 [hep-ph].
- [5] J. Lin, IEEE Transactions on Information theory 37, 145 (1991).
- [6] S. Kullback and R. A. Leibler, The annals of mathematical statistics 22, 79 (1951).
- [7] C. Bonati, G. Cossu, M. D'Elia, and F. Sanfilippo,

Phys.Rev. **D83**, 054505 (2011), arXiv:1011.4515 [hep-lat].

- [8] K. Fukushima, Phys.Lett. B591, 277 (2004), arXiv:hep-ph/0310121 [hep-ph].
- [9] C. Ratti, M. A. Thaler, and W. Weise, Phys.Rev. D73, 014019 (2006), arXiv:hep-ph/0506234 [hep-ph].
- [10] S. Ejiri, F. Karsch, and K. Redlich, Phys. Lett. B633, 275 (2006), arXiv:hep-ph/0509051 [hep-ph].
- [11] F. Karsch and K. Redlich, Phys. Lett. B695, 136 (2011), arXiv:1007.2581 [hep-ph].
- [12] P. M. Lo, B. Friman, O. Kaczmarek, K. Redlich, and C. Sasaki, Phys. Rev. D88, 074502 (2013),

arXiv:1307.5958 [hep-lat].

- [13] A. Roberge and N. Weiss, Nucl. Phys. **B275**, 734 (1986).
- [14] M. D'Elia and M.-P. Lombardo, Phys.Rev. D67, 014505 (2003), arXiv:hep-lat/0209146 [hep-lat].
- [15] P. de Forcrand and O. Philipsen, Nucl.Phys. B642, 290 (2002), arXiv:hep-lat/0205016 [hep-lat].
- [16] P. de Forcrand and O. Philipsen, Nucl.Phys. B673, 170 (2003), arXiv:hep-lat/0307020 [hep-lat].
- [17] M. D'Elia and M. P. Lombardo, Phys.Rev. D70, 074509 (2004), arXiv:hep-lat/0406012 [hep-lat].
- [18] H.-S. Chen and X.-Q. Luo, Phys.Rev. D72, 034504 (2005), arXiv:hep-lat/0411023 [hep-lat].

- [19] K. Nagata and A. Nakamura, Phys. Rev. D83, 114507 (2011), arXiv:1104.2142 [hep-lat].
- [20] C. Bonati, P. de Forcrand, M. D'Elia, O. Philipsen, and F. Sanfilippo, Phys.Rev. D90, 074030 (2014), arXiv:1408.5086 [hep-lat].
- [21] J. Takahashi, H. Kouno, and M. Yahiro, Phys. Rev. D91, 014501 (2015), arXiv:1410.7518 [hep-lat].
- [22] T. M. Doi and K. Kashiwa, (2017), arXiv:1706.00614 [hep-lat].
- [23] A. Y. Kitaev, Physics-Uspekhi 44, 131 (2001).