New feature in the differential cross sections at 13 TeV measured at the LHC

O.V. Selyugin¹

BLTP, Joint Institute for Nuclear Research, 141980 Dubna, Moscow region, Russia

Abstract

Analysis of $d\sigma/dt$ of the TOTEM Collaboration data, carried out without model assumptions, showed the existence of a new effect in the behavior of the hadron scattering amplitude at a small momentum transfer at a high confidence level. A quantitative description of the data in the framework of the HEGS model supports the existence of such phenomenon which can be connected with quark potentials at large distances.

Keywords: Hadron, elastic scattering, high energies

1. Introduction

Research into the structure of the elastic hadron scattering amplitude at superhigh energies and small momentum transfer - t can give a connection between experimental knowledge and the basic asymptotic theorems, which are based on first principles [1, 2]. It gives information about hadron interaction at large distances where the perturbative QCD does not work, and a new theory, as, for example, instantons or string theories, must be developed. There were many works in which the consequences of breaking the Pomeranchuk theorem were investigated [3]. It was shown [4] that if the Pomeranchuk theorem was broken and the scattering amplitude grew to a maximal possible extent but did not break the Froissart boundary, many zeros in the scattering amplitude should be available in the nearest domain of $t \to 0$ in the limit $s \to \infty$. Hence, with increasing energy of colliding beams, some new effects [5] in differential cross sections can be discovered at small t [6]. This possibility was explored in some works [7, 8]. They provided an explanation of some individual effects in a definite domain of momentum transfer and with a period proportional to Δt . In the previous paper [9], it was shown that "AKM oscillations" could exist in high-precision experimental data of the UA4/4 Collaboration. Now we examined this effect assuming the existence of the potential of hadron-hadron interactions at large distance and made a new quantitative treatment of experimental data at 13 TeV at a high confidence level.

2. Hadron potential at large distance

The standard fast falling potentials of the Gaussian type lead to the exponential dependence of the scattering amplitude in the range of small momentum transfer. During a long time there have been different attempts to find unusual behavior of the amplitude of the elastic hadron scattering. In [10], it was shown that peripheral contributions of the inelastic diffraction processes led to the appearance in the elastic cross sections of large and small periodical structures over t. It was shown in [11] that the potential of the rigid string led to oscillations of the pion elastic form factors at large distances $(q = 10 - 20 fm^{-1})$. So let us take an additional potential in our case in the impact parameter space in the following form:

$$\chi_{osc} = h_{osc} [\omega^2 - (b + \varphi(s))^2]^{-1/2}, \quad b + \varphi(s) \le \omega$$
$$\chi_{osc} = 0, \quad b + \varphi(s) > \omega,$$

here ω is the frequency and $\varphi(s)$ is the phase of the additional potential. This potential leads to the scattering amplitude in the form

$$F_N(s,t) \sim h_{osc} \sin(\omega q + \varphi(s))/(\omega q + \varphi(s))$$

.

Preprint submitted to Elsevier

In the case of cutting the potential, for example by the θ -function, we shall get a strongly oscillating expression as $t \to 0$ with the period, which is approximately proportional t, and with the amplitude, which is suppressed as t grows. The potentials with the peculiarities at the determined distance, considered in [12],

$$gV(r) = g[1 - exp(\mu(r - r_0))]^{-1},$$
(1)

lead to similar behavior of the additional term. In contrast with the potential of the multi-gluon exchange there is no necessity to enter an additional cut of the potential. But on the other hand, we have to get eikonalization of the Born terms. At first, we need to calculate the eikonal phase, which can be obtained directly from the interaction potential, and then the amplitude in the t-representation together with the leading eikonal which can be directly calculated from the interaction potential. However, as the potential gives only a small additive contribution to the leading eikonal, as a final result we shall get the additional term, practically appropriate to the born term. Using the standard Fourier transform [13] of the potential $V(\vec{r})$, one can obtain the Born term of the scattering amplitude

$$F_B(t) = g \int V(\vec{r})e^{iqr} d^3r.$$
 (2)

If the potential has the spherical symmetry, the Born amplitude can be calculate as

$$F_B(t) = g/q \int_0^\infty r \sin(qr) V(\vec{r}) dr.$$
 (3)

Numerical integration allows one to calculate an additional term in both the direct and eikonal approach. The results of calculations are shown in Fig.1.

3. Analysis of the TOTEM 13 TeV data by the selection method

The usual method of minimization χ^2 in this situation often works poorly. On the one hand, we should define a certain model for part of the scattering amplitude having zeros in the domain of small t. However, this model may slightly differ from a real physical picture. On the other hand, the effect is rather small and gives an insignificant change in the sum of χ^2 . Therefore, in this work let us apply another method, namely, the method of comparison of two selected, statistically independent,

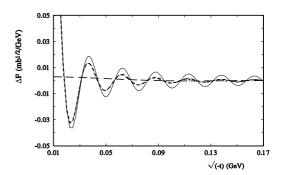


Figure 1: The Born term of the amplitude, appropriate to expression (1), calculated at different r_0 (long-dashed line with $r_0 = r_0^a$ and hard line for $r_0 = 5r_0^a$ with $\mu = 1~GeV$; dashed line - for $r_0 = 5r_0^a$ with $\mu = 0.1~GeV$

extractions, for example [14]. If we have two statistically independent selections x_{n_1}' and x_{n_2}'' of values of the quantity X distributed around a definite value of A with the standard error equal to 1, we can try to find the difference between x_{n_1}' and x_{n_2}'' . For that we can compare the arithmetic mean of these selections $\Delta X = (x_1' + x_2' + ... x_{n_1}')/n_1 - (x_1'' + x_2'' + ... x_{n_2}'')/n_2 = \overline{x_{n_1}'} - \overline{x_{n_2}''}$. The standard deviation for that case will be $\delta_{\overline{x}} = [1/n_1 + 1/n_2]^{1/2}$ And if $\Delta X/\delta_{\overline{x}}$ is larger than 3, we can say that the difference between these two selections has the 99% probability .

The deviations ΔR_i of experimental data from these theoretical cross sections will be measured in units of experimental error for an appropriate point

$$\Delta R_i = \left[(d\sigma/dt_i)^{exp} - (d\sigma/dt_i)^{th} \right] / \delta_i^{exp}, \tag{4}$$

where δ_i^{exp} is an experimental error. To take this effect into account, we break the whole studied in-

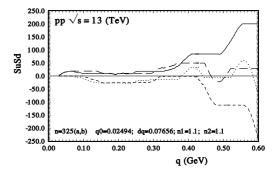


Figure 2: a) [left] Sums S^{up} and S^{dn} calculated with additional normalization $n_i=1.1$ for $q_0=0.039$ GeV and $\delta q=0.000831$ GeV (full and dashed lines); and for $q_0-\delta q/2$ (long-dashed and dots lines).

terval of momentum transfer into k equal pieces $k\delta t = (t_{max} - t_{min})$, where ΔR_i is summed separately over even and odd pieces. Thus, we get two sums S^{up} and S^{dn} for n_1 even and n_2 odd interval. At this $n_1 + n_2 = k$ and $|n_1 - n_2| = 0$ or 1

$$S^{up} = \sum_{j=1}^{n_1} (\sum_{i=1}^{N} \Delta R_i)|_{\delta q(2j-1) < q_i \le \delta q(2j)},$$

$$S^{dn} = \sum_{j=1}^{n_2} (\sum_{i=1}^{N} \Delta R_i)|_{\delta q(2j) < q_i \le \delta q(2j+1)}. \quad (5)$$

In the case of some difference of experimental data from the theoretical behavior expected by us or incorrectly determined parameters, these two sums will deviate from zero; however, their sizes should coincide within experimental errors. However, this will be so in the case if experimental data have no any periodic structure or a sharp effect coincides with one interval. We assume that such a periodic structure is available and its period coincides with the chosen interval $2\delta t$. In this case, the sum S^{up} will contain, say, all positive half-cycles; and the sum S^{dn} , all negative half-cycles. The difference between S^{up} and S^{dn} will show the magnitude of an additional effect summed over the whole researched domain.

Our method does not require exact representation of the oscillatory part of the scattering amplitude, and now let us apply it to new LHC data of the TOTEM Collaboration at 13 TeV [15, 16]. It gives us two sets of the data: one 0.000879 < |t| < $0.201041~{\rm GeV^2}$ includes the Coulomb-hadron interference range and the other 0.0384 < |t| < 3.822 GeV^2 for the large t. Both sets have the overlapping region. We find that three first points of the second set hardly differ from the data of the first set and we removed them. For the first analysis we do not include the region of the diffraction minimum as we try, using this new method, to examine some additional oscillation behaviour with minimum model assumption, but the region of the dip requires some model for the description of the elastic scattering in a wide region of t,

Here and below we use only statistical errors, and systematic errors are taken into account as an additional normalization coefficient for both the sets. For the basic (non-oscillating) amplitude we use the standard exponential form with three slopes multiplied by t, t^2, t^3 . In Fig.2, such sums in eq.(3) are represented for the period that is proportional to $\sqrt{-t}$. Then we move the segments by one-half

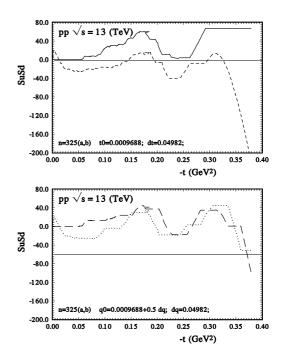


Figure 3: S^{up} and S^{dn} calculated with additional normalization $n_i=1.1$ for $t_0=9\dot{1}0^{-3}~{\rm GeV^2}$ and $\delta t=0.0498~{\rm GeV^2}$ (full and dashed lines); b) [bottom] the same for $q_0-\delta q/2$ (long-dashed and dots lines).

the segment and calculate these sums again. The results are shown in Fig.2 by the long-dashed and dotted lines. The large difference between the first and second cases clearly shows the existence of some oscillation contributions in the scattering amplitude especially at large t. Now let us calculate such sums with the period that is proportional to t. The results are shown in Fig.3 a,b. To evaluate the size of a possible effect, one should examine the difference of the arithmetic mean values ΔS and the corresponding dispersion - δS [14]

$$\overline{\Delta S} = \overline{S^{up}} - \overline{S^{dn}}; \quad \overline{\delta S} = (1/[1/n_1 + 1/n_2]^{1/2})/N. \quad (6)$$

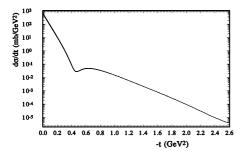
Let us calculate the sum of ΔR_i and its arithmetic mean

$$\overline{\Delta S} = 285/325 = 0.877 \pm 0.028.$$
 (7)

Obviously, the existence of the oscillatory contributions at a high confidence level is show.

4. HEGS model analysis

Now let us try to find the form of such additional oscillation contribution to the basic elastic scattering amplitude. As a basis, take our high energy



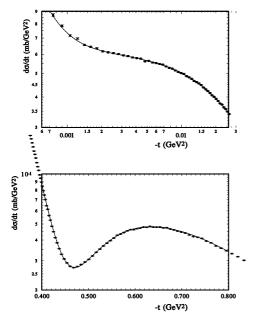


Figure 4: a) (top) The $d\sigma/dt$ of the elastic pp scattering at 13 TeV (the data of the two sets of the TOTEM Callaboration -small points; the thin line -the model calculations without the oscillation contribution; the tiny-dashed thick line - with the oscillation contributions; b) (midle) the same - magnification at small t; c) (bottom) the same - magnification of the region of the diffraction minimum

generalized structure (HEGS) model [17, 18] which quantitatively describes, with only a few parameters, the differential cross section of pp and $p\bar{p}$ from $\sqrt{s} = 9$ GeV up to 13 TeV, including the Coulombhadron interference region and the high-|t| region up to |t| = 15 GeV², and quantitatively well describes the energy dependence of the form of the diffraction minimum [19]. However, to avoid possible problems connected with the low-energy region, we consider here only the asymptotic variant of the model [20]. The total elastic amplitude in general receives five helicity contributions, but at high energy it is enough to write it as $F(s,t) = F^h(s,t) + F^{em}(s,t)e^{\varphi(s,t)}$, where $F^h(s,t)$ comes

from the strong interactions, $F^{\rm em}(s,t)$ from the electromagnetic interactions and $\varphi(s,t)$ is the interference phase factor between the electromagnetic and strong interactions [21, 22, 23, 24]. Note, that in [23] insist that the Bethe form for the Coulombnuclear scattering amplitude and the same amplitude based on the additive eikonal are incompatible. The Born term of the elastic hadron amplitude at large energy can be written as a sum of two pomeron and odderon contributions,

$$F_{\mathbb{P}}(s,t) = \hat{s}^{\epsilon_0} \left(C_{\mathbb{P}} F_1^2(t) \ \hat{s}^{\alpha' \ t} + C_{\mathbb{P}}' A^2(t) \ \hat{s}^{\frac{\alpha' t}{4}} \right) , \quad (8)$$

$$F_{\mathbb{O}}(s,t) = i\hat{s}^{\epsilon_0 + \frac{\alpha't}{4}} \left(C_{\mathbb{O}} + C_{\mathbb{O}}'t/(1 - r_{\mathbb{O}}^2 t) \right) A^2(t).$$
 (9)

All terms are supposed to have the same intercept $\alpha_0 = 1 + \epsilon_0 = 1.11$, and the pomeron slope is fixed at $\alpha' = 0.24 \; \mathrm{GeV}^{-2}$. The model takes into account two hadron form factors $F_1(t)$ and A(t), which correspond to the charge and matter distributions [25]. Both the form factors are calculated as the first and second moments of the same Generalized Parton Distributions (GPDs). As a probe for the oscillatory function take

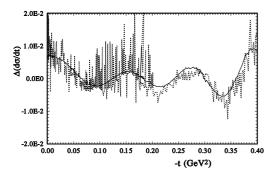
$$f_{osc}(t) = h_{osc}(i + \rho_{osc})J_1(\tau))/\tau;$$

 $\tau = \pi \ (\phi_0 - t)/t_0,$ (10)

here $J_1(\tau)$ is the Bessel function of the first order. This form has only a few additional fitting parameters and allows one to represent a wide range of possible oscillation functions.

After the fitting procedure, with the modern version of FUMILY [27], we obtain $\chi^2/dof = 1.24$ (remember that we used only statistical errors). One should note that the last points of the second set above $-t = 2.8 \text{ GeV}^2$ show an essentially different slope, and we removed them. The total number of experimental points of both sets equals 415. If we remove the oscillatory function, then $\chi^2/dof = 2.7$, so an increase is more than two times. If we make a new fit without f_{osc} , then $\chi^2/dof = 2.5$ decreases but remains large. Our model calculations are represented in Fig.4(a,b,c). It can be seen that the model gives a beautiful description of the differential cross section in both the Coulomb-hadron interference region and the region of the diffraction dip.

To see the oscillations in the differential cross sections, let us determine two values - one is pure theoretical and the other with experimental data



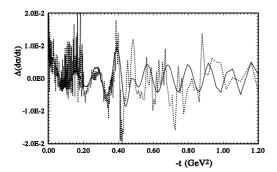


Figure 5: $R\Delta th$ of eq.(9a) (the hard line) and $R\Delta ex$ eq.(9b) (the tiny line) [top - region of small t; bottom - large t] at $\sqrt(s) = 13$ TeV.

$$R\Delta_{th} = \frac{[d\sigma/dt_{th0+osc} - d\sigma/dt_{th0}]}{d\sigma/dt_{th0}},$$

$$R\Delta_{Exp} = \frac{[d\sigma/dt_{Exp} - d\sigma/dt_{th0}]}{d\sigma/dt_{th0}}.$$
 (11)

The corresponding values calculated from the fit of two sets of the TOTEM data at 13 TeV are presented in Fig.5. At small t there is a large noise; however, the oscillation contributions can be seen. This corresponds to the small size of the SuSd values in Fig.3; however, at large $-t > 0.1 \text{ GeV}^2$ we can see that $R\Delta_{th}$ is similar to the value $R\Delta_{Exp}$. The oscillation contribution is small; however, the noise of the background decreases at this t and does not dump the oscillation part.

5. Conclusion

We have shown that HEGS model describes at a quantitative level the new experimental data at 13 TeV with taking into account only statistical errors. However, only adding the small oscillatory term allows one to obtain $\chi^2_{dof} = 1.25$. The phenomenon

of oscillations of the elastic scattering amplitude will give us important information about the behavior of the hadron interaction potential at large distances. We have shown the existence of such oscillations at the statistical level by three methods: a) the method of statistically independent selection; b) the comparison of the χ^2 without oscillation ($\sum \chi^2 = 1140$) and with oscillation ($\sum \chi^2 = 515$); c) the comparison of $R\Delta_{th}$ and $R\Delta_{exp}$, Fig.5). All three methods show the presence of the oscilatory behavior. Very likely that such effects exist also in experimental data at essentially smaller energies [28] but, maybe, they have a more complicated form (with two different periods, for example). The phenomena of oscillations are also related to the asymptotic properties of the scattering amplitude. They can impact the determination of the sizes of the total cross sections, the ratio of the elastic to the total cross sections and the size of the $\rho(s,t)$ - the ratio of the real to imaginary part of the elastic scattering amplitude.

Acknowledgements

OVS would like to thank J.-R. Cudell for the fruitful discussion and the University of Liège where part of this work was done. This work was also supported by the Fonds de la Recherche Scientifique-FNRS, Belgium, under grant No. 4.4501.15

Reference

References

- [1] J. Fischer, Phys.Rep. 76, (1981) 157.
- [2] M.M. Block, R.N. Cahn, Rev.Mod.Phys., 57, (1985) 563.
- [3] S.M. Roy, Phys.Lett. **B 34**, (1971) 407.
- [4] G. Auberson, T. Kinoshita, A. Martin, Phys. Rev. D3, (1971) 3185.
- [5] J.-R. Cudell, O.V. Selyugin, Phys.Rev.Lett. 102, (2009) 032003.
- [6] J.-R. Cudell, O.V. Selyugin, Aip Conf.Proc. 1350: (2011) 115; arxiv: 0811.4369; arXiv:1011.4177.
- [7] S. Barshay, P. Heiliger, Z. Phys. C **64**(1994) 675.
- [8] J. Kontros, A. Lengyel, Ukr.J.Phys. 41, (1996) 290.
- [9] P.Gauron, B.Nicolescu, O.V.Selyugin, Phys.Lett, B 397, (1997) 305.
- [10] N.I. Starkov, V.A. Tzarev, Lett. JTEPh, 23, (1976) 403.
- [11] F. Iachello, D. Kuznezov, Phys. Rev. D 45, (1992) 4156.
- [12] A.T. Filippov, Part.&Nucl., 10, (1979) 501.
- [13] M.L. Goldberger, K.M. Watson, "Collision Theory", (1964).
- [14] D.J. Hudson, STATISTIC, Lectures on Elementary Statistics and Probability, Geneva (1964).

- [15] G. Antchev et al. [TOTEM Collaboration], CERN-EP- $2017\text{-}321, \quad \text{CERN-EP-}2017\text{-}321\text{-}V2, \quad \text{arXiv:}1712.06153$ [hep-ex].
- [16] G. Antchev et al. [TOTEM Collaboration], arXiv:1812.08283 [hep-ex].
- [17] O. V. Selyugin, Eur. Phys. J. C 72,(2012) 2073.
- [18] O. V. Selyugin, Phys. Rev. D **91**, (2015) 113003.
- [19] O. V. Selyugin, Nucl. Phys. A 959 (2017) 116.
- [20] O. V. Selyugin, J.-R. Cudell, arxiv: 1810.11538
- [21] H. Bethe, Ann. Phys. 3, (1958) 190;
- [22] R. Cahn, Zeitschr. fur Phys. C 15, (1982) 253;
 [23] V.A. Petrov, Eur.Phys.J. C (2018) 78.
- [24] O. V. Selyugin, Phys. Rev. D **60** (1999) 074028.
- [25] O.V. Selyugin, Phys. Rev., **D 89**, (2014) 093007.
- [26] O.V. Selyugin , Ukr.J.Phys. **41**, (1996) 296.
- [27] I.M.Sitnik, Comp.Phys.Comm., **209**, 199 (2016).
- [28] O. V. Selyugin, J.-R. Cudell, Mod.Phys.Lett. A27, 1250113 (2012); arxiv: 1207.0600.