CertiQ: Mostly-automated Verification of a Realistic Quantum Compiler

Yunong Shi The University of Chicago yunong@uchicago.edu

Ali Javadi-Abhari IBM T.J. Watson Research center Ali.Javadi@ibm.com Runzhou Tao Columbia University runzhou.tao@columbia.edu

Andrew W. Cross
IBM T.J. Watson Research center
awcross@us.ibm.com

xupeng.li@columbia.edu
Frederic T. Chong

Xupeng Li Columbia University

Frederic T. Chong The University of Chicago chong@cs.uchicago.edu

Ronghui Gu Columbia University ronghui.gu@columbia.edu

Abstract

We present CertiQ, a verification framework for writing and verifying compiler passes of Qiskit, the most widelyused quantum compiler. To our knowledge, CertiQ is the first effort enabling the verification of real-world quantum compiler passes in a mostly-automated manner. Compiler passes written in the CertiQ interface with annotations can be used to generate verification conditions, as well as the executable code that can be integrated into Qiskit. CertiQ introduces the quantum circuit calculus to enable the efficient checking of equivalence of quantum circuits by encoding such a checking procedure into an SMT problem. CertiQ also provides a verified library of widely-used data structures, transformation functions for circuits, and conversion functions for different quantum data representations. This verified library not only enables modular verification but also sheds light on future quantum compiler design. We have reimplemented and verified 26 (out of 30) Qiskit compiler passes in CertiQ, during which three bugs are detected in the Qiskit implementation. Our verified compiler pass implementations passed all of Qiskit's regression tests without showing noticeable performance loss.

1 Introduction

A quantum compiler is an essential component in the quantum software stack, bridging quantum hardware and useful applications. In the near-term, a quantum compiler must perform heavy optimizations on quantum programs to fit programs onto quantum devices of limited qubit lifetime and connectivity. This makes quantum compiler code error-prone, as writing correct quantum compilation transformations can be complicated. Bugs in quantum compilers will corrupt the execution of programs and can lead to misleading results in scientific

research performed on the quantum computers (QCs). In the open-source standard, Qiskit, compiler's issue page [29], there have been numerous bugs reported to date. Undetected bugs can affect the millions of simulations and real quantum machine runs executed by more than 100k users on the Qiskit platform. Thus, eliminating bugs in quantum compilers becomes a crucial problem for the success of near-term quantum computation.

Unfortunately, testing cannot provide a complete solution to the problem of quantum compiler debugging. Testing on real devices is impractical because of the noise in the hardware and the cost of state tomography. Testing using classical simulation is also not scalable since it requires exponential memory/time.

In theory, formal verification provides a solution to this problem by proving that the compiler implementation preserves the program semantics for source programs of any size. For example, in the classical case, the CompCert C compiler [11] is formally verified by constructing machine-checkable proofs in the Coq proof assistant [5]. There have been a few efforts to verify the quantum compilation process by formal methods [2, 9, 28]. These verifiers, however, are not yet practical in real-world scenarios for three key reasons. First, these works have only shown the ability to verify simple compiler optimizations using limited quantum data representations. However, compiler optimizations in a realistic compiler require more than these limited representations of quantum data. Second, these verifiers are written in proof assistants like Coq and F*. Thus, expertise in proof writing, familiarity with uncommon languages, and many man-hours of coding are required to conduct verification. Third, these approaches are hard to automate, making it infeasible to verify rapidly developing quantum compilers like Qiskit [29] that are heavily dependent on third-party code.

We introduce CertiQ, a verification framework for writing and verifying IBM Qiskit compiler optimizations. To our knowledge, CertiQ is the first effort enabling the verification of real-world quantum compiler transformations in a mostly-automated manner. By "mostly-automated," we mean programmers need to write few to no specifications and annotations to support verification. Though targeted at quantum verification, the high-level workflow of CertiQ is similar to classical verification frameworks such as Alive [13] and Yggdrasil [27]: code contributors write compiler optimizations and few specifications in CertiQ, and the correctness of the code can be automatically verified through the CertiQ verifier based on satisfiability modulo theory (SMT) solvers. Executable and highly-optimized Qiskit compiler passes can then be generated directly from the compiler passes written in CertiQ. This makes CertiQ readily available for the 100k users of the IBM cloud service who perform over tens of millions of simulations and experiments every year.

The design philosophy underpinning CertiQ is motivated by three practical challenges that arise when automating the verification of a real-world quantum compiler. The first challenge is that efficient quantum circuit equivalence testing is still beyond reach. Checking quantum circuit properties usually requires exponential computation time and memory, especially when using the denotational semantics (i.e., the matrix representation) [22]. The key insight behind our solution is that, although checking general properties of quantum circuits is hard, checking equivalence—the specific property required to verify quantum compilers—can be formulated as an SMT problem for an automatic checking process with a state-of-the-art SMT solver (Z3 [7]). Thus, CertiQ is not characterized by large amounts of computational overhead as the methodology does not depend on the full denotational semantics for verification. Instead, a set of extracted rules about provably correct circuit rewriting is used to verify quantum program transformations. Based on this idea, CertiQ introduces a quantum circuit calculus that enables symbolic representations and executions of quantum circuits and offers a set of rewriting rules to safely reduce gate counts inserted by compiler passes. CertiQ also provides a verified library containing high-level transformation functions over quantum circuits that are proven to preserve semantics. Verification conditions of compiler passes written in CertiQ can be encoded into SMT formulas using the symbolic execution results of the code as well as with theories (or prerequisites) extracted from the rewriting rules and specifications of library functions.

As for the second challenge, quantum compilers greatly benefit from the ability to manipulate data in multiple representations to better facilitate optimizations, but

conversions between different representations are complicated, error prone, and hard to reason about. CertiQ adapts the *forward simulation* technique [14] to define the correctness of such conversions and builds a set of verified conversion functions in the CertiQ library. Using this procedure, we identified a critical bug in the Qiskit implementation that converts quantum data representations, which has been confirmed by the Qiskit team.

Finally, it is impractical to write and maintain two versions of the compiler code—the verified version and the executable version. CertiQ solves this problem by designing a uniform Python-like interface to write, specify, verify, and maintain compiler passes in CertiQ, while relying on the CertiQ synthesizer to produce two versions of the code: the symbolic representations of the compiler pass for the verification purpose and the executable Python code that can be integrated into the Qiskit implementation. This solution is based on an observation that quantum compilers are highly domain specific, where many modules and templates can be abstracted to allow reusability. For example, CertiQ abstracts three different loop invariant templates that can cover most use cases in quantum compiler passes. We have used CertiQ to write and verify 26 (out of 30) compiler passes in Qiskit (version 0.192), showing the capability of our interface and synthesizer.

This paper makes the following contributions:

- We introduce the quantum circuit calculus to encode the equivalence check of quantum circuits into an SMT problem and invoke SMT solvers to mostly automate the check.
- We have implemented and verified the CertiQ library as the infrastructure for building new compiler passes, including basic classes for qubits and quantum gates, a set of high-level transformation functions over quantum circuits that are proven to preserve semantics, and a set of functions to safely convert quantum data representations.
- We present the CertiQ synthesizer that provides a uniform interface for writing and maintaining both the verified and the executable version of compiler passes.
- We have implemented and verified 26 out of 30 compiler passes of the Qiskit compiler using CertiQ. The implementations extracted from these 26 verified compiler passes are executable on real quantum hardware and have passed all of Qiskit's regression tests. There is no noticeable performance lost in the code extracted from CeritQ as compared to the original Qiskit implementation.
- We have identified three bugs in the Qiskit implementation using our verification procedure using

Fig. 1. Circuit diagram symbols (top) and denotational semantics (bottom) for several 1-qubit and 2-qubit gates.

CertiQ, two of which are specific to quantum software.

2 Background

In this section, we introduce the necessary background on the verification of quantum computing and quantum compilation.

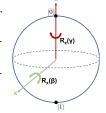
2.1 Quantum Data and Representations

The ability to convert quantum data between different representations provides great flexibility for quantum compilers to perform optimizations. We introduce several important representations of basic quantum data (qubits, quantum gates, quantum circuits) in quantum compilers.

State vector representation. Mathematically, qubit states are 2×1 normalized complex vectors and quantum gates are unitary matrices that perform linear operations on these state vectors. Canonically, the state vector (matrix) representation defines the denotational semantics of qubits (quantum gates) in a quantum language, providing the basis for verification. For example, for logical $|0\rangle$ and $|1\rangle$ states, $||0\rangle|| = 1, 0^T$ and $||1\rangle|| = 0, 1^T$, and Fig. 1 (bottom) shows the matrix representations for the commonly used X (NOT), Hadamard, and Controlled-X gate. The state vector of multiple qubits is composed by performing the tensor product on individual qubit state vectors, thus scales exponentially with the number of qubits. For this reason, the state vector representation is too costly to be used in a quantum compiler beyond several qubits, and direct verification of quantum computing with denotational semantics is intractable in general.

Bloch sphere representation. For optimizing a sequence of single qubit quantum gates, it is often useful to map qubit state vectors to points on a unit_zsphere,

which is known as the Bloch sphere [3]. In this representation, qubit states are parameterized by their spherical coordinates (α, β) and quantum gates become fixed-axis rotations. For example, logical $|0\rangle$ is mapped to the north pole and logical $|1\rangle$ is mapped to the south pole



and the X gate becomes 180° rotation with regard to the x-axis. The Bloch sphere representation facilitates

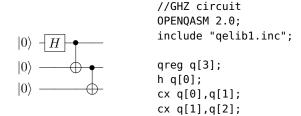


Fig. 2. Circuit diagram (left) and OPENQASM IR (right) of a simple circuit.

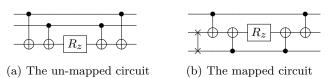


Fig. 3. An example of circuit transformation made by lookahead swap, one of routing passes. The first gate in circuit (b) is a quantum swap gate, which swaps the quantum state of the two connected qubits. Consequently, all the following gates operating on these two qubits have to swap the two operands.

the combination of single qubit rotations. Usually, rotations on the Bloch sphere in quantum compilers are implemented by converting values to unit Quaternions, which is a method widely adapted in classical computer graphics, *i.e.*, the underlying denotational semantics.

Intermediate representations of quantum circuits. A quantum circuit is a sequence of quantum gates applied on an input quantum state. For general quantum circuits beyond a few qubits, it is impractical to use matrix representation or Bloch sphere representation in a quantum compiler. Thus, quantum circuits are often represented in an Intermediate Representation (IR) (see Fig. 2) and optimizations are performed over IR based on the compiler rules extracted from the denotational semantics. In different parts of the compiler, different IRs can be used. For example, the Qiskit compiler uses the DAG (Directed Acyclic Graph) implementation of quantum circuits during compilation for flexible circuit manipulation and uses the OpenQASM IR for input and output.

An important task for the verification of quantum compilers is to reason about if different representations are faithful to the underlying semantics of the quantum data. Additionally, transformations between representations must be error free. For example, the optimizations performed on any representations of quantum circuits must not violate the linear algebra rules of the unitary matrix representation.

2.2 Compilation of Quantum Circuits

Quantum compilation is the process of translating highlevel quantum circuit descriptions to optimized low-level circuits that are executable on hardware. Most quantum compilers follow a design philosophy resembling that of LLVM [10]: circuit IRs are sequentially fed into a cascade of compiler components, called passes, to be transformed and optimized.

In the Qiskit compiler (version 0.192), there are seven types of compiler passes: layout selection, routing, basis change, optimizations, circuit analysis, synthesis, and additional assorted passes. Layout selection passes together with routing passes make sure that the decomposed quantum circuit conforms to the topological constraints of the quantum hardware. The routing procedure is usually done by strategically inserting quantum swap gates (see Fig. 3 for an example). Basis change passes help the decomposition of quantum circuits to the gate set supported by the target hardware backend. Optimization passes include various circuit rewriting based optimizations such as gate cancellation [15], scheduling optimization [26], noise adaptation [18], and crosstalk mitigation [19]. Circuit analysis passes do not modify the circuits but return important information about the circuits. Synthesis passes perform large unitary matrix decomposition. Additional passes perform miscellaneous tasks such as circuit validation.

3 The CertiQ Workflow

The goal of the CertiQ framework is to allow quantum programmers without much formal verification background to write provably correct quantum transformation passes, which can be readily integrated into the open-source Qiskit compiler and used in real-world quantum experiments.

The CertiQ framework consists of five major components (see Fig. 4): (1) A verified library consisting of basic classes of quantum data, high-level equivalent transformation functions over quantum circuits, and conversion functions for different data representations, serving as the basis for building compiler passes in CertiQ (see §5); (2) Specifications for the verified library; (3) The quantum circuit calculus (QCC) that introduces the symbolic execution of quantum circuits with a set of pre-proven rules to reduce or rewrite gates inserted by compiler passes (see §4); (4) The CertiQ synthesizer, offering a unified interface to write and maintain quantum compiler passes, which can then synthesize the executable Python code (linked with the implementations of the library), as well as the verification conditions (linked with the specification of the library) (see §6); (5) A verifier that encodes the verification conditions into SMT formulas and invokes Z3 to solve.

Figure 4 shows the workflow of verifying a compiler pass written in CertiQ. In the rest of this section, we will fake a dummy compiler pass as a running example

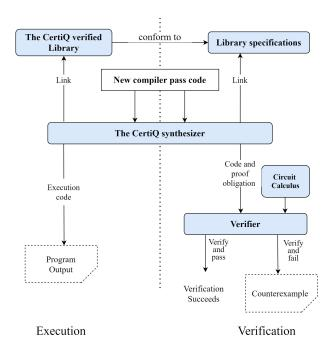


Fig. 4. CertiQ workflow. Blue boxes are CertiQ components.

to explain the verification details involving loops, symbolic execution, equivalence rules, and the library. This dummy compiler pass will loop over all the gates in the circuit and, in each iteration, it first inserts two adjacent CX gates and then applies an equivalent transformation T in the library to all the following gates.

The CertiQ synthesizer first statically analyzes the compiler pass code, and produces symbolic representations. The compiler pass in the running example contains a loop and the loop iteration transfers C; C' into C; CX; CX; T(C'). The symbolic representation of the circuit after the loop iteration is:

which applies the previous circuit C, two adjacent CX gates, and the transformed circuit T(C') to an input qubit register Q.

To prove that this pass preserves the semantics, we only need to show that circuits before and after each loop iteration are equivalent, i.e.,

$$\operatorname{app}(C;C',Q) \equiv \operatorname{app}(C;CX;CX;T(C'),Q)$$

CertiQ then performs the symbolic execution on both sides:

$$\begin{split} & \operatorname{app}(C;C',Q) \rightharpoonup \operatorname{app}\left(C',\operatorname{app}(C,Q)\right) \\ & \operatorname{app}(C;CX;CX;T(C'),Q) \\ & \rightharpoonup \operatorname{app}\left(CX;CX;T(C'),\operatorname{app}(C,Q)\right) \\ & \cdots \\ & \rightharpoonup \operatorname{app}\left(T(C'),\operatorname{app}(CX,\operatorname{app}(CX,\operatorname{app}(C,Q)))\right) \end{split}$$

Thus, the proof goal becomes:

Thus, the proof goal becomes:
$$\llbracket U \rrbracket_{\text{nqreg}} \coloneqq \quad \text{matrix}(U_{q_1,\dots,q_n}) \otimes I_{\text{qreg} \setminus \{q_1,\dots,q_n\}}$$

$$\mathbf{G} : \operatorname{app} \left(C', \operatorname{app}(C,Q) \right) \equiv \operatorname{app} \left(T(C'), \operatorname{app}(CX, \operatorname{app}(CX, \operatorname{app}(C,Q)) \right)$$

$$= \left[C_1 \right]_{\text{nqreg}} \times \left[C_2 \right]_{\text{nqreg}} = \left[C_1 \right]_{\text{nqreg}} \times \left[C_2 \right]_{\text{nqreg}}$$

The quantum circuit calculus defines a rewriting rule to cancel two adjacent CX gates, which is introduced as the following precondition to the proof goal:

$$\mathbf{P_1}: \ \forall Q_1, \ \mathsf{app}\left(CX, \mathsf{app}(CX, Q_1)\right) \equiv Q_1$$

By linking with the specification of T in the CertiQ library, a new precondition about T can be also introduced as:

$$\mathbf{P_2}:\ \forall C_2\ Q_2,\ \operatorname{app}\left(T(C_2),Q_2\right) \equiv \operatorname{app}\left(C_2,Q_2\right)$$

The CertiQ verifier then encodes the proof goals and preconditions into SMT formulas and invokes Z3 to check if the following formula is satisfiable:

$$P_1 \wedge P_2 \wedge \neg G$$

If the above formula is satisfiable, the compiler pass is incorrect and a counter-example is generated by the verifier. Otherwise when the above formula is unsatisfiable, we successfully verify that the compiler pass written in CertiQ correctly preserve the semantics.

In the next sections, we will introduce all CertiQ components in detail. We will start with the most important, the quantum circuit calculus, that enables the efficient check of the equivalence of quantum circuits.

Quantum Circuit Calculus

As mentioned in §2.1, it is intractable to check the equivalence of quantum circuits using the matrix representation (or denotational semantics) directly, due to the exponential computational cost. To address this challenge, we introduce symbolic representations and executions for quantum circuits, and rules to reduce gates and perform circuit rewriting.

Before diving into the calculus, we first define the syntax and semantics of quantum circuits supported by CertiQ. Our syntax is similar to OpenQASM [6] and can be transformed to and from the DAGCircuit representation in the Qiskit compiler.

Quantum circuit syntax. The syntax of quantum programs (or circuits) in CertiQ can be viewed as a subset of the OpenQASM standard. Features in OpenQASM that are not supported by existing hardware such as classical control flow are not included in our syntax. Nevertheless, this syntax is general enough to support a wide range of gate representations, circuit transformations, and various targeting hardware. Detailed explanations of the syntax is omitted here and can be referred to OpenQASM standard [6].

Denotational semantics. Figure 5 shows the denotational semantics of a quantum circuit C, which is defined as its corresponding unitary matrix and is denoted as $[C]_{ngreg}$,

where ngreg is the number of qubits in the quantum register used in the circuit. For example, the denotational semantics of an empty circuit with ngreg qubits is the identity matrix of size ngreg. The semantics for a quantum gate is the tensor product of its matrix representation on its qubit operands and identity matrix on other unrelated qubits. The semantics of the concatenation of two quantum programs is the multiplication of their matrix representations. The equivalence of two quantum circuits C_1 and C_2 is then defined using the equality of their denotational semantics:

$$\forall \text{nqreg}, \ [\![C_1]\!]_{\text{nqreg}} = [\![C_2]\!]_{\text{nqreg}}$$

Symbolic representation and execution. A multi-qubit quantum register Q is symbolically represented as an array of symbolic qubits (q_1, \dots, q_n) . CertiQ defines the symbolic function $\mathsf{app}_{1q}(C,q)$ to denote the resulting qubit of applying C on q, and defines $app_{2q}(C, q_1, q_2, k)$ to denote the k-th resulting qubit $(k \in \{1,2\})$ of applying the 2-qubit gate C on q_1 and q_2 . The result for applying the whole circuit to a symbolic quantum register is represented as app(C,Q), which can be executed by applying each gate in sequence on Q:

$$\begin{split} \operatorname{app}(skip,Q) &\rightharpoonup Q \\ \operatorname{app}(C_1;C_2,Q) &\rightharpoonup \operatorname{app}(C_2,\operatorname{app}(C_1,Q)) \\ \operatorname{app}(U(i),(q_1,\ldots,q_n)) &\rightharpoonup (q_1,\ldots,\operatorname{app}_{1q}(U,q_i),\ldots,q_n) \\ \operatorname{app}(U(i,j),(q_1,\ldots,q_n)) &\rightharpoonup \\ (q_1,\ldots,\operatorname{app}_{2q}(U,q_i,1),\ldots,\operatorname{app}_{2q}(U,q_j,2),\ldots,q_n) \end{split}$$

For example, applying the GHZ circuit

$$GHZ := H(0); CX(0,1); CX(1,2)$$

on the register (q_1, q_2, q_3) will result in (q'_1, q'_2, q'_3) such

$$\begin{split} q_1' &= \mathsf{app}_{2q} \left(CX, \mathsf{app}_{1q}(H, q_1), q_2, 1 \right) \\ q_2' &= \mathsf{app}_{2q} \left(CX, \mathsf{app}_{2q}(CX, \mathsf{app}_{1q}(H, q_1), q_2, 2), q_3, 1 \right) \\ q_3' &= \mathsf{app}_{2q} \left(CX, \mathsf{app}_{2q}(CX, \mathsf{app}_{1q}(H, q_1), q_2, 2), q_3, 2 \right) \end{split}$$

Rewriting rules. To efficiently check the equivalence of symbolic representations of quantum circuits, CertiQ introduces a set of rules for reducing and rewriting gates that are inserted by compiler passes. For example, as shown in Fig. 6, the swap rules state that SWAP gates will swap the two qubit arguments, which can be represented by the following lemmas:

$$\begin{aligned} \operatorname{app}_{2q}(SWAP,q_1,q_2,1) &\equiv q_2 \\ \operatorname{app}_{2q}(SWAP,q_1,q_2,2) &\equiv q_1 \end{aligned}$$

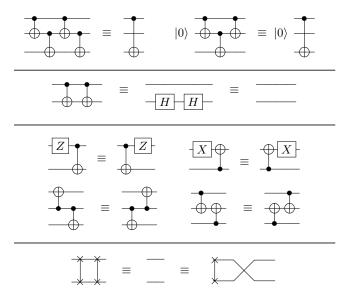


Fig. 6. Examples of rules for reducing and rewriting gates. They are bridging rules (above), cancellation rules (2nd line), commutativity rules (3rd, 4th line), and swap rules (bottom).

The cancellation rules applying two adjacent CX gates on the same pair of qubits will not change the state:

$$\begin{split} & \operatorname{app}_{2q}(CX,\operatorname{app}_{2q}(CX,q_1,q_2,1),\operatorname{app}_{2q}(CX,q_1,q_2,2),1) \equiv q_1 \\ & \operatorname{app}_{2q}(CX,\operatorname{app}_{2q}(CX,q_1,q_2,1),\operatorname{app}_{2q}(CX,q_1,q_2,2),2) \equiv q_2 \end{split}$$

These rewriting rules are defined as Z3 assertions about the symbolic functions app_{1q} and app_{2q} , and are added into the list of preconditions of the proof obligations.

Lemmas for circuit composition. In the verification of compiler passes containing loops such as routing passes, we have to reason about sub-circuits or the first i gates of a circuit. CertiQ provides a set of shortcut lemmas to facilitate the compositional verification of quantum circuits (see Appendix ??).

Soundness proofs. The symbolic execution, rewriting rules, and the shortcut lemmas are treated as axioms in CertiQ and are proven using the denotational semantics with the Coq proof assistant [5]. The soundness of the symbolic execution can be trivially proven by showing that output state is always the same denotational semantics with the input state. Since all rewriting rules only deal with a small number of gates, their soundness using matrix representation can also be proven easily. The shortcut lemmas are proven using the compositionality and linearity of unitary matrices.

Note that it is unnecessary to automate these soundness proofs in the quantum circuit calculus since they only need to be done once for all verification.

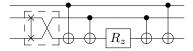
5 The Verified CertiQ Library

The CertiQ verified library follows the design of Qiskit to ease the learning curve for Qiskit programmers. This library implements a subset of Qiskit's functionality (without supporting pulses, schedules, etc.) that provides all infrastructure needed in writing new compiler passes, including Python classes for different representations of qubits (§2.1), quantum gates, and quantum circuits, as well as a wide range of functions for circuit rewriting and representation conversion.

List-based circuit implementation. Unlike Qiskit's DAG implementation of quantum circuits that is heavily dependent on third party libraries, CertiQ implements the quantum circuit class based on generic Python lists. With appropriate assumptions that Python lists are correctly implemented, we can replace Qiskit's DAG implementation (which is hard to reason about) with CertiQ's list implementation and simplify the verification of compiler passes.

Verified circuit transformations. Based on the basic rewriting rules in Fig. 6, CertiQ provides a library of high-level verified circuit transformations that can be used to build more complicated compiler passes. For example, we implement and verify the commutation_cancellation transformation function in the IBM Qiskit compiler by composing the commutation rule and gate cancellation rule in Fig. 6.

Another example is the routing passes, which are often implemented in a way such that semantics preservation is broken in the middle of the pass and is restored later. For example, the semantics are not preserved right after inserting a SWAP gate until the circuit layout is updated for the following gates. In CertiQ, we encapsulate the gate swapping and the layout updates in a single transformation function, which can be verified to preserve semantics before and after this transformation using the swap rule in Fig. 6. This transformation function is very useful to implement and verify compiler passes such as those meant for routing. The circuits in Fig. 3 provide an example. By invoking this transformation (shown in the following dashed box and implemented as the swap_and_update_gate method in the library) to the un-mapped circuit in Fig. 3,



we can generate the mapped circuit in Fig. 3 without exposing the intermediate inequivalence of quantum circuits to the level of symbolic executions. Thus, this verified transformation function enables the automated verification of *routing* passes.

Verified quantum data conversions. Converting quantum data between different representations enables powerful quantum circuit optimizations in the compiler. The verification of quantum compilers must also provide a correctness guarantee for these data conversions as they are much less intuitive and more error prone as compared to the classical case. The CertiQ compiler provides quantum data converters for basic quantum data structures, including conversions between the list-based circuit implementation and the Qiskit circuit implementation and conversions between the qubit IR representation and the Bloch sphere representation.

To verify the correctness of such conversions, we have to first define the *conversion relation* (denoted as \sim) between different data representations. This conversion relation does not have to be 1-to-1 correspondence. For example, we can say that a list implementation C_l and a DAG implementation C_d are convertable, i.e., $C_l \sim C_d$, if C_l and C_d have the same quantum registers and C_l is a topological sorting of C_d .

We can then use forward simulation [14] to show that the relation \sim is valid and the conversion is sound. Two representations D_a and D_c of the same data D can be safely converted if and only if the simulation diagram holds as shown in ??. The simulation diagram says that, starting from two related states D_a and D_c , the resulting states D'_a and D'_c by applying any valid transformation tmust still be related. Note that the transformation t may be implemented differently for different representations.



Fig. 7. The simulation diagram defines the condition in which data representations can be converted safely.

Take the conversion between the Bloch sphere representation and the qubit state vector representation as an example. For single qubit optimizations, IRs of qubits (and 1-qubit gates) are often expanded to the state vector (matrix) representation. Further, it will be transformed to the Bloch sphere representation. Specifically, Bloch sphere representation (θ,ϕ) (see §2.1) is a projection of a general qubit state vector $|\psi\rangle = e^{i\gamma}\cos(\theta 2)\,|0\rangle$ $e^{i\gamma}e^{i\phi}\sin(\theta 2)\,|1\rangle$, where the global phase γ of a qubit state $|\psi\rangle$ is omitted. If we use this projection as the conversion relation, this relation can be written as the following Python code:

def Bloch_rep(gamma, theta, phi): return (theta, phi)

However, the simulation diagram in Fig. 7 does not hold for this relation when the transformation *t* is tensor_product

or any other multi-qubit operations. The simulation diagram breaks because the untracked phase γ will induce a 2-qubit phase gate (Controlled Z rotation) between qubits beyond the 1-qubit case. This relative phase change will induce non-trivial quantum computation that is not revealed in the Bloch representation. To address this issue, in CertiQ, we explicitly exclude conversions between the Bloch sphere representation and other representation for cases beyond 1 qubit. CertiQ used this conclusion to detect a severe bug in Qiskit (see §8.1).

6 The CertiQ Synthesizer

The CertiQ synthesizer aims to provide language-level support for writing, specifying, and maintaining compiler passes. It consists of two components: a parser that parses the annotated user code into verification conditions and a wrapper library for user code to run in Qiskit.

6.1 Generating Verification Conditions

The CertiQ interface is a Python-like language (supporting branches, loops, and function calls) for writing compiler passes with annotations (see Appendix ??). Because the SMT solver in the CertiQ verifier does not support branch statements and loops that are widely used in compiler passes, the synthesizer has to parse the annotated code into verification conditions (VCs) that are acceptable by the verifier.

Branch statements. The CertiQ synthesizer expands all branch statements. The verification condition of a branch is expanded into two separate VCs: one for each branch. The "true" branch condition will be added to the list of preconditions for a "true" branch implementation while negation of the branch condition will be added to the list of preconditions for the "false" branch. These preconditions are then used to generate further VCs. Note that CertiQ requires that all branch conditions must be representable as SMT formulas to enable the verification.

Although this expansion approach may lead to an exponential number of VCs, fortunately, the number of branches remains tractable in Qiskit compiler passes. For all 26 passes that we have verified, the number of branches is at most five.

Loop statements. Loops are unavoidable in compiler implementations, but SMT solvers cannot handle variable-length loops. Thus, we must provide additional information, such as loop invariants. Fortunately, in this domain-specific environment (a quantum compiler), this problem can be easily and practically solved as loops in quantum compilers often follow fixed patterns. CertiQ provides three loop templates as library functions that

take the loop body as an argument. We found these three loop templates can cover most of the Qiskit compiler passes. For example, iterate_all_gates(circ, func) is one template for loops that iterates over all the gates in circ and applies the same loop body func to each gate.

To synthesize such a loop template from the original implementation, CertiQ requires users to specify the variable name in the loop body that should be mapped to the circ argument of iterate_all_gates(circ, func):

```
for gate in qcirc.gate_list:
    #@ circ: new_qcirc
    ... # loop body generates new_qcirc with gate
```

Loop templates provided by CertiQ pre-define loop invariants as pre- and postconditions about the loop body. In the below iterate_all_gates example, this loop template maintains an optimized version of a prefix of the original circuit while adding new gates one by one. The invariant should be that the circuit referred to as new_circ within the loop should be equivalent to the first i gates in the original circuit at i-th iteration of the loop. This loop template is written as follows:

```
def iterate_all_gates(circ, func):
    # subgoal
   assertion.push()
    i = Int("i")
   n = circ.size()
    cur_circ = QCircuit()
    assertion(i >= 0)
    assertion(i + 1 < n)
    assertion(equivalent_part(cur_circ, circ, i))
    new_circ = func(cur_circ, circ[i])
    certiq_prove(equivalent_part(new_circ, circ, i+1))
    assertion.pop()
    ret_dag = DAG()
    assertion(
        equivalent_part(ret_circ, circ, circ.size()))
    return ret_circ
```

We can see that <code>iterate_all_gates()</code> defines loop invariants as pre- and postconditions of the loop body stored as func. In the verification process, when CertiQ invokes this loop template, it will generate and try to prove the subgoal that when the current new_circ (represented by cur_circ in the specification) is equivalent to the first i gates of circ before the i-th iteration, the new_circ after this iteration must be equivalent to the first i 1 gates of circ. The specification states that under the preconditions, the result of the loop is a circuit that is equivalent to circ.

The other two loop templates provided by CertiQ are (1) while_gate_remaining() that is used in transformation passes such as lookahead_swap, and (2) collect_runs() that is used in passes such as optimize_lq_gate (§8.1). Together with iterate_all_gates, these three templates help CertiQ prove all loops in the 26 passes of Qiskit.

External function calls. For third party libraries and complicated functions using unsupported language features or data structures, CertiQ allows the programmer to label the function as an external function and specify its behavior using the "@external" decorator. The synthesizer will add the specification of an external function to the precondition list of programs invoking that external function. External functions will not be verified by CertiQ with respect to their specifications and, thus, are in our trusted computing base (TCB).

6.2 Generating Execution Code

In CertiQ, compiler passes rely on the verified CertiQ library, thus not directly compatible with the Qiskit framework. To generate compiler passes that can be integrated into Qiskit, CertiQ provides a Qiskit wrapper for CertiQ compiler passes that utilizes the data conversion library provided by the verified CertiQ library. The Qiskit wrapper performs the following steps to incorporate CertiQ passes into the Qiskit compilation process:

1) it converts the input DAG circuit from the Qiskit compilation flow to the OpenQASM IR; 2) then it invokes the CertiQ pass and receives the compiled circuit from the CertiQ pass; 3) it converts the compiled CertiQ circuit to the corresponding DAG circuit. With these steps, the Qiskit wrapper allows CertiQ integration into Qiskit.

7 The CertiQ Verifier

The CertiQ verifier generates proof obligations in the form of SMT formulas and invokes Z3 to automate the proof.

Generating proof obligations. In CertiQ, users do not need to explicitly provide specifications to the verifier as in other automated verification frameworks such as Yggdrasil [27]. Instead, CertiQ will load the pre-defined proof obligations of all seven types of compiler passes. For example, for all six types of compiler passes (excluding the analysis passes), we specify a proof obligation that the input and output circuits are equivalent through the test() method:

```
class TransformationPass():
    @classmethod
    def test(cls):
        optimizer = cls()
        init_circ = QCircuit()
        out_circ = optimizer.run(init_circ)
        certiq_prove(equivalent(out_circ, init_circ))
        print(cls.__name__ + " verified")
```

In the above test() method, CertiQ first generates symbolic circuits init_circ to represent the input quantum circuits, then symbolically executes the pass implemenation through optimizer.run, and finally attempts to verify the proof obligations of circuit equivalence. When

users implement a customized, device-independent transformation pass, they can use the TransformationPass virtual class as parent class to guide the generation of proof obligations:

```
class MyOwnPass(TransformationPass):
    #implementation omitted
    #...
```

Verification engine. Our verification engine is similar to that of Alive [13] and Yggdrasil [27] and maintains a stack of proof obligations. One difference is that CertiQ uses ArrayEx (Theory of Array) but Alive and Yggdrasil uses BV or QF BV (quantified/quantifier-free bitvector) theories. A proof obligation is a precondition list paired with a claim list meaning that the list of claims should hold under the list of preconditions. At the beginning, the preconditions and the claims of a function will be pushed onto the stack as a proof obligation. The CertiQ verification engine will keep popping the top proof obligation from the stack until it becomes empty. The claims of a function will automatically unfold through symbolic execution. When executing a specification, the engine will add the guarantees in the specification to the precondition list of the current proof obligation. If the specification contains preconditions, the verification engine will create a new proof obligation where the precondition list is the current precondition list, and the claim list holds this precondition of the specification. Such a new obligation will then be pushed into the stack. Once a proof obligation is fully unfolded, the verification engine will use Z3 to check whether the list of claims holds under the list of preconditions.

8 Case Studies

After introducing all of the technical details, we present two case studies to show how the CertiQ framework can detect quantum-specific bugs in the Qiskit compiler.

8.1 The optimize_lq_gate pass

We first focus on the verification of the <code>optimize_lq_gate</code> pass and show that, using CertiQ, we can reveal bugs that only arise in quantum software.

We verify the re-implemented optimize_lq_gate pass using the merge_lq_gate method. This pass collapses a chain of single-qubit gates into a single, more efficient gate [16], to mitigate noise accumulation. It operates on u_1, u_2, u_3 gates, which are native gates in the IBM devices. These gates can be naturally described as linear operations on the Bloch sphere, for example, u_1 gates are rotations with respect to the Z axis. For clarity, we list their matrix representations in Table 1.

The optimize_lq_gate pass has two function calls. First, it calls the collect_runs method to collect groups of consecutive u_1 , u_2 , u_3 gates. Then it calls

$$u_1(\lambda) = \begin{pmatrix} 1 & 0 \\ 0 & e^{i\lambda} \end{pmatrix}, \quad u_2(\phi, \lambda) = \frac{\sqrt{2}}{2} \begin{pmatrix} 1 & -e^{i\lambda} \\ e^{i\phi} & e^{i(\lambda\phi)} \end{pmatrix}$$
$$u_3(\theta, \phi, \lambda) = \frac{\sqrt{2}}{2} \begin{pmatrix} \cos(\theta) & -e^{i\lambda}\sin(\theta) \\ e^{i\phi}\sin(\theta) & e^{i(\lambda\phi)}\cos(\theta) \end{pmatrix}$$

Tab. 1. Matrix representation of physical gates u_1 , u_2 and u_3 . u_1 is a Z rotation on the Bloch sphere.

merge_1q_gate to merge the gates in each group. merge_1q_gate (Fig. 8) first transforms the single qubit gates from the Bloch sphere representation to the unit quaternion representation [8], then the rotation merges are performed in that representation.

As described in Section 5, conversion between these two representations allow only single-qubit operations to adhere to the simulation diagram. However, in Qiskit, all gates can be modified with a c_i f or q_i f method to condition its execution on the state of other classical or quantum bits. When the transpiler pass attempts to optimize these conditional gates, it can lead to an incorrect circuit. For this reason, in the implementation of this pass, we have to include that $gatel.q_i$ = False and $gatel.c_i$ f == False unless both are controlled and the control bits are the same.

The bug described above, which relates to how quantum circuit instructions can be conditioned, have been observed in Qiskit in the past [23, 29]. In the absence of rigorous verification like in this work, such bugs are hard to discover. In practice, this is usually done via extensive randomized testing of input and output circuits, which does not provide any guarantee of finding faulty code. The results here demonstrate that our *forward simulation* technique for merge_1q_gate is effective for detecting quantum-related bugs.

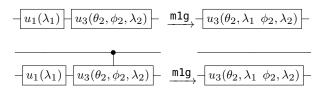


Fig. 8. Correct execution (top) and incorrect execution (bottom) of merge_1q_gate.

8.2 commutation passes

commutation_analysis and commutative_cancellation are a pair of compiler passes that optimize Qiskit DAG-Circuits using the quantum commutation rules and the cancellation rules pictured in Fig. 6. First,

commutation_analysis transforms the quantum circuit

to a representation called commutation groups [26] where nearby gates that commute with each other are grouped together. Next,

commutative_cancellation performs cancellation inside the newly formed groups. In Fig. 9, we give a working example.

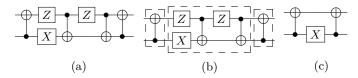


Fig. 9. A working example of commutation_analysis and commutative_cancellation. (a) The un-optimized circuit, (b) commutation_analysis forming the commutation groups, and (c) commutative_cancellation cancels self-inverse gates inside groups.

We find two bugs when re-implementing these two passes. First, the commutation group can be viewed as another representation of the quantum circuit. However, when we try to convert the symbolic quantum circuit representation to the commutation group representation defined in the commutation_analysis, we find that the commutation group representation does not satisfy the simulation diagram defined in Section 5. We found this violation comes from the fact that the commutation relation is in general not transitive. For example, if we denote the commutation relation as \sim and there is 3 quantum gates, A, B, C where $A \sim B, B \sim C$, then $A \sim C$ is not guaranteed to be true. For this reason, gates with pairwise commutation relations cannot be grouped together. We propose two solutions to this bug. First, we can make sure the circuits that these passes operate on have a limited gate set where \sim is indeed transitive. For example, in the gate set {CX, X, Z, H, T, u_1, u_2, u_3 }, \sim is transitive. Second, we can use a new algorithm that does not assume transitivity.

8.3 routing passes

For routing passes, there are three proof obligations for swap passes:

- The pass must be semantics preserving.
- The output DAGCircuit of the pass must conform to the coupling map of the physical device.
- The pass must terminate.

The first proof obligation is same with all other passes. For the second proof obligation that ensures the pass correctly accomplishes its goal of transforming the circuit to match device coupling constraints, we must verify that every 2-qubit gate in the output circuit operates on two neighboring physical qubits. For the third proof obligation, CertiQ does not attempt to find a complete solution because it is undecidable. Instead, CertiQ aims

to provide sound termination analysis for practical implementations. First, CertiQ concretizes the problem to verify the termination of passes with an input circuit of bounded depth on a given coupling map by switching to the bitvector model in the Z3 SMT solver. Termination can be proved by constructing strictly monotonic functions in a finite domain. For program states that are not in a loop or a recursive function, the program counter is a monotonic function to provide a termination guarantee. For variable-length loops and while loops, CertiQ allows users to provide a monotonic function, for example,

```
gates_remaining = circ.gate_list()
while gates_remaining != 0:
# @mono: -gates_remaining.size
... # implementation code
```

Then in the backend SMT solver in the verifier solves for the circuit input that keeps <code>gates_remaining.size</code> unchanged and gives it as a counter example.

We verified two routing passes: basic_swap, lookahead_swap. We report that all two passes comply with the first two proof obligations. However, we find a counter-example circuit on coupling map of the IBM 16 qubit device, where the lookahead_swap pass does not terminate on (see Fig. 10). The lookahead_swap pass greedily finds the next best 4 swap gates to minimize the total distance of the unmapped 2-qubit gates. However, the counter example we found shows that the 4 swap gates can cancel through applying the swap rules in Fig. 6 and gate_remaining.size will not update. This bug can be fixed by introducing randomization to break



Fig. 10. (left) A counter-example generated by CertiQ that shows Qiskit's lookahead_swap pass does not always terminate on the IBM 16 qubit device. (right) The coupling map of the IBM 16 qubit device. Arrows indicate available CNOT directions (which does not affect the swap insertion step).

9 Evaluation

In CertiQ, we implemented 26 out of 30 compiler passes from Qiskit. For several passes, such as routing passes, we wrote two versions, one calling the verified CertiQ transformation library to rewrite circuits, the other directly modifying the input circuits. All implementations of the 26 passes can be verified successfully and all the generated Qiskit passes passed the regression tests provided by Qiskit. The 30 passes are listed in Qiskit v0.192 website (the number becomes 42 passes in a recent update of Qiskit v0.200 during the submission). Among all 30 passes, 4 passes that we do not verify are: StochasticSwap,

FixedPoint, DAGFixed Point, CrosstalkAdaptiveSchedule, which either include data structures we cannot support or are meta-optimizations. For example, FixedPoint is a compiler pass that controls the execution of another compiler pass and repeatedly executes that pass until two consecutive compilation gives the same result (thus, reaches a "fixed point"). We evaluated CertiQ based on the implementions of the 26 verified passes.

Automation level. CertiQ is mostly automated: when writing CertiQ compiler passes, the only additional verification effort is to write annotations for generating loop invariants (not the loop invariants themselves), as well as for external functions. Programmers will have to learn the CertiQ interface, which, however, is a limited burden to programmers who are already familiar with Qiskit.

Verification performance. For all compiler passes written with high-level transformation functions in the CertiQ library, their verification can finish within seconds. For passes that only apply low-level rewriting rules, their verification can be much slower than the ones using using high-level transformation functions but can still finish within one minute.

10 Related work

Quantum programming environments with a verifier. Several quantum programming environments support the verification of quantum programs running on them. For example, in the QWire quantum language [24, 25], programmers can use the embedded verifier based on the Coq proof assistant [5] to create mechanized proofs for their programs. The $Q |SI\rangle$ programming environment [12] allows users to reason about their programs written in the quantum while-language with quantum Floyd-Hoare logic [31]. In contrast to CertiQ, these environments require expertise both in quantum computing and mechanized verification to manually write proofs in proof assistants. Besides, these verifiers are built for verifying quantum programs rather than compiler passes to transform quantum programs.

Verified quantum-related compilers. Previous studies on compiler verification for reversible circuits [2], ancillae uncomputation [24] and compiler optimizations [9] utilize interactive theorem provers such as F* [17] and Coq [5] to conduct manual proofs, which do not provide an extensible interface for developers to verify future extensions with a low proof burden. In contrast, the CertiQ verification framework allows developers to write new compiler passes and automate their verification.

Algorithms to perform efficient quantum circuit equivalence checking have been discussed from the view of quantum algorithms [30], quantum communication protocols [4], and verification of compilation [1]. However,

while powerful, these checking algorithms are too complicated for use in automated manner like what is possible with CertiQ verification.

Push-button verification in classical computing. Push-button verification has been applied to building verified compilers, file systems, OS kernels, and system monitors [20, 21, 27]. Our technical choice and many of the verification ideas are heavily influenced by these previous works. However, these systems cannot support variable-length loops, calculus of quantum circuit equivalence, and our contract-based reasoning.

11 Conclusion

We presented CertiQ, a verification framework that, for the first time, enables the mostly automated verification for real-world quantum compiler passes. CertiQ introduces the quantum circuit calculus to efficiently check the equivalence of quantum circuits and provides a verified library for writing new compiler passes and modularizing their proofs. Using CertiQ, we have successfully verified 26 (out of 30) passes of Qiskit, the most widely used Quantum compiler, and detected several quantum-specific bugs in the original Qiskit implementation. The approach we establish with CertiQ paves the way for end-to-end verification of a complete quantum software toolchain, an important step towards practical near-term quantum computing.

References

- Matthew Amy. Towards Large-scale Functional Verification of Universal Quantum Circuits. *Electronic Proceedings in Theoretical Computer Science*, 287:1–21, jan 2019.
- [2] Matthew Amy, Martin Roetteler, and Krysta M. Svore. Verified Compilation of Space-Efficient Reversible Circuits. In Computer Aided Verification, pages 3–21. International Conference on Computer Aided Verification, 2017.
- [3] F Bloch. Nuclear Induction. Phys. Rev., 70(7-8):460-474, oct 1946.
- [4] Juan Carlos Garcia-Escartin and Pedro Chamorro-Posada. Equivalent Quantum Circuits. Technical report, Universidad de Valladolid, Dpto. Teoria de la Senal e Ing., 2011.
- [5] The Coq Development Team. The Coq Reference Manual, version 8.4, August 2012. Available electronically at http://coq.inria.fr/doc.
- [6] Andrew W Cross, Lev S Bishop, John A Smolin, and Jay M Gambetta. Open quantum assembly language. arXiv preprint arXiv:1707.03429, 2017.
- [7] Leonardo De Moura and Nikolaj Bjørner. Z3: An efficient SMT Solver. In *International Conference on Tools and Algorithms* for the Construction and Analysis of Systems, volume 4963 LNCS, pages 337–340, 2008.
- [8] Philippe Gille and Tamas Szamuely. Central Simple Algebras and Galois Cohomology. Cambridge University Press, 2009.
- [9] Kesha Hietala, Robert Rand, Shih-Han Hung, Xiaodi Wu, and Michael Hicks. Verified Optimization in a Quantum Intermediate Representation. arxiv, apr 2019.

- [10] Chris Lattner and Vikram Adve. LLVM: A Compilation Framework for Lifelong Program Analysis & Transformation. Technical report, UIUC, 2003.
- [11] Xavier Leroy. Formal verification of a realistic compiler. Communications of the ACM, 52(7):107–115, 2009.
- [12] Shusen Liu, Xin Wang, Li Zhou, Ji Guan, Yinan Li, Yang He, Runyao Duan, and Mingsheng Ying. Q| SI?: A quantum programming environment. In Lecture Notes in Computer Science (including subseries Lecture Notes in Artificial Intelligence and Lecture Notes in Bioinformatics), volume 11180 LNCS, pages 133–164. Springer Verlag, 2018.
- [13] Nuno P. Lopes, David Menendez, Santosh Nagarakatte, and John Regehr. Provably correct peephole optimizations with alive. In Proceedings of the 36th ACM SIGPLAN Conference on Programming Language Design and Implementation, PLDI '15, page 22–32, New York, NY, USA, 2015. Association for Computing Machinery.
- [14] Nancy Lynch and Frits Vaandrager. Forward and backward simulations. *Information and Computation*, 121(2):214–233, 1995
- [15] D Maslov, G W Dueck, D M Miller, and C Negrevergne. Quantum Circuit Simplification and Level Compaction. IEEE Transactions on Computer-Aided Design of Integrated Circuits and Systems, 27(3):436–444, mar 2008.
- [16] David C. McKay, Thomas Alexander, Luciano Bello, Michael J. Biercuk, Lev Bishop, Jiayin Chen, Jerry M. Chow, Antonio D. Córcoles, Daniel Egger, Stefan Filipp, Juan Gomez, Michael Hush, Ali Javadi-Abhari, Diego Moreda, Paul Nation, Brent Paulovicks, Erick Winston, Christopher J. Wood, James Wootton, and Jay M. Gambetta. Qiskit Backend Specifications for OpenQASM and OpenPulse Experiments. arXiv, sep 2018.
- [17] Microsoft. F*, 2016.
- [18] Prakash Murali, Jonathan M. Baker, Ali Javadi-Abhari, Frederic T. Chong, and Margaret Martonosi. Noise-Adaptive Compiler Mappings for Noisy Intermediate-Scale Quantum Computers. pages 1015–1029. Association for Computing Machinery (ACM), 2019.
- [19] Prakash Murali, David C. Mckay, Margaret Martonosi, and Ali Javadi-Abhari. Software mitigation of crosstalk on noisy intermediate-scale quantum computers. In Proceedings of the Twenty-Fifth International Conference on Architectural Support for Programming Languages and Operating Systems, ASPLOS '20, page 1001–1016, New York, NY, USA, 2020. Association for Computing Machinery.
- [20] Luke Nelson, James Bornholt, Ronghui Gu, Andrew Baumann, Emina Torlak, and Xi Wang. Scaling symbolic evaluation for automated verification of systems code with serval. In Proceedings of the 27th ACM Symposium on Operating Systems Principles, SOSP '19, pages 225–242, New York, NY, USA, 2019. ACM.
- [21] Luke Nelson, Helgi Sigurbjarnarson, Kaiyuan Zhang, Dylan Johnson, James Bornholt, Emina Torlak, and Xi Wang. Hyperkernel: Push-button verification of an os kernel. In Proceedings of the 26th Symposium on Operating Systems Principles, SOSP '17, pages 252–269, New York, NY, USA, 2017. ACM.
- [22] Michael A. Nielsen and Isaac L. Chuang. Quantum Computation and Quantum Information: 10th Anniversary Edition. Cambridge University Press, New York, NY, USA, 10th edition, 2011.
- [23] Qiskit bug report, 2018. Available at https://github.com/ Qiskit/qiskit-terra/issues/1871.

- [24] Robert Rand, Jennifer Paykin, Dong-Ho Lee, and Steve Zdancewic. ReQWIRE: Reasoning about Reversible Quantum Circuits. arXiv e-prints, page arXiv:1901.10118, Jan 2019.
- [25] Robert Rand, Jennifer Paykin, and Steve Zdancewic. QWIRE Practice: Formal Verification of Quantum Circuits in Coq. Electronic Proceedings in Theoretical Computer Science, 2018.
- [26] Yunong Shi, Nelson Leung, Pranav Gokhale, Zane Rossi, David I. Schuster, Henry Hoffmann, and Frederic T. Chong. Optimized Compilation of Aggregated Instructions for Realistic Quantum Computers. In ASPLOS, Providence, Rhode Island, 2019.
- [27] Helgi Sigurbjarnarson, James Bornholt, Emina Torlak, and Xi Wang. Push-Button Verification of File Systems via Crash Refinement. In the Proceedings of the 12th USENIX Symposium on Operating Systems Design and Implementation (OSDI, 2016.
- [28] Kartik Singhal, Robert Rand, and Michael Hicks. Verified translation between low-level quantum languages. The First International Workshop on Programming Languages for Quantum Computing, jan 2020.
- [29] Qiskit Terra Github issue page, 2018. Available at https://github.com/Qiskit/qiskit-terra/issues.
- [30] George F. Viamontes, Igor L. Markov, and John P. Hayes. Checking equivalence of quantum circuits and states. In Georges G E Gielen, editor, ICCAD. IEEE, 2007.
- [31] Mingsheng Ying. Floyd-hoare logic for quantum programs. ACM Transactions on Programming Languages and Systems, 33(6):1-49, dec 2011.