A SAVITSKY–GOLAY FILTER FOR SMOOTHING ADAPTIVE FINITE ELEMENT COMPUTATIONS

TEODORO COLLIN*, GORDON KINDLMANN[†], AND L. RIDGWAY SCOTT[‡]

Key words. Finite Element Methods, smoothness-increasing accuracy-conserving filter, Savitzky–Golay filter, smoothing

AMS subject classifications. 65N30, 65D10, 65N15

Abstract. The smoothing technique of Savitzky and Golay is extended to data defined on multidimensional meshes. We define a smoothness-increasing filter that is inspired by the smoothness-increasing, accuracy-conserving (SIAC) filters. Given the genealogy of the proposed smoother, we refer to it as SISG, for smoothness-increasing, Savitzky–Golay. SISG is easily applied to finite-element computations on adaptive meshes. It can be applied effectively both for visualization and data analysis where the underlying approximations are discontinuous.

1. Introduction. In finite element computations, many problems are best solved with non-smooth functions, but many post-processing tasks require continuous or smooth data. Since post-processing tasks also require some sort of fidelity with the original simulation data, post-processing tasks require smothers that conserve the accuracy of simulations. The smoothness increasing and accuracy conserving filters (SIAC) [12, 19, 24, 16] have been proven to achieve these aims for a limited variety of geometries via a complicated convolution. In a signal processing context, the Savitzky–Golay filter can achieve similar aims on a regularly spaced sequence via a convolution that can be identified with a collection of local least squares problems [31]. In this work, we merge the ideas of Savitzky and Golay and the SIAC methods to develop a new smoother for finite element computations that requires limited mesh assumptions and implementation effort. Merging SIAC and Savitzky–Golay ideas, we call the method SISG.

In particular, SISG conserves accuracy and smooths data just like the SIAC filters, but SISG smoothes via an orthogonal projection similar to that of Savitzky–Golay. Since SISG is based on L^2 projection and since many automated finite elements systems (such as FEniCS [21] or Firedrake [29]) readily provide many useful L^2 projections, SISG is easy to implement. Further, SISG relies on typical mesh geometry assumptions so SISG is especially applicable to highly refined and irregular meshes such as those arising from adaptive methods [6, 16]. In contrast, SIAC requires non-trivial implementation effort beyond a typical finite element system and, although there are promising empirical studies of adaptive versions of SIAC [13], SIAC has only been verified for irregular meshes in certain circumstances [19]. The purpose of this paper is to provide the theoretical basis for SISG and to explore it more critically and genealogically.

The approach of Savitzky and Golay [31, 32] to data smoothing involves fitting data via least squares to a polynomial in a window of fixed size. It is applied to data values y_i corresponding to time (or other variable) points x_i that are spaced uniformly, that is, $x_i = ih$ for some h > 0. Using the method of least squares, a polynomial P of degree k is chosen so that the expression

$$\sum_{i=1}^{r} (y_i - P(x_i))^2$$

is minimized over all polynomials of degree k. A major result of [31] was the identification of the least squares processes and subsequent evaluation of approximations as being equivalent to a convolution with a discrete kernel of finite extent in each case. An even more efficient algorithm in the cubic case was explored in [32]. Least-squares approaches in the context of signal processing was compared with interpolation in [36] with a special emphasis on theoretical tools developed originally for the finite element method [34]. See also [37]. The polynomial P can be used in various ways: providing an approximation to the data at some point in the window x_1, \ldots, x_r , or a derivative at such a point, or a second derivative, and so forth.

The SIAC filters derive from the work of Bramble and Schatz [2] and Thomée [35] who realized that higherorder local accuracy could be extracted by averaging finite element approximations. In particular, Thomée [35] proved his results via examining the oscillation in the error and the impact of B-spline kernels on this error oscillation. This was further developed in the context of finite element approximations of hyperbolic equations [6]. It was also realized that this approach could be extended to compute accurate approximations to derivatives

1

^{*} The University of Chicago, Chicago, Illinois 60636, USA; email:teoc@mit.edu; current address, MIT

[†] Department of Computer Science, The University of Chicago, Chicago, Illinois 60637, USA; email: glk@uchicago.edu

[‡] The University of Chicago, Chicago, Illinois 60637, USA; email: ridg@uchicago.edu

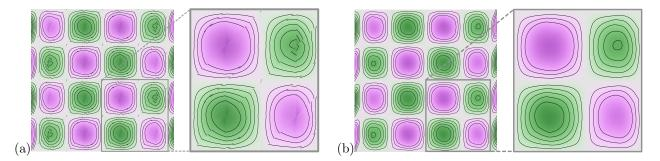


FIG. 1. x-derivative of solution: (a) before filtering, (b) after filtering. A zoomed view is provided to facilitate comparisons within and between figures.

even when the original finite elements are discontinuous [30]. Thus, the SIAC (smoothness-increasing accuracyconserving) filters [12, 19] were developed

- 1. to smooth discontinuities in functions or their derivatives and
- 2. to extract extra accuracy associated with error oscillation in certain settings.

SIAC achieves its goals via convolution with a localized kernel, generated via B-Splines. When meshes are irregular, this can pose certain difficulties as the relationship between the extents of mesh elements and the design of the kernels is critical [19, 13, 20]. Moreover, many problems lacking solution regularity simultaneously feature limited error oscillations and highly irregular meshes used to resolve the solution to high accuracy [33].

In this work, we utilize the original idea of Savitzky and Golay [31] to smooth or differentiate data defined via a finite element representation on a multidimensional mesh M_h , where h measures in some way the size of the mesh elements. Our method achieves goal 1. of SIAC filters, without any assumption of error oscillation. This is illustrated in Figure 1 where we apply our approach to smooth the derivative of a standard finite-element approximation. Our filter does not appear to achieve goal 2., but it does apply with highly refined meshes. It is "accuracy conserving" in a certain sense, so the term SIAC still is applicable, but it is not "accuracy improving" in the sense of [2, 35, 6]. Thus we introduce a different acronym for the technique introduced here, SISG, for smoothness increasing Savitzky–Golay.

Although we have borrowed from the SIAC and Savitzky–Golay ideas, what we propose is fundamentally different and has a different application domain. Our domain is highly refined meshes. The original SIAC and Savitzky–Golay techniques are closely associated with regular meshes. Further, both techniques are also computed with convolution. On a highly refined mesh, different scales are required, as opposed to convolution with a fixed mesh size. Moreover, convolution on a nonuniform mesh requires the careful and costly construction of a regular mesh overlayed on the nonuniform mesh [13]. The method we propose utilizes a global projection scheme for efficiency, ease of use, and elegance. Another distinction from the Savitzky–Golay method is that our approach works at the level of functions rather than data points. Given a nonsmooth function, we produce smoother functions. This has several advantages with regard to visualization and data extraction techniques.

Additionally, although we focus on merging SIAC and Savitzky–Golay in this work, we suspect other connections may emerge. For instance, the Savitzky–Golay approach of using discontinuous polynomials for local approximation to define smoothed data is similar to what is done in Clément Interpolation [5]. Similarly, SIAC has recently been connected to the theory of quasi-interpolation, which then relates in a number of ways to splines used to generate other convolution-based, least-squares processes [8, 36]. We also provide a similar disclaimer for our choice of applications; we will focus on visualization as an application, but smoothing has many applications. For instance, an intriguing application lies in residual-based error estimators [9].

1.1. Sobolev spaces. To quantify the notions of smoothness and accuracy in SIAC, Sobolev spaces are used, defined as follows. Let $\Omega \subset \mathbb{R}^n$ be a domain of interest, and define

$$||u||_{L^2(\Omega)} = \left(\int_{\Omega} |u(x)|^2 dx\right)^{1/2}$$

for a scalar or vector-valued function u. Let ∇^m denote the tensor of m-th order partial derivatives. Then

$$||u||_{s} = \sum_{m=0}^{s} |||\nabla^{m}u|||_{L^{2}(\Omega)},$$

where |T| denotes the Euclidean norm of a tensor T of arity α , thought of as a vector of dimension n^{α} . Define $H^{s}(\Omega)$ to be the set of functions whose derivatives of order up to s are square integrable, that is, such that $||u||_{s} < \infty$. Note that $||u||_{0} = ||u||_{L^{2}(\Omega)}$. More generally, we write

$$||T||_s = \sum_{m=0}^s ||\nabla^m T||_{L^2(\Omega)},$$

for a tensor-valued function T. Note that for a tensor T of arity α , $\nabla^m T$ is a tensor of arity $\alpha + m$. These norms can be extended to allow non-integer values of s [3].

1.2. Approximation on meshes. Suppose that $\Omega \subset \mathbb{R}^n$ is subdivided in some way by a mesh M_h (e.g., a triangulation, quadrilaterals, prisms, etc.). Suppose further that W_h is a finite element space defined on M_h and that $u_h \in W_h$ is some approximation to a function $u \in H^s(\Omega)$. In many cases [3], an error estimate holds of the form

(1.1)
$$\|u - u_h\|_{L^2(\Omega)}^2 \le C \sum_e h_e^{2(k+1)} \|\nabla^{k+1} u\|_{L^2(e)}^2.$$

The approximation u_h could be defined by many techniques, including Galerkin approximations to solutions of partial differential equations [19]. The approximation u_h can be a vector, or tensor, and it could for example come from taking the gradient of a finite-element approximation. The SIAC objective is to create an operator Π_h that maps u_h into a smoother space V_h in a way that maintains this accuracy:

(1.2)
$$\|u - \Pi_h u_h\|_{-t} \le Ch^{s+t} \|u - u_h\|_s, \ 0 \le t \le t_0,$$

where $\|v\|_s$ denotes the norm in $H^s(\Omega)$, and when s is negative, the norm in H^s is defined by duality [3]. Moreover, provided that $V_h \subset H^{\tau}(\Omega)$ for $\tau > 0$, we will also be able to show that

(1.3)
$$\|u - \Pi_h u_h\|_{\tau} \le Ch^{s-\tau} \|u - u_h\|_s.$$

This means that the SISG filter $\Pi_h u_h$ can provide optimal-order approximations of derivatives of u, even though the space W_h from which u_h comes may harbor discontinuous functions.

We will define Π_h as the $L^2(\Omega)$ projection of W_h onto V_h . In this way, our proposed SIAC is very similar to the unified Stokes algorithm (USA) proposed in [25].

2. Savitzky-Golay as a projection. In order to see a Savitzky-Golay filter as a predecessor to our SISG, we must carefully examine the filter. Savitzky-Golay presumes a finite sequence, $\{x_i\}_{i=0}^M$, with a spacing parameter h > 0 that represents the spacing of sample locations. Savitzky-Golay aims to produce a smoother sequence $\{y_i\}_{i=0}^M$. Savitzky-Golay produces the sequence $\{y_i\}$ via evaluating polynomials produced via a sequence of local projections on particular subsequences of $\{x_i\}$ of length r in an inner product that we will now define.

First, given two sequences of real numbers f and g of length r, we define the inner product

(2.1)
$$(f,g)_r = \sum_{i=0}^r f_i g_i.$$

Then we extend this inner product to polynomials of degree k via

(2.2)
$$(P,Q)_{r,j} = \sum_{i=0}^{r} P((i+j)h)Q((i+j)h)$$

with j > 0. More precisely, the inner-products are defined on \mathbb{R}^r , and we think of the space of polynomials of degree k as a k + 1 dimensional subspace via the identification $f_i = P((i + j)h)$ for all $0 \le i \le r$. To be an inner-product on polynomials of degree k, we must have r > k, for otherwise a nonzero polynomial of degree k could vanish at all of the grid points.

The desired inner product then operates so that we can solve the following least squares problem: for a fixed sequence $\{z_i\}$ of length r and an integer j, find the polynomial P that minimizes

(2.3)
$$(P-z, P-z)_{r,j} = \sum_{i=0}^{r} (P((i+j)h) - z_i)^2.$$

Savitzky-Golay uses $(\cdot, \cdot)_{r,j}$ to produce $\{y_i\}$ from $\{x_i\}$ as follows. For each sub-sequence of $\{x_i\}$ of the form $\{x_{j+s}\}_{s=0}^{s=r} = \{z_{j,s}\}$, Savitzky-Golay uses least squares methods to find P_j that minimizes $(P_j - z_j, P_j - z_j)_{r,j}$. With the resulting sequence, $\{P_j\}$, Savitzky-Golay produces $y_j = P_j(c_j)$ where c_j is the median value of $\{(s+j)h\}_{s=0}^r$.

Savitzky-Golay is efficient because the least squares process given by (2.3) can be identified with a shift invariant projection, meaning the simultaneous application of the projection across all j can be identified as a convolution [27]. Indeed, Savitzky-Golay sometimes precomputes a projection via a QR factorization and then uses this projection to produce convolution coefficients [28].

However, although Savitzky-Golay is efficient because it can be a convolution, Savitzky-Golay was designed as a projection [31]. Indeed, we can see Savitzky-Golay as a single projection onto a single global space via turning each Savitzky-Golay window into a local inner product space $(\mathbb{R}^r, (\cdot, \cdot)_{r,j})$ for a window or cell j and then taking the cartesian product of these spaces over j. We can define a least squares problem on this global space and this problem would be equivalent to solving (2.3) for all j. Though it would be comparatively inefficient and a bit of a hack, we believe that many finite element packages could implement Savitzky-Golay in this manner.

Therefore, a Savitzky-Golay filtering could be applied to other inputs via a similar aggregation of related local projections. Savitzky-Golay has been viewed in this manner in order to create other filters in signal processing [26] and we will view it in this manner to produce smoothness increasing filters that unlike the previously mentioned SIAC filters use readily accessible elements of both finite element theory and implementation.

3. Least-squares projections for finite elements. We can define the projection Π_h from $L^2(\Omega)$ to V_h by

(3.1)
$$(\Pi_h u, v)_{L^2(\Omega)} = (u, v)_{L^2(\Omega)} \quad \forall v \in V_h.$$

This finite dimensional system of equations is easily defined and solved in automated systems [29, 33]. Although this requires the solution of a global system, it allows the use of general meshes, including highly graded meshes. It is convenient to restrict to ones that are nondegenerate, by which we mean that each element e of the mesh (simplex, cube, prism, etc.) has the following properties.

3.1. Mesh assumptions.

DEFINITION 3.1. Let D be a finite, positive integer. Let M_h be a family of meshes consisting of elements $e \in M_h$. For each $e \in M_h$, let ρ_e be the diameter of the largest sphere contained in e, and let h_e be the diameter of the smallest sphere containing e. We say that the family of meshes M_h is **nondegenerate** if there is a constant γ such that, for all h and e,

$$h_e \le \gamma \rho_e$$

and such that e is a union of at most D domains that are star-shaped [10] with respect to a ball of radius h_e/γ .

In most cases [3], D = 1, that is, the elements are star-shaped with respect to a ball. This holds, for example, if the elements are all convex. Thus the usual definition [3] is based just on (3.2). But we have allowed D > 1 for generality.

Note that the parameter h is not a single mesh size but rather a function defined on the mesh that prescribes the local mesh size. If the quantifiers guarding (3.2) are rearranged, so that

(3.3)
$$\max h_e \le \gamma \min \rho_e,$$

then we call the mesh quasi-uniform [3], and we can define a single mesh size $h = \max_e h_e$.

3.2. Approximation theory. For a nondegenerate family of meshes M_h , there is a constant C depending only on γ and D, such that, for all e and h, there is a polynomial P_e of degree k with the property

(3.4)
$$\|\nabla^m (u - P_e)\|_{L^2(e)} \le Ch_e^{k+1-m} \|\nabla^{k+1}u\|_{L^2(e)}$$

This is a consequence of the Bramble-Hilbert lemma [10]. It in particular demonstrates adaptive approximation using discontinuous Galerkin methods.

An estimate similar to (3.4) involving an approximation operator \mathcal{I}_h , called an interpolant, is well known for essentially all finite-element methods. Thus we make the following *hypothesis*:

(3.5)
$$\sum_{m=0}^{l} \sum_{e} h_{e}^{2m} \|\nabla^{m}(u - \mathcal{I}_{h}u)\|_{L^{2}(e)}^{2} \leq C_{I} \sum_{e} h_{e}^{2(k+1)} \|\nabla^{k+1}u\|_{L^{2}(e)}^{2}.$$

The constant C_I typically depends only on γ and D in Definition 3.1, but for generality we do not assume this. Note that we have apportioned the quantity h_e^{k+1-m} in (3.4) partly on the left and partly on the right in (3.5). This balancing act is arbitrary and could be done in a different way. But the thinking in (3.5) is that we have chosen the mesh so that the terms on the right-hand side of the inequality in (3.5) are balanced in some way. That is, we make the mesh size small where the derivatives of u are large.

For discontinuous Galerkin methods, we take $\mathcal{I}_h u|_e = P_e$ on each element $e \in M_h$, where P_e comes from (3.4). On a quasi-uniform [3] mesh of size h, (3.5) simplifies to

$$\sum_{m=0}^{t} h^{m} \|\nabla^{m}(u - \mathcal{I}_{h}u)\|_{0} \le Ch^{k+1} \|u\|_{k+1}.$$

The following can be found in [3] and other sources.

LEMMA 3.2. Let V_h consist of piecewise polynomials that include complete polynomials of degree k on each element of a nondegenerate subdivision of Ω , such as

- (t = 0) Discontinuous Galerkin (DG) (k > 0),
- (t = 1) Lagrange $(k \ge 1)$, Hermite $(k \ge 3)$, tensor-product elements $(k \ge 1)$,
 - (t = 2) Argyris $(k \ge 5 \text{ in two dimensions}),$

as well as many others. Then the hypothesis (3.5) holds with t and k as specified.

3.3. Estimates for the projection. We first show that the SISG filter provides good approximation to smooth functions.

THEOREM 3.3. Under the hypothesis (3.5), and in particular for the spaces V_h listed in Lemma 3.2, there is a constant C such that

(3.6)
$$\sum_{m=0}^{t} \sum_{e} h_{e}^{2m} \|\nabla^{m}(u - \Pi_{h}u)\|_{L^{2}(e)}^{2} \leq C \sum_{e} h_{e}^{2(k+1)} \|\nabla^{k+1}u\|_{L^{2}(e)}^{2}$$

for any nondegenerate family of meshes. The constant C depends only on γ and D in Definition 3.1 and the constant C_I in (3.5).

Proof. First of all, consider the case t = 0. In this case, the result to be proved is

(3.7)
$$\sum_{e} \|u - \Pi_{h} u\|_{L^{2}(e)}^{2} \leq C \sum_{e} h_{e}^{2(k+1)} \|\nabla^{k+1} u\|_{L^{2}(e)}^{2}.$$

Since the L^2 projection provides optimal approximation in L^2 , we find

$$\sum_{e} \|u - \Pi_h u\|_{L^2(e)}^2 = \|u - \Pi_h u\|_{L^2(\Omega)}^2 \le \|u - \mathcal{I}_h u\|_{L^2(\Omega)}^2.$$

Then the hypothesis (3.5) implies (3.7), which completes the proof in the case t = 0.

Using the triangle inequality and standard inverse estimates [3] for nondegenerate meshes, we have

(3.8)

$$\begin{aligned} \|\nabla^{m}(u - \Pi_{h}u)\|_{L^{2}(e)} &\leq \|\nabla^{m}(u - \mathcal{I}_{h}u)\|_{L^{2}(e)} + \|\nabla^{m}(\mathcal{I}_{h}u - \Pi_{h}u)\|_{L^{2}(e)} \\ &\leq \|\nabla^{m}(u - \mathcal{I}_{h}u)\|_{L^{2}(e)} + Ch_{e}^{-m}\|\mathcal{I}_{h}u - \Pi_{h}u\|_{L^{2}(e)} \\ &\leq \|\nabla^{m}(u - \mathcal{I}_{h}u)\|_{L^{2}(e)} + Ch_{e}^{-m}(\|u - \mathcal{I}_{h}u\|_{L^{2}(e)} + \|u - \Pi_{h}u\|_{L^{2}(e)}). \end{aligned}$$

Squaring and summing this over e, and using the hypothesis (3.5) yields

$$\sum_{e} h_e^{2m} \|\nabla^m (u - \Pi_h u)\|_{L^2(e)}^2 \le C \Big(\sum_{e} h_e^{2(k+1)} \|\nabla^{k+1} u\|_{L^2(e)}^2 + \|u - \Pi_h u\|_{L^2(e)}^2\Big),$$

with a possibly larger constant C. Using (3.7) and summing over m completes the proof. **QED**

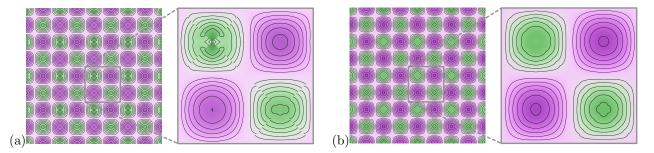


FIG. 2. Pressure in the solution of the Stokes equation: (a) standard Scott-Vogelius discontinuous pressure, (b) after filtering using SISG. A zoomed view is provided to facilitate comparisons within and between figures.

3.4. Estimates for the SISG filter. The following theorem justifies the SI part of SISG for Π_h .

THEOREM 3.4. Suppose that hypothesis (3.5) holds. Suppose V_h is a space as in Lemma 3.2. Under the assumption (1.1), we have

(3.9)
$$\sum_{m=0}^{t} \sum_{e} h_{e}^{2m} \|\nabla^{m}(u - \Pi_{h} u_{h})\|_{L^{2}(e)}^{2} \leq C \sum_{e} h_{e}^{2(k+1)} \|\nabla^{k+1} u\|_{L^{2}(e)}^{2}$$

The constant C depends only on γ and D in Definition 3.1 and the constant C_I in (3.5).

Proof. The proof is similar to that of Theorem 3.3. We write

$$u - \Pi_h u_h = u - \mathcal{I}_h u + \mathcal{I}_h u - \Pi_h u_h$$

The required estimate for $u - \mathcal{I}_h u$ is hypothesis (3.5). Using inverse estimates [3] for nondegenerate meshes, we find

(3.10)
$$h_e^{-m} \|\nabla^m (\mathcal{I}_h u - \Pi_h u_h)\|_{L^2(e)} \le C \|\mathcal{I}_h u - \Pi_h u_h\|_{L^2(e)} \\ \le C (\|u - \mathcal{I}_h u\|_{L^2(e)} + \|u - \Pi_h u_h\|_{L^2(e)}) .$$

Squaring and summing over e, and applying (3.5), the triangle inequality, and (3.6), yields

$$\sum_{e} h_{e}^{-2m} \|\nabla^{m} (\mathcal{I}_{h} u - \Pi_{h} u_{h})\|_{L^{2}(e)}^{2} \leq 2C \Big(\sum_{e} \|u - \mathcal{I}_{h} u\|_{L^{2}(e)}^{2} + \sum_{e} \|u - \Pi_{h} u_{h}\|_{L^{2}(e)}^{2} \Big)$$

$$\leq C' \Big(\sum_{e} h_{e}^{2(k+1)} \|\nabla^{k+1} u\|_{L^{2}(e)}^{2} + \sum_{e} \|u - \Pi_{h} u\|_{L^{2}(e)}^{2} + \sum_{e} \|\Pi_{h} (u - u_{h})\|_{L^{2}(e)}^{2} \Big),$$

$$\leq C'' \Big(\sum_{e} h_{e}^{2(k+1)} \|\nabla^{k+1} u\|_{L^{2}(e)}^{2} + \sum_{e} \|\Pi_{h} (u - u_{h})\|_{L^{2}(e)}^{2} \Big),$$

for appropriate constants C' and C''. Since Π_h is the $L^2(\Omega)$ projection,

$$\sum_{e} \|\Pi_h(u-u_h)\|_{L^2(e)}^2 = \|\Pi_h(u-u_h)\|_{L^2(\Omega)}^2 \le \|u-u_h\|_{L^2(\Omega)}^2$$

Thus applying (1.1) completes the proof. **QED**

4. Theoretical and Implementation comparison with SIAC. In this section, we will briefly compare the theoretical and implementation aspects of SIAC and SISG. In section 5.4, we give performance numbers for SISG on a highly refined mesh. Such problems lack the domain regularity necessary for the improved negative norm accuracy which underpins the AC aspect of SIAC filters.

As we have shown in the previous section, the key theoretical assumptions of SISG are staples of finite element theory [3]. In particular, the mesh geometry assumptions of Sec. 3.1 apply to many practical meshes, including many found in adaptive settings, whereas the story for SIAC is more complicated. Originally, SIAC was developed for uniform, translation invariant, or structured triangular meshes, but SIAC has and is being generalized to other geometric situations; see [13] for a recent overview. SIAC works under the following mesh geometry condition:

DEFINITION 4.1. Let $M \subset \mathbb{R}^n$ be a mesh. For each element, $e \in M$, define h_e to be the n-tuple of real numbers such that the *j*-th element is the maximum extent of *e* in the *j*-th coordinate direction. Then we say that M has an integer partitioning property if there is a fixed real number H > 0 and there exists for every $e \in M$ an integer tuple l_e such that $h_{e,i} = H/l_{e,i}$ for $1 \le i \le n$.

Definition 4.1 corresponds to Theorem 3.1 in [16] and can be more easily understood by examining Figure 5 in that paper. Definition 4.1 is the most general proven theoretical condition that we are aware of and it falls quite far from the generality found in many meshes covered by standard assumptions such as those in Definition 3.1. Outside of this condition, SIAC techniques have also been extended to meshes with periodic boundary conditions or to meshes in 1D [19, 18].

Beyond theory, SIAC has also been studied empirically and several studies suggest more general results via various means. For example, [13] proposes locally varying the characteristic length based on a simple indicator whereas [7] proposes using the local L^2 projection to transfer solutions on smoothly varying meshes (affine transformations of uniform meshes) to a locally uniform mesh. We can't comment on the theoretical results that these empirical studies might imply, but we can analyze the implementation aspects of SIAC and SIAC variants.

Unlike SISG, SIAC and SIAC variants (e.g. L-SIAC) require another layer of implementation that most FEM systems do not typically supply. In particular, both SIAC and L-SIAC require a convolution integral to be subdivided to avoid discontinuities created by both mesh element boundaries and the involved B-Spline kernels. In the L-SIAC case, the convolution integral is over a parametric curve that must subdivided at intersections with mesh element boundaries [13, 14]. Variants of SIAC disregard breaks caused by the B-Splines kernels, but these incur numerical crimes, meaning they are tools for specific computational situations (e.g. when subdividing as much as necessary is impossible) [23]. To our knowledge, these techniques don't fall out of existing FEM software in the same way that SISG or other techniques do. For instance, a potential L-SIAC pre-processing step for computing an adaptive characteristics length could be computed via tricks in UFL (e.g. using cell diameters and vertices [1]), but the (possibly implicit) creation of a new mesh for convolution integrals will require software that does not currently ship with many FEM packages.

5. Applications. There are situations in which a finite-element approximation, or its derivative, is naturally discontinuous. The SIAC-like operator proposed here is then essential if we want to visualize the corresponding approximations accurately. We consider three examples in which the choice of the approximation space W_h is dictated by the structure of the problem. Switching to a smoother space may give suboptimal results, so we are forced to deal with visualization of discontinuous objects.

5.1. Derivatives of standard Galerkin approximations. Many standard finite element approximations [3, 33] use continuous (but not C^1) finite elements. It is only recently [17] that C^1 elements have become available in automated finite-element systems. Thus visualization of derivatives of finite-element approximations requires dealing with discontinuous piecewise polynomials.

The Galerkin method optimizes the approximation of the gradient ∇v of the solution v of a partial differential equation, not the function itself. Thus we can think of the finite-element approximation $u_h = \nabla v_h$ as the primary variable in the optimization. The approximation u_h of $u = \nabla v$ satisfies the estimate (1.1) because of Ceá's Lemma [3] which guarantees quasi-optimal approximation of the gradients. In many cases, better estimates of function value errors do not hold. Thus we consider this as the base case for testing SISG.

We take as an example the equation

$$-\Delta v = 32\pi^2 \cos(4\pi x) \sin(4\pi y) \quad \text{in } [0,1]^2, \qquad v = 0 \quad \text{on } \partial [0,1]^2,$$

which has the exact solution $v(x, y) = -\cos(4\pi x)\sin(4\pi y)$. This was approximated on an 8×8 regular mesh of squares divided into two right triangles, using continuous piecewise polynomials of degree 3, the resulting approximation being denoted by v_h . Depicted in Figure 1 is the (discontinuous) derivative $\partial_x v_h$, together with the smoothed version $\prod_h(\partial_x v_h)$. This demonstrates the power of SISG to smooth the singular *x*-component of u_h .

5.2. Visualizing the pressure in Stokes. Most finite-element methods for solving the Stokes, Navier-Stokes, or non-Newtonian flow equations [33, 11] involve a discontinuous approximation of the pressure. The unified Stokes algorithm (USA) proposed in [25] uses the projection method described here to smooth the pressure. In Figure 2, we present the example from [25]. In this case, $\Pi_h p_h$ is exactly the USA pressure.

5.3. DG for mixed methods. One approach to approximating flow in porous media with discontinuous physical properties is to use mixed methods [33] and discontinuous finite elements. This approach is called discontinuous Galerkin (DG). Thus visualization of the primary velocity variable is a challenge due to its discontinuity.

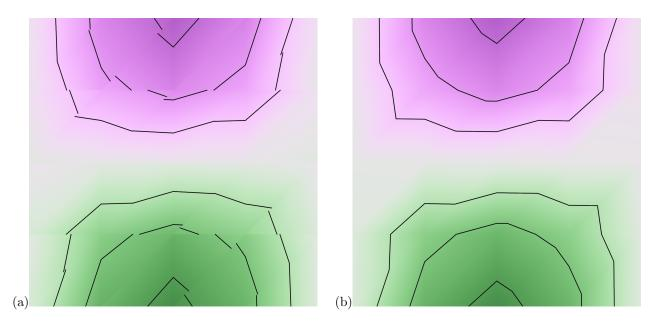


FIG. 3. Plot of the x-component of the solution velocity of [33, (18.19)] using BDM(1): (a) discontinuous result, (b) after filtering using SISG.

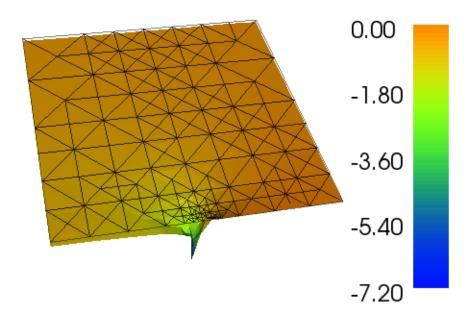


FIG. 4. Derivative of singular function: SISG in DOLFIN [22]. Solution of the problem in Section 5.4 with tolerance 0.002.

DG methods are also widely applied to hyperbolic PDEs [6]. In Figure 3, we depict the solution of the problem in [33, (18.19)] using BDM elements of order 1.

5.4. Highly refined meshes. Highly refined meshes are used to resolve solution singularities in many contexts. For example, they can be required to resolve singularities in data [33, Section 6.2]. Even when data is smooth, singularities can arise due to domain geometry or changes in boundary condition types [33, Section 6.1]. Such singularities are common, and physical quantities are often associated with derivatives of solutions to such

problems. For example, the function g defined in polar coordinates by

$$g(r,\theta) = r^{1/2} \sin(\frac{1}{2}\theta)$$

arises naturally in this context. Consider the boundary value problem to find a function u satisfying the partial differential equation

$$-\Delta u = 1$$

in the domain $\Omega := \left[-\frac{1}{2}, \frac{1}{2}\right] \times [0, 1]$, together with the boundary conditions

$$u = 0$$
 on $\{(x,0) : 0 \le x \le \frac{1}{2}\}, \quad \frac{\partial u}{\partial n} = 0$ on $\{(x,0) : -\frac{1}{2} \le x \le 0\},\$

with $u = g - \frac{1}{2}y^2$ on the remainder of $\partial\Omega$. Note that g is a smooth function on this part of the boundary. Then the exact solution is $u = g - \frac{1}{2}y^2$.

This problem has a singularity at (0,0); the derivative u_x is infinite there. The solution u of this problem is shown in [33, Figure 16.1], computed using automatic, goal-oriented refinement and piecewise-linear approximation. Here we focus instead on u_x . In this case, the derivative of the piecewise linear approximation is a piecewise constant, and so the SISG approach seems warranted. Thus we project u_x onto continuous piecewise linear functions on the same mesh, and the result is depicted in Figure 4. This approach is actually the default approach taken in DOLFIN [22]. We see that SISG is quite effective in representing a very singular, discontinuous computation in a comprehensible way.

To make this result more quantitative, we compare with the exact solution derivative u_x . Note that we can write

$$g(x,y) = (x^2 + y^2)^{1/4} \sin\left(\frac{1}{2}\operatorname{atan}(y/x)\right),$$

so that

$$g_x(x,y) = \frac{1}{2}(x^2 + y^2)^{-3/4} \left(x\sin(\frac{1}{2}\operatorname{atan}(y/x)) - y\cos(\frac{1}{2}\operatorname{atan}(y/x))\right)$$

To avoid the singularity at the origin in the computations, we introduce $\epsilon > 0$ and replace g_x by

$$g_x^{\epsilon}(x,y) = \frac{1}{2}(\epsilon + x^2 + y^2)^{-3/4} \left(x \sin(\frac{1}{2} \operatorname{atan}(y/x)) - y \cos(\frac{1}{2} \operatorname{atan}(y/x)) \right)$$

This introduces a small error that we minimize with respect to ϵ . More precisely, we compute

(5.1)
$$\|\Pi(u_{h,x}) - g_x^{\epsilon}\|_{L^2(\Omega)}$$

The computational results are given in Table 1. The goal of the adaptivity was to minimize

(5.2)
$$\|\nabla(u_h - u)\|_{L^2(\Omega)}$$

and the data in Table 1 indicates that this was successful. We refer to (5.2) as the "grad error" and it is presented in the 4-th column in Table 1. The initial mesh consisted of eight 45° right-triangles, with 9 vertices, in all of the computations. For tolerances greater than 0.03, no adaptation occurs.

The values in (5.2) were computed via the DOLFIN function errornorm without any regularization of the exact solution $u(x,y) = g(x,y) - \frac{1}{2}y^2$. This quantity is a non-SISG error, in that the gradients are treated as discontinuous piecewise-defined functions. By contrast the SISG error (5.1) corresponds to part of the quantity in (5.2) (the x-derivative), but this error is a measure of the accuracy of the SISG projection.

Both (5.2) and (5.1) decay approximately like $CN^{-1/2}$, where N is the number of vertices in the mesh (including boundary vertices) after adaptation, as indicated in Figure 5 and Table 1. Indeed, the rate of decay for the SISG error appears to be slightly faster. For a smooth u and a regular mesh of size h, we would expect the quantities (5.2) and (5.1) to be $\mathcal{O}(h)$, and $N = \mathcal{O}(h^{-2})$ in this case. So the observed convergence $CN^{-1/2}$ in Table 1 is best possible. Note that the tolerance value is associated with the square of the quantity (5.2).

6. Methods. Except for Figure 4, the images presented here were produced using Firedrake [29] and Diderot [4, 15]. Figure 4 was done with DOLFIN [22].

7. Conclusions. The smoothing technique of Savitsky and Golay can be extended to finite element methods in a useful way. This allows accurate presentation of derivatives of piecewise-defined functions, even for highly refined meshes. It also allows discontinuous approximations, such as Discontinuous Galerkin, to be visualized in an effective way.

N	tolerance	SISG error (5.1)	rate	grad error	rate	ϵ	time
9	0.03	1.64e-01		4.17e-01		1.00e-03	0.016
29	0.01	9.68e-02	0.45	2.35e-01	0.49	1.00e-03	0.017
146	0.002	3.53e-02	0.62	9.68e-02	0.55	1.00e-05	0.019
482	0.001	1.70e-02	0.61	5.42e-02	0.49	1.00e-06	0.019
4477	0.0001	4.11e-03	0.64	1.64e-02	0.54	1.00e-08	0.038
41481	0.00001	1.06e-03	0.61	5.22e-03	0.51	1.00e-11	0.223
427169	0.000001	2.51e-04	0.62	1.65e-03	0.49	1.00e-13	2.089
TABLE 1							

Errors (5.1) for the SISG technique, based on adaptive, piecewise-linear, finite-element computation. The initial mesh size was 2 for all of the computations. N denotes the number of vertices in the mesh (including boundary vertices) after adaptation, the second column indicates the tolerance used for adaptivity, the third column denotes the error quantity defined in (5.1), "grad error" denotes (5.2), and the last column gives the value of ϵ used in (5.1). The "rate" columns give the rate ρ of decrease for the errors modeled as $N^{-\rho}$. The last column "time" gives the time in seconds to compute the SISG projection using dolfin on a single core of a MacBook Pro with a 2.3 GHz Intel Core i7.

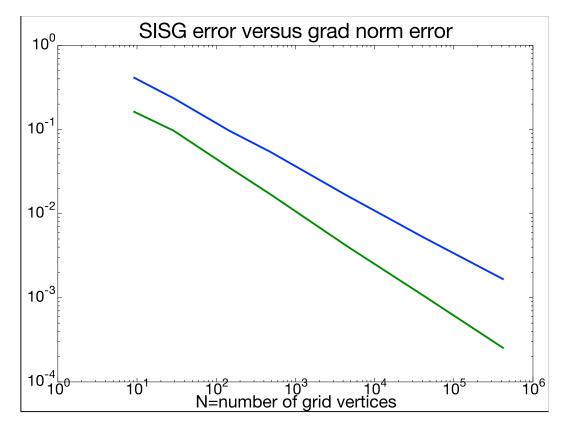


FIG. 5. Comparison of the error (5.1) for the SISG technique and the grad error (5.2) as a function of N, the number of vertices in the mesh, including boundary vertices, after adaption.

REFERENCES

- M. S. ALNÆS, A. LOGG, K. B. ØLGAARD, M. E. ROGNES, AND G. N. WELLS, Unified form language, ACM Transactions on Mathematical Software, 40 (2014), pp. 1–37, https://doi.org/10.1145/2566630, https://doi.org/10.1145/2566630.
- J. H. BRAMBLE AND A. H. SCHATZ, Higher order local accuracy by averaging in the finite element method, Math. Comp., 31 (1977), pp. 94–111.
- [3] S. C. BRENNER AND L. R. SCOTT, The Mathematical Theory of Finite Element Methods, Springer-Verlag, third ed., 2008.
- [4] C. CHIW, G. KINDLMANN, J. REPPY, L. SAMUELS, AND N. SELTZER, Diderot: A parallel DSL for image analysis and visualization, in Proceedings of the 33rd ACM SIGPLAN Conference on Programming Language Design and Implementation (PLDI), June 2012, pp. 111–120, https://doi.org/10.1145/2254064.2254079. (alphabetical author order).
- P. CLÉMENT, Approximation by finite element functions using local regularization, Revue française d'automatique, informatique, recherche opérationnelle. Analyse numérique, 9 (1975), pp. 77–84.
- [6] B. COCKBURN, M. LUSKIN, C.-W. SHU, AND E. SÜLI, Enhanced accuracy by post-processing for finite element methods for hyperbolic equations, Math. Comp., 72 (2003), pp. 577–606.
- S. CURTIS, R. M. KIRBY, J. K. RYAN, AND C.-W. SHU, Postprocessing for the discontinuous galerkin method over nonuniform meshes, SIAM Journal on Scientific Computing, 30 (2008), pp. 272–289, https://doi.org/10.1137/070681284, https://doi. org/10.1137/070681284.
- [8] C. DE BOOR, K. HÖLLIG, AND S. RIEMENSCHNEIDER, Box Splines, Springer New York, 1993, https://doi.org/10.1007/ 978-1-4757-2244-4, https://doi.org/10.1007/978-1-4757-2244-4.
- [9] A. DEDNER, J. GIESSELMANN, T. PRYER, AND J. K. RYAN, Residual estimates for post-processors in elliptic problems, arXiv preprint arXiv:1906.04658, (2019).
- [10] T. DUPONT AND L. R. SCOTT, Polynomial approximation of functions in Sobolev spaces, Math. Comp., 34 (1980), pp. 441-463.
- [11] V. GIRAULT AND L. R. SCOTT, Oldroyd models without explicit dissipation, Rev. Roumaine Math. Pures Appl., accepted (2018).
- [12] A. JALLEPALLI, J. DOCAMPO-SÁNCHEZ, J. K. RYAN, R. HAIMES, AND R. M. KIRBY, On the treatment of field quantities and
- elemental continuity in fem solutions, IEEE transactions on visualization and computer graphics, 24 (2018), pp. 903–912.
 [13] A. JALLEPALLI, R. HAIMES, AND R. M. KIRBY, Adaptive characteristic length for L-SIAC filtering of FEM data, Journal of Scientific Computing, 79 (2019), pp. 542–563.
- [14] A. JALLEPALLI AND R. M. KIRBY, Efficient algorithms for the line-SIAC filter, Journal of Scientific Computing, 80 (2019), pp. 743-761, https://doi.org/10.1007/s10915-019-00954-x, https://doi.org/10.1007/s10915-019-00954-x.
- [15] G. KINDLMANN, C. CHIW, N. SELTZER, L. SAMUELS, AND J. REPPY, Diderot: a domain-specific language for portable parallel scientific visualization and image analysis, IEEE Transactions on Visualization and Computer Graphics (Proceedings VIS 2015), 22 (2016), pp. 867–876, https://doi.org/10.1109/TVCG.2015.2467449.
- [16] J. KING, H. MIRZAEE, J. K. RYAN, AND R. M. KIRBY, Smoothness-increasing accuracy-conserving (SIAC) filtering for discontinuous Galerkin solutions: improved errors versus higher-order accuracy, Journal of Scientific Computing, 53 (2012), pp. 129–149.
- [17] R. C. KIRBY AND L. MITCHELL, Code generation for generally mapped finite elements, ACM Transactions on Mathematical Software, 45 (2019), pp. 1–23, https://doi.org/10.1145/3361745, https://doi.org/10.1145/3361745.
- [18] X. LI, Smoothness-Increasing Accuracy-Conserving Filters for Discontinuous Galerkin Methods, PhD thesis, 2015, https://doi.org/10.4233/UUID:9F05EBA0-6F66-438A-9ABC-109DAE23842A, http://resolver.tudelft.nl/uuid: 9f05eba0-6f66-438a-9abc-109dae23842a.
- [19] X. LI, J. K. RYAN, R. M. KIRBY, AND C. VUIK, Smoothness-increasing accuracy-conserving (SIAC) filters for derivative approximations of Discontinuous Galerkin (DG) solutions over nonuniform meshes and near boundaries, J. Comput. Appl. Math., 294 (2016), pp. 275–296.
- [20] X. LI, J. K. RYAN, R. M. KIRBY, AND K. VUIK, Smoothness-increasing accuracy-conserving (SIAC) filtering for discontinuous galerkin solutions over nonuniform meshes: Superconvergence and optimal accuracy, Journal of Scientific Computing, 81 (2019), pp. 1150–1180, https://doi.org/10.1007/s10915-019-00920-7, https://doi.org/10.1007/s10915-019-00920-7.
- [21] A. LOGG, K. MARDAL, AND G. WELLS, Automated Solution of Differential Equations by the Finite Element Method: The FEniCS Book, Springer-Verlag New York Inc, 2012.
- [22] A. LOGG AND G. N. WELLS, DOLFIN: Automated finite element computing, ACM Trans. Math. Software, 37 (2010), p. 20.
- [23] H. MIRZAEE, J. K. RYAN, AND R. M. KIRBY, Quantification of errors introduced in the numerical approximation and implementation of smoothness-increasing accuracy conserving (SIAC) filtering of discontinuous galerkin (DG) fields, Journal of Scientific Computing, 45 (2010), pp. 447–470, https://doi.org/10.1007/s10915-009-9342-9, https://doi.org/10.1007/ s10915-009-9342-9.
- [24] M. MIRZARGAR, J. K. RYAN, AND R. M. KIRBY, Smoothness-increasing accuracy-conserving (SIAC) filtering and quasiinterpolation: a unified view, Journal of Scientific Computing, 67 (2016), pp. 237–261.
- [25] H. MORGAN AND L. R. SCOTT, Towards a unified finite element method for the Stokes equations, SIAM J. Sci. Comput., 40 (2018), pp. A130–A141.
- [26] P. O'LEARY AND M. HARKER, Discrete polynomial moments and Savitzky-Golay smoothing, (2010), https://doi.org/10.5281/ ZENODO.1078873, https://zenodo.org/record/1078873.
- [27] P.-O. PERSSON AND G. STRANG, Smoothing by Savitzky-Golay and Legendre filters, in Mathematical Systems Theory in Biology, Communications, Computation, and Finance, Springer New York, 2003, pp. 301–315, https://doi.org/10.1007/ 978-0-387-21696-6_11, https://doi.org/10.1007/978-0-387-21696-6_11.
- [28] W. H. PRESS, Numerical Recipes in C: The Art of Scientific Computing, Second Edition, Cambridge University Press, oct 1992, https://www.xarg.org/ref/a/0521431085/.
- [29] F. RATHGEBER, D. A. HAM, L. MITCHELL, M. LANGE, F. LUPORINI, A. T. T. MCRAE, G.-T. BERCEA, G. R. MARKALL, AND P. H. J. KELLY, Firedrake: automating the finite element method by composing abstractions, ACM Trans. Math. Software, 43 (2017), pp. 24:1–24:27, https://doi.org/10.1145/2998441.
- [30] J. K. RYAN AND B. COCKBURN, Local derivative post-processing for the discontinuous galerkin method, J. Comput. Phys., 228 (2009), pp. 8642–8664.
- [31] A. SAVITZKY AND M. J. E. GOLAY, Smoothing and differentiation of data by simplified least squares procedures, Analytical

chemistry, 36 (1964), pp. 1627-1639.

- [32] L. B. SCOTT AND L. R. SCOTT, An efficient method for data smoothing via least-squares polynomial fitting, SIAM J. Num. Anal., 26 (1989), pp. 681–692.
- [33] L. R. SCOTT, Introduction to Automated Modeling with FEniCS, Computational Modeling Initiative, 2018.
- [34] G. STRANG AND G. FIX, A Fourier analysis of the finite element variational method, in Constructive Aspects of Functional Analysis, Springer Berlin Heidelberg, 2011, pp. 793–840, https://doi.org/10.1007/978-3-642-10984-3_7, https://doi.org/10. 1007/978-3-642-10984-3_7.
- [35] V. THOMÉE, High order local approximations to derivatives in the finite element method, Math. Comp., 31 (1977), pp. 652–660.
- [36] M. UNSER AND I. DAUBECHIES, On the approximation power of convolution-based least squares versus interpolation, IEEE Trans. Signal Process., 45 (1997), pp. 1697–1711.
- [37] D. VAN DE VILLE, W. PHILIPS, AND I. LEMAHIEU, Least-squares spline resampling to a hexagonal lattice, Signal Processing: Image Communication, 17 (2002), pp. 393–408.