New canonical and grand canonical DoS techniques for finite density lattice QCD

Christof Gattringer, Michael Mandl, Pascal Törek

University of Graz, Institute for Physics¹, A-8010 Graz, Austria

Abstract

We discuss two new DoS approaches for finite density lattice QCD. The paper extends a recent presentation of the new techniques based on Wilson fermions, while here we now discuss and test the case of finite density QCD with staggered fermions. The first of our two approaches is based on the canonical formulation where observables at a fixed net quark number N are obtained as Fourier moments of the vacuum expectation values at imaginary chemical potential θ . We treat the latter as densities which can be computed with the recently developed FFA method. The second approach is based on a direct grand canonical evaluation after rewriting the QCD partition sum in terms of a suitable pseudo-fermion representation. In this form the imaginary part of the pseudo-fermion action can be identified and the corresponding density may again be computed with FFA. We develop the details of the two approaches and discuss some exploratory first tests for the case of free fermions where reference results for assessing the new techniques may be obtained from Fourier transformation.

1 Introduction

One of the major open challenges for numerical lattice field theory is the treatment of QCD at finite density. The central problem is the fact that at finite density the fermion determinant is complex and cannot be used as a probability in Monte Carlo simulations. Density of states (DoS) techniques have been among the possible strategies for overcoming the complex action problem since the pioneering days of lattice QCD [1]–[6]. The key challenge for DoS techniques is accuracy, since for computing observables the density needs to be integrated over with a highly oscillating factor. A simple sampling of the density with histogram techniques will allow one to access only very low densities.

An important step for the further development of DoS techniques was presented in [7] where, based on ideas from statistical mechanics [8], a suitable parameterization of the density combined with restricted vacuum expectation values was used to considerably improve the accuracy for the determination of the density of states. In a subsequent series of papers this so-called LLR method was developed further and assessed for several test cases [9] – [16]. A related DoS technique, the so-called functional fit approach (FFA) was proposed in [17] and successfully tested in [18] – [21].

However, all these DoS techniques were formulated for bosonic systems and no approach to finite density lattice QCD with modern DoS techniques had been presented. Finally, in [22] two possible formulations of DoS techniques for lattice field theories with fermions were suggested. One of the two formulations is the canonical DoS approach (CanDoS) where the density is computed as a function of the imaginary chemical potential $\mu\beta = i\theta$. Canonical partition sum and observables are then obtained

¹Member of NAWI Graz.

as Fourier moments of the density and the FFA can be used to obtain sufficient accuracy also for the highly oscillating integrals for the higher Fourier modes at large net particle numbers.

The second DoS approach presented in [22] is a direct grand canonical DoS formulation (GCDoS) based on rewriting the grand canonical partition sum of lattice QCD with a suitable pseudo-fermion representation and identifying the imaginary part of the action in this representation. Subsequently FFA can be applied to evaluate the density as a function of the imaginary part and again suitable integrals over the density give rise to vacuum expectation values of observables.

In [22] the two new DoS approaches were presented for the formulation of lattice QCD with Wilson fermions and first tests were presented for free Wilson fermions at finite density. In this paper we now discuss the CanDos formulation and the direct GCDoS approach for the formulation of lattice QCD with staggered fermions. For the CanDos approach we also present some exploratory tests in the free case which allows one to assess the accuracy of the method with exact results and to explore parameters of the new techniques.

2 The canonical density of states approach

In this section we present the basic formulation of the canonical DoS approach (CanDos) for finite density lattice QCD. We stress, however, that the CanDoS approach can easily be implemented for other fermionic theories, e.g., theories with 4-fermi interactions generated with auxiliary Hubbard-Stratonovich fields.

2.1 Canonical ensemble and density of states

We study lattice QCD in d dimensions with two degenerate flavors of quarks. The canonical partition sum at a fixed net quark number N is given by

$$Z_N = \int_{-\pi}^{\pi} \frac{d\theta}{2\pi} \int \mathcal{D}[U] e^{-S_G[U]} \det D[U,\mu]^2 \Big|_{\mu=i\frac{\theta}{\beta}} e^{-i\theta N} , \qquad (1)$$

where $S_G[U]$ is the Wilson gauge action (we dropped the constant additive term),

$$S_G[U] = -\frac{\beta_G}{3} \sum_{x,\nu < \rho} \text{Re Tr } U_\nu(x) U_\rho(x+\hat{\nu}) U_\nu(x+\hat{\rho})^{\dagger} U_\rho(x)^{\dagger} .$$
(2)

 β_G is the inverse gauge coupling and the path integral measure $\mathcal{D}[U]$ in (1) is the product of Haar measures for the link variables $U_{\nu}(x) \in SU(3)$. We have already integrated out the fermions and obtained the fermion determinants for the two flavors. $D[U, \mu]$ is the Dirac operator at finite chemical potential μ . In this study of the canonical DoS approach we use the staggered Dirac operator, but stress that it is straightforward to implement the formalism also for different discretizations of the Dirac operator, e.g., for Wilson fermions (compare [22]). The staggered Dirac operator $D[U, \mu]$ is given by

$$D[U,\mu]_{x,y} = m \,\delta_{x,y} \,\mathbb{1}_3 \,+\, \frac{1}{2} \sum_{\nu=1}^d \eta_{\nu}(x) \left[e^{\,\mu\,\delta_{\nu,d}} U_{\nu}(x) \,\delta_{x+\hat{\nu},y} \,-\, e^{\,-\mu\,\delta_{\nu,d}} U_{\nu}(x-\hat{\nu})^{\dagger} \,\delta_{x-\hat{\nu},y} \right] \,, \qquad (3)$$

where $\eta_{\nu}(x) = (-1)^{x_1 + \dots + x_{\nu-1}}$ are the staggered sign factors and $\mathbb{1}_3$ is the unit matrix in color space. We work on a *d*-dimensional lattice of size $N_S^{d-1} \times N_T$, where the temporal ($\nu = d$) extent N_T gives the inverse temperature in lattices units, i.e., $\beta = N_T$. All boundary conditions are periodic, except for the anti-periodic temporal ($\nu = d$) boundary conditions for the fermions. m denotes the bare quark mass and μ the chemical potential.

In order to project the partition function Z_N to fixed net quark number N, in (1) the chemical potential μ is set to $\mu = i\theta/\beta = i\theta/N_T$, and subsequently integrated over the angle θ with a Fourier factor $e^{-i\theta N}$. This Fourier transformation with respect to the imaginary chemical potential sets the net quark number to N and thus generates Z_N . The corresponding free energy density is defined as $f_N = -\ln Z_N/V$, where $V = N_S^{d-1}N_T$ denotes the d-dimensional volume.

Bulk observables and their moments can be obtained as derivatives of f_N with respect to couplings of the theory. A simple example, which we also will consider in our numerical tests below, is the chiral condensate $\langle \overline{\psi}(x)\psi(x)\rangle_N = \partial f_N/\partial m$,

$$\langle \overline{\psi}(x)\psi(x)\rangle_N = -\frac{2}{V}\frac{1}{Z_N}\int_{-\pi}^{\pi}\frac{d\theta}{2\pi}\int \mathcal{D}[U]\,e^{-S_{\rm G}[U]}\,\det D[U,\mu]^2\,\operatorname{Tr} D^{-1}[U,\mu]\Big|_{\mu=i\frac{\theta}{\beta}}\,e^{-i\theta N}\,.$$
 (4)

The mass derivative leads to the insertion of Tr $D^{-1}[U, \mu]$ in the path integral. Similarly, general vacuum expectation values of some observable O at fixed net quark number N have the form

$$\langle \mathcal{O} \rangle_N = \left. \frac{1}{Z_N} \int_{-\pi}^{\pi} \frac{d\theta}{2\pi} \int \mathcal{D}[U] \, e^{-S_G[U]} \, \det D[U,\mu]^2 \, \mathcal{O}[U,\mu] \right|_{\mu = \mathbf{i}\frac{\theta}{\beta}} e^{-i\theta N} \,. \tag{5}$$

The partition sum (1) and the expressions for the vacuum expectation values (5) can be written with suitable densities $\rho^{(J)}(\theta)$, which we define as

$$\rho^{(J)}(\theta) = \left. \int \mathcal{D}[U] \, e^{-S_G[U]} \, \det D[U,\mu]^2 \, J[U,\mu] \right|_{\mu=i\frac{\theta}{\beta}},\tag{6}$$

where $J[U,\mu]$ is set to $J[U,\mu] = 1$ for the partition sum and to $J[U,\mu] = \mathcal{O}[U,\mu]$ for the vacuum expectation values of observables. With the densities $\rho^{(J)}(\theta)$ we may express $\langle \mathcal{O} \rangle_N$ and Z_N as

$$\langle \mathcal{O} \rangle_N = \frac{1}{Z_N} \int_{-\pi}^{\pi} \frac{d\theta}{2\pi} \rho^{(\mathcal{O})}(\theta) e^{-i\theta N} \quad , \qquad Z_N = \int_{-\pi}^{\pi} \frac{d\theta}{2\pi} \rho^{(1)}(\theta) e^{-i\theta N} \quad . \tag{7}$$

Note that charge conjugation symmetry can be used to show that $\rho^{(1)}(\theta)$ is an even function such that $\rho^{(1)}(\theta)$ needs to be determined only in the range $\theta \in [0, \pi]$ which cuts the numerical cost in half (see, e.g., [22]). A general observable $\mathcal{O}[U, \mu]$ can be decomposed into even and odd parts under charge conjugation such that also here the corresponding densities $\rho^{(J)}(\theta)$ need to be evaluated only for $\theta \in [0, \pi]$.

Having defined the densities $\rho^{(J)}(\theta)$ and expressed observables in the canonical ensemble as integrals over the densities we now have to address the problem of finding a suitable representation of the density and how to determine the parameters used in the chosen representation.

2.2 Parametrization of the density

We need to determine the densities $\rho^{(J)}(\theta)$ for different operator insertions J as discussed in the previous section. For notational convenience, in this section where we now discuss the parameterization of the densities, we denote all densities as $\rho(\theta)$, but stress that we need to determine the parameters of the different $\rho(\theta)$ independently for every choice of J.

The densities $\rho(\theta)$ are general functions of θ in the interval $[0, \pi]$ that for a numerical determination we need to describe with only a finite number of parameters. For obtaining a suitable parameterization we divide the interval $[0, \pi]$ into M subintervals as,

$$[0,\pi] = \bigcup_{n=0}^{M-1} I_n \quad , \quad \text{with} \quad I_n = [\theta_n, \theta_{n+1}] , \qquad (8)$$

where $\theta_0 = 0$ and $\theta_M = \pi$. Introducing $\Delta_n = \theta_{n+1} - \theta_n$ for the length of the intervals I_n , we find $\theta_n = \sum_{j=0}^{n-1} \Delta_j$ for $n = 0, 1, \dots M$. For the densities $\rho(\theta)$ we now make the Ansatz

$$\rho(\theta) = e^{-L(\theta)} , \qquad (9)$$

where the $L(\theta)$ are continuous functions that are piecewise linear on the intervals I_n . We use the normalization L(0) = 0, which in turn implies $\rho(0) = 1$. Introducing a constant a_n and a slope k_n for the linear function in every interval I_n we may write $L(\theta)$ in the form

$$L(\theta) = a_n + k_n \left[\theta - \theta_n\right], \text{ for } \theta \in I_n = \left[\theta_n, \theta_{n+1}\right].$$

$$(10)$$

Since the functions $L(\theta)$ are normalized to L(0) = 0 and are required to be continuous we can uniquely determine the constants a_n as functions of the slopes k_n and write $L(\theta)$ in the following closed form

$$L(\theta) = d_n + \theta k_n, \quad \theta \in I_n, \quad d_n = \sum_{j=0}^{n-1} [k_j - k_n] \Delta_j \text{ for } n = 0, \dots M, \quad (11)$$

and express the densities $\rho(\theta)$ as

$$\rho(\theta) = A_n e^{-\theta k_n}, \quad \theta \in I_n, \quad A_n = e^{-d_n}.$$
(12)

Obviously the parameterized density $\rho(\theta)$ depends only on the k_n , i.e., the set of slopes of the linear pieces in the intervals I_n . We point out that our parametrization allows one to work with intervals I_n of different sizes Δ_n such that in regions where the density $\rho(\theta)$ varies quickly one may choose small Δ_n , while in regions of slow variation one may safe computer time by working with larger Δ_n .

2.3 Evaluation of the parameters of the density

To compute the slopes k_n that determine the densities we introduce so-called restricted expectation values $\langle \theta \rangle_n(\lambda)$ that are defined as

$$\langle \theta \rangle_n(\lambda) \equiv \frac{1}{Z_n(\lambda)} \int_{\theta_n}^{\theta_{n+1}} d\theta \int \mathcal{D}[U] e^{-S_G[U]} \theta e^{\theta \lambda} \det D[U,\mu]^2 J[U,\mu] \Big|_{\mu=i\frac{\theta}{\beta}},$$
(13)

where again either $J[U,\mu] = 1$ or $J[U,\mu] = \mathcal{O}[U,\mu]$ is chosen, depending on whether the slopes of the density for the partition sum Z_N or the vacuum expectation $\langle \mathcal{O} \rangle_N$ are being computed. The corresponding restricted partition sums $Z_n(\lambda)$ we use in (13) are given by

$$Z_n(\lambda) \equiv \int_{\theta_n}^{\theta_{n+1}} d\theta \int \mathcal{D}[U] \ e^{-S_G[U]} \ e^{\theta\lambda} \ \det D[U,\mu]^2 \ J[U,\mu] \Big|_{\mu=i\frac{\theta}{\beta}}.$$
 (14)

In the restricted expectation values $\langle \theta \rangle_n(\lambda)$ and the partition sum $Z_n(\lambda)$ the phase angle θ is integrated only over the interval I_n . We have also introduced a free real parameter λ which couples to θ and enters in exponential form. Varying this parameter allows one to fully explore the θ -dependence of the density in the whole interval I_n . Since for imaginary chemical potential $\mu = i\theta/\beta$ the fermion determinant is real and after squaring also positive, the expectation values $\langle \theta \rangle_n(\lambda)$ can be evaluated without complex action problem in a Monte Carlo simulation as long as the insertions J are real and positive (for general insertions J needs to be decomposed into pieces that obey positivity).

The important observation now is that for the parameterization (12) we have chosen for the densities, $\langle \theta \rangle_n(\lambda)$ and $Z_n(\lambda)$ can be computed also in closed form. Writing the partition sum with the density and then inserting the form (12) one obtains

$$Z_n(\lambda) = \int_{\theta_n}^{\theta_{n+1}} d\theta \,\rho(\theta) \, e^{\,\theta\lambda} = e^{-d_n} \!\! \int_{\theta_n}^{\theta_{n+1}} \!\! d\theta \, e^{-\theta \, k_n} e^{\,\theta\lambda} = e^{-d_n} \, \frac{e^{\,\theta_n[\lambda - k_n]}}{\lambda - k_n} \left(e^{\,\Delta_n[\lambda - k_n]} - 1 \right) \,. \tag{15}$$

From a comparison of (14) and (13) one finds that the restricted vacuum expectation value $\langle \theta \rangle_n(\lambda)$ can be computed as the derivative $\langle \theta \rangle_n(\lambda) = d \ln Z_n(\lambda)/d\lambda$, such that also $\langle \theta \rangle_n(\lambda)$ can be found in closed form:

$$\langle \theta \rangle_n(\lambda) \equiv \frac{d \ln Z_n(\lambda)}{d \lambda} = \theta_n + \frac{\Delta_n}{1 - e^{-\Delta_n [\lambda - k_n]}} - \frac{1}{\lambda - k_n} .$$
 (16)

Using a multiplicative and an additive normalization we bring $\langle \theta \rangle_n(\lambda)$ into a standard form $V_n(\lambda)$ where the result is expressed in terms of a simple function h(s),

$$V_n(\lambda) \equiv \frac{\langle \theta \rangle_n(\lambda) - \theta_n}{\Delta_n} - \frac{1}{2} = h(\Delta_n[\lambda - k_n]) \quad \text{with} \quad h(s) \equiv \frac{1}{1 - e^{-s}} - \frac{1}{s} - \frac{1}{2} . \tag{17}$$

The function h(s) obeys h(0) = 0, h'(0) = 1/12, and $\lim_{s \to \pm \infty} h(s) = \pm 1/2$.

The determination of the slope k_n for the interval I_n now consists of the following steps: For several values of λ one computes the corresponding restricted vacuum expectation values $\langle \theta \rangle_n(\lambda)$ defined in (14) and brings them into the normalized form $V_n(\lambda)$ defined in Eq. (17). Fitting the corresponding data with $h(\Delta_n[\lambda - k_n])$ allows one to determine the k_n from a simple stable one-parameter fit. From the sets of the slopes k_n we can determine the densities $\rho(\theta)$ using (11) and (12) and finally compute the observables via the integrals (7).

3 An exploratory test of the canDoS approach in the free case

As a first assessment of the new canonical density of states approach we test the new method for the case of free fermions at finite density in two dimensions. This serves to verify the method and the program, and allows for exploring the parameters of the method, such as the number of intervals I_n and suitable choices for the values of λ . In addition, for the free case all steps of the CanDoS approach can be cross-checked with exact results obtained from Fourier transformation.

3.1 Setting and reference results from Fourier transformation

For this first test we use the chiral condensate at fixed particle number $\langle \psi(x)\psi(x)\rangle_N = \partial f_N/\partial m$ as our main observable. For the free case the corresponding expression (4) reduces to

$$\langle \overline{\psi}(x)\psi(x)\rangle_N = -\frac{2}{V}\frac{1}{Z_N}\int_{-\pi}^{\pi}\frac{d\theta}{2\pi} \det D[\mu]^2 \operatorname{Tr} D^{-1}[\mu]\Big|_{\mu=i\frac{\theta}{\beta}}e^{-i\theta N}, \qquad (18)$$

where the all links in the Dirac operator (3) were set to $U_{\nu}(x) = 1$. For implementing the CanDoS approach for the condensate we need the two densities,

$$\rho^{(1)}(\theta) = \det D[\mu]^2 \Big|_{\mu = i\frac{\theta}{\beta}} \quad \text{and} \quad \rho^{(\mathsf{Tr}\,D^{-1})}(\theta) = \det D[\mu]^2 \,\mathsf{Tr}\,D^{-1}[\mu] \Big|_{\mu = i\frac{\theta}{\beta}}.$$
 (19)

For determining the slopes k_n of these two densities we thus have to compute the restricted expectation values (13) for J = 1 and $J = \operatorname{Tr} D^{-1}$. Normalizing the corresponding Monte Carlo data according to (17) and fitting them with $h(\Delta_n[\lambda - k_n])$ gives rise to the slopes k_n . From the respective sets of slopes we find the densities $\rho^{(1)}(\theta)$ and $\rho^{(\operatorname{Tr} D^{-1})}(\theta)$ using (11), (12) and finally the vacuum expectation value $\langle \overline{\psi}(x)\psi(x) \rangle_N$ is obtained as

$$\langle \overline{\psi}(x)\psi(x)\rangle_N = -\frac{2}{V}\frac{1}{Z_N}\int_{-\pi}^{\pi}\frac{d\theta}{2\pi}\rho^{(\operatorname{Tr} D^{-1})}(\theta)e^{-i\theta N} \quad , \qquad Z_N = \int_{-\pi}^{\pi}\frac{d\theta}{2\pi}\rho^{(1)}(\theta)e^{-i\theta N} \quad . \tag{20}$$

In the free case reference results can be obtained with the help of Fourier transformation. Furthermore, for the case of two flavors in two dimensions, which we are using for our test, we can explore the relation $\det D[\mu]^2 = \det D_{naive}[\mu]$ between the determinant of the staggered Dirac operator $D[\mu]$ and the determinant of the naive Dirac operator $D_{naive}[\mu]$, which in two dimensions is given by

$$D_{naive}[\mu]_{x,y} = m\,\delta_{x,y}\,\mathbb{1}_2 \times \mathbb{1}_3 + \frac{1}{2}\sum_{\nu=1}^2 \sigma_{\nu} \times \mathbb{1}_3 \left[e^{\,\mu\,\delta_{\nu,2}}\,\delta_{x+\hat{\nu},y} - e^{\,-\mu\,\delta_{\nu,2}}\,\delta_{x-\hat{\nu},y} \right] \,, \tag{21}$$

where σ_1 and σ_2 are the first two Pauli matrices acting on the Dirac indices of the two-component spinors used in the naive discretization and $\mathbb{1}_2$ is the corresponding unit matrix. All link variables are set to their trivial values, i.e., they are replaced by the 3×3 unit matrix $\mathbb{1}_3$. The determinant of the naive Dirac operator can be computed by first diagonalizing $D_{naive}[\mu]$ in space-time with the help of Fourier transformation and then taking the product of the corresponding momentum space Dirac operator determinants over all momenta.

The density $\rho^{(1)}(\theta)$ then is simply obtained via numerically evaluating det $D_{naive}[\mu]$ for $\mu = i\theta/\beta$. For the density $\rho^{(\operatorname{Tr} D^{-1})}(\theta)$ one may use Jakobi's formula $(d \det M/dx = \det M \operatorname{Tr}[M^{-1} dM/dx])$ for the derivative of a determinant and the fact that dD/dm = 1 to obtain

$$\rho^{(\operatorname{Tr} D^{-1})}(\theta) = \det D[\mu]^2 \operatorname{Tr} D^{-1}[\mu] \Big|_{\mu = i\frac{\theta}{\beta}} = \frac{1}{2} \frac{d}{dm} \det D[\mu]^2 \Big|_{\mu = i\frac{\theta}{\beta}} = \frac{1}{2} \frac{d}{dm} \det D_{naive}[\mu] \Big|_{\mu = i\frac{\theta}{\beta}}.$$
(22)

The vacuum expectation value $\langle \overline{\psi}(x)\psi(x)\rangle_N$ can be obtained from (20) by numerically integrating over θ . For the reference data in the plots below we implemented this integration with Mathematica.

3.2 Numerical results for CanDos in the free case

Having discussed the observables and the corresponding densities for the free case, as well as the evaluation of reference data with the help of Fourier transformation, we now come to a brief exploratory numerical test for the free case in d = 2 dimensions. The results in the plots below were computed on 16×16 lattices at a mass parameter of m = 0.1. We used 50 intervals I_n of equal size to parameterize the density in the range $[0, \pi]$. For each interval we computed the restricted expectation values (16) for 20

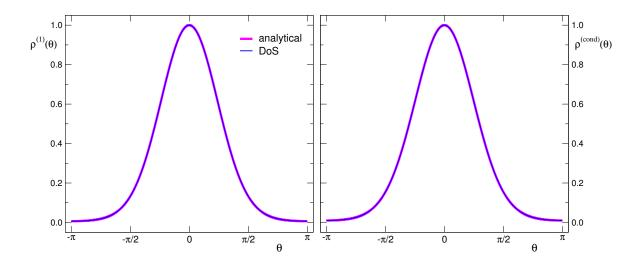


Figure 1: The densities $\rho^{(1)}(\theta)$ (lhs.) and $\rho^{(\operatorname{Tr} D^{-1})}(\theta)$ (rhs. figure; denoted as $\rho^{(\operatorname{cond})}(\theta)$ in the plot). We compare the data from the CanDoS determination (thin blue curves) to the analytic results obtained with Fourier transformation (thick magenta curves). The data are for 16×16 lattices with m = 0.1 and the densities are normalized to $\rho(0) = 1$.

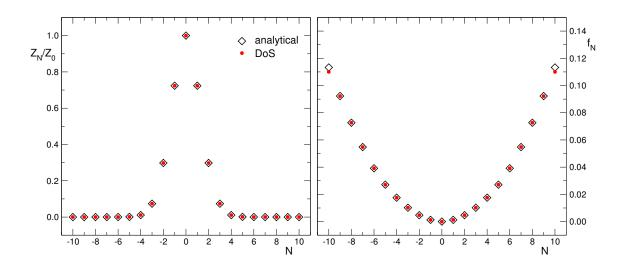


Figure 2: The canonical partition sums Z_N/Z_0 (lhs.) and the corresponding free energy densities $f_N = -\ln(Z_N/Z_0)/V$ (rhs.) as a function of the net fermion number N. The parameters are $V = 16 \times 16$ with m = 0.1 and we compare the results from the CanDoS determination (red dots) to the analytic results obtained with Fourier transformation (black diamonds).

different values of λ using Monte Carlo simulations based on 10^6 measurements, where in the simulation the fermion determinant was evaluated exactly with Fourier transformation. The restricted expectation values were then normalized to the form (17) and the slopes k_n determined from the corresponding fits with $h(\Delta_n[\lambda - k_n])$. From the slopes the densities were computed using (11) and (12).

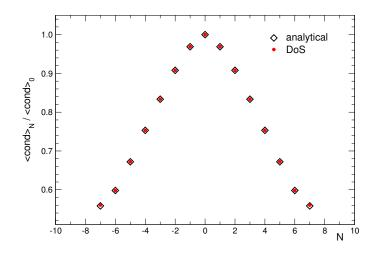


Figure 3: The chiral condensate $\langle \overline{\psi}(x)\psi(x)\rangle_N$ (in the plot denoted as $\langle cond\rangle_N$ and normalized by the N = 0 value) as a function of the net fermion number N. The parameters are $V = 16 \times 16$ with m = 0.1 and we compare the results from the CanDoS determination (red dots) to the analytic results obtained with Fourier transformation (black diamonds).

In Fig. 1 we show the results for the densities $\rho^{(1)}(\theta)$ (lhs. plot) and $\rho^{(\operatorname{Tr} D^{-1})}(\theta)$ (rhs.). The thin blue curves are the results from the CanDos determination and the thick magenta curves the reference data computed with Fourier transformation as discussed in the previous subsection. Obviously the CanDos densities match the reference data very well.

Having determined the densities we can compute the canonical partitions sums Z_N and vacuum expectation values at fixed net fermion number using (7). In the lhs. plot of Fig. 2 we show our results for the canonical partition sums Z_N normalized by Z_0 as a function of N. The results from the CanDos determination are shown as red dots, the reference data from Fourier transformation as black diamonds. Also here we observe essentially perfect agreement for all values of the net fermion number N we consider. A more physical quantity is the corresponding free energy density $f_N = -\ln Z_N/V$ (here normalized to $f_0 = 0$), which in the rhs. plot of Fig. 2 we show as a function of N. Again we compare the CanDos results (red dots) to the corresponding reference data (black diamonds) and find very good agreement and only for the largest net particle number N = 10 shown in the plot we observe a slight deviation, indicating that for net quark numbers N > 10 the accuracy of the determination of the density would have to be improved, e.g., by using more and finer intervals I_n .

We conclude our exploratory study with discussing the vacuum expectation value of an observable, i.e., a case where the ratio of two integrals over two different densities needs to be computed. The quantity we consider is the chiral condensate and the two corresponding densities $\rho^{(1)}(\theta)$ and $\rho^{(\operatorname{Tr} D^{-1})}(\theta)$ are the ones already shown in Fig. 1. For both of them we found very good agreement with the reference data and the crucial question now is if this translates also into the corresponding physical observable matching the reference data well. In Fig. 3 we show the CanDos results (red dots) for the condensate $\langle \overline{\psi}(x)\psi(x) \rangle_N$ as a function of the net quark number N. Indeed we find a very satisfactory agreement with the results from Fourier transformation (black diamonds) up to N = 7 where the first deviations become visible. Again, for higher values of N a more precise determination of the involved densities will be necessary.

We close the discussion of our numerical test by stressing once more, that the results presented here

can only be considered a very preliminary assessment of the new CanDos approach. The tests were done in two dimensions and only the free case was considered (although this already constitutes a non-trivial test of the method). Currently we are extending the assessment of CanDos by implementing a study in 2-d QCD, but also started to explore lattice field theories with 4-fermi interactions.

4 Direct grand canonical DoS approach

In this section we now briefly discuss our second DoS approach which is based on a suitable pseudofermion representation of the grand canonical QCD partition sum (GCDoS approach). We will determine the imaginary part of the pseudo-fermion action and set up the FFA to compute the density as a function of the imaginary part.

4.1 Pseudo-fermion representation and introduction of densities

The starting point is the grand canonical partition sum of QCD. We again consider two flavors of staggered fermions such that the grand canonical partition sum at chemical potential μ is given by

$$Z_{\mu} = \int \mathcal{D}[U] \ e^{-S_G[U]} \ \det D[U,\mu]^2 , \qquad (23)$$

where $S_G[U]$ is again the Wilson gauge action (2), and the staggered Dirac operator $D[U, \mu]$ is specified in (3).

We first identically rewrite the fermion determinant and subsequently express the part with the complex action problem in terms of pseudo-fermions,

$$\det D[U,\mu] = \det(D[U,\mu]D[U,\mu]^{\dagger}) \frac{1}{\det D[U,\mu]^{\dagger}} = C \det(D[U,\mu]D[U,\mu]^{\dagger}) \int \mathcal{D}[\phi] e^{-\phi^{\dagger}D[U,\mu]^{\dagger}\phi},$$
(24)

where C is an irrelevant numerical constant and $\phi(x)$ are complex-valued pseudo-fermion fields that have 3 color components. The measure $\int \mathcal{D}[\phi]$ simply is a product measure where at every site of the lattice each component is integrated over the complex plane. The overall factor $\det(D[U,\mu]D[U,\mu]^{\dagger})$ is obviously real and positive and can be treated with standard techniques [23, 24]. The exponent of the pseudo-fermion integral on the other hand has a non-vanishing imaginary part and thus requires a strategy for dealing with the corresponding complex action problem.

To set up the direct DoS approach in the grand canonical formulation we divide the exponent of the pseudo-fermion path integral into real and imaginary parts,

$$\phi^{\dagger} D[U,\mu]^{\dagger} \phi = S_R[\phi, U,\mu] - i X[\phi, U,\mu] , \quad S_R[\phi, U,\mu] = \phi^{\dagger} A[U,\mu] \phi , \quad X[\phi, U,\mu] = \phi^{\dagger} B[U,\mu] \phi ,$$
(25)

where we have defined two matrices for the kernels of the real and imaginary parts of the pseudo-fermion action,

$$A[U,\mu] = \frac{D[U,\mu] + D[U,\mu]^{\dagger}}{2}, \quad B[U,\mu] = \frac{D[U,\mu] - D[U,\mu]^{\dagger}}{2i}.$$
 (26)

It is straightforward to evaluate $A[U,\mu]$ and $B[U,\mu]$ explicitly,

$$A[U,\mu]_{x,y} = m\delta_{x,y}\mathbb{1} + \frac{1}{2}\sum_{\nu=1}^{a}\eta_{\nu}(x)\sinh(\mu\delta_{\nu,d})\Big[U_{\nu}(x)\,\delta_{x+\hat{\nu},y} + U_{\nu}^{\dagger}(x-\hat{\nu})\,\delta_{x-\hat{\nu},y}\Big],$$

$$B[U,\mu]_{x,y} = -\frac{i}{2}\sum_{\nu=1}^{d}\eta_{\nu}(x)\cosh(\mu\delta_{\nu,d})\Big[U_{\nu}(x)\,\delta_{x+\hat{\nu},y} - U_{\nu}^{\dagger}(x-\hat{\nu})\,\delta_{x-\hat{\nu},y}\Big].$$
(27)

The fermion determinant thus assumes the form

$$\det D[U,\mu] = C \det(D[U,\mu]D[U,\mu]^{\dagger}) \int \mathcal{D}[\phi] e^{-S_R[\phi,U] + iX[\phi,U]} .$$
(28)

We have already remarked that the real and positive overall factor $det(D[U, \mu]D[U, \mu]^{\dagger})$ can be treated with conventional simulation techniques [23, 24] which we will not address in detail here (see [22] for a discussion of this term in the Wilson fermion formulation). Together with the Boltzmann factor for the gauge field action we combine this term into a new effective action Boltzmann factor defined as

$$e^{-S_{eff}[U,\mu]} = e^{-S_G[U]} \det(D[U,\mu]D[U,\mu]^{\dagger}).$$
⁽²⁹⁾

The grand-canonical partition sum thus can be written as

$$Z_{\mu} = \int \mathcal{D}[U] \int \mathcal{D}[\phi] e^{-S_{eff}[U,\mu]} e^{-S_{R}[\phi,U,\mu]} e^{i X[\phi,U,\mu]} .$$
(30)

The next step is to introduce suitable densities for the imaginary part

$$\rho^{(J)}(x) = \int \mathcal{D}[U] \int \mathcal{D}[\phi] e^{-S_{eff}[U,\mu]} e^{-S_R[\phi,U,\mu]} J[\phi,U,\mu] \delta(x - X[\phi,U,\mu]) , \qquad (31)$$

where we again allow for the insertion of functionals $J[\phi, U, \mu]$ in order to take into account different observables. As for the CanDos approach one may use charge conjugation symmetry to show that the densities are either even or odd functions of x, depending on the insertion $J[\phi, U, \mu]$ (see [22]). Thus it is sufficient to compute the densities only for positive x.

With the help of the densities vacuum expectation values of observables in the grand canonical picture at chemical potential μ can be written as

$$\langle \mathcal{O} \rangle_{\mu} = \frac{1}{Z_{\mu}} \int_{0}^{\infty} dx \, \rho^{(\mathcal{O})}(x) \, e^{ix} \, , \ Z_{\mu} = \int_{0}^{\infty} dx \, \rho^{(1)}(x) \, e^{ix} \, .$$
 (32)

4.2 Evaluation of the densites with FFA

Having defined the densities and expressed grand canonical vacuum expectation values as suitable integrals over the densities we now can set up the FFA approach for evaluating the densities.

First we remark that the densities $\rho^{(J)}(x)$ are expected to be fast decreasing functions of x and in [22] this has indeed been verified in test cases. Thus we may cut off the integration range in (32) to a finite interval $[0, x_{max}]$ and determine the density only for this range. As for the canonical case we divide the interval $[0, x_{max}]$ into M intervals $I_n = [x_n, x_{n+1}]$, n = 0, 1, ..., M - 1, with $x_0 = 0$ and $x_M = x_{max}$. As for the CanDos formulation the densities are parameterized by the negative exponential of a function L(x) that is continuous and piecewise linear on the intervals I_n . Again we assume the normalization L(0) = 0 and the density thus is entirely determined by the slopes k_n .

In the FFA approach the slope k_n in each interval I_n is determined from suitable restricted vacuum values which we here define as

$$\langle X \rangle_n(\lambda) = \frac{1}{Z_n(\lambda)} \int \mathcal{D}[U] \int \mathcal{D}[\phi] e^{-S_{eff}[U,\mu]} e^{-S_R[\phi,U,\mu]} e^{\lambda X[\phi,U,\mu]} J[\phi,U,\mu] \Theta_n(X[\phi,U,\mu]) ,$$
(33)

where we have defined the support function $\Theta_n(x)$

$$\Theta_n(x) = \begin{cases} 1 \text{ for } x \in I_n ,\\ 0 \text{ else }. \end{cases}$$
(34)

As in the canonical case also the generalized expectation values (33) can be expressed in terms of the parameterized density and computed in closed form, along the lines discussed above. After normalizing them to the form (17) the generalized expectation values are again described by the functions $h(\Delta_n[\lambda - k_n])$ such that the slopes k_n can be determined from 1-parameter fits. Subsequently the densities are constructed from the slopes using (11) and (12), with θ replaced by x. Finally we can compute observables from the densities using (32).

The direct, grand canonical density of states approach discussed in this section for staggered fermions has been discussed for Wilson fermions in [22]. There also first exploratory numerical results were presented and for free fermions it was shown that the density obtained with the FFA approach matches exact reference data from Fourier transformation very well.

5 Summary and outlook

In this paper we have extended our previous work [22], where we presented two new DoS techniques for finite density lattice QCD with Wilson fermions, to the formulation of QCD with staggered fermions. The first formulation is based on the canonical formulation where the canonical partion sum and vacuum expectation values of observables at fixed net quark number are obtained as Fourier moments with respect to imaginary chemical potential. The functional fit approach (FFA) can then be used to compute the density with sufficient accuracy for reliably determining observables for reasonable net quark numbers. We present exploratory tests of the canonical DoS approach for the case of free fermions in 2-d and find that observables such as the chiral condensate at finite net quark numbers reliably match reference data obtained from a direct calculation with Fourier transformation that is possible in the free case.

Our second approach is set up directly in the grand canonical ensemble. The QCD partition sum is rewritten in terms of a suitable pseudo-fermion representation and the imaginary part of the pseudo-fermion action is identified. Using FFA the density is then computed as a function of the imaginary part and grand canonical vacuum expectation values are again obtained as the corresponding oscillating integrals.

Two comments are in oder here: Although the first tests are encouraging, the numerical results presented here clearly constitute only a very preliminary and exploratory assessment of the new techniques. We are currently extending these tests towards QCD in two dimensions as the next test case before approaching the full 4-d theory. We furthermore stress that the techniques we have presented here are not restricted to QCD or other gauge theories with fermions. Also theories with 4-fermi interactions can be accessed after the introduction of suitable Hubbard Stratonovich fields and also for this direction of possible further development we have started exploratory calculations.

Acknowledgments: We thank Mario Giuliani, Peter Kratochwill, Kurt Langfeld and Biagio Lucini for interesting discussions. This work is supported by the Austrian Science Fund FWF, grant I 2886-N27 and partly also by the FWF DK 1203 "Hadrons in Vacuum Nuclei and stars".

References

- A. Gocksch, P. Rossi and U.M. Heller, Quenched Hadronic Screening Lengths At High Temperature, Phys. Lett. B 205 (1988) 334.
- [2] A. Gocksch, Simulating Lattice QCD At Finite Density, Phys. Rev. Lett. 61 (1988) 2054.
- [3] C. Schmidt, Z. Fodor and S.D. Katz, The QCD phase diagram at finite density, PoS LAT 2005 (2006) 163 [hep-lat/0510087].
- [4] Z. Fodor, S.D. Katz and C. Schmidt, The Density of states method at non-zero chemical potential, JHEP 0703 (2007) 121 [hep-lat/0701022].
- [5] S. Ejiri, On the existence of the critical point in finite density lattice QCD, Phys. Rev. D 77 (2008) 014508 [arXiv:0706.3549].
- [6] S. Ejiri et al. [WHOT-QCD Collaboration], Numerical study of QCD phase diagram at high temperature and density by a histogram method, Central Eur. J. Phys. 10 (2012) 1322 [arXiv:1203.3793].
- [7] K. Langfeld, B. Lucini and A. Rago, The density of states in gauge theories, Phys. Rev. Lett. 109 (2012) 111601 [arXiv:1204.3243].
- [8] F. Wang and D.P. Landau, Efficient, Multiple-Range Random Walk Algorithm to Calculate the Density of States, Phys. Rev. Lett. 86 (2001) 2050 [cond-mat/0011174].
- K. Langfeld and J.M. Pawlowski, Two-color QCD with heavy quarks at finite densities, Phys. Rev. D 88 (2013) 071502 [arXiv:1307.0455].
- K. Langfeld and B. Lucini, Density of states approach to dense quantum systems, Phys. Rev. D 90 (2014) 094502 [arXiv:1404.7187].
- [11] K. Langfeld, B. Lucini, R. Pellegrini and A. Rago, An efficient algorithm for numerical computations of continuous densities of states, Eur. Phys. J. C 76 (2016) 306 [arXiv:1509.08391].
- [12] N. Garron and K. Langfeld, Anatomy of the sign-problem in heavy-dense QCD, Eur. Phys. J. C 76 (2016) 569 [arXiv:1605.02709].
- [13] C. Gattringer and K. Langfeld, Approaches to the sign problem in lattice field theory, Int. J. Mod. Phys. A 31 (2016) 1643007 [arXiv:1603.09517].
- [14] N. Garron and K. Langfeld, Controlling the Sign Problem in Finite Density Quantum Field Theory, Eur. Phys. J. C 77 (2017) 470 [arXiv:1703.04649].
- [15] O. Francesconi, M. Holzmann, B. Lucini and A. Rago, Free energy of the self-interacting relativistic lattice Bose gas at finite density, arXiv:1910.11026.
- [16] O. Francesconi, M. Holzmann, B. Lucini, A. Rago and J. Rantaharju, Computing general observables in lattice models with complex actions, arXiv:1912.04190.

- [17] C. Gattringer, M. Giuliani, A. Lehmann and P. Törek, Density of states techniques for lattice field theories using the functional fit approach (FFA), POS LATTICE 2015 (2016) 194 [arXiv:1511.07176].
- [18] M. Giuliani, C. Gattringer and P. Törek, Developing and testing the density of states FFA method in the SU(3) spin model, Nucl. Phys. B 913 (2016) 627 [arXiv:1607.07340].
- [19] M. Giuliani and C. Gattringer, Density of States FFA analysis of SU(3) lattice gauge theory at a finite density of color sources, Phys. Lett. B 773 (2017) 166 [arXiv:1703.03614].
- [20] Y. Delgado Mercado, P. Törek and C. Gattringer, The Z₃ model with the density of states method, PoS LATTICE 2014 (2015) 203 [arXiv:1410.1645].
- [21] C. Gattringer and P. Törek, Density of states method for the Z₃ spin model, Phys. Lett. B 747 (2015) 545 [arXiv:1503.04947].
- [22] C. Gattringer, M. Mandl and P. Törek, New DoS approaches to finite density lattice QCD, arXiv:1911.05320.
- [23] T. A. Manteuffel, The Tchebychev iteration for nonsymmetric linear systems, Num. Math. 28 (1977) 307.
- [24] Y. Saad, "Iterative Methods for Sparse Linear Systems", Society for Industrial and Applied Mathematics, Philadelphia, PA, USA, 2nd ed., 2003.