The nil-blob algebra: An incarnation of type \tilde{A}_1 Soergel calculus and of the truncated blob algebra.

Diego Lobos^{*}, David Plaza[†] and Steen Ryom-Hansen[‡] November 22, 2021

Abstract

We introduce a type B analogue of the nil Temperley-Lieb algebra in terms of generators and relations, that we call the (extended) nil-blob algebra. We show that this algebra is isomorphic to the endomorphism algebra of a Bott-Samelson bimodule in type \tilde{A}_1 . We also prove that it is isomorphic to an idempotent truncation of the classical blob algebra.

1 Introduction

§1.1. Motivation. The study of diagram algebras and categories is currently one of the most active and vibrant areas of representation theory. Among these diagrammatically defined objects of study there are two that play a prominent role: KLR algebras (categories) and Elias and Williamson's diagrammatic Soergel category. Despite being defined with different motivations, in recent years we have seen close connections emerging between these two worlds. For example, Riche and Williamson showed in [22] that the diagrammatic Soergel category acts on the category of tilting modules for GL_n , via an action of the KLR-category. Similar, but not equivalent, ideas were exploited by Elias and Losev in [6]. In that paper the authors work in the opposite direction; they equip a Soergel-type category with a KLR action.

In the same vein, Libedinsky and the second author introduced in [16] the Categorical Blob v/s Soergel conjecture (B(v/s)S-conjecture for short) which posits an equivalence between full subcategories, one for each element in the affine Weyl group of type \tilde{A}_n , of the diagrammatic Soergel category in type \tilde{A}_n and a certain category obtained from a quotient of cyclotomic KLR-algebras: the generalized blob algebras of Martin and Woodcock [19]. Although similar, this conjecture has a fundamental difference with the two aforementioned works: there is no action involved in it! Roughly speaking, we think of Riche and Williamson's and Elias and Losev's works as a kind of 'categorical Schur-Weyl duality'. Just like classical Schur-Weyl duality allows us to pass representation theoretical information between the symmetric group and the general linear group, these works allow us to transfer representation theoretical information between the KLR world and the Soergel world. On the other hand, the B(v/s)S-conjecture tells us that the two worlds are really the 'same'. We stress that both categories involved in this conjecture are skeletal and therefore the equivalence is indeed an isomorphism of categories.

Five months after this paper was finished we learnt from Bowman, Cox and Hazi that they have obtained a proof of the B(v/s)S-conjecture, see [2]. As a matter of fact, their results are more general and the conjecture follows as a particular case. Despite being more general, their work keeps the original spirit of the B(v/s)S-conjecture: the two worlds are the same.

A common feature of the works mentioned so far is the fact that they imply that the relevant decomposition numbers in the counterpart of the Soergel-like category are controlled by the p-Kazhdan-Lusztig basis. For this and other reasons, understanding the p-Kazhdan-Lusztig basis has become one of the most important problems in representation theory. For example, in type \tilde{A}_n a solution to this problem would give a solution to the longstanding problem of finding the decomposition numbers for the symmetric groups in characteristic p. Unfortunately, we are far from a full understanding of the p-Kazhdan-Lusztig basis. This poor understanding of the p-Kazhdan-Lusztig basis is due in part to a lack of a good understanding of the multiplicative structure of the diagrammatic Soergel category and its KLR counterparts. It is with the intention of unraveling these multiplicative structures that this article comes into existence.

^{*}Supported in part by CONICYT-PCHA/Doctorado Nacional/2016-21160722

[†]Supported in part by FONDECYT-Iniciación grant 11160154 and FONDECYT grant 1200341

[‡]Supported in part by FONDECYT grant 1171379

§1.2. Algebras. In this paper we investigate three (more precisely five) different, although well-known, diagram algebras.

The first algebra of our paper is a variation of the blob algebra \mathbb{B}_n . The blob algebra was introduced by Martin and Saleur in [18] via motivations in statistical mechanics. It is a generalization of the Temperley-Lieb algebra and in fact its diagram basis consists of certain marked Temperley-Lieb diagrams. The first diagram algebra of our paper has the same diagram basis as \mathbb{B}_n , but we endow it with a different multiplication rule.

For our second diagram algebra we choose (W, S) of type A_1 and consider a diagrammatically defined subalgebra of the endomorphism algebra $\operatorname{End}_{\mathcal{D}}(\underline{w})$, where \underline{w} is any reduced expression over S and \mathcal{D} denotes the diagrammatic Elias and Williamson's category.

Our third diagram algebra comes from the KLR world. The second and the third author showed in [21] that a quotient of the KLR algebra is isomorphic to the blob algebra \mathbb{B}_n , but our third diagram algebra is a slightly different variation of this algebra, given by idempotent truncation with respect to a singular weight in the associated alcove

In our paper we provide a presentation for each of the three algebras in terms of generators and relations. The three presentations turn out to be identical. Indeed, our first main theorem is the following.

Theorem 1.1. The three aforementioned algebras have a presentation with generators $\mathbb{U}_0, \mathbb{U}_1, \dots, \mathbb{U}_{n-1}$ subject to the relations

$$\mathbb{U}_i^2 = -2\mathbb{U}_i, \qquad if \ 1 \le i < n; \tag{1.1}$$

$$\mathbb{U}_{i}\mathbb{U}_{j}\mathbb{U}_{i} = \mathbb{U}_{i}, \qquad if |i-j| = 1 \text{ and } i, j > 0;$$

$$\mathbb{U}_{i}\mathbb{U}_{j} = \mathbb{U}_{j}\mathbb{U}_{i}, \qquad if |i-j| > 1;$$
(1.2)

$$\mathbb{U}_i \mathbb{U}_j = \mathbb{U}_j \mathbb{U}_i, \qquad if |i - j| > 1; \tag{1.3}$$

$$\mathbb{U}_1 \mathbb{U}_0 \mathbb{U}_1 = 0, \tag{1.4}$$

$$\mathbb{U}_0^2 = 0. \tag{1.5}$$

As far as we know, the abstract algebra defined by the common presentation of the three algebras has not appeared before in the literature; it is the nil-blob algebra \mathbb{NB}_n of the title of the paper.

We also provide a 'regular' version of Theorem 1.1. On the one hand, consider the full endomorphism algebra $\operatorname{End}_{\mathcal{D}}(w)$. On the other hand, consider the truncated blob algebra with respect to a **regular** weight in the associated alcove geometry. Our second main theorem is the following.

Theorem 1.2. These two algebras have a presentation by generators $\mathbb{U}_0, \mathbb{U}_1, \dots, \mathbb{U}_{n-1}$ and \mathbb{J}_n subject to the relations 1.1–1.5 and $\mathbb{J}_n^2 = 0$, together with relations saying that \mathbb{J}_n is central.

We would like to point out that our results are by no means consequences of general principles. Indeed, in general a presentation for an associative algebra \mathcal{A} does not automatically induce a presentation for an (idempotent truncated) subalgebra of A, and in fact our generators for the idempotent truncation of \mathbb{B}_n are highly non-trivial expressions in the KLR-generators for \mathbb{B}_n . Similarly, a presentation for a category \mathcal{C} does not automatically induce a presentation for $\operatorname{End}_{\mathcal{C}}(M)$, where M is an object of \mathcal{C} , and in fact our generators for $\operatorname{End}_{\mathcal{D}}(w)$ are non-trivial expressions in Elias and Williamson's generators for \mathcal{D} . By similar reasons, our results do not follow from the work of Bowman, Cox and Hazi [2], since we cannot obtain in any direct way a presentation for the relevant algebras from their isomorphism's theorem.

For type \tilde{A}_1 we consider Theorem 1.1 and Theorem 1.2 as a satisfactory answer to the question raised at the end of the previous section: understanding the multiplicative structure of the diagrammatic Soergel category and its KLR counterpart. In this setting, we feel that similar presentations for the analogous algebras in type \hat{A}_n would give us some hope of being able to calculate the p-Kazhdan-Lusztig basis. We are not claiming, of course, that this will be enough to compute the p-Kazhdan-Lusztig basis, but it would be a significant step towards this goal.

We conclude this section by highlighting the simplicity of the relations of the nil-blob algebra which should be contrasted with the much more complicated relations in the definitions of the Soergel and KLR diagrams. In short, once the correct point of view is found, complicated diagrams manipulations become easier ones. The above give us some reasons to be optimistic with respect to a possible generalization of our results for type A_n . We expect to consider this problem elsewhere in the future.

§1.3. Structure of the paper. Let us briefly indicate the layout of the paper. Throughout the paper we fix a ground field \mathbb{F} with $\operatorname{char}(\mathbb{F}) \neq 2$. In the following section 2 we introduce the main object of our paper, namely the nil-blob algebra \mathbb{NB}_n . We also introduce the extended nil-blob algebra \mathbb{NB}_n by adding an extra generator \mathbb{J}_n which is central in \mathbb{NB}_n . We next go on to prove that \mathbb{NB}_n is a diagram algebra where the diagram basis is the same as the one used for the original blob algebra, but where the multiplication rule is modified. The candidates for the diagrammatic counterparts of the generators \mathbb{U}_i 's are the obvious ones, but the fact that these diagrams generate the diagram algebra is not so obvious. We establish it in Theorem 2.5. From this Theorem we obtain the dimensions of \mathbb{NB}_n and \mathbb{NB}_n and we also deduce from it that \mathbb{NB}_n is a cellular algebra in the sense of Graham and Lehrer. Finally, we indicate that this cellular structure is endowed with a family of JM-elements, in the sense of Mathas.

Section 3 of our paper is devoted to the diagrammatic Soergel category \mathcal{D} . We begin the section by recalling the relevant notations and definitions concerning \mathcal{D} . This part of the section is valid for general Coxeter systems (W, S), but we soon focus on type \tilde{A}_1 , with $S = \{s, t\}$. The objects of \mathcal{D} are expression over S. We fix the expression $\underline{w} := \underbrace{sts...}_{stimes}$ and consider throughout the section the corresponding endomorphism algebra $\tilde{A}_w := \operatorname{End}_{\mathcal{D}}(\underline{w})$. This

is the second diagram algebra of our paper. We find diagrammatic counterparts of the \mathbb{U}_i 's and \mathbb{J}_n and obtain from this homomorphisms from \mathbb{NB}_n and $\widetilde{\mathbb{NB}}_n$ to \tilde{A}_w . The diagram basis for \tilde{A}_w is Elias and Williamson's diagrammatic version of Libedinsky's light leaves and it is a cellular basis for \tilde{A}_w . For general (W,S) the combinatorics of this basis is quite complicated, but in type \tilde{A}_1 it is much easier, in particular there is a non-recursive description of it, due to Libedinsky. Using this we obtain in Theorem 3.8 and Corollary 3.9 the main results of this section, stating that there is a diagrammatically defined subalgebra A_w of \tilde{A}_w and that the above homomorphisms induce isomorphisms $\mathbb{NB}_n \cong A_w$ and $\widetilde{\mathbb{NB}}_n \cong \tilde{A}_w$. Similarly to the situation in section 2, the most difficult part of these results is the fact that the diagrammatic counterparts of the \mathbb{U}_i 's and \mathbb{J}_n generate the algebras in question. The proof of this generation result relies on long calculations with Soergel calculus, and is quite different from the proof of the generation result of the previous section 2.

In the rest of the paper, that is in sections 4, 5 and 6, we consider the idempotent truncation of the blob algebra. This is technically the most difficult part of our paper, but in fact we first discovered our results in this setting.

In section 4 we fix the notation and give the necessary background for the KLR-approach to the representation of the blob algebra. In particular we recall the graded cellular basis for \mathbb{B}_n , introduced in [21], the relevant alcove geometry, which is of type \tilde{A}_1 , and the idempotent truncated subalgebra $\mathbb{B}_n(\lambda)$ of \mathbb{B}_n . This is the diagram algebra that is studied in the rest of the paper. We use the alcove geometry to distinguish between the regular and the singular cases for $\mathbb{B}_n(\lambda)$. We also recall the indexation of the cellular basis in terms of paths in this geometry. Finally, in Algorithm 4.6 and Theorem 4.7 we explain how to obtain reduced expressions for the group elements associated with these paths, in the symmetric group \mathfrak{S}_n . We remark that Algorithm 4.6 has certain flexibility built in, which is of importance for the following sections.

In section 5 we consider $\mathbb{B}_n(\lambda)$ in the singular case. The main result is our Theorem 4.29, establishing an isomorphism $\mathbb{B}_n(\lambda) \cong \mathbb{NB}_n$. The idea behind this isomorphism Theorem is essentially the same as the idea behind the previous two isomorphism Theorems, but once again the technical details are very different. The diagrammatic counterparts of the generators $\mathbb{U}_1, \ldots, \mathbb{U}_{n-1}$ are here the 'diamond' diagrams found recently by Libedinsky and the second author in [16], whereas the diagrammatic counterpart of \mathbb{U}_0 is given directly by the KLR-type presentation. Once again, the most difficult part of the isomorphism Theorem is the fact that these elements actually generate the whole diagram algebra. We obtain this fact by showing that the graded cellular basis elements for $\mathbb{B}_n(\lambda)$ can all be written in terms of them. This involves calculations with the KLR-relations.

Finally, in section 6 we consider the regular case which is slightly more complicated than the singular case. Our main result is here Theorem 5.7, establishing the isomorphism $\mathbb{B}_n(\lambda) \cong \widetilde{\mathbb{NB}}_n$. The proof involves more calculations with the KLR-relations, in the same spirit as the ones in section 5.

2 The Nil-blob Algebra

Throughout the paper we fix a field \mathbb{F} with char(\mathbb{F}) $\neq 2$. All our algebras are associative and unital \mathbb{F} -algebras.

In this section we introduce and study the basic properties of the nil-blob algebra. Let us first recall the definition of the classical blob algebra \mathbb{B}_n . It was introduced by Martin and Saleur in [18]. We fix $q \in \mathbb{F}^{\times}$ and define for any

 $k \in \mathbb{Z}$ the usual Gaussian integer

$$[k] := q^{k-1} + q^{k-3} + \ldots + q^{-k+3} + q^{-k+1}.$$
(2.1)

Definition 2.1. Let $m \in \mathbb{Z}$ with $[m] \neq 0$. The blob algebra $\mathbb{B}_n(m) = \mathbb{B}_n$ is the algebra generated by $\mathbb{V}_0, \mathbb{V}_1, \dots, \mathbb{V}_{n-1}$ subject to the relations

$$\mathbb{V}_i^2 = -[2]\mathbb{V}_i, \qquad if \ 1 \le i < n; \tag{2.2}$$

$$\mathbb{V}_i \mathbb{V}_j \mathbb{V}_i = \mathbb{V}_i, \qquad if |i - j| = 1 \text{ and } i, j > 0; \tag{2.3}$$

$$V_i V_j = V_j V_i, \qquad if |i - j| > 1; \tag{2.4}$$

$$\mathbb{V}_1 \mathbb{V}_0 \mathbb{V}_1 = [m-1] \mathbb{V}_1, \tag{2.5}$$

$$\mathbb{V}_0^2 = -[m]\mathbb{V}_0. \tag{2.6}$$

An important feature of \mathbb{B}_n is the fact that it is a diagram algebra. The diagram basis consists of blobbed (marked) Temperley-Lieb diagrams on n points where only arcs exposed to the left side of the diagram may be marked and at most once. The multiplication D_1D_2 of two diagrams D_1 and D_2 is given by concatenation of them, with D_1 on top of D_2 . This concatenation process may give rise to internal marked or unmarked loops, as well as arcs with more than one mark. The internal unmarked loops are removed from a diagram by multiplying it by -[2], whereas the internal marked loops are removed from a diagram by multiplying it by -[m-1]/[m]. Finally, any diagram with r > 1 marks on an arc is set equal to the same diagram with the (r-1) extra marks removed. These marked Temperley-Lieb diagrams are called blob diagrams. In Figure 1 we give an example with n = 20. The color red in Figure 1 is only used to indicate those arcs that are not exposed to the left side of the diagram and therefore cannot be marked. For any of the black arcs the blob is optional.

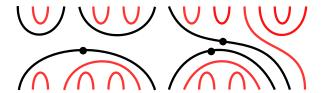


Figure 1: Blob diagram example with n = 20.

Motivated in part by \mathbb{B}_n we now define the nil-blob algebra \mathbb{NB}_n and its extended version $\widetilde{\mathbb{NB}}_n$. They are the main objects of study of this paper.

Definition 2.2. The nil-blob algebra \mathbb{NB}_n is the algebra on the generators $\mathbb{U}_0, \mathbb{U}_1, \dots, \mathbb{U}_{n-1}$ subject to the relations

$$\mathbb{U}_i^2 = -2\mathbb{U}_i, \qquad if \ 1 \le i < n; \tag{2.7}$$

$$\mathbb{U}_i \mathbb{U}_i \mathbb{U}_i = \mathbb{U}_i, \qquad if |i - j| = 1 \text{ and } i, j > 0; \tag{2.8}$$

$$\mathbb{U}_i \mathbb{U}_j = \mathbb{U}_j \mathbb{U}_i, \qquad if |i - j| > 1; \tag{2.9}$$

$$\mathbb{U}_1 \mathbb{U}_0 \mathbb{U}_1 = 0, \tag{2.10}$$

$$\mathbb{U}_0^2 = 0. \tag{2.11}$$

The extended nil-blob algebra \mathbb{NB}_n is the algebra obtained from \mathbb{NB}_n by adding an extra generator \mathbb{J}_n which is central and satisfies $\mathbb{J}_n^2 = 0$.

Remark 2.3. Note that the sign in 2.7 is unimportant. Indeed, replacing \mathbb{U}_i with $-\mathbb{U}_i$ we get a presentation as in Definition 2.2 but with the sign in 2.7 positive.

It is known from [21] that \mathbb{B}_n is a \mathbb{Z} -graded algebra. This is also the case for \mathbb{NB}_n and $\widetilde{\mathbb{NB}}_n$ but is actually much easier to prove.

Lemma 2.4. The rules $\deg(\mathbb{U}_i) = 0$ for i > 0 and $\deg(\mathbb{U}_0) = \deg(\mathbb{J}_n) = 2$ define (positive) \mathbb{Z} -gradings on \mathbb{NB}_n and $\widetilde{\mathbb{NB}}_n$.

Proof. One checks easily that the relations are homogeneous with respect to deg.

Our first goal is to show that \mathbb{NB}_n is a diagram algebra with the same diagram basis as for \mathbb{B}_n , but with a slightly different multiplication rule. Indeed, in \mathbb{NB}_n an internal unmarked loop is removed from a diagram by multiplying it with -2, whereas diagrams in \mathbb{NB}_n with a marked loop are set to zero. Moreover, in \mathbb{NB}_n diagrams with a multiple marked arc are also set equal to zero. This defines an associative multiplication with identity element given as

That \mathbb{NB}_n has this diagram realization follows from the results presented in the Appendix of [5], but for the reader's convenience we here present a different more self-contained proof of this fact, avoiding the theory of projection algebras. Let us denote by \mathbb{NB}_n^{diag} the diagram algebra indicated above, with basis given by blob diagrams and multiplication rule as explained in the previous paragraph. We then prove the following Theorem:

Theorem 2.5. There is an isomorphism between \mathbb{NB}_n and \mathbb{NB}_n^{diag} induced by

$$\mathbb{U}_0 \mapsto \left\{ \begin{array}{c|c} & & & & \\ & & & \\ & & & \\ & & & \\ \end{array} \right\}, \quad \mathbb{U}_i \mapsto \left\{ \begin{array}{c|c} & & & \\ & & & \\ & & & \\ \end{array} \right\} \dots \dots$$

$$(2.13)$$

In particular, \mathbb{NB}_n has the same dimension as \mathbb{B}_n , in other words

$$\dim_{\mathbb{F}}(\mathbb{NB}_n) = \binom{2n}{n}.\tag{2.14}$$

Proof. One easily checks that the diagrams in 2.13 satisfy the relations for the \mathbb{U}_i 's in Definition 2.2 and so at least 2.13 induces an algebra homomorphism $\varphi : \mathbb{NB}_n \to \mathbb{NB}_n^{diag}$.

Although it is not possible to determine the dimension of \mathbb{NB}_n directly, we can still get an upper bound for it using normal forms as follows. For $0 \le j \le i \le n-1$ we define

$$\mathbb{U}_{ij} := \mathbb{U}_i \mathbb{U}_{i-1} \cdots \mathbb{U}_{j+1} \mathbb{U}_j \in \mathbb{NB}_n. \tag{2.15}$$

We consider ordered pairs (I, J) formed by sequences of numbers in $\{0, 1, 2, ..., n-1\}$ of the same length k such that $I = (i_1, i_2, ..., i_k)$ is strictly increasing, such that $J = (j_1, j_2, ..., j_k)$ is strictly increasing too, except that there may be repetitions of 0, and such that $j_s \leq i_s$ for all $1 \leq s \leq k$. For such pairs we define

$$\mathbb{U}_{IJ} := \mathbb{U}_{i_1 j_1} \mathbb{U}_{i_2 j_2} \cdots \mathbb{U}_{i_k j_k}. \tag{2.16}$$

A monomial of this form is called *normal*. We denote by \mathcal{NM}_n the set formed by all normal monomials in \mathbb{NB}_n together with 1. For n=2 we have

$$\mathcal{NM}_1 = \{1, \mathbb{U}_0, \mathbb{U}_1, \mathbb{U}_1 \mathbb{U}_0, \mathbb{U}_0 \mathbb{U}_1, \mathbb{U}_0 \mathbb{U}_1 \mathbb{U}_0\}, \tag{2.17}$$

whereas for n=3

$$\mathcal{NM}_{2} = \{1, \mathbb{U}_{0}, \mathbb{U}_{1}\mathbb{U}_{0}, \mathbb{U}_{1}, \mathbb{U}_{2}\mathbb{U}_{1}\mathbb{U}_{0}, \mathbb{U}_{2}\mathbb{U}_{1}, \mathbb{U}_{2}, \mathbb{U}_{0}\mathbb{U}_{1}\mathbb{U}_{0}, \mathbb{U}_{0}\mathbb{U}_{1}, \mathbb{U}_{0}\mathbb{U}_{2}\mathbb{U}_{1}\mathbb{U}_{0}, \mathbb{U}_{0}\mathbb{U}_{2}\mathbb{U}_{1}, \mathbb{U}_{0}\mathbb{U}_{2}\mathbb{U}_{1}, \mathbb{U}_{0}\mathbb{U}_{2}\mathbb{U}_{1}\mathbb{U}_{0}, \mathbb{U}_{0}\mathbb{U}_{1}\mathbb{U}_{0}, \mathbb{U}_{0}\mathbb{U}_{1}\mathbb{U}_{0}, \mathbb{U}_{0}\mathbb{U}_{1}\mathbb{U}_{0}\mathbb{U}_{2}\mathbb{U}_{1}, \mathbb{U}_{0}\mathbb{U}_{1}\mathbb{U}_{0}\mathbb{U}_{2}\mathbb{U}_{1}, \mathbb{U}_{0}\mathbb{U}_{1}\mathbb{U}_{0}\mathbb{U}_{2}\mathbb{U}_{1}, \mathbb{U}_{0}\mathbb{U}_{1}\mathbb{U}_{0}\mathbb{U}_{2}\mathbb{U}_{1}, \mathbb{U}_{0}\mathbb{U}_{1}\mathbb{U}_{0}\mathbb{U}_{2}\mathbb{U}_{1}, \mathbb{U}_{0}\mathbb{U}_{1}\mathbb{U}_{0}\mathbb{U}_{2}\mathbb{U}_{1}\mathbb{U}_{0}, \mathbb{U}_{0}\mathbb{U}_{1}\mathbb{U}_{0}\mathbb{U}_{2}\mathbb{U}_{1}, \mathbb{U}_{0}\mathbb{U}_{1}\mathbb{U}_{0}\mathbb{U}_{2}\mathbb{U}_{1}\mathbb{U}_{0}, \mathbb{U}_{0}\mathbb{U}_{1}\mathbb{U}_{0}\mathbb{U}_{2}\mathbb{U}_{1}\mathbb{U}_{0}\mathbb{U}_{2}\mathbb{U}_{1}\mathbb{U}_{0}\mathbb{U}_{2}\mathbb{U}_{1}\mathbb{U}_{0}, \mathbb{U}_{0}\mathbb{U}_{1}\mathbb{U}_{0}\mathbb{U}_{2}\mathbb{U}_{1}\mathbb{U}_{0}\mathbb{U}_{$$

In general, using the relations given in Definition 2.2 one easily checks that \mathcal{NM}_n spans \mathbb{NB}_n . Indeed, we have that $\{\mathbb{U}_0, \mathbb{U}_1, \dots, \mathbb{U}_{n-1}\} \subseteq \mathcal{NM}_n$ and that any product of the form $\mathbb{U}_i\mathbb{U}_{IJ}$ can be written as a linear combination of elements of \mathcal{NM}_n . On the other hand, the set \mathcal{NM}_n is in bijection with the set of positive fully commutative elements of the Coxeter group of type B_n . In particular, the cardinality of \mathcal{NM}_n is known to be $\binom{2n}{n}$, see for example [1]. Hence we deduce that

$$\dim \mathbb{NB}_n \le \dim \mathbb{NB}_n^{diag} \tag{2.19}$$

since $\dim \mathbb{NB}_n^{diag} = \dim \mathbb{B}_n = \binom{2n}{n}$. Thus, in order to show the Theorem we must check that φ is surjective, or equivalently that the diagrams in 2.13 generate \mathbb{NB}_n^{diag} .

Let us first focus on the 'Temperley-Lieb part' of \mathbb{NB}_n^{diag} , that is the subalgebra of \mathbb{NB}_n^{diag} consisting of the linear combinations of Temperley-Lieb diagrams, the unmarked diagrams from \mathbb{NB}_n^{diag} . There is a concrete algorithm for obtaining any Temperley-Lieb diagram as a product of the $\varphi(\mathbb{U}_i)$'s, where i > 0, and so these diagrams generate the subalgebra. Although it is well known, we still explain how it works since we need a small variation of it.

In the following, whenever $\mathbb{U} \in \mathbb{NB}_n$ we shall often write $\mathbb{U} \in \mathbb{NB}_n^{diag}$ for $\varphi(\mathbb{U})$. This should not cause confusion.

Let D be a Temperley-Lieb diagram on n points with l through lines and let k = (n-l)/2. We associate with D two standard tableaux top(D) and bot(D) of shape $\lambda = (1^{l+k}, 1^k)$ as follows. For top(D) we go through the upper points of D, placing 1 in position (1,1) of top(D), then 2 in position (1,2) if 2 is the right end point of a horizontal arc, otherwise in position (2,1), and so on recursively. Thus, having placed $1,2\ldots,i-1$ in top(D) we place i in the first vacant position of the second column if i is the right end point of a horizontal arc, otherwise in the first vacant position of the first column. The standard tableau bot(D) is constructed the same way, using the bottom points of D. An example of this process is illustrated in the Figures 2 and 3.



Figure 2: A Temperley-Lieb diagram.

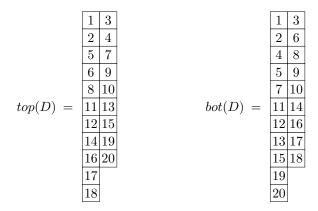


Figure 3: The tableaux top(D) and bot(D) associated with the diagram D in Figure 2.

It is well known, and easy to see, that the map $D \mapsto (top(D), bot(D))$ is a bijection between Temperley-Lieb diagrams and pairs of two column standard tableaux of the same shape.

For \mathbf{t} any Young tableau and $1 \le k \le n$ we define $\mathbf{t}|_k$ as the restriction of \mathbf{t} to the set $\{1, 2, \dots, k\}$. We may then consider a two-column standard tableaux \mathbf{t} as a sequence of pairs $(i, \text{diff}(\mathbf{t}|_i))$ for $i = 0, 1, 2, \dots, n$, where $\text{diff}(\mathbf{t}|_i)$ is the difference between the lengths of the first and the second column of the underlying shape of $\mathbf{t}|_i$ (here i = 0 corresponds to the pair (0,0)). We then plot these pairs in a coordinate system, using matrix convention for the coordinates.

This may be viewed as a walk in this coordinate system, where at level i we step once to the left if i + 1 is in the second column of \mathfrak{t} and otherwise once to the right. In Figure 4 we have indicated the corresponding walks for top(D) and bot(D) where D is as above in Figure 2.

A Temperley-Lieb diagram D is given uniquely by (top(D), bot(D)) and so we introduce half-diagrams T(D) and B(D) corresponding to top(D) and bot(D). For example the half-diagrams T(D) and B(D) for D in Figure 2 are given below in Figure 5

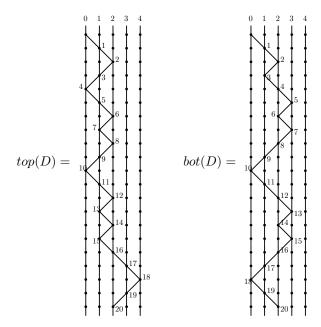


Figure 4: The two walks associated with D of Figure 2.

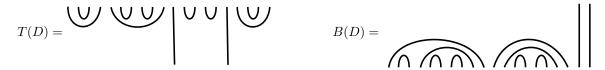


Figure 5: The diagrams T(D) and B(D) for D as in Figure 2.

Recall that for any two column partition λ there is unique maximal λ -tableau \mathbf{t}^{λ} under the dominance order. It is constructed as the row reading of λ . For example, for $\lambda = (1^{11}, 1^9)$ we give in Figure 6 the tableau \mathbf{t}^{λ} and its corresponding bottom half-diagram.

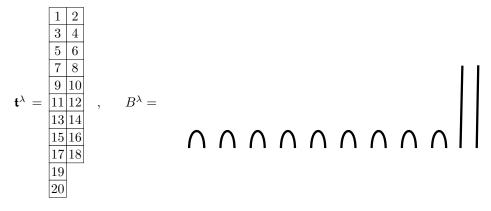


Figure 6: The tableau \mathbf{t}^{λ} and its associated bottom half-diagram for $\lambda = (1^{11}, 1^9)$.

For the same λ , the walk corresponding to \mathbf{t}^{λ} is indicated three times in Figure 7 where in the middle and on the right we have colored it red and have combined it with the walks for top(D) and bot(D) coming from Figure 4.

The algorithm for generating the Temperley-Lieb diagrams consists now in filling in the area between the walks for \mathbf{t}^{λ} and bot(D) (resp. top(D)) one column at the time, and then multiplying with the corresponding \mathbb{U}_i 's. For example, using Figure 8, we find that to obtain bot(D) from the walk for \mathbf{t}^{λ} we should first multiply by $\mathbb{U}_2\mathbb{U}_4\mathbb{U}_6\mathbb{U}_8\mathbb{U}_{12}\mathbb{U}_{14}\mathbb{U}_{16}$ corresponding to the blue area, and then with $\mathbb{U}_5\mathbb{U}_7\mathbb{U}_{13}\mathbb{U}_{15}$, corresponding to the green area,

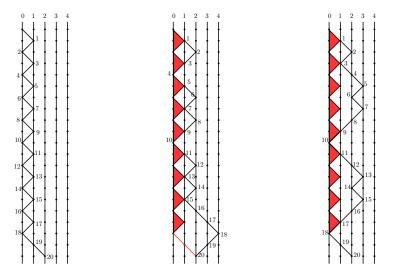


Figure 7: For $\lambda = (1^{11}, 1^9)$ we give on the left the walk for \mathbf{t}^{λ} and include in the middle and on the right the walks for top(D) and bot(D), coming from Figure 4.

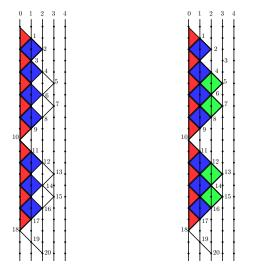


Figure 8: The algorithm illustrated on bot(D) as in Figure 7.

that is we have that

$$B(D) = B^{\lambda}(\mathbb{U}_{2}\mathbb{U}_{4}\mathbb{U}_{6}\mathbb{U}_{8}\mathbb{U}_{12}\mathbb{U}_{14}\mathbb{U}_{16})(\mathbb{U}_{5}\mathbb{U}_{7}\mathbb{U}_{13}\mathbb{U}_{15})$$
(2.20)

where B(D) is the half-diagram in Figure 5 and B^{λ} is the diagram defined in Figure 6. Similarly, we have that

$$T(D) = \mathbb{U}_{18}(\mathbb{U}_{17}\mathbb{U}_{19})(\mathbb{U}_2\mathbb{U}_6\mathbb{U}_8\mathbb{U}_{12}\mathbb{U}_{14}\mathbb{U}_{16}\mathbb{U}_{18})T^{\lambda}$$
(2.21)

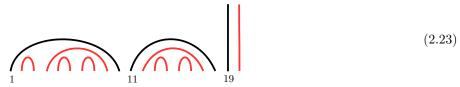
where T(D) is the half-diagram in Figure 5 and T^{λ} is the reflection through a horizontal axis of B^{λ} . Since $T^{\lambda}B^{\lambda} = \mathbb{U}_1\mathbb{U}_3\mathbb{U}_5\mathbb{U}_7\mathbb{U}_9\mathbb{U}_{11}\mathbb{U}_{13}\mathbb{U}_{15}\mathbb{U}_{17}$ we get now D as a product of \mathbb{U}_i 's:

$$D = T(D)B(D) = \mathbb{U}_{18}(\mathbb{U}_{17}\mathbb{U}_{19})(\mathbb{U}_2\mathbb{U}_6\mathbb{U}_8\mathbb{U}_{12}\mathbb{U}_{14}\mathbb{U}_{16}\mathbb{U}_{18})T^{\lambda}B^{\lambda}(\mathbb{U}_2\mathbb{U}_4\mathbb{U}_6\mathbb{U}_8\mathbb{U}_{12}\mathbb{U}_{14}\mathbb{U}_{16})(\mathbb{U}_5\mathbb{U}_7\mathbb{U}_{13}\mathbb{U}_{15}). \tag{2.22}$$

Summing up, we have shown that any unmarked blob diagram can be obtained as a product of the generators \mathbb{U}_i 's, for i > 0.

We now explain how to obtain the marks on the arcs. In the case of B as before there are three arcs that may

carry a mark, namely the black arcs below



A main general observation for what follows is that these arcs are in correspondence with the 'contacts' between the associated walk and the vertical 0-line. To be precise for i = 0, 1, ..., n-1 we have that (i, 0) belongs to the walk for B if and only if i + 1 is the leftmost point of an arc that may be marked. For instance, using the walk in Figure 8 for the above B we see that these points are 1,11 and 19, as one indeed observes in 2.23.

These contacts points induce a partition of the indices $1 \le i \le n$ in subsets that we call contact intervals. Thus in the example given in Figure 8, the first contact interval consists of the indices $1 \le i \le 10$, the second of $11 \le i \le 18$ and the third of 19 and 20. We stress that the smallest number in each contact interval is odd. On the other hand, under the above process of filling in the areas, the \mathbb{U}_i 's, where i corresponds to the rightmost index of some contact interval, are not needed. But from this we deduce that the indices corresponding to distinct contact intervals give rise to commuting \mathbb{U}_i 's and hence we can in fact fill in one contact interval at the time. We choose to do so going through the contact interval of each walk from bottom to the top.

Our second observation is that any diagram of the form

can be generated by the \mathbb{U}_i 's since indeed it is equal to

$$(\mathbb{U}_1\mathbb{U}_3\mathbb{U}_5\cdots\mathbb{U}_{2i+1})\mathbb{U}_0(\mathbb{U}_2\mathbb{U}_4\mathbb{U}_6\cdots\mathbb{U}_{2i+2})(\mathbb{U}_1\mathbb{U}_3\mathbb{U}_5\cdots\mathbb{U}_{2i+1}). \tag{2.25}$$

In Figure 9 we give the case i = 2 and n = 9.

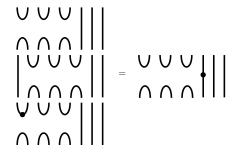


Figure 9: Illustration of equation 2.25 for n = 9 and i = 2.

The algorithm for obtaining any marked diagram now consists in filling in the contact intervals, from bottom to top, and multiplying by a diagram of the form given in 2.24, for each contact interval that requires a mark. Let us illustrate a few step of it on the blob diagram given in Figure 1. Its bottom and top halves are given in Figure 5. Both of them have three contact intervals. The third contact interval is $\{11, 12, ..., 20\}$ for the top diagram and, as we have already seen, $\{19, 20\}$ for the bottom diagram. Multiplying with the corresponding \mathbb{U}_i 's on $T^{\lambda}B^{\lambda}$ we get the diagram



Suppose now that we want to produce the blob diagram from Figure 1. Then we need a mark on the first through line and thus we multiply below with a diagram of the form 2.24 with i = 8 which gives us

settling the third contact interval, at least up to a unit in \mathbb{F} . The algorithm now goes on with the second contact interval, etc. The Theorem is proved.

In view of the Theorem 2.5 we shall write $\mathbb{NB}_n = \mathbb{NB}_n^{diag}$. Similarly we shall in general write \mathbb{U} for $\varphi(\mathbb{U})$.

The next corollary is an immediate consequence of Theorem 2.5.

Corollary 2.6. The set \mathcal{NM}_n is a basis for \mathbb{NB}_n . Similarly, the set

$$\widetilde{\mathcal{NM}}_n := \{ X \mathbb{J}_n^i \mid X \in \mathcal{NM}_n, i \in \{0, 1\} \}$$
(2.28)

is a basis for $\widetilde{\mathbb{NB}}_n$. Consequently, $\dim \widetilde{\mathbb{NB}}_n = 2\binom{2n}{n}$.

We refer to the set \mathcal{NM}_n (resp. $\widetilde{\mathcal{NM}}_n$) as the normal basis of \mathbb{NB}_n (resp. $\widetilde{\mathbb{NB}}_n$).

Corollary 2.7. \mathbb{NB}_n is a cellular algebra in the sense of Graham and Lehrer, see [9], with the same cellular datum as for \mathbb{B}_n , see for example [10, 21] for this cellular structure.

Proof. In view of the diagrammatic description, given right after Lemma 2.4, of the multiplication in \mathbb{NB}_n , this is essentially the same as the proof of cellularity of \mathbb{B}_n . To be more precise, with a blob diagram D, we first associate the number of through arcs of D, that is the number of arcs going from the top to the bottom of the diagram. The blob diagram in Figure 1 has for example two through arcs. We would next also like to associate with D a top and a bottom blob half-diagram, T(D) and B(T) which should give rise to a bijection $D \mapsto (T(D), B(D))$, as in the case of Temperley-Lieb diagrams. But here we encounter the problem that the leftmost through arc may be blobbed, which makes it unclear whether the corresponding blob should belong to T(D) or to B(T).

We resolve this problem as follows. We first consider only those blob diagrams whose leftmost through arc either does not exist or is unmarked. For each such diagram D there is no problem in defining T(D) and B(T) and we consider the corresponding map $\varphi_1: D \mapsto (T(D), B(D))$. For k a non-negative integer, we define correspondingly $Tab(k) := \{T(D) \mid D \text{ has } k \text{ through arcs} \}$. We next consider the blob diagrams D that have through arcs such that the leftmost one of these is marked. For these D we first remove the mark on the through arc and next apply φ_1 . This gives a map $\varphi_2: D \mapsto (T(D), B(D))$ and for k a negative integer we define correspondingly $Tab(k) := \{T(D) \mid D \text{ has } -k \text{ through arcs} \}$. With this notation we now have the following description of our basis for \mathbb{NB}_n .

$$\mathcal{NM}_n = \{ D\iota(D') \mid D \in \text{Tab}(k), D' \in \text{Tab}(k), k \in \{n, n-2, \dots, -n\} \}$$
 (2.29)

where ι is the reflection along a horizontal axis.

We define an order relation on \mathbb{Z} via $k \prec l$ if |k| < |l| of if |k| = |l| and k < l. Suppose now that $D\iota(D') \in \mathcal{NM}_n$. Then if follows from the diagrammatic description of the multiplication in \mathbb{NB}_n that $\mathbb{U}_i D\iota(D')$ and $D\iota(D')\mathbb{U}_i$ are linear combinations of $\{D\iota(D') \mid D, D' \in \text{Tab}(l) \text{ where } l \leq k\}$. Moreover, it also follows from that description that if the expansion of $\mathbb{U}_i D\iota(D')$ has a nonzero term of the form $D_1\iota(D'_1)$ where $D_1, D'_1 \in \text{Tab}(k)$ then the expansion of $\mathbb{U}_i D\iota(D')$ in fact only involves terms of the form $D_2\iota(D')$; in other words with the same bottom half-diagram as $D\iota(D')$, and similarly for $D\iota(D')\mathbb{U}_i$. But these two statements amount to \mathcal{NM}_n being a cellular basis for \mathbb{NB}_n , see Definition 1.1 of [9].

In the next section we shall show that there is another cellular structure on \mathbb{NB}_n , given by Soergel calculus, That cellular structure is endowed with a family of JM-elements, in the sense of [20]:

Definition 2.8. We define the JM-elements $\mathbb{L}_1, \mathbb{L}_2, \dots, \mathbb{L}_n$ of \mathbb{NB}_n via $\mathbb{L}_1 = \mathbb{U}_0$ and recursively

$$\mathbb{L}_{i+1} = \mathbb{U}_i \mathbb{L}_i + \mathbb{L}_i \mathbb{U}_i - 2\mathbb{U}_i \sum_{j=1}^{i-1} \mathbb{L}_j, \ i \ge 1.$$

$$(2.30)$$

Lemma 2.9. The \mathbb{L}_i 's have the following properties.

a) $\mathbb{L}_i \mathbb{L}_j = \mathbb{L}_i \mathbb{L}_i$ for all i, j.

b)
$$\mathbb{L}_1^2 = 0$$
 and that $\mathbb{L}_i^2 = -2\mathbb{L}_i \sum_{j=1}^{i-1} \mathbb{L}_j$ for all $1 < i \le n$.

In Figure 10 we give the JM-elements for n=3.

$$\mathbb{L}_1 = \left\{ \begin{array}{c|cccc} \mathbb{L}_1 & \mathbb{L}_2 & \mathbb{U} & \mathbb{L}_3 & \mathbb{U} &$$

Figure 10: The JM-elements \mathbb{L}_i for n=3.

It follows from the results of section 5 of our paper that there is yet another cellular structure on \mathbb{NB}_n , coming from the blob algebra. That cellular structure is also endowed with a family of JM-elements:

Definition 2.10. We define the JM-elements $\mathbb{Y}_1, \mathbb{Y}_2, \dots, \mathbb{Y}_n$ of \mathbb{NB}_n via $\mathbb{Y}_1 = \mathbb{U}_0$ and recursively

$$Y_{i+1} = (U_i + 1)Y_i(U_i + 1), \ i \ge 1.$$
(2.31)

In Figure 11, we give these JM-elements for n=3.

Lemma 2.11. The \mathbb{Y}_i 's have the following properties.

- a) $\mathbb{Y}_i \mathbb{Y}_j = \mathbb{Y}_j \mathbb{Y}_i$ for all i, j.
- **b)** $\mathbb{Y}_i^2 = 0$ for all i.

Proof. We give the proof in Remark 4.30.

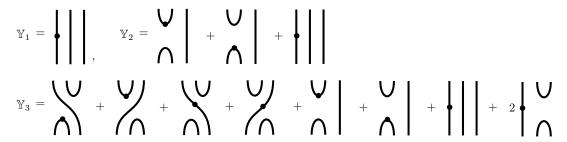


Figure 11: The JM-elements \mathbb{Y}_i for n=3.

As mentioned above, the \mathbb{Y}_i 's are (nilpotent) JM-elements for \mathbb{NB}_n with respect to the cellular structure on \mathbb{NB}_n given in Corollary 2.7. Calculations for small n seem to indicate that the various cellular structures on \mathbb{NB}_n are in fact equal. Of course, this does not contradict the fact that the families of JM-elements are different, since there is no uniqueness statement for JM-elements.

3 Soergel calculus for \tilde{A}_1 .

In this section, we start out by briefly recalling the diagrammatic Soergel category \mathcal{D} associated with the affine Weyl group W of type \tilde{A}_1 . This category \mathcal{D} was introduced in [7], in the complete generality of any Coxeter system (W, S). The objects of \mathcal{D} are expressions \underline{w} over S and hence for any such \underline{w} we can introduce an algebra $\tilde{A}_w := \operatorname{End}_{\mathcal{D}}(\underline{w})$. In the main result of this section we show that \tilde{A}_w and a natural subalgebra $A_w \subset \tilde{A}_w$ of it are isomorphic to the nil-blob algebras $\widetilde{\mathbb{NB}}_n$ and \mathbb{NB}_n from the previous section.

Let $S := \{s, t\}$ and let W be the Coxeter group on S defined by

$$W := \langle \mathbf{s}, t \mid \mathbf{s}^2 = t^2 = e \rangle. \tag{3.1}$$

Thus W is the infinite dihedral group or the affine Weyl group of type \tilde{A}_1 . Given a non-negative integer n, we let

$$n_s := \underbrace{sts\dots}_{n\text{-times}} \qquad n_t := \underbrace{tst\dots}_{n\text{-times}}$$

$$(3.2)$$

with the conventions that $0_s := 0_t := e$. It is easy to see from 3.1 that n_s and n_s are reduced expressions and that each element in W is of the form n_s or n_t for a unique choice of n and s or t. Note that the elements of W are rigid, that is they have a unique reduced expression.

The construction of \mathcal{D} depends on the choice of a realization \mathfrak{h} of (W, S), which by definition is a representation \mathfrak{h} of W, with associated roots and coroots, see [7, Section 3.1] for the precise definition.

In this paper, our \mathfrak{h} will be the geometric representation of W defined over \mathbb{F} , see [13, Section 5.3]. The coroots are the basis of \mathfrak{h} , that is $\mathfrak{h} = \mathbb{F}\alpha_s^{\vee} \oplus \mathbb{F}\alpha_t^{\vee}$ and in terms of this basis the representation \mathfrak{h} of W is given by

$$s \to \begin{pmatrix} -1 & 2 \\ 0 & 1 \end{pmatrix}, \qquad t \to \begin{pmatrix} 1 & 0 \\ 2 & 1 \end{pmatrix}.$$
 (3.3)

The roots $\alpha_s, \alpha_t \in \mathfrak{h}^*$ are now given by

$$\alpha_s(\alpha_s^{\vee}) = 2, \quad \alpha_t(\alpha_s^{\vee}) = -2, \quad \alpha_s(\alpha_t^{\vee}) = -2, \quad \alpha_t(\alpha_t^{\vee}) = 2$$
 (3.4)

and so the Cartan matrix is

$$\begin{pmatrix} 2 & -2 \\ -2 & 2 \end{pmatrix}. \tag{3.5}$$

Note that we have

$$\alpha_s = -\alpha_t. \tag{3.6}$$

Let $R := S(\mathfrak{h}^*) = \bigoplus_{i \geq 0} S^i(\mathfrak{h}^*)$ be the symmetric algebra of \mathfrak{h}^* , or in view of 3.6

$$R = \mathbb{F}[\alpha_s] = \mathbb{F}[\alpha_t]. \tag{3.7}$$

In other words, this is a just the usual one variable polynomial algebra. We consider it a \mathbb{Z} -graded algebra by setting the degree of α_s equal to 2. Since W acts on \mathfrak{h} it also acts on \mathfrak{h}^* and this action extends in a canonical way to R. We now introduce the *Demazure operators* ∂_s , $\partial_t: R \to R(-2)$ via

$$\partial_{s}(f) = \frac{f - sf}{\alpha_{s}}, \qquad \partial_{t}(f) = \frac{f - tf}{\alpha_{t}}.$$
 (3.8)

We have that

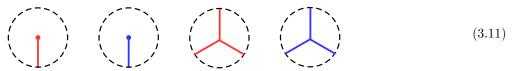
$$s\alpha_s = \alpha_t, \ t\alpha_t = \alpha_s$$
 (3.9)

and so we get

$$\partial_{\mathbf{s}}(\alpha_{\mathbf{s}}) = \partial_{t}(\alpha_{t}) = 2, \ \partial_{\mathbf{s}}(\alpha_{t}) = \partial_{t}(\alpha_{\mathbf{s}}) = -2.$$
 (3.10)

We now come to the diagrammatic ingredients of \mathcal{D} .

Definition 3.1. A Soergel graph for (W, S) is a finite and decorated graph embedded in the planar strip $\mathbb{R} \times [0, 1]$. The arcs of a Soergel graph are colored by s and t. The vertices of a Soergel graph are of two types as indicated below, univalent vertices (dots) and trivalent vertices where all three incident arcs are of the same color.



A Soergel graph may have its regions, that is the connected components of the complement of the graph in $\mathbb{R} \times [0,1]$, decorated by elements of R.

In Figure 12 we give an example of a Soergel graph. Shortly we shall give many more examples.

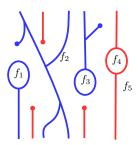


Figure 12: A Soergel graph for (W, S). The f_i 's belong to R.

We define

$$\exp := \{ \underline{w} = (s_1, s_2, \dots, s_k) \mid s_i \in S, k = 1, 2, \dots \} \cup \emptyset.$$
(3.12)

as the set of expressions over S, that is words over the alphabet S. The points where an arc of a Soergel graph intersects the boundary of the strip $\mathbb{R} \times [0,1]$ are called *boundary points*. The boundary points provide two elements of **exp** called the *bottom boundary* and *top boundary*, respectively. In the above example the bottom boundary is (t, s, t, t, s, s) and the top boundary is (t, s, t, t, s).

Definition 3.2. The diagrammatic Soergel category \mathcal{D} is defined to be the monoidal category whose objects are the elements of \exp and whose morphisms $Hom_{\mathcal{D}}(\underline{x},\underline{y})$ are the \mathbb{F} -vector space generated by all Soergel graphs with bottom boundary \underline{x} and top boundary y, modulo isotopy and modulo the following local relations

$$(3.13)$$

$$(3.14)$$

$$\left(\begin{array}{c} \\ \\ \\ \end{array}\right) = \left(\begin{array}{c} \\ \\ \\ \end{array}\right) \tag{3.15}$$

$$\begin{pmatrix} f \\ \end{pmatrix} = \begin{pmatrix} sf \\ \end{pmatrix} + \begin{pmatrix} \partial_s f \\ \end{pmatrix} \tag{3.16}$$

$$(3.17)$$

There is a final relation saying that any Soergel graph D which is decorated in its leftmost region by an $f \in (\alpha_s)$, that is a polynomial with no constant term, is set equal to zero. We depict it as follows

$$\alpha_s \qquad D \qquad = 0 \tag{3.18}$$

The relations 3.13-3.18 also hold if red is replaced by blue, of course.

For $\lambda \in \mathbb{F}$ and D a Soergel diagram, the scalar product λD is identified with the multiplication by λ in any region of D. The multiplication D_1D_2 of diagrams D_1 and D_2 is given by vertical concatenation with D_1 on top of D_2 and the monoidal structure by horizontal concatenation. There is natural \mathbb{Z} -grading on \mathcal{D} , extending the grading on R, in which the dots, that is the first two diagrams in 3.11 have degree 1, and the trivalents, that is the last two diagrams in 3.11, have degree -1.

Remark 3.3. Strictly speaking the category defined in Definition 3.2 is not the diagrammatic Soergel category introduced in [7]. To recover the category from [7] the relation 3.18 should be omitted.

Let us comment on the isotopy relation in Definition 3.2. It follows from it that the arcs of a Soergel graph may be assumed to be piecewise linear. It also follows from it together with (3.14) that the following relation holds

$$(3.19)$$

In other words the two trees on three downwards leaves are equal. We also have equality for other trees. Here is the case with four upwards leaves. Note the last diagram which represents the way we shall often depict trees.

$$(3.20)$$

Let now n be a fixed positive integer and fix $\underline{w} := n_s \in \exp$ as in 3.2. We then define

$$\tilde{A}_w := \operatorname{End}_{\mathcal{D}}(\underline{w}).$$
 (3.21)

As mentioned above, w is a rigid element of W and therefore we use the notation \tilde{A}_w instead of \tilde{A}_w .

By construction, \tilde{A}_w is an \mathbb{F} -algebra with multiplication given by concatenation and the goal of this section is to study the properties of this algebra. First, for $i=1,\ldots,n-2$ we define the following element of \tilde{A}_w

and similarly

$$U_0 := \begin{pmatrix} 1 & 2 & 3 \\ & & & \\$$

The following Theorem is fundamental for what follows.

Theorem 3.4. There is a homomorphism of \mathbb{F} -algebras $\varphi : \mathbb{NB}_{n-1} \to \tilde{A}_w$ given by $\mathbb{U}_i \mapsto U_i$ for $i = 0, 1, \ldots, n-2$.

Proof: We must check that $U_0, U_1, \ldots, U_{n-2}$ satisfy the relations given by the \mathbb{U}_i 's in Definition 2.2. In order to show the quadratic relation (2.7) we argue as follows

where we used (3.13), (3.15), (3.16) and (3.17).

We next show that (2.9) holds. If |i-j| > 2 then (2.9) clearly holds, that is $U_iU_j = U_jU_i$, but for |i-j| = 2 it is not completely clear that it holds. We shall only show it in the case n = 5, i = 1 and j = 3: the general case is proved the same way. We have that

where we used the 'H'-relation 3.14 for the third equality and 3.19 for the last equality. But U_1U_3 is obtained from U_3U_1 by reflecting along a horizontal axis, and since the last diagram of (3.25) is symmetric along this axis, we conclude that $U_1U_3 = U_3U_1$ as claimed.

The relation (2.8), in the case n = 4, i = 1 and j = 2, is shown as follows.

The general case is treated the same way. We finally notice that (2.10) and (2.11) are a direct consequence of (3.18). The Theorem is proved.

For a general Coxeter system (W, S), Elias and Williamson found in [7] a recursive procedure for constructing an \mathbb{F} -basis for the morphism space $\operatorname{Hom}_{\mathcal{D}}(\underline{x},\underline{y})$, for any $\underline{x},\underline{y}\in \exp$. It is a diagrammatic version of Libedinsky's double light leaves basis for Soergel bimodules and the basis elements are also called double light leaves in this case. On the other hand we have fixed W as the infinite dihedral group, and in this particular case there is a non-recursive description of the double light leaves basis that we shall use.

In order to describe it we first introduce some diagram conventions. First, in view of our tree conventions given in 3.20 we shall represent the diagram from 3.25 as follows

$$U_1U_3 = \tag{3.27}$$

This can be generalized: for example using the last diagram in 3.25 we get that

Even more generally, we have that

if i is odd and

$$U_i U_{i+2} \cdots U_{i+2k} =$$

$$(3.30)$$

if i is even. We now introduce a different kind of elements in \tilde{A}_w , namely the JM-elements L_i of \tilde{A}_w , via

$$L_i := \begin{bmatrix} 1 & 2 & 3 & i \\ & & & & \\ & & & & \\ & & & & \\ & & & & \\ & & & & \\ & & & & \\ & & & & \\ & & & & \\ & & & & \\ & & & & \\ & & & & \\ & & \\ & & & \\ & & \\ & & & \\ &$$

where black means red if i is odd and blue if i is even. Note that $L_1 = U_0$. (The name JM-element is motivated by the paper [23] where it is shown that L_i indeed is a JM-element in the sense of Mathas [20], for any Coxeter system).

Lemma 3.5. Let 1 < i < n. Then we have the following formula in \tilde{A}_w

$$L_{i} = U_{i-1}L_{i-1} + L_{i-1}U_{i-1} - 2U_{i-1}\sum_{j=1}^{i-2}L_{j}.$$
(3.32)

Consequently, for all 1 < i < n we have that L_i belongs to the subalgebra of \tilde{A}_w generated by the elements $L_1, U_1, \ldots, U_{n-2}$.

Proof: Let us show the formula (3.32) in the case i = n - 1 and i odd. The general case of the formula, that is the case where i is any number strictly smaller than n, is shown the same way. We have that

The first two diagrams of 3.34 are $U_{i-1}L_{i-1}$ and $L_{i-1}U_{i-1}$ and so we only have to check that the last diagram of 3.34 is equal to $-2U_{i-1}\sum_{j=1}^{i-2}L_j$. But this follows via repeated applications of the polynomial relation 3.16, moving $\alpha_s = -\alpha_t$ all the way to the left.

The L_i 's are important since they allow us to generate variations of (3.29) and (3.30) with no 'connecting' arcs, as follows

$$(U_{1}U_{3}U_{5}\cdots U_{2k+1})L_{2k+3}(U_{1}U_{3}U_{5}\cdots U_{2k+1}) = \underbrace{1 \ 2 \ \cdots \ 3+2k}_{\alpha_{l} \ \alpha_{l} \ \cdots \ \alpha_{l}} = \underbrace{(-2)^{k}}_{\alpha_{l} \ \cdots \ \alpha_{l}}$$

$$(3.35)$$

where we for the last equality used the polynomial relation 3.16 as well as 3.18. Thus any diagram of the form 3.36 belongs to the subalgebra of \tilde{A}_w generated by the L_i 's and the U_i 's. Note on the other hand that in order for this argument to work, the diagram in question must be left-adjusted, that is without any through arcs on the left as in 3.36).

The diagrams corresponding to double light basis elements of \tilde{A}_w are built up of top and bottom 'half-diagrams', similarly to the Temperley-Lieb diagrams and the blob diagrams considered in the previous section. These half-diagrams are called light leaves.

We now introduce the following bottom half-diagrams, called *full birdcages* by Libedinsky in [15].



We say that the first and the last of these half-diagrams are *non-hanging full birdcages*, whereas the middle one is *hanging*. We also say that the first two full birdcages are *red*, and the third one is *blue*. We define the *length* of a full birdcage to be the number of dots contained in it. We view the half-diagrams

as degenerate full birdcages of lengths 0. A full birdcage which is not degenerate is called non-degenerate. We shall also consider top full birdcages, that are obtained from bottom full birdcages, by a reflection through a horizontal axis. Here are two examples of lengths four and three.

Light leaves are built up of full birdcages in a suitable sense that we shall now explain. We first consider the operation of replacing a degenerate non-hanging full birdcage by a non-hanging non-degenerate full birdcage of the

same color. Here is an example



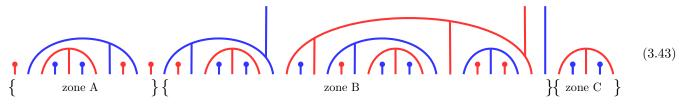
The reason why we only consider the application of this operation to non-hanging birdcages is that applying it to a degenerate hanging birdcage only gives a new, larger full birdcage; in other words nothing new. Here is an example



Following Libedinsky, we now define a *birdcagecage* to be any diagram that can be obtained from a degenerate non-hanging birdcage by performing the above operation recursively a finite number of times on the degenerate birdcages that appear at each step. Here is an example of a birdcagecage.

$$(3.42)$$

Now, according to [15], any light leaf is built up of birdcage cages as indicated below in 3.43. Here in 3.43 the number of bottom boundary points is n. Zone A consists of a number of non-hanging birdcage cages whereas zone B consists of a number of hanging birdcage cages. On the other hand zone C consists of at most one non-hanging birdcage cage.



Note that each of the three zones may be empty, but they cannot all be empty since n > 0. In the case where zone B is empty, we define zone C to be the last birdcagecage. In other words, if zone B is empty then zone C is always nonempty, whereas zone A may be empty.

The hanging birdcagcages of zone B define an element $v \in W$. It satisfies $v \leq w$ where \leq denotes the Bruhat order on W. In the above example we have v = tst. The double leaves basis of \tilde{A}_w is now obtained by running over all $v \leq w$ and over all pairs of light leaves that are associated with that v. For each such pair (D_1, D_2) the second component D_2 is reflected through a horizontal axis, and finally the two components are glued together. The resulting diagram is a double leaf. In Figure 13 we give an example.

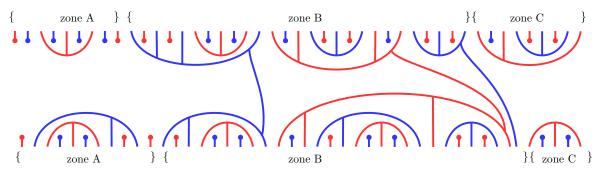


Figure 13: An example of a double leaf.

Note that although the total number of top and bottom boundary points of each double leaf is the same, the number of boundary points in each of the three zones need not coincide, although the parities do coincide. In the above example, there are for instance nine top boundary points in zone C but only five bottom boundary points in zone

C. Note also that the number of top and bottom birdcagecages in zone B always is the same, three in the above example. This is of course also the case in zone C but not necessarily in zone A, although the parities must coincide. In the above example, we have five top birdcagecages in zone A but only three bottom birdcagecages in zone A. Moreover, there are nine top boundary points in zone A but eleven bottom boundary points in zone A.

For future reference we formulate the Theorem already alluded to several times.

Theorem 3.6. The double leaves form an \mathbb{F} -basis for \tilde{A}_w .

Proof: This is mentioned in [15]. It is a consequence of the recursive construction of the light leaves. \Box

Definition 3.7. Let A_w be the subspace of \tilde{A}_w spanned by the double leaves with empty zone C.

With these notions and definitions at hand, we can now formulate and prove the following Theorem.

Theorem 3.8. Let $w \in W$ with $w = n_s$. Then, we have

- a) As an algebra, \tilde{A}_w is generated by the elements U_1, \ldots, U_{n-2} and L_1, \ldots, L_n .
- **b)** A_w is a subalgebra of \tilde{A}_w . It is generated by U_1, \ldots, U_{n-2} and $L_1 = U_0$.
- c) The dimensions of A_w and \tilde{A}_w are given by the formulas

$$\dim_{\mathbb{F}}(A_w) = \binom{2n}{n} \quad and \quad \dim_{\mathbb{F}}(\tilde{A}_w) = 2\binom{2n}{n}. \tag{3.44}$$

Proof: We first prove a) of the Theorem. We define \tilde{A}'_w as the subalgebra of \tilde{A}_w generated by the U_i 's and the L_i 's. Thus, in order to show a) we must prove that $\tilde{A}'_w = \tilde{A}_w$. We shall do so by proving that \tilde{A}'_w contains all the double leaves basis elements for \tilde{A}_w .

We first observe that the diagrams in 3.29 and 3.30 both belong to \tilde{A}'_w . In fact, multiplying them together we get that any diagram of the form

$$D = (3.45)$$

belongs to \tilde{A}'_w . Here the length of each full birdcage on the bottom (which may be zero) is equal to the length of the corresponding full birdcage on top of it, that is the diagram in 3.45 is symmetric with respect to a horizontal axis. Note that the diagram D in 3.45 is a preidempotent; to be precise we have that

$$D^2 = (-2)^{l_1 + \dots + l_r} D, (3.46)$$

where l_1, l_2, \ldots, l_r are the lengths of the bottom full birdcages that appear in D. Now we can repeat the calculations from 3.35 and 3.36 in order to remove the connecting arc between the first bottom full birdcage of D and its top mirror image:

$$DL_{k_1}D = \underbrace{1 \quad 1 \quad 1 \quad 1 \quad 1 \quad 1 \quad \dots \quad 1}_{k_1} \underbrace{1 \quad \dots \quad 1}_{k_2} \underbrace{1 \quad \dots \quad 1}_{k_r} \underbrace{1 \quad \dots \quad 1}_{k_r$$

In other words, we get that $D_1 := (-2)^{-(l_1 + \dots + l_r)} DL_{k_1} D$ is equal to D, but with the first connecting arc removed, and that D_1 belongs to \tilde{A}'_w .

From D_1 we can now remove the next connecting arc as follows

$$D_{1}L_{k_{2}}D = \underbrace{11 \cdots 1}_{k_{1}} \cdots \underbrace{11 \cdots 1}_{k_{2}} \cdots \underbrace{11 \cdots 1}_{k_{2}} \cdots \underbrace{11 \cdots 1}_{k_{1}} \cdots \underbrace{11 \cdots 1}_{k_{2}} \cdots \underbrace{11 \cdots$$

Continuing this way we find that any diagram of the form

$$k_1 \qquad k_2 \qquad k_{r-1} \qquad k_r \qquad (3.49)$$

belongs to \tilde{A}'_w .

The diagrams in 3.49 consist of a number of non-hanging full birdcages followed by a number of hanging full birdcages. We shall now prove that the rightmost hanging full birdcage of 3.49 may be transformed into a non-hanging full birdcage and still give rise to an element of \tilde{A}'_w . Let i < n be a positive integer of the same parity as n. We consider the diagram $F_i := U_i U_{i+3} \cdots U_{n-2}$:

We notice that only the rightmost top and bottom full birdcages of F_i are non-degenerate, of length l := (n-i)/2. Then we have that $F_i L_n F_i \in \tilde{A}'_w$. On the other hand, we also have that

$$F_{i}L_{n}F_{i} = \begin{bmatrix} & & & & \\ & & &$$

We consider the first diagram X of the last sum. Moving α_t all the way to the left we get that

$$X = -2F_i \sum_{j=1}^{i-1} L_i \tag{3.53}$$

Therefore, X belongs to \tilde{A}'_w . But from this we conclude that also the second diagram of the sum belongs to \tilde{A}'_w . Finally, multiplying this diagram with diagrams from 3.49 we conclude that any diagram of the form

belongs to \tilde{A}'_w , proving the above claim. In other words, we have shown that any double leaves basis element of \tilde{A}_w , that is built up of full birdcages and is symmetric with respect to a horizontal axis, belongs to \tilde{A}'_w .

We next show that omitting the symmetry condition in the diagrams 3.54 still gives rise to an element of \tilde{A}'_w . Our first step for this is to produce a way of 'moving points' from a full birdcage to its neighboring full birdcage. We do this by multiplying by 'overlapping' U_i 's. Consider the following example

consisting of two full birdcages, both of length 5. In this case the overlapping U_i 's are U_{10} and U_{11} . Multiplying D below with U_{10} produces a diagram with two full birdcages as well, but this time of lengths 4 and 6, whereas multiplying D below by U_{11} produces a diagram with two full birdcages, of lengths 6 and 4:

This gives us a method for moving points from one full birdcage to a neighboring full birdcage that works in general, for hanging as well as for non-hanging full birdcages, and so we get that any diagram of the form

belongs to \tilde{A}'_w . These diagram are not horizontally symmetric anymore but still the total number of top full birdcages is equal to the total number of bottom full birdcages. Actually, by the description of the light leaves basis, this is expected in zones B and C, but not in zone A. However, multiplying a full birdcage in zone A with an JM-element L_i of the opposite color it breaks up in three smaller full birdcages, the middle one being degenerate. For example, for

$$D := \tag{3.59}$$

we have that

Combining this with the procedure of moving points from a full birdcage to a neighboring full birdcage, we conclude that in the diagram 3.58 we may assume that the number of top full birdcages in zone A is different from the number of bottom full birdcages and still the diagram belongs to \tilde{A}'_{m} .

Thus, to finish the proof of a) we now only have to show that the full birdcages in the diagram 3.58 may be replaced by birdcagecages. It is here enough to consider a single bottom birdcage.

The replacing of a degenerate non-hanging birdcage by a non-degenerate full birdcage can be viewed as the insertion of a non-hanging birdcage in a full birdcage of the opposite color. But this can be achieved via multiplication with appropriate diagrams of the form 3.29 and 3.30. Consider for example the birdcagecage D in 3.40. It can be obtained as follows

$$D = 11111 = 1111$$
 (3.61)

Repeating this process we can obtain any birdcagecage. This finishes the proof of a).

We next show c). For this we first note that there is a bijection between double leaves with empty zone C and double leaves with nonempty zone C, given by removing the connecting line between the last bottom and top birdcagecage. Hence we have that

$$\dim_{\mathbb{F}}(\tilde{A}_w) = 2\dim_{\mathbb{F}}(A_w). \tag{3.62}$$

On the other hand, from the vector space isomorphism given in Corollary 8.3 of [8] it follows that $\dim(\tilde{A}_w) = \dim \widetilde{\mathbb{NB}}_n$ and so c) follows from Theorem 2.5 and Corollary 2.6. (Note that in [8] the authors use the notation A_w for \tilde{A}_w).

We finally show b). Let A'_w be the subalgebra of \tilde{A}_w generated by U_1, \ldots, U_{n-2} and $U_0 = L_1$. In view of Lemma 3.5 we first observe that A'_w is the same as the subalgebra of \tilde{A}_w generated by U_1, \ldots, U_{n-2} and L_1, \ldots, L_{n-1} . On the other hand, going through the proof of a) we see that the last JM-element L_n is only needed for the steps 3.50 and 3.51 where a hanging birdcage at the right end of the diagram is transformed into a non-hanging one, and so we have that $A_w \subseteq A'_w$. But from Theorem 3.4 we have that $\dim(A'_w) \leq \dim \mathbb{NB}_{n-1} = \dim(A_w)$ where we used c) for the last equality. Hence the inclusion $A_w \subseteq A'_w$ is an equality and b) is proved.

Corollary 3.9. Let $w \in W$ with $w = n_s$. Then, we have

- a) The map φ defined in Theorem 3.4 induces an algebra isomorphism $\varphi: \mathbb{NB}_{n-1} \to A_w$.
- **b)** Setting $J_n := L_1 + L_2 + \ldots + L_n$ we have that the extension of φ to $\widetilde{\mathbb{NB}}_{n-1}$ given by $\widetilde{\varphi}(\mathbb{J}_{n-1}) = J_n$ induces an algebra isomorphism $\widetilde{\varphi} : \widetilde{\mathbb{NB}}_{n-1} \to \widetilde{A}_w$.

Proof: Part a) was already proved in the previous Theorem so let us concentrate on part b). Here we have already checked all the relations that do not involve J_n and so we only have to check that $J_n^2 = 0$ and that J_n is central in \tilde{A}_w . Now by [8, Lemma 3.4] we know that $L_1^2 = 0$ and that

$$L_i^2 = -2L_i \sum_{j=1}^{i-1} L_j, \tag{3.63}$$

for all $2 \le i \le n$. Thus we obtain

$$J_n^2 = (L_1 + L_2 + \dots + L_n)^2 = \sum_{i=2}^n L_i^2 + 2\sum_{i=1}^{n-1} \sum_{j=i+1}^n L_i L_j$$
(3.64)

$$= -2\sum_{i=2}^{n}\sum_{j=1}^{i-1}L_{i}L_{j} + 2\sum_{i=1}^{n-1}\sum_{j=i+1}^{n}L_{i}L_{j} = 0,$$
(3.65)

as claimed. Now let us show that J_n is central in \tilde{A}_w . It is enough to show that $[U_j, J_n] = 0$, for all $1 \le j \le n-2$, where $[\cdot, \cdot]$ denotes the usual commutator bracket. We notice that $[U_j, L_i] = 0$ if $i \ne j, j+1, j+2$. Then we are done if we are able to show that

$$[U_i, L_i + L_{i+1} + L_{i+2}] = 0. (3.66)$$

But we have that

In the second diagram we first rewrite $\alpha_t = -\frac{\alpha_s}{2} - \frac{\alpha_s}{2}$ and next use the polynomial relation 3.16, to take the first $-\frac{\alpha_s}{2}$ out of the birdcage to the left and the second $-\frac{\alpha_s}{2}$ out of the birdcage to the right. This will give rise to a cancellation of the first and the third terms in the expression for $U_i \cdot (L_i + L_{i+1} + L_{i+2})$ and so we have that

$$U_i \cdot (L_i + L_{i+1} + L_{i+2}) = \begin{bmatrix} 2 & 3 & i & i+1 & i+2 & n \\ & & & & & \\ & & & \\ & & &$$

This last diagram is symmetric with respect to a horizontal reflection and so

$$U_i \cdot (L_i + L_{i+1} + L_{i+2}) = (L_i + L_{i+1} + L_{i+2}) \cdot U_i \tag{3.67}$$

as claimed. The Corollary is proved.

Remark 3.10. Combining the isomorphism $\mathbb{NB}_{n-1} \cong A_w$ with Lemma 3.5, we obtain a proof of Lemma 2.9.

Remark 3.11. All the results in this section consider the case $w = n_s$. Of course, they remain valid if we replace n_s by n_t .

4 The blob algebra

In this section we briefly recall the homogeneous presentation and the graded cellular basis for the blob algebra \mathbb{B}_n , given in [21]. We also introduce certain subalgebras of \mathbb{B}_n that are obtained by idempotent truncation. These algebras will be the main objects of study in the next two sections.

§4.1. KLR-type presentation for \mathbb{B}_n . Recall from Definition 2.1 that \mathbb{B}_n depends on the parameter $q \in \mathbb{F}$. In general, the quantum characteristic of $q \in F$ is defined as the minimal integer $n \geq 0$ such that

$$1 + q + q^2 + \dots + q^{n-1} = 0 (4.1)$$

with the convention that it is ∞ if no such n exists. We suppose from now on that $e < \infty$ is the quantum characteristic of q^2 . Set $I_e := \mathbb{Z}/e\mathbb{Z}$. The symmetric group \mathfrak{S}_n acts on the left on I_e^n via permutation of the coordinates I_e^n , that is $s_k \cdot \mathbf{i} := (i_1, \dots, i_{k+1}, i_k, \dots, i_n)$.

An element $\kappa = (\kappa_1, \kappa_2) \in I_e^2$ is called a *bi-charge*. We fix such a κ and assume that it is *adjacency-free*, that is $\kappa_2 - \kappa_1 \neq 0, \pm 1 \mod e$ for all $i \neq j$.

We now define a diagrammatic algebra $\mathbb{B}_n^{diag}(\kappa)$ by introducing some extra relations in the Khovanov-Lauda-Rouquier algebra, see [14].

Definition 4.1. A Khovanov-Lauda-Rouquier (KLR) diagram D for $\mathbb{B}_n^{diag}(\kappa)$ is a finite and decorated graph embedded in the strip $\mathbb{R} \times [0,1]$. There are n arcs in D that may intersect transversally, but triple intersections are not allowed. The intersections of two arcs are called crosses. Each arc is decorated with an element of I_e and its segments may be decorated with a finite number of dots. Each arc intersects the top boundary $\mathbb{R} \times \{0\}$ and the bottom boundary $\mathbb{R} \times \{1\}$ in exactly one point. For the details concerning this definition, we refer the reader to [14].

Here is an example of a KLR-diagram for $\mathbb{B}_8^{diag}(\kappa)$ with e=4.

$$D = \bigvee_{0 \ 0 \ 3 \ 3 \ 1 \ 2 \ 2 \ 1} \tag{4.2}$$

A KLR-diagram D for $\mathbb{B}_n^{diag}(\kappa)$ gives rise to two residue sequences $top(D), bot(D) \in I_e^n$ obtained by reading the residues of the top and and bottom boundary points from left to right. In the above example 4.2 we have that bot(D) = (0,0,3,3,1,2,2,1) and top(D) = (0,3,0,1,2,3,2,1).

Let us now define the algebra $\mathbb{B}_n^{diag}(\kappa)$. As an \mathbb{F} -vector space it consists of the \mathbb{F} -linear combinations of KLR-diagrams for $\mathbb{B}_n^{diag}(\kappa)$ modulo planar isotopy and modulo the following relations:

$$\left| \int_{i_1} \int_{i_2} \int_{i_3} \dots \int_{i_n} = 0 \quad \text{if } i_1 \notin \{\kappa_1, \kappa_2\} \right| \tag{4.3}$$

where δ_{ij} is Kronecker delta. Moreover we have the usual braid relation

$$\begin{pmatrix} & & \\ & & \\ & & \\ & & \\ & & \\ & & \\ & & \\ & & \\ & & \\ & & \\ & & \\ & & \\ \end{pmatrix} = \begin{pmatrix} & & \\ & & \\ & & \\ & & \\ & & \\ & & \\ & & \\ \end{pmatrix}$$

for all i, j, k except when $i = k = j \pm 1$. In those cases we have that

$$(4.8)$$

Finally we have the following quadratic relations

where $i \neq j, j \pm 1$. The identity element of $\mathbb{B}_n^{diag}(\kappa)$ is as follows

with $i = (i_1, \ldots, i_n) \in I_e^n$. For two diagrams D and D' for $\mathbb{B}_n^{diag}(\kappa)$, the multiplication DD' is defined via vertical concatenation with D on top of D' if bot(D) = top(D'). If $bot(D) \neq top(D')$ the product is defined to be zero. This product is extended to all $\mathbb{B}_n^{diag}(\kappa)$ by linearity.

Let ψ_i , y_i and e(i) be the following elements of $\mathbb{B}_n^{diag}(\kappa)$ (where the upper indices refer to the positions rather than residues)

$$\psi_{i} := \sum_{i \in I_{e}^{n}} \left| \left| \cdots \right| \left| \bigvee_{i_{1} \ i_{2}}^{i} \cdots \right| \left| \bigvee_{i_{n-1} \ i_{n}}^{i} \cdots \right| \right| = \sum_{i \in I_{e}^{n}} \left| \left| \cdots \right| \cdots \right| \left| \cdots \right| \left| \cdots \right| \left| \cdots \right| \left| \cdots \right| \right| = \sum_{i_{1} \ i_{2} \ i_{3} \ i_{n-1} \ i_{n}} (4.12)$$

with $\mathbf{i} = (i_1, i_2, \dots, i_n)$. Then $\mathbb{B}_n^{diag}(\kappa)$ can also be described as the algebra generated by the generators ψ_i, y_i and $e(\mathbf{i})$ subject to relations 4.3 to 4.10 but now formulated in terms of ψ_i and y_i and $e(\mathbf{i})$. In particular, by the multiplication rule for $\mathbb{B}_n^{diag}(\kappa)$ we have that the $e(\mathbf{i})$'s are orthogonal idempotents

$$e(\mathbf{i})e(\mathbf{j}) = \delta_{\mathbf{i},\mathbf{j}}e(\mathbf{i}). \tag{4.13}$$

Remark 4.2. Let $R_n(\kappa)$ be the algebra with the same generators and relations as $\mathbb{B}_n^{diag}(\kappa)$, except relation 4.4, which is omitted. Then $R_n(\kappa)$ is the cyclotomic KLR-algebra, see for example [4]. Thus, $\mathbb{B}_n^{diag}(\kappa)$ is the quotient of $R_n(\kappa)$ by the ideal generated by 4.4.

The following Theorem is proved in [21]. It is fundamental for the results of this section.

Theorem 4.3. Suppose that 1 < m < e-1 and that $\kappa = (0, m)$. Then κ is an adjacent-free bi-charge and $\mathbb{B}_n^{diag}(\kappa)$ is isomorphic to the blob algebra $\mathbb{B}_n(m)$.

In view of the Theorem we simply write $\mathbb{B}_n = \mathbb{B}_n^{diag}(\kappa)$ in the following. We shall from now on fix $\kappa = (0, m)$.

Remark 4.4. In [21], relation 4.4 is formulated using the condition $i_2 = i_1 - 1$. On the other hand, as pointed out in Remark 1.4 of [11], this sign change is irrelevant. Indeed, let $\mathbb{B}'_n(m)$ be the algebra defined by the relations of [21]. Then there is an isomorphism $\mathbb{B}_n(e-m) \cong \mathbb{B}'_n(m)$, induced by

$$\psi_i \mapsto -\psi_i, y_i \mapsto -y_i, e(\mathbf{i}) \mapsto e(-\mathbf{i}).$$
 (4.14)

We next recall the graded cellular basis for \mathbb{B}_n , constructed also in [21]. For this we need some combinatorial notions. A one-column bipartition of n is an ordered pair $\lambda = (1^{\lambda_1}, 1^{\lambda_2})$ with $\lambda_1, \lambda_2 \in \mathbb{Z}_{\geq 0}$ and $\lambda_1 + \lambda_2 = n$. We denote by Par_n^1 the set of all one-column bipartitions of n. Given $\lambda, \mu \in \operatorname{Par}_n^1$ we write $\lambda \triangleleft \mu$ if $|\lambda_1 - \lambda_2| > |\mu_1 - \mu_2|$. This defines a partial order on Par_n^1 . We define the Young diagram of λ by

$$[\lambda] = \{(r, j) \mid 1 \le j \le 2 \text{ and } 1 \le r \le \lambda_j\}.$$
 (4.15)

For j=1 or j=2 we refer to the elements of the form (r,j) as the j'th column of $[\lambda]$ and in a similar way we define the r'th row of $[\lambda]$. We represent graphically the elements of $[\lambda]$ as boxes in the plane. For instance, the Young diagram of $\lambda = (1^5, 1^6)$ is depicted in 4.16. A tableau of shape λ is a bijection $\mathfrak{t} : [\lambda] \to \{1, 2, ..., n\}$. We represent \mathfrak{t} graphically via a labelling of the boxes of $[\lambda]$ according to the bijection \mathfrak{t} , that is the box (r,j) is labelled with $\mathfrak{t}(r,j)$.

We say that i is in the j'th column (resp. r'th row) of \mathfrak{t} if $\mathfrak{t}^{-1}(i)$ is in the j'th column (resp. r'th row) of $[\lambda]$. We denote by $\mathrm{Tab}(\lambda)$ the set of all tableaux of shape λ . We write $\mathrm{shape}(\mathfrak{t}) = \lambda$ if $\mathfrak{t} \in \mathrm{Tab}(\lambda)$. A tableau is called standard if its entries are increasing along each column. Two examples of standard tableaux of shape $\lambda = (1^5, 1^6)$ are given below

$$[\lambda] = \begin{pmatrix} \boxed{1} \\ \boxed{2} \\ \boxed{3} \\ \boxed{10} \\ \boxed{11} \end{pmatrix}, \begin{pmatrix} \frac{4}{5} \\ \frac{6}{7} \\ \boxed{8} \\ \boxed{9} \end{pmatrix} \qquad \qquad \mathfrak{t} = \begin{pmatrix} \boxed{1} \\ \boxed{3} \\ \boxed{4} \\ \boxed{6} \\ \boxed{8} \\ \boxed{10} \\ \boxed{11} \end{pmatrix}$$
(4.16)

We denote by $\operatorname{Std}(\lambda)$ the set of all standard tableaux of shape $[\lambda]$. We define $\mathfrak{t}^{\lambda} \in \operatorname{Std}(\lambda)$ as the standard tableau in which the numbers $\{1, 2, \ldots, n\}$ are filled in increasingly along the rows of $[\lambda]$. For instance, if $\lambda = (1^5, 1^6)$ then \mathfrak{t}^{λ} corresponds to the standard tableau \mathfrak{t} in (4.16). The symmetric group \mathfrak{S}_n acts faithfully on the right on $\operatorname{Tab}(\lambda)$ by permuting the entries inside a given tableau. Given $\mathfrak{t} \in \operatorname{Std}(\lambda)$ we define $d(\mathfrak{t}) \in \mathfrak{S}_n$ by the condition $\mathfrak{t} = \mathfrak{t}^{\lambda} d(\mathfrak{t})$. Let s_i be the simple transposition $(i, i+1) \in \mathfrak{S}_n$ and let $S_n = \{s_1, \ldots, s_{n-1}\}$. Then it is well known that the pair (\mathfrak{S}_n, S_n) is a Coxeter system. For $w \in \mathfrak{S}_n$ and a reduced expression $\underline{w} = s_{i_1} \cdots s_{i_k}$ of w we define

$$\psi_w := \psi_{i_1} \cdots \psi_{i_k} \in \mathbb{B}_n. \tag{4.17}$$

In particular, for $\mathfrak{t} \in \operatorname{Std}(\lambda)$ we define $\psi_{d(\mathfrak{t})} := \psi_{\underline{d(\mathfrak{t})}}$, where $\underline{d(\mathfrak{t})}$ is any reduced expression for $d(\mathfrak{t})$. It can be shown that $\psi_{d(\mathfrak{t})}$ is independent of the choice of reduced expression.

It follows from the the relations for \mathbb{B}_n that there is a \mathbb{Z} -grading on \mathbb{B}_n given by

$$\deg(e(i)) = 0, \qquad \deg(y_i) = 2, \qquad \deg(\psi_j e(i)) = \begin{cases} -2, & \text{if } i_j = i_{j+1}; \\ 1, & \text{if } i_j = i_{j+1} \pm 1; \\ 0, & \text{otherwise.} \end{cases}$$
(4.18)

It also follows from the relations for \mathbb{B}_n that the reflection along a horizontal axis defines an anti-automomorphism * of \mathbb{B}_n . It fixes the generators ψ_i , y_i and e(i).

For a box A = (r, j) we define its residue by $res(A) := \kappa_j - (r - 1) \in I_e$, that is

$$\operatorname{res}(A) := \begin{cases} -(r-1), & \text{if } j = 1; \\ m - (r-1), & \text{if } j = 2. \end{cases}$$
 (4.19)

Given a tableau \mathfrak{t} we define its residue sequence by $i^{\mathfrak{t}} := (i_1, \dots, i_n) \in I_e^n$, where $i_k = \operatorname{res}(\mathfrak{t}^{-1}(k))$. For notational convenience we define $i^{\lambda} := i^{\mathfrak{t}^{\lambda}}$ for $\lambda \in \operatorname{Par}_n^1$.

We are now in position to define the elements of the graded cellular basis for \mathbb{B}_n . Let $\lambda \in \operatorname{Par}_n^1$ and $\mathfrak{s}, \mathfrak{t} \in \operatorname{Std}(\lambda)$. We define

$$m_{\mathfrak{st}}^{\lambda} := \psi_{d(\mathfrak{s})}^* e(i^{\lambda}) \psi_{d(\mathfrak{t})}$$
 (4.20)

The following is the main result of [21].

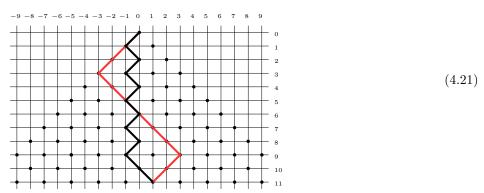
Theorem 4.5. The set $C_n := \{m_{\mathfrak{st}}^{\lambda} \mid \mathfrak{s}, \mathfrak{t} \in \operatorname{Std}(\lambda), \lambda \in \operatorname{Par}_n^1\}$ is a graded cellular basis for \mathbb{B}_n , in the sense of [12], with respect to the order \triangleleft and the degree function given by $\deg(\mathfrak{t}) = \deg(m_{\mathfrak{tt}^{\lambda}})$.

We now explain an algorithm for producing a reduced expression for the elements $d(\mathfrak{t})$. This algorithm has already been used in the previous papers [21], [11], [8] and [16].

We first need to reinterpret standard tableaux as paths on the Pascal triangle. This is a generalization of the correspondence, explained in the paragraph prior to Figure 4, between usual two-column standard tableaux and walks in a coordinate system. Let $\mathfrak{t} \in \operatorname{Std}(\lambda)$. Then we define $p_{\mathfrak{t}} : \{0, 1, \ldots, n\} \to \mathbb{Z}$ as the function given recursively

by $p_{\mathfrak{t}}(0) = 0$ and $p_{\mathfrak{t}}(k) = p_{\mathfrak{t}}(k-1) + 1$ (resp. $p_{\mathfrak{t}}(k) = p_{\mathfrak{t}}(k-1) - 1$) if k is located in the second (resp. first) column of \mathfrak{t} . Moreover, we define $P_{\mathfrak{t}} : [0, n] \to \mathbb{R}^2$ as the piecewise linear path such that $P_{\mathfrak{t}}(k) = (p_{\mathfrak{t}}(k), k)$ for $k = 0, 1, \ldots, n$ and such that $P_{\mathfrak{t}}|_{[k,k+1]}$ is a line segment for all $k = 0, 1, \ldots, n-1$.

We depict $P_{\mathfrak{t}}$ graphically inside the standard two-dimensional coordinate system, but reflected through the x-axis. For instance, if \mathfrak{s} and \mathfrak{t} are the standard tableaux in (4.16) then $P_{\mathfrak{s}}$ and $P_{\mathfrak{t}}$ are depicted in (4.21), with $P_{\mathfrak{s}}$ in red and $P_{\mathfrak{t}}$ in black. In general, we denote by P_{λ} the path obtained from the tableau \mathfrak{t}^{λ} . Thus in 4.21 we have that $P_{\mathfrak{t}} = P_{\lambda}$ for $\lambda = (1^5, 1^6)$.



Note that in general the integral values of P_t belong to the set $\{(p,k) \mid k \in \mathbb{Z}_{\geq 0}, \ p = -k, -k+2, \dots, k-2, k\}$. This set has a Pascal triangle structure which is why we say that standard tableaux correspond to paths on the Pascal triangle.

It is clear that the map $\mathfrak{t} \mapsto P_{\mathfrak{t}}$ defines a bijection between $\operatorname{Std}(\lambda)$ and the set of all such piecewise linear paths with final vertex $(\lambda_2 - \lambda_1, n)$. For this reason, we sometimes identify λ with the point $(\lambda_2 - \lambda_1, n)$.

Suppose now that both \mathfrak{t} and $\mathfrak{t}s_k$ are standard tableaux for some $\lambda \in \operatorname{Par}_n^1$ and $s_k \in S$. Then k and k+1 are in different columns of \mathfrak{t} and so we conclude that the functions $p_{\mathfrak{t}}$ and $p_{\mathfrak{t}s_k}$ are equal except that $p_{\mathfrak{t}}(k) = p_{\mathfrak{t}s_k}(k) \pm 2$, and hence also the paths $P_{\mathfrak{t}}$ and $P_{\mathfrak{t}s_k}$ are equal except in the interval [k-1,k+1] where they are related in the following two possible ways

Conversely, if \mathfrak{s} and \mathfrak{t} are standard tableaux in $\operatorname{Std}(\lambda)$ such that $P_{\mathfrak{s}}$ and $P_{\mathfrak{t}}$ are equal except in the interval [k-1,k+1] where they are related as in (4.22), then we have that $\mathfrak{s} = \mathfrak{t}s_k$. Let us now consider the following algorithm.

Algorithm 4.6. Let $\lambda \in \operatorname{Par}_n^1$ and $\mathfrak{t} \in \operatorname{Std}(\lambda)$. Then we define a sequence $seq := (s_{i_1}, s_{i_2}, \dots, s_{i_N})$ of elements of S_n as follows.

- Step 1. Set $P_0 := P_{\lambda}$. If $P_0 \neq P_{\mathfrak{t}}$ then choose i_1 any such that $\mathfrak{t}^{\lambda} s_i \in \operatorname{Std}(\lambda)$ and such that the area bounded by $P_1 := P_{\mathfrak{t}^{\lambda} s_i}$ and $P_{\mathfrak{t}}$ is strictly smaller than the area bounded by P_0 and $P_{\mathfrak{t}}$.
- Step 2. If $P_1 = P_t$ then the algorithm stops with $seq := (s_{i_1})$. Otherwise choose any i_2 such that $\mathfrak{t}^{\lambda} s_{i_1} s_{i_2} \in \operatorname{Std}(\lambda)$ and such that the area bounded by $P_2 := P_{\mathfrak{t}^{\lambda} s_{i_1} s_{i_2}}$ and P_t is strictly smaller than the area bounded by P_1 and P_t .
- Step 3. If $P_2 = P_{\mathfrak{t}}$ then the algorithm stops with $seq := (s_{i_1}, s_{i_2})$. Otherwise choose any i_3 such that $\mathfrak{t}^{\lambda} s_{i_1} s_{i_2} s_{i_3} \in \operatorname{Std}(\lambda)$ and such that the area bounded by $P_3 := P_{\mathfrak{t}^{\lambda} s_{i_1} s_{i_2} s_{i_3}}$ and $P_{\mathfrak{t}}$ is strictly smaller than the area bounded by P_2 and $P_{\mathfrak{t}}$.
- **Step 4.** Repeat until $P_N = P_t$. The resulting sequence $seq = (s_{i_1}, s_{i_2}, \dots, s_{i_N})$ gives rise to a reduced expression for $d(\mathfrak{t})$ via $d(\mathfrak{t}) = s_{i_1} s_{i_2} \cdots s_{i_N}$.

Note that it follows from 4.22 that the i_k 's in **Step 2** and **Step 3** do exist and so the Algorithm 4.6 makes sense. For example in the case of the tableau \mathfrak{s} from 4.16 we get, using (4.21), that for example

$$d(\mathfrak{s}) = s_2 s_4 s_3 s_7 s_9 s_8 s_{10} s_9 \tag{4.23}$$

is a reduced expression for $d(\mathfrak{s})$. For completeness, we now present a proof of the correctness of the Algorithm.

Theorem 4.7. Algorithm 4.6 computes a reduced expression for $d(\mathfrak{s})$.

Proof: This is a statement about the symmetric group \mathfrak{S}_n viewed as a Coxeter group. Let $\mathfrak{t}_k := \mathfrak{t}^{\lambda} s_{i_1} s_{i_1} \cdots s_{i_k}$ be the tableau constructed after k steps of the algorithm. Then we have that $d(\mathfrak{t}_k) = s_{i_1} s_{i_1} \cdots s_{i_k}$ and we must show that $l(s_{i_1} s_{i_1} \cdots s_{i_k}) = k$ where $l(\cdot)$ is the length function for \mathfrak{S}_n . We therefore identify $d(\mathfrak{t}_k)$ with a permutation of $\{1, 2, \ldots, n\}$ via the row reading for \mathfrak{t}_k . To be precise, using the usual one line notation for permutations, we write

$$d(\mathfrak{t}_k) = \begin{bmatrix} \mathfrak{t}_k((\mathfrak{t}^{\lambda})^{-1}(1)) & \mathfrak{t}_k((\mathfrak{t}^{\lambda})^{-1}(2)) & \cdots & \mathfrak{t}_k((\mathfrak{t}^{\lambda})^{-1}(n)) \end{bmatrix}$$
(4.24)

We call this the *one line representation* for $d(\mathfrak{t}_k)$. If for example $\mathfrak{t}_k = \mathfrak{s}$ from 4.16 then we have the following one line representation for $d(\mathfrak{t}_k)$

$$d(\mathfrak{s}) = \boxed{1 \ | \ 4 \ | \ 2 \ | \ 5 \ | \ 3 \ | \ 6 \ | \ 10 \ | \ 7 \ | \ 11 \ | \ 8 \ | \ 9} \tag{4.25}$$

whereas for $t_k = t^{\lambda}$ from 4.16 we have the identity one line representation, that is

$$d(\mathfrak{t}^{\lambda}) = \boxed{1 \ 2 \ 3 \ 4 \ 5 \ 6 \ 7 \ 8 \ 9 \ 10 \ 11} \tag{4.26}$$

In general, by the Coxeter theory for \mathfrak{S}_n , we have that $l(d(\mathfrak{t}_k))$ is the number of *inversions* of the one line representation of $d(\mathfrak{t}_k)$ that is

$$l(d(\mathfrak{t}_k)) = inv(d(\mathfrak{t}_k)) := |\{(i,j) : i < j \text{ and } \mathfrak{t}_k((\mathfrak{t}^{\lambda})^{-1}(i) > \mathfrak{t}_k((\mathfrak{t}^{\lambda})^{-1}(j))\}|$$

$$(4.27)$$

To prove the Theorem we must now show that $inv(d(\mathfrak{t}_k)) = k$. We proceed by induction on k. For k = 0 we have that $inv(d(\mathfrak{t}_k)) = inv(d(\mathfrak{t}^{\lambda})) = 0$, see 4.26, and so the induction basis is ok. We next assume that $inv(d(\mathfrak{t}_{k-1})) = k - 1$ and must show that $inv(d(\mathfrak{t}_k)) = k$. At step k of Algorithm 4.6, we have that $\mathfrak{t}_{k-1}, \mathfrak{t}_k \in Std(\lambda)$ and $\mathfrak{t}_{k-1}s_{i_k} = \mathfrak{t}_k$ and hence \mathfrak{t}_{k-1} and \mathfrak{t}_k are in one of the two situations described in 4.22. Let p be as in 4.22. Then, since \mathfrak{t}_k is closer to \mathfrak{t} than \mathfrak{t}_{k-1} , we have that \mathfrak{t}_{k-1} and \mathfrak{t}_k are in the first situation of 4.22 if $p \leq -1$ and in the second situation of 4.22 if $p \geq 0$. In other words, the first situation of 4.22 only takes places in the left half of the Pascal triangle (4.21) and the second situation of 4.22 only takes places in the right half of the Pascal triangle (4.21), with the vertical axis p = 0 is included.

These two situations translate into the following two possible relative positions for k and k+1 in t_{k-1} .

Here, in both tableaux k and k+1 are in different columns, but in the first tableau, corresponding to p < 0, we have that k+1 is in a strictly lower row than k, whereas in the second tableau, corresponding to $p \ge 0$, we have that k+1 is in a lower or equal row than k.

On the other hand, in each of the two cases of 4.28 we have that k appears before k+1 in the one line representation for \mathfrak{t}_{k-1} and so $inv(d(\mathfrak{t}_k)) = inv(d(\mathfrak{t}_{k-1})) + 1$. This proves the Theorem.

Remark 4.8. We remark that the reduced expression for $d(\mathfrak{s})$ obtained via Algorithm 4.6 is by no means unique. In general, we have many choices for the i_k 's and the reduced expression obtained depends on the choices we make. On the other hand, it is known that $d(\mathfrak{s})$ is fully commutative. In other words, any two reduced expressions for $d(\mathfrak{s})$ are related via the commuting braid relations.

§4.2. Idempotent truncations of \mathbb{B}_n . From now on we shall study a certain subalgebra of \mathbb{B}_n that arises from idempotent truncation of \mathbb{B}_n . This subalgebra has already appeared in the literature, for example in [8], [16].

Definition 4.9. Suppose that $\lambda \in \operatorname{Par}_n^1$. Then the subalgebra $\mathbb{B}_n(\lambda)$ of \mathbb{B}_n is defined as

$$\mathbb{B}_n(\lambda) := e(i^{\lambda}) \mathbb{B}_n e(i^{\lambda}). \tag{4.29}$$

Let us mention the following Lemma without proof.

Lemma 4.10. Let $\lambda = (1^{\lambda_1}, 1^{\lambda_2}) \in \operatorname{Par}_n^1$. Set $\mu := (1^{\lambda_2}, 1^{\lambda_1}) \in \operatorname{Par}_n^1$ and $\nu = (1^{\lambda_1 - M}, 1^{\lambda_2 - M}) \in \operatorname{Par}_{2, n - 2M}^1$ where $M = \min\{\lambda_1, \lambda_2\}$. There is an isomorphism $\mathbb{B}_n(\lambda) \cong \mathbb{B}_{n - 2M}(\nu)$ of \mathbb{F} -algebras.

We shall from now on fix λ of the form

$$\lambda = (1^n, 1^0). \tag{4.30}$$

Remark 4.11. When defining $\mathbb{B}_n(\lambda)$ we could have taken more general λ , but in view of the Lemma it is enough to consider λ either of the form $(1^n, 1^0)$ or $\mu := (1^0, 1^n)$. Moreover, using the notation and isomorphism of Remark 4.1 we have that

$$e(\mathbf{i}^{\mu})\mathbb{B}_n e(\mathbf{i}^{\mu}) \cong e(\mathbf{i}^{\lambda})\mathbb{B}'_n(e-m)e(\mathbf{i}^{\lambda}).$$
 (4.31)

On the other hand, the methods and results for $\mathbb{B}_n(\lambda)$ that we shall develop during the rest of the paper will have almost identical analogues for the right hand side of 4.31, as the reader will notice during the reading, with the only difference that one-column bipartitions and tableaux are replaced by one-row bipartitions and tableaux. Thus, there is no loss of generality in assuming that λ is of the form given in 4.30.

One of the advantages of the choice of λ in 4.30 is that the residue sequence i^{λ} is particularly simple since it decreases in steps by one. Let us state it for future reference

$$i^{\lambda} = (0, -1, -2, -3, \dots, -n+1) \in I_e^n.$$
 (4.32)

In the main theorems of this section we shall find generators for $\mathbb{B}_n(\lambda)$, verifying the same relations as the generators \mathbb{NB}_n or $\mathbb{\widetilde{NB}}_n$. The following series of definitions and recollections of known results from the literature are aimed at introducing these generators.

It follows from general principles that $\mathbb{B}_n(\lambda)$ is a graded cellular algebra with identity element $e(i^{\lambda})$. Let us describe the corresponding cellular basis. Set first $\operatorname{Std}(\operatorname{Par}_n^1) := \bigcup_{\mu \in \operatorname{Par}_n^1} \operatorname{Std}(\mu)$ and define for $i \in I_e^n$:

$$Std(\mathbf{i}) := \{ \mathbf{t} \in Std(Par_n^1) \mid \mathbf{i}^{\mathbf{t}} = \mathbf{i} \}. \tag{4.33}$$

Furthermore, for $\mu \in \operatorname{Par}_n^1$ define

$$\operatorname{Std}_{\lambda}(\mu) := \operatorname{Std}(i^{\lambda}) \cap \operatorname{Std}(\mu).$$
 (4.34)

Then we have the following Lemma.

Lemma 4.12. a) For $\mathfrak{s}, \mathfrak{t} \in \operatorname{Std}(\mu)$ we have that

$$e(\mathbf{i}^{\boldsymbol{\mu}})\psi_{d(\mathfrak{t})} = \psi_{d(\mathfrak{t})}e(\mathbf{i}^{\mathfrak{t}}) \quad and \quad \psi_{d(\mathfrak{s})}^{*}e(\mathbf{i}^{\boldsymbol{\mu}}) = e(\mathbf{i}^{\mathfrak{s}})\psi_{d(\mathfrak{s})}^{*}.$$
 (4.35)

b) The set $C_n(\lambda) := \{ m_{\mathfrak{s}\mathfrak{t}}^{\mu} \mid \mathfrak{s}, \mathfrak{t} \in \mathrm{Std}(i^{\lambda}), \mu = shape(\mathfrak{s}) = shape(\mathfrak{t}) \}$ is a graded cellular basis for $\mathbb{B}_n(\lambda)$.

Proof. From the multiplication rule in \mathbb{B}_n we have that $\psi_k e(\mathbf{i}) = e(s_k \mathbf{i}) \psi_k$ for any k = 1, ..., n-1 and $\mathbf{i} \in I_e^n$. Hence if $d(\mathfrak{t}) = s_{i_1} s_{i_2} \cdots s_{i_N}$ is a reduced expression we get that

$$e(\mathbf{i}^{\boldsymbol{\mu}})\psi_{d(\mathfrak{t})} = \psi_{d(\mathfrak{t})}e(s_{i_N}\cdots s_{i_2}s_{i_1}\mathbf{i}^{\boldsymbol{\mu}}) = \psi_{d(\mathfrak{t})}e(\mathbf{i}^{\mathfrak{t}}), \tag{4.36}$$

proving the first formula of a). The second formula of a) is proved the same way. On the other hand, by using a) and (4.13) we obtain

$$e(i^{\lambda})m_{\mathfrak{s}\mathfrak{t}}^{\mu}e(i^{\lambda}) = e(i^{\lambda})\psi_{d(\mathfrak{s})}^{*}e(i^{\mu})\psi_{d(\mathfrak{t})}e(i^{\lambda}) = e(i^{\lambda})e(i^{\mathfrak{s}})\psi_{d(\mathfrak{s})}^{*}\psi_{d(\mathfrak{t})}e(i^{\mathfrak{t}})e(i^{\lambda}) = \delta_{i^{\mathfrak{s}},i^{\lambda}}\delta_{i^{\mathfrak{t}},i^{\lambda}}m_{\mathfrak{s}\mathfrak{t}}^{\mu}$$
(4.37)

and so b) follows.

We now introduce an \tilde{A}_1 alcove geometry on \mathbb{R}^2 . For each $j \in \mathbb{Z}$ we introduce a wall M_j in \mathbb{R}^2 via

$$M_j := \{ ((j-1)e + m, a) \mid a \in \mathbb{R} \} \subset \mathbb{R}^2.$$
 (4.38)

The connected components of $\mathbb{R}^2 \setminus \bigcup_j M_j$ are called *alcoves* and the alcove containing (0,0) is denoted by \mathcal{A}^0 and is called the *fundamental alcove*. Recall that we have fixed W as the infinite dihedral group with generators s and t. We view W as the reflection group associated with this alcove geometry, where s and t are the reflections through the walls M_0 and M_1 , respectively. This defines a right action of W on \mathbb{R}^2 and on the set of alcoves. For $w \in W$, we write $\mathcal{A}^w := \mathcal{A}^0 \cdot w$.

Let $P:[0,n]\to\mathbb{R}^2$ be a path on the Pascal triangle and suppose that $P(k)\in M_j$ for some integers k and j. Let r_j be the reflection through the wall M_j . We then define a new path $P^{(k,j)}$ by applying r_j to the part of P that comes after P(k), that is

$$P^{(k,j)}(t) := \begin{cases} P(t), & \text{if } 0 \le t \le k; \\ P(t)r_j, & \text{if } k \le t \le n. \end{cases}$$
 (4.39)

For two paths on the Pascal triangle we write $P \stackrel{(k,j)}{\sim} Q$ if $Q = P^{(k,j)}$ and denote by \sim the equivalence relation on the paths on the Pascal triangle induced by the $\stackrel{(k,j)}{\sim}$'s. Then we have the following Lemma which is a straightforward consequence of the definitions.

Lemma 4.13. Suppose that $\mathfrak{s},\mathfrak{t} \in \operatorname{Std}(\operatorname{Par}_n^1)$. Then $i^{\mathfrak{s}} = i^{\mathfrak{t}}$ if and only if $P_{\mathfrak{s}} \sim P_{\mathfrak{t}}$.

We can now provide an alcove geometrical description of $Std(i^{\lambda})$. It is a direct consequence of Lemma 4.13.

Lemma 4.14. Let $[P_{\lambda}]$ be the equivalence class of P_{λ} under the equivalence relation \sim . Then, $Std(i^{\lambda}) = [P_{\lambda}]$.

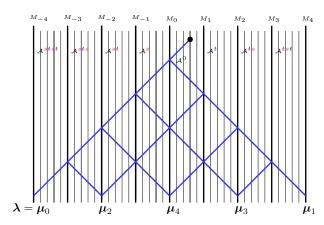


Figure 14: The Pascal triangle for m = 2, e = 5 and n = 23.

In Figure 14 we indicate for m=2, e=5 and n=23 the paths corresponding to elements in $Std(i^{\lambda})$, according to Lemma 4.16. The path P_{λ} is the one to the extreme left. The endpoints of the paths are enumerated according to the order relation \triangleleft on Par_n^1 , with $\mu_0 = \lambda$, μ_1 the rightmost path, and so on.

To illustrate the connection between paths and tableaux, we present in Figure 15 the six elements of $\operatorname{Std}_{\lambda}(\mu_4)$ for Figure 14 as tableaux. We have here colored the entries of each tableau according to the *path intervals* to which they belong. The *zero'th path interval* corresponds to the path segment from the origin (0,0) to the first wall M_0 and its entries have been colored red. The first full path interval corresponds to the path segment from M_0 to the next wall which may be either M_{-1} or M_1 depending on the tableau and the corresponding elements have been colored blue, and so on. We shall give the precise definition of full path intervals shortly.

In Figure 15 we have also given the *residue tableau* res μ_4 for μ_4 . By definition, it is obtained from $[\mu_4]$ by decorating each node A with its residue res(A). Using it, one checks that for each $\mathfrak{t} \in \operatorname{Std}_{\lambda}(\mu_4)$ the corresponding residue sequence is i^{λ} , as it should be:

$$i^{\lambda} = i^{t} = (0, 4, 3, 2, 1, 0, 4, 3, 2, 1, 0, 4, 3, 2, 1, 0, 4, 3, 2, 1, 0, 4, 3, 2, 1)$$

$$(4.40)$$

The structure of $\operatorname{Std}(i^{\lambda})$ depends on whether λ is singular or regular:

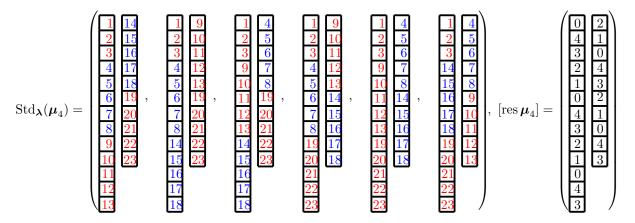


Figure 15: The six elements of $\operatorname{Std}_{\lambda}(\mu_4)$ for Figure 14 as tableaux.

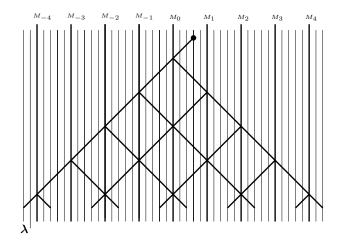


Figure 16: The regular situation.

Definition 4.15. Let the integers $K_{n,m} = K$ and $0 \le R_{n,m} = R < e$ be defined via integer division n - (e - m) = Ke + R. Then we say that λ is singular if R = 0 and otherwise we say λ that is regular. Graphically, λ is singular if it is located on a wall, otherwise it is regular.

The paths in Figure 14 represent a singular situation whereas the paths in Figure 16 represent a regular situation. In both cases, regular or singular, the cardinality $|\operatorname{Std}_{\lambda}(\mu)|$ is given by binomial coefficients and so we have the following Lemma.

Lemma 4.16. a) Let $[P_{\lambda}]$ be the equivalence class of P_{λ} under the equivalence relation \sim . Then, $Std(i^{\lambda}) = [P_{\lambda}]$.

- b) Suppose that λ is singular. Then $\sum_{\mu \in [P_{\lambda}](n)} |\mathrm{Std}_{\lambda}(\mu)|^2 = {2K \choose K}$.
- c) Suppose that λ is regular. Then $\sum_{\mu \in [P_{\lambda}](n)} |\operatorname{Std}_{\lambda}(\mu)|^2 = 2\binom{2K}{K}$.

We now define the integer valued function

$$f_{n,m}(j) = f(j) := -m + je \text{ for } j \in \mathbb{Z}_+.$$
 (4.41)

Then for $\mathfrak{t} \in \operatorname{Std}_{\lambda}(\mu)$ we have that $k = f(1), f(2), \ldots, f(K)$ are the values of k such that $P_{\mathfrak{t}}(k)$ belongs to a wall M_j and we then define for $i = 1, 2, \ldots, K$ the i'th full path interval for λ as the set

$$B_i := [f(i) + 1, f(i) + 2, \dots, f(i) + e]. \tag{4.42}$$

For example, in the situations of Figure 14 and 16 we have the following full path interval

$$B_1 = [4, 5, 6, 7, 8], B_2 = [9, 10, 11, 12, 13], B_3 = [14, 15, 16, 17, 18], B_4 = [19, 20, 21, 22, 23].$$
 (4.43)

For $1 \le i < K$ we next define $U_i \in \mathfrak{S}_n$ as the order preserving permutation that interchanges the path intervals B_i and B_{i+1} that is

$$U_i := (f(i) + 1, f(i+1) + 1)(f(i) + 2, f(i+1) + 2) \cdots (f(i) + e, f(i+1) + e). \tag{4.44}$$

For example, in the situation 4.43 we have

$$U_1 = (4,9)(5,10)(6,11)(7,12)(8,13)$$
 (4.45)

written as a product of non-simple transpositions. We need a reduced expression for 4.44 and therefore for $i \leq j$ of the same parity we introduce the following element of \mathfrak{S}_n

$$s_{[i,j]} := s_i s_{i+2} \cdots s_{j-2} s_j. \tag{4.46}$$

Then we have

$$U_i = s_{[a,a]} s_{[a-1,a+1]} \cdots s_{[a-e+1,a+e-1]} \cdots s_{[a-1,a+1]} s_{[a,a]}$$

$$(4.47)$$

where a = f(i+1) which upon expanding out the $s_{[i,j]}$'s becomes a reduced expression for U_i . We can now recall the following important definition from [16].

Definition 4.17. For $1 \le i < K$ we define the diamond of λ at position f(i) by

$$U_i^{\lambda} := \psi_{U_i} e(i^{\lambda}) = \psi_{[a,a]} \psi_{[a-1,a+1]} \cdots \psi_{[a-e+1,a+e-1]} \cdots \psi_{[a-1,a+1]} \psi_{[a,a]} e(i^{\lambda})$$

$$(4.48)$$

where a = f(i+1) and $\psi_{[i,j]} := \psi_i \psi_{i+2} \cdots \psi_{j-2} \psi_j$.

The name 'diamond' comes from the diagrammatic realization of $\mathbb{B}_n(\lambda)$. Here is for example the n=13, m=2, e=5 and i=1 case

In this section we consider the case where λ is singular. Our aim is to show that $\mathbb{B}_n(\lambda)$ and \mathbb{NB}_K are isomorphic \mathbb{F} -algebras. The first step towards this goal is to prove that the following subset of $\mathbb{B}_n(\lambda)$

$$G(\lambda) := \{ U_j^{\lambda} \mid 1 \le j < K \} \cup \{ y_i e(i^{\lambda}) \mid 1 \le i \le n \}$$

$$(4.50)$$

is a generating set for $\mathbb{B}_n(\lambda)$. To be precise, letting $\mathbb{B}'_n(\lambda)$ be the subalgebra of $\mathbb{B}_n(\lambda)$ generated by $G(\lambda)$ we shall show that each element $m_{\mathfrak{st}}^{\mu}$ of the cellular basis $\mathcal{C}_n(\lambda)$ for $\mathbb{B}_n(\lambda)$, given in Lemma 4.12, belongs to $\mathbb{B}'_n(\lambda)$. The proof of this will take up the next few pages.

We shall rely on a systematic way of applying Algorithm 4.6 to get reduced expressions for the elements $d(\mathfrak{t})$, $\mathfrak{t} \in \operatorname{Std}(i^{\lambda})$. Let us now explain it.

Let $\lambda_{\max} \in \operatorname{Par}_n^1$ be the maximal element in the W-orbit of λ with respect to the order \triangleleft . Clearly, λ_{\max} is located on one of the two walls of the fundamental alcove. Recall that $P_{\lambda_{\max}}$ is the path associated with the tableau $\mathfrak{t}^{\lambda_{\max}}$; it zigzags along the vertical central axis of the Pascal triangle as long as possible, and finally goes linearly off to λ_{\max} . The set of paths $P_{\mathfrak{t}}$ for $\mathfrak{t} \in \operatorname{Std}(i^{\lambda})$ together with $P_{\lambda_{\max}}$, which does *not* belong to $\operatorname{Std}(i^{\lambda})$, determine three kind of bounded regions that we denote by h_i, u_i and u_i' :

$$h_i = \langle \langle \rangle, \rangle \qquad u'_i = \langle \langle \rangle, \rangle \qquad u_i = \langle \langle \rangle, \rangle$$
 (4.51)

See also Figure 17. In 4.51 as well as Figure 17 we have indicated $P_{\lambda_{\text{max}}}$ with bold blue.

In general the h_i 's are completely embedded in \mathcal{A}^0 , whereas the 'diamond' regions u_i 's have empty intersection with \mathcal{A}^0 . The 'cut diamond' regions u_i 's have non-empty intersection with \mathcal{A}^0 but also with one of the alcoves \mathcal{A}^s

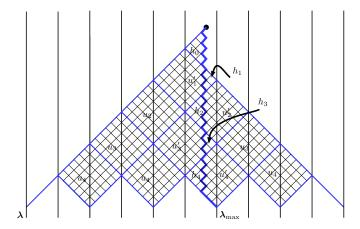


Figure 17: The different regions h_i , u_i and u'_i .

or \mathcal{A}^t . Note that the union of h_i and u'_i forms a diamond shape. We enumerate the regions from top to bottom as in 17, with the h_i 's starting with i = 0 and the u'_i and u_i 's with i = 1. Note that there are repetitions of the u_i 's.

For each of the three kinds of regions h_i, u_i, u_i' we now introduce an element $H_i, U_i, U_i' \in \mathfrak{S}_n$ in the following way. For $R = h_i, u_i, u_i'$ we let $\partial(R)$ be the boundary of R with respect to the usual metric topology. Then for any $R = h_i, u_i, u_i'$ we have that $\partial(R)$ is a union of line segments and we define the outer boundary, $\partial_{out}(R)$, as the union of the two line segments that are the furthest away from $P_{\lambda_{max}}$. Moreover we define the *inner boundary* as $\partial_{in}(R) = \overline{\partial(R)} \setminus \partial_{out}(R)$, where the overline means closure with respect to the metric topology.

Suppose now that $R = h_i$ (resp. $R = u_i$ and $R = u'_i$). We then choose any tableau $\mathfrak{b} \in \text{Std}(\operatorname{Par}_n^1)$ such that $\partial_{in}(R) \subseteq P_{\mathfrak{b}}$. Let $P'_{\mathfrak{b}}$ be the path obtained from $P_{\mathfrak{b}}$ by replacing $\partial_{in}(R)$ by $\partial_{out}(R)$. Then we define $H_i \in S_n$ (resp. $U_i \in \mathfrak{S}_n$ or $U'_i \in \mathfrak{S}_n$) by the equation

$$P'_{b} = P_{bH_{i}} \text{ (resp. } P'_{b} = P_{bU_{i}} \text{ and } P'_{b} = P_{bU'_{i}} \text{)}.$$
 (4.52)

In other words, H_i (resp. U_i and U'_i) is simply the element of \mathfrak{S}_n that is used to fill in the region h_i (resp. u_i and u'_i) in the sense of Algorithm 4.6, where each s_i appearing in H_i (resp. U_i and U'_i) corresponds to the filling in of one of the little squares of h_i (resp. u_i and u'_i). For example, in the situation of Figure 17 we have that

$$H_0 = s_2 s_4 s_6 s_3 s_5 s_4, \quad H_1 = s_9 s_{11} s_{10}, \quad U_1' = s_{[8,12]} s_{[7,13]} s_{[6,14]} s_{[5,15]} s_{[6,14]} s_{[7,13]} s_{[8,12]} s_{[9,11]} s_{[10,10]} \tag{4.53}$$

where we used the notation from 4.46 for the formula for U'_1 . Note that the U_i 's coincide with the U_i 's defined in 4.44. It is also possible to give formulas for the H_i 's and the U'_i 's, in the spirit of (4.44), but we do not need them.

For any $\mathfrak{t} \in \operatorname{Std}_{\lambda}(\mu)$ we now introduce a reduced expression for $d(\mathfrak{t})$ by applying Algorithm 4.6 in a way compatible with the regions. To be precise, starting with $P_{\lambda_{\max}}$ we first choose those regions h_i that give rise to a path closer to $P_{\mathfrak{t}}$ than $P_{\lambda_{\max}}$, by replacing the inner boundaries with the outer boundaries. Having adjusted $P_{\lambda_{\max}}$ for those h_i 's we next choose those regions u_i' that the same way give rise to a path even closer to $P_{\mathfrak{t}}$ and finally we repeat the process with the regions u_i . It may be necessary to repeat the last step more than once. The product of the corresponding symmetric group elements is now a reduced expression for $d(\mathfrak{t})$: this is our favorite reduced expression for $d(\mathfrak{t})$ that we shall henceforth use.

In Figure 18 we consider two examples with e=6 and m=2. These examples shall be applied repeatedly throughout this section.

We let ψ_{H_i} (resp. ψ_{U_i} and $\psi_{U_i'}$) be the element of \mathbb{B}_n obtained by replacing each $s_i \in \mathfrak{S}_n$ in H_i (resp. U_i and U_i') with the corresponding ψ_i . We then get an expression for $\psi_{d(\mathfrak{t})}$ by replacing each occurring H_i (resp. U_i and U_i') in the above expansion for $d(\mathfrak{t})$ by ψ_{H_i} (resp. ψ_{U_i} and $\psi_{U_i'}$). Note that $\psi_{U_i}e(i^{\lambda}) = U_i^{\lambda} \in G(\lambda)$ from 4.50. For example, in the cases given in Figure 18 we have

$$\psi_{d(\mathfrak{s})} = \psi_{H_0} \psi_{H_1} \psi_{H_2} \psi_{H_3} \psi_{H_5} \psi_{H_6} \psi_{U'_4} \psi_{U'_2} \qquad \text{and} \qquad \psi_{d(\mathfrak{t})} = \psi_{H_0} \psi_{H_2} \psi_{H_3} \psi_{H_5} \psi_{H_6} \psi_{U'_4} \psi_{U'_4} \psi_{U'_8} \psi_{U_9}. \tag{4.54}$$

Let us give some comments related to the combinatorial structure of the KLR-diagrams in Figure 19 and Figure 20; these comments hold in general. Note first that only the lower residue sequence of the KLR-diagrams in Figure 19 and 20 is i^{λ} and so $e(i^{\mu})\psi_{d(\mathfrak{s})}$ and $e(i^{\mu})\psi_{d(\mathfrak{t})}$ actually do not belong to $\mathbb{B}_n(\lambda)$, only to \mathbb{B}_n . Secondly, note

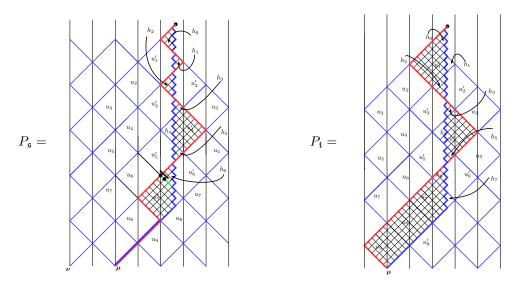


Figure 18: Examples of the application of Algorithm 4.6 with e=6 and m=2.

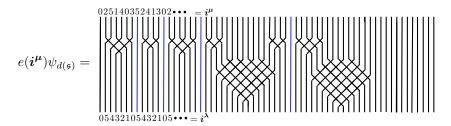


Figure 19: The KLR-diagram corresponding to the path $P_{\mathfrak{s}}$ of Figure 18.

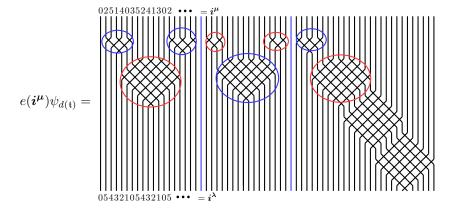


Figure 20: The KLR-diagram corresponding to the path P_t of Figure 18.

that the KLR-diagrams for the ψ_{H_i} 's are located in the 'top lines' of the KLR-diagrams in 19 and 20, whereas the KLR-diagrams for the ψ_{U_i} 's and the ψ_{U_i} 's are situated in 'the middle and the bottom lines' of the diagrams in 19 and 20, respectively. For each i only one of the diagrams ψ_{H_i} or $\psi_{U_i'}$ appears. The appearing ψ_{H_i} 's and $\psi_{U_i'}$'s are ordered from the left to the right, with ψ_{H_0} , that always appears, to the extreme left and so on. On the other hand, in general the ψ_{U_i} 's do not appear ordered.

Next, we observe that the shapes of ψ_{H_i} 's and the $\psi_{U_i'}$'s depend on their parity. In other words, if i and j have the same parity then ψ_{H_i} and ψ_{H_j} (resp. $\psi_{U_i'}$ and $\psi_{U_j'}$) have the same shape. In Figure 20 we have encircled with blue the *even* diagrams ψ_{H_i} and $\psi_{U_i'}$ and with red the *odd* diagrams ψ_{H_i} and $\psi_{U_i'}$.

Our next observation is that the diagrams $\psi_{U'_i}$ always lie between two diagrams $\psi_{H_{i-1}}$ and $\psi_{H_{i+1}}$, except possibly for the rightmost $\psi_{U'_i}$. The rightmost $\psi_{U'_i}$ is always preceded by $\psi_{H_{i-1}}$ but it may be followed by $\psi_{U_{i+1}}$, as in Figure 20, or by a number of through lines, as in Figure 19.

In general, we have that the ψ_{H_i} 's are 'distant' apart and so pairwise commuting. This is not the case for the $\psi_{U_i'}$'s. However, we still have that $\psi_{U_i'}\psi_{U_j'}=\psi_{U_j'}\psi_{U_i'}$ if |i-j|>1. By the previous paragraph we know that each occurrence of $\psi_{U_i'}$ is surrounded by $\psi_{H_{i-1}}$ and $\psi_{H_{i+1}}$. We conclude that if $\psi_{U_i'}$ and $\psi_{U_j'}$ occur in the diagram of some $\psi_{d(\mathfrak{t})}$ then |i-j|>1, and therefore, they do commute. The relations between the ψ_{U_i} 's are known from [16], we shall return to them shortly. Between the different groups there is no commutativity in general, that is $\psi_{U_i'}$ does not commute with $\psi_{H_{i-1}}$ and $\psi_{H_{i+1}}$ and so on.

Finally, we observe that the all of the diagrams $\psi_{H_i}, \psi_{U_i'}$ and ψ_{U_i} are organized tightly. There are for example only two through lines in Figure 20. In both Figure 19 and Figure 20 we have colored blue the through lines that correspond to the places where $P_{\mathfrak{s}}$ and $P_{\mathfrak{t}}$ change from the left to right half of the Pascal triangle, or reversely. In general these lines lie between two ψ_{H_i} 's. Thus the contours' of the diagrams 19 and 20 are a mirror of the shapes of the paths of Figure 18, with the modification that the through blue lines indicate a change from left to right of reversely.

For $\mathfrak{t} \in \operatorname{Std}(i^{\lambda})$ we define $\theta(\mathfrak{t})$ as the element of \mathfrak{S}_n obtained from the favorite reduced expression for $d(\mathfrak{t})$ by erasing all the U_i -factors and similarly we define $u(\mathfrak{t}) \in \mathfrak{S}_n$ by erasing both the H_i and the U'_i -factors. Then clearly

$$d(\mathfrak{t}) = \theta(\mathfrak{t})u(\mathfrak{t}). \tag{4.55}$$

We now have the following Lemma.

Lemma 4.18. Suppose that $\mathfrak{s},\mathfrak{t} \in \operatorname{Std}_{\lambda}(\mu)$ and let $P_{\mathfrak{s}_1}$ and $P_{\mathfrak{t}_1}$ be the paths obtained from $P_{\mathfrak{s}}$ and $P_{\mathfrak{t}}$ by replacing outer boundary with inner boundary for all the u_i -regions. Then we have that $\theta(\mathfrak{s}) = d(\mathfrak{s}_1)$ and $\theta(\mathfrak{t}) = d(\mathfrak{t}_1)$. Moreover

$$m_{\mathfrak{s}\mathfrak{t}}^{\boldsymbol{\mu}} = \psi_{u(\mathfrak{s})}^* m_{\mathfrak{s}_1,\mathfrak{t}_1}^{\boldsymbol{\mu}} \psi_{u(\mathfrak{t})}. \tag{4.56}$$

Proof. The result is a direct consequence of the definitions.

Our goal is to prove that $m_{\mathfrak{s}\mathfrak{t}}^{\boldsymbol{\mu}}$ belongs to $\mathbb{B}'_n(\boldsymbol{\lambda})$. On the other hand, $\psi_{u(\mathfrak{s})}$ and $\psi_{u(\mathfrak{t})}$ in 4.56 are products of $U_i^{\boldsymbol{\lambda}}$'s and so it follows from Lemma 4.18 that to achieve this goal it is enough to consider the case where $\mathfrak{s} = \mathfrak{s}_1$ and $\mathfrak{t} = \mathfrak{t}_1$. Let us give the corresponding formal definition.

Definition 4.19. Let $\mathfrak{t} \in \operatorname{Std}(i^{\lambda})$. We say that \mathfrak{t} is *central* if $u(\mathfrak{t})$ is the empty word. Equivalently, \mathfrak{t} is *central* if $d(\mathfrak{t}) = \theta(\mathfrak{t})$.

Geometrically, \mathfrak{t} is central if the path $P_{\mathfrak{t}}$ stays close to the central vertical axis of the Pascal triangle. In other words, $P_{\mathfrak{t}}$ does not cross the walls M_{-1} and M_2 , except possible once in the final stage. For example, in Figure 18 we have that \mathfrak{s} is central but \mathfrak{t} is not. In view of Lemma 4.18 we will from now on only consider central tableaux.

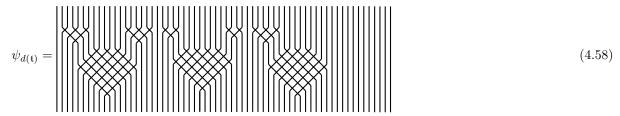
Suppose therefore that $\mathfrak{t} \in \operatorname{Std}_{\lambda}(\mu_k)$ is central where μ_k is as described in Figure 14. Then one checks that the total number of ψ_{H_i} 's and $\psi_{U_i'}$'s appearing in $\psi_{d(\mathfrak{t})}$ is k. We now define a $(2 \times k)$ -matrix $c(\mathfrak{t}) = (c_{ij})$ of symbols that completely determines $\psi_{d(\mathfrak{t})}$. It is given by the following rules.

- 1. If H_i appears in appears in $d(\mathfrak{t})$ then $c_{1,i+1} := H_i$ and $c_{2,i+1} := \emptyset$.
- 2. If U_i' appears in $d(\mathfrak{t})$ then $c_{2,i+1} = U_i'$ and $c_{1,i+1} := \emptyset$.

We view the matrix $c(\mathfrak{t})$ as a codification for $\psi_{d(\mathfrak{t})}$, where the first row of $c(\mathfrak{t})$ corresponds to the top line of $\psi_{d(\mathfrak{t})}$ and the second row of $c(\mathfrak{t})$ to the second line of $\psi_{d(\mathfrak{t})}$. The comments that were made on the structure of the digrams in Figure 19 and Figure 20 carry over to the matrices $c(\mathfrak{t})$. In particular, exactly one of H_i or U_i' appears in $c(\mathfrak{t})$ for each i. Moreover, H_0 always appears and each U_i' , except possibly U_{k-1}' , is surrounded by H_{i-1} and H_{i+1} . For example if $\psi_{d(\mathfrak{s})}$ is as in Figure 19, then

Note that we leave the entries containing \emptyset empty. Similarly, let \mathfrak{t} be as in Figure 18 but with the regions U_8 and U_9 eliminated. Then \mathfrak{t} is central and $\psi_{d(\mathfrak{t})}$ is obtained by deleting ψ_{U_8} and ψ_{U_9} from the diagram in Figure 20 and

we have



with corresponding matrix

We are interested in the elements $m_{\mathfrak{st}}^{\mu}$. In the cases of \mathfrak{s} and \mathfrak{t} given in Figure 19 and in 4.58 it is given in Figure 21.

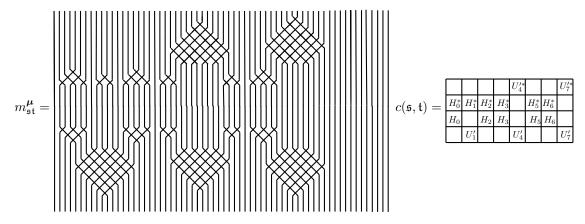


Figure 21: The element $m_{\mathfrak{st}}$ for \mathfrak{s} and \mathfrak{t} given in Figure 19 and in 4.58 and its codification.

In general, for $\mathfrak{t} \in \operatorname{Std}_{\lambda}(\mu_k)$ central we define $c^*(\mathfrak{t})$ as the $(2 \times k)$ -matrix (d_{ij}) where $d_{1j} = c_{2j}^*$ and $d_{2j} = c_{1j}^*$. Here we set $\emptyset^* := \emptyset$. Moreover, for $\mathfrak{s}, \mathfrak{t} \in \operatorname{Std}_{\lambda}(\mu_k)$ both central we define $c(\mathfrak{s}, \mathfrak{t})$ as the $(4 \times k)$ -matrix that has $c^*(\mathfrak{s})$ on top of $c(\mathfrak{t})$. Then $c(\mathfrak{s}, \mathfrak{t})$ is our codification of $m_{\mathfrak{s}\mathfrak{t}}^{\mu}$. In Figure 21 we have given $c(\mathfrak{s}, \mathfrak{t})$ next to $m_{\mathfrak{s}\mathfrak{t}}^{\mu}$.

Our task is now to show that any diagram as in Figure 21 can be written in terms of the elements from $G(\lambda)$. This requires calculations using the defining relations for \mathbb{B}_n . Let us first recall a couple of results from the literature.

Lemma 4.20. The idempotent $e(i) \in \mathbb{B}_n$ is nonzero only if $i = i^{\mathfrak{t}}$ for some $\mathfrak{t} \in \operatorname{Std}(\operatorname{Par}_n^1)$.

Proof. This follows from Lemma 4.1(c) of [12], where it was proved for cyclotomic Hecke algebras in general, combined with the fact that \mathbb{B}_n is a graded quotient of the cyclotomic Hecke algebra of type G(2,1,n), see [21]. \square

Lemma 4.21. Let B_i be a full path interval for λ as introduced in 4.42 and suppose that $k, l \in B_i$. Then we have that

$$y_k e(\mathbf{i}^{\lambda}) = y_l e(\mathbf{i}^{\lambda}). \tag{4.60}$$

Proof. This follows from relation 4.9 and Lemma 4.20.

Lemma 4.22. Suppose that $\nu \in \operatorname{Par}_n^1$ and that $\mathfrak{t} \in \operatorname{Std}(\operatorname{Par}_n^1)$. Suppose moreover that $P_{\mathfrak{t}}|_{[0,k]} = P_{\nu}|_{[0,k]}$ for some integer $k \geq 0$ and that $P_{\mathfrak{t}}([0,k-1]) \subseteq \mathcal{A}^0 \setminus (M^0 \cup M^1)$. Then for all $1 \leq r \leq k$ we have in \mathbb{B}_n that

$$y_r e(\mathbf{i}^t) = 0. (4.61)$$

Proof. Recall that P_{ν} zigzags along the vertical central axis of the Pascal triangle and finally goes linearly off to ν . If r belongs to the zigzag part of P_{ν} , the result follows from the Lemmas 14 and 15 of [17], see also Theorem 6.4 of [8]. Otherwise, if r belongs to the linear part of P_{ν} , we argue as in the previous Lemma and get that $y_r e(i^t) = y_{r-1} e(i^t)$. Continuing like this, we finally end up in the zigzag part of P_{ν} .

Henceforth, we color the intersections of our KLR-diagrams according to the difference of the relevant residues. More precisely, we shall use the following color scheme

$$\underset{i \ i}{\bigvee} := \underset{i}{\bigvee} \quad \text{and} \quad \underset{i \ i \pm 1}{\bigvee} := \underset{i \ i \pm 1}{\bigvee}$$
(4.62)

whereas for all other crossing we keep the usual black color. In this notation we now have the following Lemma which is a direct consequence of the relations (4.6) and (4.9).

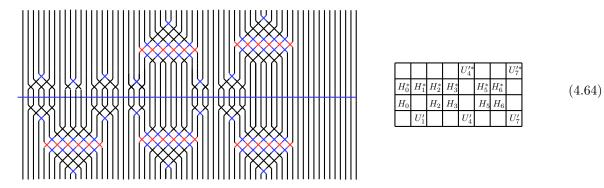
Lemma 4.23. We have the following relations in \mathbb{B}_n

$$\bigvee_{i = 1}^{\infty} = \bigvee_{i = 1}^{\infty} \bigvee_{i = 1}^{\infty} \bigvee_{i = 1}^{\infty} (4.63)$$

We can now finally prove the Theorem that was announced in the beginning of this section.

Theorem 4.24. The set $G(\lambda)$ introduced in 4.50 generates $\mathbb{B}_n(\lambda)$.

Proof. Using the coloring scheme introduced above, the diagram Figure 21 looks as follows



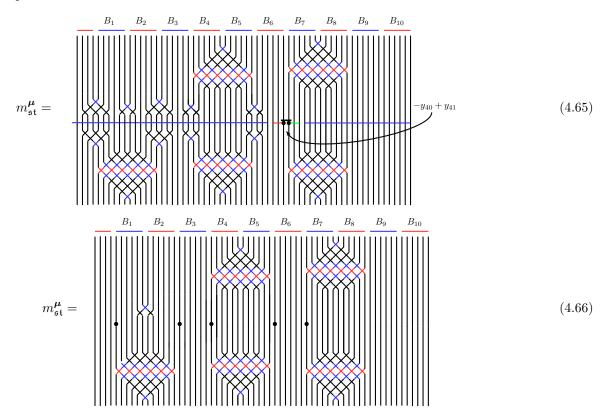
We must show that the elements $m_{\mathfrak{st}}^{\mu}$ can be written in terms of the elements of $G(\lambda)$. We will do so by pairing the elements of the columns of the corresponding $c(\mathfrak{s},\mathfrak{t})$.

Note that the residue sequence for the middle blue horizontal of 4.64 is i^{μ} . The idea is to apply Lemma 4.22 and therefore it is of importance to resolve the columns from the right to the left.

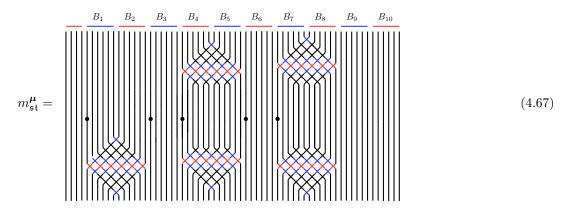
Let us first consider columns containing pairs $\{H_i^*, H_i\}$, starting with the rightmost of these columns. Thus in the above case we consider first $\{H_6^*, H_6\}$. We now use relation (4.9) to undo all the crossings in H_i^* and H_i , arriving at a diagram like 4.65. Here we use an overline on the two dots to denote that the result is a difference of two equal diagrams but each with *one* dot in the indicated place. Note that the residue sequence for the middle line has now changed, and correspondingly we have changed the color from blue to red and green around the two dots. In the above case, the new middle residue sequence is i^{t_1} where $t_1 = t^{\mu}H_6$, that is t_1 is obtained from t^{μ} by replacing $\partial_{in}(h_6)$ with $\partial_{out}(h_6)$. In the leftmost diagram of Figure 18, we have indicated P_{t_1} , using the same colors red and green. On the leftmost dot, given by y_{40} in the above example, we can now apply Lemma 4.22, with $t = t_1$ and ν as indicated in Figure 18. We conclude from the Lemma that the corresponding diagram is zero.

Thus in the above case 4.65 only the second term dot with y_{41} stays. We now repeat this process for all the other pairs of the form $\{H_i^*, H_i\}$, from the right to the left. For example in the case 4.65 we arrive at the diagram 4.66. We have indicated the path intervals for λ on the top of the diagrams 4.65 and 4.66. Note that each H_i (resp. H_i^*, U_i' and $U_i'^*$) 'intersects' both of the path intervals B_i and B_{i+1} and that the dots of 4.66 are all situated at the

beginning of a path interval.



Next we treat the pairs of the form $\{U_i^{\prime*}, H_i\}$ or $\{H_i^*, U_i^{\prime}\}$. By the combinatorial remarks made earlier, each appearing H_i -term (resp. H_i^* -term) fits perfectly with the corresponding $U_i^{\prime*}$ -term (resp. U_i^{\prime} -term) to form a diamond. We then move the H_i -term up (resp. the H_i^* -term down) to form this diamond. Note that this process does not involve any other terms since the H_i -terms (resp. the H_i^* -terms) are distant from the surrounding dots. In the above case 4.66 we get the following diagram.



We are only left with columns containing pairs of the form $\{U_i^{\prime*}, U_i^{\prime}\}$. By the previous step there is now a dot between the top $U_i^{\prime*}$ and the bottom U_i^{\prime} , at the left end of the 'line segment' between them, see 4.67. We show that this kind of configuration C_i is equal to diamond ψ_{U_i} . In fact, the arguments we employ for this have already appeared in the literature, see for example [16]. Let us give the details corresponding to i=7 in 4.67; the general case is done the same way. Using relation 4.10 to undo the black double crosses, next relation 4.9 to undo the last

blue cross and finally 4.10 on the red double cross, we have the following series of identities.

$$C_7 = \begin{array}{c} B_7 & B_8 \\ \hline \end{array} = - \begin{array}{c} B_7 & B_8 \\ \hline$$

But this process can be repeated on all the blue double crosses and so we have via Lemma 4.23 that

$$C_7 = (-1)^{e-1} \qquad = (-1)^{e-1} \qquad = (-1)^{e-1} \psi_{U_7}. \tag{4.69}$$

The same procedure can be carried out for the other columns of the form $\{U_i^{\prime*}, U_i^{\prime}\}$. In the above case there is only one such column, corresponding to i=4 and so get finally that

$$m_{\mathfrak{s}\mathfrak{t}}^{\mu} = \pm \frac{B_{1} \quad B_{2} \quad B_{3} \quad B_{4} \quad B_{5} \quad B_{6} \quad B_{7} \quad B_{8} \quad B_{9} \quad B_{10}}{(4.70)}$$

In other words, since multiplication in \mathbb{B}_n is from top to bottom, we have that

$$m_{\mathfrak{s}\mathfrak{t}}^{\mu} = \pm y_5 U_1^{\lambda} y_{17} U_4^{\lambda} y_{35} U_7^{\lambda}.$$
 (4.71)

All appearing factors of $m^{\mu}_{\mathfrak{st}}$ belong to $G(\boldsymbol{\lambda})$ and so we have proved the Theorem.

Let us point out some remarks concerning Theorem 4.24 and its proof. First of all, we already saw that only a few of the y_i 's are needed to generate $\mathbb{B}_n(\lambda)$. Let us make this more precise. Choose any k in the i'th path interval B_i . Then we define

$$\mathcal{Y}_{i}^{\lambda} := y_{k} e(i^{\lambda}) \in \mathbb{B}_{n}(\lambda). \tag{4.72}$$

Note that by Lemma 4.21, we have that \mathcal{Y}_i^{λ} is independent of the choice of k. Moreover, it follows immediately from Theorem 4.24 that $\mathbb{B}_n(\lambda)$ is generated by the set

$$\{U_i^{\lambda} \mid 1 \le j < K\} \cup \{\mathcal{Y}_i^{\lambda} \mid 1 \le i \le K\}.$$
 (4.73)

Secondly we remark that the proof of Theorem 4.24 gives rise to an algorithm for writing the above $m_{\mathfrak{st}}^{\boldsymbol{\mu}}$ in terms of the generators in 4.73. Although the algorithm itself is not necessary for what follows, for the sake of completeness we prefer to establish it formally.

Algorithm 4.25. Let $\mu \in \operatorname{Par}_n^1$ and let $\mathfrak{s}, \mathfrak{t} \in \operatorname{Std}_{\lambda}(\mu)$ be central tableaux. Let $c(\mathfrak{s}, \mathfrak{t})$ be the matrix associated with $m_{\mathfrak{s}\mathfrak{t}}^{\mu}$.

Step 0. Add an empty column to the right of $c(\mathfrak{s},\mathfrak{t})$.

Step 1. For each column in $c(\mathfrak{s},\mathfrak{t})$ containing $\{U_i^{**},H_i\}$ (resp. $\{H_i^*,U_i'\}$) we remove H_i (resp. H_i^*) from $c(\mathfrak{s},\mathfrak{t})$ and replace U_i^{**} (resp. U_i') in $c(\mathfrak{s},\mathfrak{t})$ by U_i .

- **Step 2.** Working from the right two the left, for each column in $c(\mathfrak{s},\mathfrak{t})$ containing $\{H_i^*,H_i\}$ we remove H_i^* and H_i from $c(\mathfrak{s},\mathfrak{t})$ and write Y_{i+1} in one of the two middle boxes of the following column, one to the right.
- **Step 3.** Each column in $c(\mathfrak{s},\mathfrak{t})$ containing $\{U_i'^*,U_i'\}$ will now also contain Y_i . We replace these three ingredients of that column by one U_i which is placed in one of the two middle boxes of the column.
- **Step 4.** Replacing each U_i by U_i^{λ} and each Y_i by \mathcal{Y}_i^{λ} we form the product of all appearing elements of $c(\mathfrak{s},\mathfrak{t})$, starting with the top line, then the two middle lines and finally the bottom line. This product is $\pm m_{\mathfrak{st}}^{\mu}$.

Let us give an example to illustrate how the algorithm works. Suppose that \mathfrak{s} and \mathfrak{t} are central tableaux and that $c(\mathfrak{s},\mathfrak{t})$ is as follows.

$$c(\mathfrak{s},\mathfrak{t}) = \begin{array}{|c|c|c|c|c|c|c|c|}\hline & U_3'^* & U_6'^* \\\hline H_0^* & H_1^* & H_2^* & H_4^* & H_5^* & H_7^* & H_8^* \\\hline H_0 & H_2 & H_4 & H_5 & H_6 & H_7 \\\hline & U_1' & U_3' & & & U_8' \\\hline \end{array}$$
(4.74)

Then going through the algorithm we get

		$U_3^{\prime*}$		U_6						U_6		
$c(\mathfrak{s},\mathfrak{t}) \to$	Y_1	Y_3	Y_5	Y_6	Y_8	$ ight]_{ ightarrow}$	Y_1	U_3	Y_5	Y_6	Y_8	(4.75)
• (••,•)												(=
	U_1	U_3'			U_8		U_1				U_8	

and so we conclude that

$$m_{\text{st}}^{\mu} = \pm U_6^{\lambda} \mathcal{Y}_1^{\lambda} U_3^{\lambda} \mathcal{Y}_5^{\lambda} \mathcal{Y}_5^{\lambda} \mathcal{Y}_8^{\lambda} U_1^{\lambda} U_8^{\lambda}. \tag{4.76}$$

Our next step is to show that actually only \mathcal{Y}_1^{λ} is needed in order to generate $\mathbb{B}_n(\lambda)$. Let us first prove the following result.

Lemma 4.26. For all $1 \le i < K$ we have

$$\mathcal{Y}_{i+1}^{\lambda} U_i^{\lambda} = U_i^{\lambda} \mathcal{Y}_i^{\lambda} + (-1)^e (\mathcal{Y}_i^{\lambda} - \mathcal{Y}_{i+1}^{\lambda}). \tag{4.77}$$

Proof. Let us first recall the following relations valid in \mathbb{B}_n , see Lemma 5.16 of [16].

They are a consequence of the braid relation 4.8 together with Lemma 4.20.

Let us now show the Lemma for i = 1, since the general case is treated the same way. We take e = 6. Then we have that via repeated applications of relation 4.6) that

The first diagram is here $U_1^{\lambda} \mathcal{Y}_1^{\lambda}$ so let us focus on the second diagram. Using the first relation in 4.78 repeatedly we get that it is equal to

where we used the quadratic relation 4.10 for the last step. Combining 4.79 and 4.80, we then get (4.77).

Let us recall the commutation relations between the U_i^{λ} 's, see Proposition 5.18 of [16].

Theorem 4.27. The subset $\{U_i^{\lambda} \mid i = 1, ..., K-1\}$ of $\mathbb{B}_n(\lambda)$ verifies the Temperley-Lieb relations, or to be more precise

$$(U_i^{\lambda})^2 = (-1)^{e-1} 2U_i^{\lambda}, \qquad if \ 1 \le i < K; \tag{4.81}$$

$$U_i^{\lambda} U_i^{\lambda} U_i^{\lambda} = U_i^{\lambda}, \qquad if |i - j| = 1;$$
 (4.82)

$$U_i^{\lambda}U_i^{\lambda} = U_i^{\lambda}U_i^{\lambda}, \qquad if |i-j| > 1.$$

$$(4.83)$$

With this at our disposal we can now prove, as promised, that \mathcal{Y}_1^{λ} is the only \mathcal{Y}_i^{λ} which is needed in order to generate $\mathbb{B}_n(\lambda)$.

Theorem 4.28. Suppose that λ is singular. Then, the set

$$G_1(\lambda) := \{ U_i^{\lambda} \mid 1 \le i < K \} \cup \{ \mathcal{Y}_1^{\lambda} \}$$

$$\tag{4.84}$$

generates $\mathbb{B}_n(\lambda)$ as an \mathbb{F} -algebra.

Proof. Recall that $e(i^{\lambda})$ is the identity element of $\mathbb{B}_n(\lambda)$, for simplicity we denote it by 1. Let us define

$$S_i^{\lambda} := U_i^{\lambda} + (-1)^e. \tag{4.85}$$

Then from Theorem 4.27 we get that

and the result follows.

$$(S_i^{\lambda})^2 = 1. (4.86)$$

On the other hand, we notice that using the notation introduced above, the relation (4.77) becomes

$$\mathcal{Y}_{i+1}^{\lambda} S_i^{\lambda} = S_i^{\lambda} \mathcal{Y}_i^{\lambda}. \tag{4.87}$$

Finally, by combining (4.86) and (4.87) we obtain

$$\mathcal{Y}_{i+1}^{\lambda} = S_i^{\lambda} \mathcal{Y}_i^{\lambda} S_i^{\lambda} \tag{4.88}$$

We are now in position to prove the main result of this section.

Theorem 4.29. Suppose that λ is singular. Then, there is an isomorphism $f: \mathbb{NB}_K \to \mathbb{B}_n(\lambda)$ given by

$$\mathbb{U}_0 \mapsto \mathcal{Y}_1^{\lambda} \quad and \quad \mathbb{U}_i \mapsto (-1)^e U_i^{\lambda} \text{ for } 1 \le i < K.$$

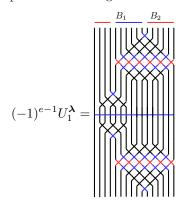
$$(4.89)$$

Proof. In view of Theorem 2.5 and the Pascal triangle description of the cellular basis for $\mathbb{B}_n(\lambda)$, the two algebras have the same dimension. Hence, we only have to show that f is well defined since, by Theorem 4.28, it will automatically be surjective.

Let us therefore check that $f(\mathbb{U}_0)$ and the $f(\mathbb{U}_i)$'s verify the relations for \mathbb{NB}_K . The Temperley-Lieb relations 2.7, 2.8 and 2.9 are clearly satisfied by Theorem 4.27 whereas the relation $(\mathcal{Y}_1^{\lambda})^2 = 0$ follows from relation 4.5 and 4.9. Hence we are only left with checking relation (2.10). It corresponds to $U_1^{\lambda} \mathcal{Y}_1^{\lambda} U_1^{\lambda} = 0$ which via Lemma 4.26 and 4.81 is equivalent to the relation

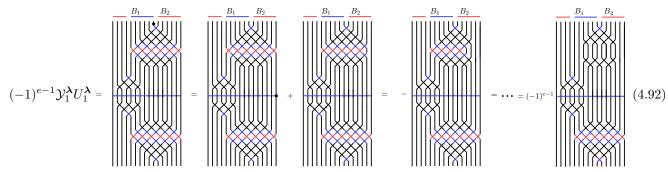
$$(\mathcal{Y}_1^{\lambda} + \mathcal{Y}_2^{\lambda})U_1^{\lambda} = 0. \tag{4.90}$$

For this we first write $(-1)^{e-1}U_1^{\lambda}$ in the following form

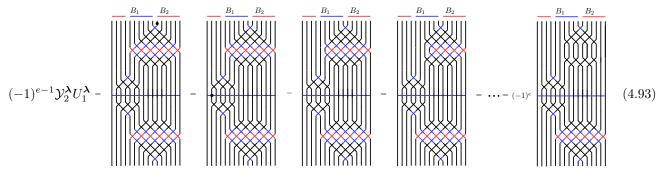




We have here used e = 6 as in the examples of the proof of Theorem 4.24. The middle blue horizontal line has the same meaning as in 4.65; its residue sequence is i^{μ} for the corresponding μ . Using this we get



where the first equality comes from relation (4.6), the second from Lemma 4.22 and the other equalities from 4.78. On the other hand, for $(-1)^{e-1}\mathcal{Y}_2^{\lambda}U_1^{\lambda}$ we have almost the same expansion with only a sign change coming from relation 4.6:



Comparing 4.92 and 4.93 we see that (4.90) holds. The Theorem is proved.

Remark 4.30. Using (4.88) and (4.86) we extend $(\mathcal{Y}_1^{\lambda})^2 = 0$ to $(\mathcal{Y}_i^{\lambda})^2 = 0$ to all i. Thus the isomorphism $\varphi : \mathbb{NB}_n \cong A_w$ gives us a proof of Lemma 2.11. The recursive formula for the \mathbb{Y}_i 's is given by 4.88.

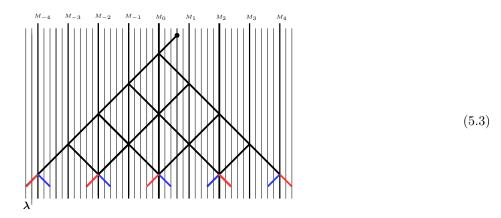
5 A PRESENTATION FOR $\mathbb{B}_n(\boldsymbol{\lambda})$ FOR $\boldsymbol{\lambda}$ REGULAR

In this section we consider the case where λ is regular, in other words we assume that R > 0, see Definition 4.15. We define $\mathbb{B}_n(\lambda) := e(i^{\lambda})\mathbb{B}_n e(i^{\lambda})$ just as in the singular case but, as we shall see, the regular case is slightly more complicated than the singular case since we need an extra generator. Recall first the function $f = f_{n,m}$ from 4.41 which was used to define the full path interval in the singular case, see 4.42. Let K be as in Definition 4.15. Then in the regular case there is an extra non-full path interval B_{last} defined as follows

$$B_{last} := [f(K+1) + 1, f(K+1) + 2, \dots, f(K+1) + R] = [f(K+1) + 1, f(K+1) + 2, \dots, n].$$
 (5.1)

For example in the situation described in Figure 16, we have n=25, e=5, m=2 and so K=4, R=2 and therefore

$$B_1 = [4, 5, 6, 7, 8], \ B_2 = [9, 10, 11, 12, 13], \ B_3 = [14, 15, 16, 17, 18], \ B_4 = [19, 20, 21, 22, 23], B_{last} := [24, 25]. \quad (5.2)$$



Let $\overline{n}:=n-R$ and let $\overline{\lambda}:=(1^{\overline{n}},1^0)\in\operatorname{Par}^1_{\overline{n}}$. We notice that

$$\bar{n} = f(K+1). \tag{5.4}$$

It is clear from the definitions that $\overline{\lambda}$ is singular. On the other hand, any $\overline{\mathfrak{s}} \in \operatorname{Std}(i^{\lambda})$ gives rise to two tableaux $\overline{\mathfrak{s}}(I)$ and $\overline{\mathfrak{s}}(O)$, in $\operatorname{Std}(i^{\lambda})$, as follows. The tableau $\overline{\mathfrak{s}}(I)$ (resp. $\overline{\mathfrak{s}}(O)$) is defined as the unique tableau $\mathfrak{t} \in \operatorname{Std}(i^{\lambda})$ whose path $P_{\mathfrak{t}}$ coincides with $P_{\overline{\mathfrak{s}}}$ on the restriction to $[1,2,\ldots,\overline{n}]$ and whose restriction to B_{last} is a straight line that moves $P_{\mathfrak{t}}$ closer to (resp. further away from) the central vertical axis of the Pascal triangle. We say that \mathfrak{t} is an inner tableau (resp. an outer tableau) if it is of the form $\mathfrak{t} = \overline{\mathfrak{s}}(I)$ (resp. $\mathfrak{t} = \overline{\mathfrak{s}}(O)$) for some $\overline{\mathfrak{s}} \in \operatorname{Std}(i^{\overline{\lambda}})$. It is easy to see that any tableau \mathfrak{t} in $\operatorname{Std}(i^{\lambda})$ is of the form $\mathfrak{t} = \overline{\mathfrak{s}}(I)$ or $\mathfrak{t} = \overline{\mathfrak{s}}(O)$ for a unique $\overline{\mathfrak{s}} \in \operatorname{Std}(i^{\overline{\lambda}})$.

In 5.3 we have indicated with blue the restriction to B_{last} of the paths corresponding to inner tableaux, and with red the restriction to B_{last} of the paths corresponding to outer tableaux. Note that P_{λ} is always the path of an outer tableau.

Let $\mathbf{i}^{last} \in I_e^R$ be the restriction to B_{last} of the residue sequence for \mathbf{i}^{λ} and let $e(\mathbf{i}^{last})$ be the corresponding idempotent diagram, consisting of R vertical lines with residue sequence \mathbf{i}^{last} . For $x \in \mathbb{B}_{\bar{n}}$ we define the element $\iota(x) := x \wedge e(\mathbf{i}^{last}) \in \mathbb{B}_n$ as the horizontal concatenation of x with $e(\mathbf{i}^{last})$ on the right. We notice that

$$\iota(xy) = xy \wedge e(\mathbf{i}^{last}) = (x \wedge e(\mathbf{i}^{last}))(y \wedge e(\mathbf{i}^{last})) = \iota(x)\iota(y), \tag{5.5}$$

for all $x, y \in \mathbb{B}_{\bar{n}}$. Furthermore,

$$\iota(e(\mathbf{i}^{\bar{\lambda}})) = e(\mathbf{i}^{\bar{\lambda}}) \wedge e(\mathbf{i}^{last}) = e(\mathbf{i}^{\lambda}). \tag{5.6}$$

We shall shortly prove that $m_{\mathfrak{st}}^{\boldsymbol{\mu}} = \iota(m_{\overline{\mathfrak{st}}}^{\overline{\boldsymbol{\mu}}})$. Combining this with (5.5) and (5.6) we conclude that there is an algebra inclusion

$$\iota(\mathbb{B}_{\bar{n}}(\bar{\lambda})) \subset \mathbb{B}_n(\lambda).$$
 (5.7)

We define $U_i^{\lambda} := \iota(U_i^{\bar{\lambda}}) \in \mathbb{B}_n(\lambda)$ and $\mathcal{Y}_j^{\lambda} := \iota(\mathcal{Y}_j^{\bar{\lambda}}) \in \mathbb{B}_n(\lambda)$, for $1 \le i < K$ and $1 \le j \le K$.

It turns out that the outer tableaux are easier to handle than the inner tableaux.

Lemma 5.1. Let λ be regular and suppose that $\mathfrak{s} = \overline{\mathfrak{s}}(O)$ and $\mathfrak{t} = \overline{\mathfrak{t}}(O)$ are outer tableaux in $\operatorname{Std}_{\lambda}(\mu)$. Let $\overline{\mu}$ be the shape of $\overline{\mathfrak{s}}$ and $\overline{\mathfrak{t}}$. Then we have that

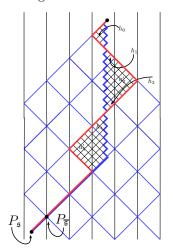
$$m_{\mathfrak{s}\mathfrak{t}}^{\boldsymbol{\mu}} = \iota(m_{\overline{\mathfrak{s}\overline{\mathfrak{t}}}}^{\overline{\boldsymbol{\mu}}}).$$
 (5.8)

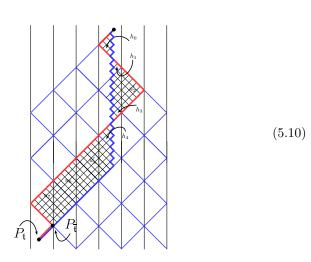
Consequently, $m_{\mathfrak{st}}^{\boldsymbol{\mu}}$ belongs to the subalgebra of $\mathbb{B}_n(\boldsymbol{\lambda})$ generated by $\{U_i^{\boldsymbol{\lambda}} \mid 1 \leq i < K\}$ and $\mathcal{Y}_1^{\boldsymbol{\lambda}}$.

Proof. Using Theorem 4.28 we see that the second statement follows from the first statement 5.8. In order to prove the first statement we note that since \mathfrak{s} and \mathfrak{t} are outer tableaux we have that

$$d(\mathfrak{s}) = d(\overline{\mathfrak{s}}) \text{ and } d(\mathfrak{t}) = d(\overline{\mathfrak{t}}).$$
 (5.9)

Here are examples illustrating 5.9



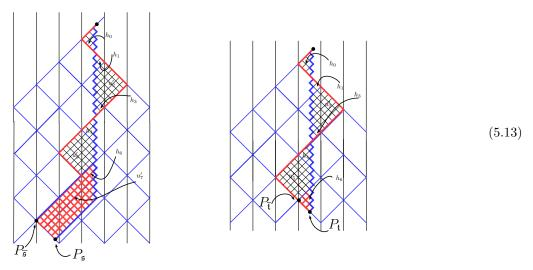


On the other hand we have that $e(i^{\mu}) = \iota(e(i^{\overline{\mu}}))$ and so we obtain

$$\iota(m_{\bar{\mathfrak{s}}\bar{\mathfrak{t}}}^{\overline{\boldsymbol{\mu}}}) = \iota(\psi_{d(\bar{\mathfrak{s}})}^* e(\boldsymbol{i}^{\bar{\boldsymbol{\mu}}}) \psi_{d(\bar{\mathfrak{t}})}) = \iota(\psi_{d(\bar{\mathfrak{s}})}^*) \iota(e(\boldsymbol{i}^{\bar{\boldsymbol{\mu}}})) \iota(\psi_{d(\bar{\mathfrak{t}})}) = \psi_{d(\mathfrak{s})}^* e(\boldsymbol{i}^{\boldsymbol{\mu}}) \psi_{d(\mathfrak{t})} = m_{\mathfrak{s}\mathfrak{t}}^{\boldsymbol{\mu}}. \tag{5.11}$$

Suppose now that $\mathfrak{s} = \overline{\mathfrak{s}}(I) \in \operatorname{Std}_{\lambda}(\mu)$ is an inner tableau. Then $d(\mathfrak{s})$ and $d(\overline{\mathfrak{s}})$ are different but still closely related. Let $a_{\mathfrak{s}}$ be the region of the Pascal triangle bounded by $P_{\mathfrak{s}}$ and P_{μ} and let $a_{\overline{\mathfrak{s}}}$ be the region bounded by $P_{\overline{\mathfrak{s}}}$ and $P_{\overline{\mu}}$, where $\overline{\mu}$ denotes the shape of $\overline{\mathfrak{s}}$. Then $a_{\mathfrak{s}} = a_{\overline{\mathfrak{s}}} \cup s_{\mu}$ where s_{μ} is the region bounded by P_{μ} and $P_{t^{\mu}(I)}$, see 5.13 for two examples in which we have indicated s_{μ} with the color red. Note that s_{μ} only depends on μ and not on \mathfrak{s} , which is the reason for our notation. When applying Algorithm 4.6 there is an independence between the regions $a_{\overline{\mathfrak{s}}}$ and s_{μ} . Indeed, let $A_{\overline{\mathfrak{s}}} \in \mathfrak{S}_n$ be the element obtained by filling in $a_{\overline{\mathfrak{s}}}$ as in the algorithm, and let similarly $S_{\mu} \in \mathfrak{S}_n$ be the element obtained by filling in s_{μ} . Then we have that

$$d(\mathfrak{s}) = S_{\mu} A_{\overline{\mathfrak{s}}}.\tag{5.12}$$



Definition 5.2. Let $\mathfrak{s} = \overline{\mathfrak{s}}(I)$ be an inner tableau. We say that \mathfrak{s} is central if $\overline{\mathfrak{s}}$ is central.

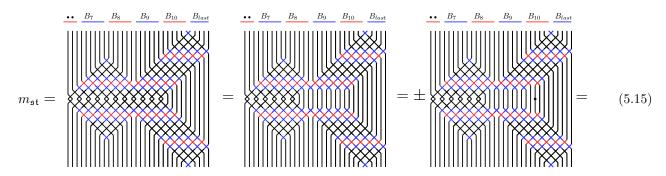
We can now prove the following Lemma.

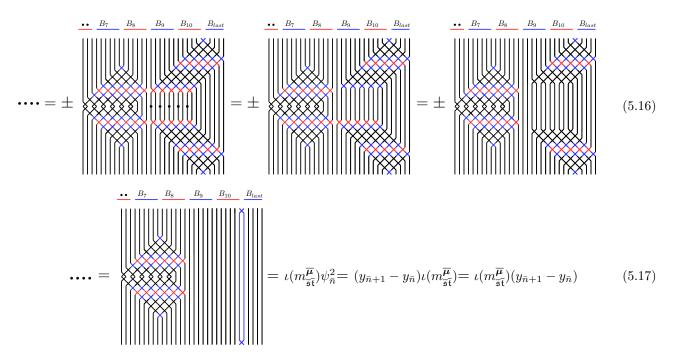
Lemma 5.3. Let $\mathfrak{s} = \overline{\mathfrak{s}}(I)$ and $\mathfrak{t} = \overline{\mathfrak{t}}(I)$ be central inner tableaux in $\operatorname{Std}_{\lambda}(\mu)$. Let $\overline{\mu}$ be the shape of $\overline{\mathfrak{s}}$ and $\overline{\mathfrak{t}}$. Then, we have

$$m_{\mathfrak{s}\mathfrak{t}}^{\boldsymbol{\mu}} = \pm \left\{ \begin{array}{ll} (y_{\bar{n}+1} - y_{\bar{n}})\iota(m_{\overline{\mathfrak{s}\overline{\mathfrak{t}}}}^{\overline{\boldsymbol{\mu}}}) = \iota(m_{\overline{\mathfrak{s}\overline{\mathfrak{t}}}}^{\overline{\boldsymbol{\mu}}})(y_{\bar{n}+1} - y_{\bar{n}}), & \text{if } \boldsymbol{\mu} \notin \mathcal{A}^{0}; \\ y_{\bar{n}+1}\iota(m_{\overline{\mathfrak{s}\overline{\mathfrak{t}}}}^{\overline{\boldsymbol{\mu}}}) = \iota(m_{\overline{\mathfrak{s}\overline{\mathfrak{t}}}}^{\overline{\boldsymbol{\mu}}})y_{\bar{n}+1}, & \text{if } \boldsymbol{\mu} \in \mathcal{A}^{0}. \end{array} \right.$$

$$(5.14)$$

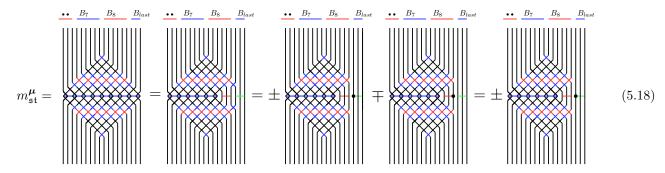
Proof. The proof is a calculation similar to the ones done in Lemma 4.26 and Theorem 4.29. Our general strategy is to first focus on the crosses that come from the region s_{μ} . Let us prove the first formula in 5.14. Thus we assume that we are in the case where μ does not belong to the fundamental alcove. This case is a bit easier since, as we will see below, the crosses associated to the s_{μ} region can be eliminated without altering the other parts of the diagram. We illustrate the computation in the case where \mathfrak{s} is given by the first diagram of 5.13 and where $\mathfrak{t} = \mathfrak{s}$. For these choices we calculate as follows, using the defining relations in \mathbb{B}_n together with 4.78.





as claimed. The general case is done the same way.

Let us now prove the second formula in 5.14, corresponding to the case where μ belongs to the fundamental alcove. In this case s_{μ} is as small as possible, as for example in the second diagram of 5.13. The proof is essentially the same as the proof of the first formula with the only difference being the vanishing of the factor $y_{\bar{n}}$ which is due to Lemma 4.22. Let us do the calculation in the case where \mathfrak{s} is given by the second diagram of 5.13, and $\mathfrak{t} = \mathfrak{s}$. We have then



where the blue horizontal, red and green lines have the same meaning as in 4.65. The fact that the fourth diagram of 5.18 vanishes is shown using Lemma 4.22, arguing the same way as two paragraphs above 4.67, in the proof of Theorem 4.24. This proves the Lemma.

Suppose that i in any element of B_{last} . Then we extend the definition in 4.72 by setting

$$\mathcal{Y}_{K+1}^{\lambda} := y_i e(i^{\lambda}) \in \mathbb{B}_n(\lambda). \tag{5.19}$$

We get from Lemma 4.21 that $\mathcal{Y}_{K+1}^{\lambda}$ is independent of the choice of i.

Corollary 5.4. Let $G_1(\lambda)$ be as in Theorem 4.28. Then the set

$$G_2(\lambda) := G_1(\lambda) \cup \{\mathcal{Y}_{K+1}^{\lambda}\}$$

$$(5.20)$$

generates $\mathbb{B}_n(\lambda)$.

45

Proof. Let $\mathbb{B}_n(\lambda)'$ be the subalgebra of $\mathbb{B}_n(\lambda)$ generated by $G_2(\lambda)$. Let $\mathfrak{s}, \mathfrak{t} \in \operatorname{Std}_{\lambda}(\mu)$. We need to show that $m_{\mathfrak{s}\mathfrak{t}}^{\mu} \in \mathbb{B}_n(\lambda)'$. If $\mathfrak{s}, \mathfrak{t}$ are outer tableaux then the result follows by a combination of Theorem 4.28 and Lemma 5.1. Suppose now that \mathfrak{s} and \mathfrak{t} are inner tableaux. If both tableaux are central then the result follows by combining Theorem 4.28 and Lemma 5.3. Otherwise, the same argument given in the proof of Lemma 4.18 allows us to conclude that there exist central standard tableaux $\mathfrak{s}_1, \mathfrak{t}_1 \in \operatorname{Std}_{\lambda}(\mu)$ and monomials $M_{\mathfrak{s}}$ and $M_{\mathfrak{t}}$ in the generators $\{U_1^{\lambda}, \ldots, U_{K-1}^{\lambda}\}$ such that

$$m_{\mathfrak{s}\mathfrak{t}}^{\boldsymbol{\mu}} = M_{\mathfrak{s}} m_{\mathfrak{s}\mathfrak{t}\mathfrak{t}}^{\boldsymbol{\mu}} M_{\mathfrak{t}}, \tag{5.21}$$

and the result follows in this case as well.

Corollary 5.5. $\mathcal{Y}_{K+1}^{\lambda}$ is a central element of $\mathbb{B}_n(\lambda)$.

Proof. This follows from Corollary 5.4 once we notice that $\mathcal{Y}_{K+1}^{\lambda}$ commutes with all the elements of $G_1(\lambda)$.

Lemma 5.6. We have that $(\mathcal{Y}_{K+1}^{\lambda})^2 = 0$.

Proof. For i = 1, 2, ..., K + 1 we introduce the following elements of $\mathbb{B}_n(\lambda)$

$$\mathcal{L}_i^{\lambda} := \mathcal{Y}_i^{\lambda} - \mathcal{Y}_{i-1}^{\lambda} \tag{5.22}$$

with the convention that $\mathcal{Y}_0^{\lambda} := 0$. Then in Theorem 6.9 of [8] it was shown that these elements \mathcal{L}_i^{λ} satisfy the JM-relations of Lemma 2.9. On the other hand we have that

$$\mathcal{Y}_{K+1}^{\lambda} = \mathcal{L}_{K+1}^{\lambda} + \mathcal{L}_{K}^{\lambda} + \dots + \mathcal{L}_{1}^{\lambda}$$

$$(5.23)$$

and so the calculation done in (3.64) shows that $(\mathcal{Y}_{K+1}^{\lambda})^2 = 0$, as claimed. The Lemma is proved.

We can now establish the connection between the extended nil-blob algebra and $\mathbb{B}_n(\lambda)$.

Theorem 5.7. Suppose that λ is regular. Then the assignment $\mathbb{U}_0 \mapsto \mathcal{Y}_1^{\lambda}$, $\mathbb{J}_K \mapsto \mathcal{Y}_{K+1}^{\lambda}$ and $\mathbb{U}_i \mapsto (-1)^e U_i^{\lambda}$ for all $1 \leq i < K$, induces an \mathbb{F} -algebra isomorphism between $\widetilde{\mathbb{NB}}_K$ and $\mathbb{B}_n(\lambda)$.

Proof. Combining Theorem 4.29, Corollary 5.5 and Lemma 5.6 we get that the assignment of the Theorem defines an algebra homomorphism, which is surjective in view of Corollary 5.4. The two algebras have the same dimension $2\binom{2K}{K}$, and hence the Theorem is proved.

Theorem 5.8. Let λ be a regular bipartition. Suppose that λ is located in the alcove A_w . Then, $\tilde{A}_w \cong \mathbb{B}_n(\lambda)$ as \mathbb{F} -algebras.

Proof. This is an immediate consequence of Corollary 3.9 and Theorem 5.7.

References

- S. Al Harbat, C. González, D. Plaza, Type Č Temperley-Lieb algebra quotients and Catalan combinatorics, arXiv:1904.08351v1.
- [2] C. Bowman, A. Cox, A. Hazi, Path isomorphisms between quiver Hecke and diagrammatic Bott-Samelson endomorphism algebras, arXiv:2005.02825.
- [3] C. Bowman, A. Cox, L. Speyer, A Family of Graded Decomposition Numbers for Diagrammatic Cherednik Algebras, IMRN 2017(9) (2017), 2686-2734.
- [4] J. Brundan, A. Kleshchev, Blocks of cyclotomic Hecke algebras and Khovanov-Lauda algebras, Invent. Math. 178 (2009), 451-484.
- [5] A. Cox, J. Graham, P. Martin (2003), The blob algebra in positive characteristic, Journal of Algebra, 266(2), 584-635.
- [6] B. Elias, I. Losev, Modular representation theory in type A via Soergel bimodules, arXiv:1701.00560.
- [7] B. Elias, G. Williamson, Soergel calculus, Representation Theory 20 (2016), 295-374.
- [8] J. Espinoza, D. Plaza, Blob algebra and two-color Soergel calculus, Journal of Pure and Applied Algebra 223(11), (2019), 4708-4745.
- [9] J. J. Graham, G. I. Lehrer, Cellular algebras, Inventiones Mathematicae 123 (1996), 1-34.
- [10] J. J. Graham, G. I. Lehrer, Cellular algebras and diagram algebras in representation theory. In Representation theory of algebraic groups and quantum groups, Mathematical Society of Japan, 40 (2004), 141-173.

- [11] A. Hazi, P. Martin, A. Parker, Indecomposable tilting modules for the blob algebra, arXiv:1809.10612.
- [12] J. Hu, A. Mathas, Graded cellular bases for the cyclotomic Khovanov-Lauda-Rouquier algebras of type A, Adv. Math., 225 (2010), 598-642.
- [13] J. E. Humphreys, *Reflection groups and Coxeter groups*, volume **29** of Cambridge Studies in Advanced Mathematics. Cambridge University Press, Cambridge, 1990.
- [14] M. Khovanov, A. Lauda, A diagrammatic approach to categorification of quantum groups I, Represent. Theory 13 (2009), 309-347.
- [15] N. Libedinsky, Gentle introduction to Soergel bimodules I: The basics, Sao Paulo Journal of Mathematical Sciences, 13(2) (2019), 499-538.
- [16] N. Libedinsky, D. Plaza, Blob algebra approach to modular representation theory, Proc. of the London Math. Soc. (121)(3), (2020), 656-701.
- [17] D. Lobos, S. Ryom-Hansen, Graded cellular basis and Jucys-Murphy elements for generalized blob algebras, Journal of Pure and Applied Algebra, 224(7), (2020), 106277, 1-40.
- [18] P. P. Martin, H. Saleur, The blob algebra and the periodic Temperley-Lieb algebra, Lett. Math. Phys. 30 (1994), 189-206.
- [19] P. P. Martin, D. Woodcock, Generalized blob algebras and alcove geometry, LMS Journal of Computation and Mathematics 6, (2003), 249-296.
- [20] A. Mathas, Seminormal forms and Gram determinants for cellular algebras, J. Reine Angew. Math., 619 (2008), 141-173. With an appendix by M. Soriano.
- [21] D. Plaza, S. Ryom-Hansen, Graded cellular bases for Temperley-Lieb algebras of type A and B, Journal of Algebraic Combinatorics, 40(1) (2014), 137-177.
- [22] S. Riche, G. Williamson, Tilting Modules and The p-Canonical Basis, Astérisque 397 (2018), 1-184.
- [23] S. Ryom-Hansen, Jucys-Murphy elements for Soergel bimodules, Journal of Algebra, 551 (2020), 154-190.

DIEGO.LOBOS@PUCV.CL, UNIVERSIDAD DE TALCA/PONTIFICIA UNIVERSIDAD CATÓLICA DE VALPARAISO, CHILE. DPLAZA@INST-MAT.UTALCA.CL, UNIVERSIDAD DE TALCA, CHILE. STEEN@INST-MAT.UTALCA.CL, UNIVERSIDAD DE TALCA, CHILE.