Coulomb Engineering of two-dimensional Mott materials

Erik G. C. P. van Loon,^{1,2,3} Malte Schüler,^{1,2} Daniel Springer,^{4,5}

Giorgio Sangiovanni,⁶ Jan M. Tomczak,⁴ and Tim O. Wehling^{7,8}

¹Institut für Theoretische Physik, Universität Bremen, Otto-Hahn-Allee 1, 28359 Bremen, Germany

²Bremen Center for Computational Materials Science,

Universität Bremen, Am Fallturm 1a, 28359 Bremen, Germany

³Mathematical Physics Division, Department of Physics, Lund University, Lund, Sweden

⁴Institute of Solid State Physics, TU Wien, A-1040 Vienna, Austria

⁵Institute of Advanced Research in Artificial Intelligence, IARAI, A-1030 Vienna, Austria

⁶Institut für Theoretische Physik und Astrophysik and Würzburg-Dresden Cluster of Excellence ct.qmat,

Universität Würzburg, 97074 Würzburg, Germany

⁷I. Institute of Theoretical Physics, University of Hamburg, D-22607 Hamburg, Germany

⁸ The Hamburg Centre for Ultrafast Imaging, D-22761 Hamburg, Germany

Two-dimensional materials can be strongly influenced by their surroundings. A dielectric environment screens and reduces the Coulomb interaction between electrons in the two-dimensional material. Since in Mott materials the Coulomb interaction is responsible for the insulating state, manipulating the dielectric screening provides direct control over Mottness. Our many-body calculations reveal the spectroscopic fingerprints of such Coulomb engineering: we demonstrate eV-scale changes to the position of the Hubbard bands and show a Coulomb engineered insulator-to-metal transition. Based on our proof-of-principle calculations, we discuss the (feasible) conditions under which our scenario of Coulomb engineering of Mott materials can be realized experimentally.

INTRODUCTION

Atomically thin two-dimensional (2d) materials can be influenced by their environment. This idea is utilized in the Coulomb engineering of semiconductors $^{1-4}$, where the dielectric properties of the environment are used to manipulate the optical and electronic properties such as the carrier mobility^{1,5}, the band $gap^{2,3,6}$, quantum hall phenomena⁷ and excitons^{3,8-14}. This tunability is driven by changes in the screening of the Coulomb interaction. Coulomb engineering is non-invasive in the sense that the semiconducting layer is not changed, only its environment. As an application, inhomogeneous dielectric environments can be used to produce semiconductor heterojunctions in homogeneous materials 2,15 . In traditional semiconducting 2d materials, the screening causes rigid band shifts¹⁶ and the induced change in the band gap is much smaller than the band gap itself^{3,6} (usually 10%–30% of the gap). In moiré correlated electron systems such as twisted bilaver graphene $^{17-19}$, environmental screening turned out to modify superconducting critical temperatures as well as transport gaps. In metallic systems, on the other hand, intrinsic screening can be so large that environmental screening becomes ineffective 20 . Clearly, a detailed analysis of both internal and external screening is required to determine the feasibility of Coulomb engineering for specific applications.

Here, we simulate the Coulomb engineering of Mott insulators and elucidate its spectroscopic fingerprints, which are experimentally accessible via angular resolved photo-emission spectroscopy (ARPES) and scanneling tunneling spectroscopy (STS) experiments. Since correlations induced by the Coulomb interaction open the gap in the electronic excitation spectrum in Mott insulators²¹, environmental screening of the Coulomb interac-

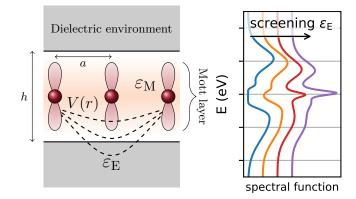


FIG. 1: Coulomb engineering. a, A dielectric environment screens the Coulomb interaction V(r) in a monolayer Mott material. b, Environmental screening reduces the gap and can make the Mott material metallic.

tion in this case holds the potential of not only influencing the band gap to a much larger extent than in semiconductors, but even of closing the gap completely.

RESULTS

A. Modelling Coulomb Engineering

Mott insulators are materials that should be metallic according to band theory, but where the electronelectron Coulomb interaction is sufficiently strong to localize the electrons and make the material insulating²¹. The ratio of the interaction strength and bandwidth determines whether the potential or the kinetic energy dom-

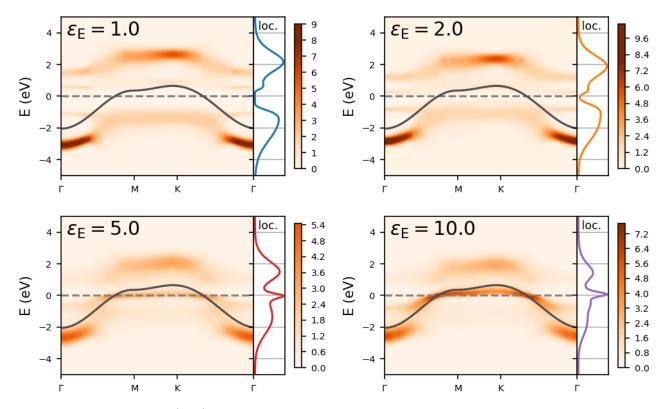


FIG. 2: Spectral function A(k, E) of the monolayer depending on the environmental dielectric constant $\varepsilon_{\mathbf{E}}$. The Fermi level is at E = 0 (dashed line). The black curve is the non-interacting dispersion. To the right of every momentum-resolved spectral function, the corresponding local part is shown.

inates, making the system either insulating or conducting. Coulomb engineering works by changing the interaction strength via the dielectric *environment*, pushing the system towards the conducting phase.

This change from conductor to insulator also dramatically changes the *intrinsic* dielectric properties of the material itself. In a good conductor, the internal screening is very efficient and because of this the dielectric environment is less important. In the Mott insulator, on the other hand, the electrons are not mobile, and internal screening is inefficient. The quantum many-body physics of correlated electrons is the root cause of the reduced internal screening in Mott systems. In twodimensional systems, such as Mott-insulating ultrathin films, the out-of-plane environment offers an additional pathway to manipulate the screening: This environmental part of Coulomb engineering can be understood on the level of classical electrostatics. Considering a monolayer system, some of the field lines connecting charges in the monolayer leave the material and traverse the surrounding dielectric environment. Thereby, the Coulomb interaction is screened in a peculiar non-local manner: the Coulomb interaction (in the momentum representation) of a monolayer of height h encapsulated in a uniform

dielectric environment is given^{22,23} by

$$V(q) = \frac{2\pi e^2}{q} \times \frac{1}{\varepsilon_{\rm M}} \frac{1 + x \exp(-qh)}{1 - x \exp(-qh)}.$$
 (1)

Here e is the electron charge, q is the absolute value of the momentum transfer, $\varepsilon_{\rm M}$ and $\varepsilon_{\rm E}$ are the dielectric constants of the material and the environment respectively and $x = (1 - \varepsilon_{\rm E}/\varepsilon_{\rm M})/(1 + \varepsilon_{\rm E}/\varepsilon_{\rm M})$. Since $2\pi e^2/\varepsilon q$ is the usual Coulomb interaction in a two-dimensional material²⁴, the second part of the formula essentially describes the modification of the dielectric function due to the embedding of the monolayer into the dielectric environment. V is the effective interaction between the low-energy electrons in the monolayer, so the dielectric constant $\varepsilon_{\rm M}$ describes all screening in the monolayer except for the screening by the low-energy electrons themselves²⁵.

If the monolayer is surrounded by two different materials, a top layer with x_t and a bottom layer with x_b , where $x_i = (1 - \varepsilon_i/\varepsilon_M)/(1 + \varepsilon_i/\varepsilon_M)$ as before, then the effective Coulomb interaction is

$$V(q) = \frac{2\pi e^2}{q} \times \frac{1}{\varepsilon_{\rm M}} \frac{1 + (x_t + x_b)e^{-qh} + x_t x_b e^{-2qh}}{1 - x_t x_b e^{-2qh}}.$$
 (2)

An important example is a monolayer with vacuum $(\epsilon_{\text{vacuum}} = 1)$ on one side. Both one-sided³ and two-sided¹⁶ set-ups have been used in experiments and the

dielectric model used here accurately describes the experimentally observed Coulomb engineering of conventional semiconductors¹⁶.

For demonstrating the possibility and spectroscopic fingerprints of Coulomb engineering in correlated ultrathin films, we choose specific minimal model parameters which are inspired by transition metal dichalcogenides²⁶. We use a triangular lattice with a lattice constant of $a \approx 3.37$ Å a monolayer of height h = a and a background dielectric constant $\varepsilon_{\rm M} = 5$ for the monolayer. Except for Fig. 5, all results correspond to two-sided screening, equation (1).

In addition to the Coulomb interaction, the kinetic energy is the second ingredient required to describe the Mott insulator. The simplest model involves a single half-filled band of electrons with hopping between neighboring sites. Combining the potential and kinetic energy results in the extended Hubbard model with Hamiltonian

$$\hat{H} = -t \sum_{\langle ij \rangle, \sigma} c^{\dagger}_{i\sigma} c_{j\sigma} + \frac{1}{2} \sum_{ij} V(r_i - r_j) n_i n_j.$$
(3)

Here $c_{i\sigma}^{\dagger}, c_{i\sigma}$ are the creation and annihilation operators for an electron with spin $\sigma \in \{\uparrow,\downarrow\}$ on site *i* and $n_i = \sum_{\sigma} c_{i\sigma}^{\dagger} c_{i\sigma}$ is the electron density on site *i*. The Coulomb interaction V(r) is the Fourier transform of equation (1) and *t* is the hopping amplitude between neighboring sites $\langle ij \rangle$. We use t = 0.3 eV, again inspired by transition metal dichalcogenides.

Mott materials, featuring strong correlations, require an advanced many-body treatment^{27,28}. Here, to understand the Coulomb engineering, we need a consistent treatment of the internal screening in the monolayer, across the insulator-metal transition where the dielectric properties change dramatically. To this end, we use stateof-the-art diagrammatic extensions of dynamical meanfield theory²⁹, described below. The results in the main text have been obtained with the Dual Boson method^{30,31} and were cross-checked with GW+DMFT^{29,32,33} calculations for a related model in the Appendix.

B. Spectral fingerprints of screening

Figure 2 shows how the spectral function evolves from $\varepsilon_{\rm E} = 1$ (the freestanding monolayer) to $\varepsilon_{\rm E} = 10$ (encapsulation in bulk Si would correspond to $\varepsilon_{\rm E} = 12$). The colored curve on the right of each graph shows the local density of states, which is the integral of the spectral function over the Brillouin Zone. The screening by the environment leads to substantial changes in the spectral function. Most dramatically, the system changes from an insulator to a metal. A comparison of $\varepsilon_{\rm E} = 2.0$ and $\varepsilon_{\rm E} = 5.0$ shows that the gap at the Fermi level disappears and a quasiparticle band emerges at the Fermi level. This is clearly visible both in the spectral function and the local density of states. Experimentally, the latter can be investigated using scanneling tunneling spectroscopy

(STS). Below the Fermi level, the momentum-resolved spectral function can be investigated with angular resolved photo-emission spectroscopy (ARPES).

Spectral fingerprints of the Coulomb engineering are visible even without crossing the insulator-metal transition: a comparison of $\varepsilon_{\rm E} = 1$ and $\varepsilon_{\rm E} = 2$ shows that the size of the gap within the insulating phase is reduced by the screening. On the metallic side of the transition, the Hubbard side bands are still visible in the spectra and we can trace how their energy changes due to Coulomb engineering. To get a better view, Figure 3(a) shows the Energy Distribution Curves (EDCs, the cross-sections of the spectral function A(k, E) at fixed momentum) at k = M. Both the lower and upper Hubbard band move towards the Fermi level as $\varepsilon_{\rm E}$ increases, and for $\varepsilon_{\rm E} \geq 5$ a quasiparticle peak close to the Fermi level is visible. In addition to the changing position of the peaks, the Figure also clearly shows the spectral weight transfer to the quasiparticle peak at the expense of the Hubbard bands.

The Coulomb engineering of Mott insulators leads to eV-sized changes in peak positions, as shown in Figure 3(b,c). There, the peak position of the upper and lower Hubbard bands is shown. This energy has been extracted from the EDCs at $k = \Gamma$ and k = K, corresponding to the bottom and top of the band. The environmental screening changes the position of the Hubbard bands by as much as 0.8 eV. The largest changes occur for small $\varepsilon_{\rm E}$.

Inside the metallic phase at large $\varepsilon_{\rm E}$, the effects of environmental screening are also visible in the quasiparticle band, close to the Fermi energy. The spectral weight in this band increases, as was visible in the local spectral function. In addition, the effective electron mass (see "Methods") is reduced from $m^*/m = 3.6$ at $\varepsilon_{\rm E} = 5$ to $m^*/m = 2.0$ at $\varepsilon_{\rm E} = 20$.

C. Role of temperature

The spectral functions of Fig. 2 correspond to an electronic temperature of T = 0.1 eV (1160 K). This temperature is obviously rather high for experiments, however we should stress that we are only simulating the electronic problem, where the energy scale is set by the bandwidth 9t = 2.7 eV. The electronic temperature is small compared to this bandwidth. On the other hand, the typical energy scale for magnetic phenomena is much lower. Our calculations become substantially more difficult and expensive for lower temperatures, limiting the range where we can perform meaningful calculations. For $\varepsilon_{\rm E} = 20$, the screening is already quite effective, making the system less correlated, and this reduces the computational cost and allows us to reach lower temperatures. The spectra at reduced temperatures of T = 0.05 eV(580 K) and T = 0.025 eV (290 K, room temperature) are shown in Figure 4. The overall shape of the spectral function does not change substantially in this temperature range, the main difference is that spectral features

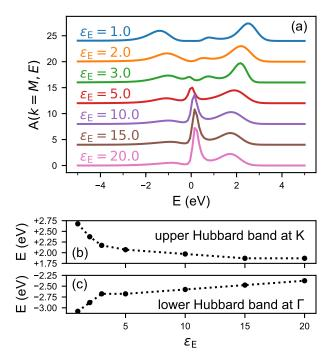


FIG. 3: Spectral fingerprints of environmental screening. a, Energy distribution curve at the M point, i.e., a cross-section of the spectral function at constant momentum. The curves are shifted to increase visibility. **b**, **c**, Energy where the upper/lower Hubbard band has maximal spectral weight, for $k = \Gamma$ and k = K, as a function of the environmental dielectric constant $\varepsilon_{\rm E}$. The electronic temperature is T = 0.1 eV.

become sharper at low temperature. The bandwidth sets the scale for the temperatures, for a system like magicangle twisted bilayer graphene, where the bandwidth is two orders of magnitude smaller, our calculations would correspond to meV temperatures (10 K) and all gaps and changes in gaps are also on the meV-scale.

D. Substrate

So far, we have considered the set-up of Fig. 1, a monolayer surrounded on both sides by a dielectric environment. Another experimentally relevant scenario is a Mott monolayer on a dielectric substrate with vacuum on the other side. In that case, the screened Coulomb interaction is given by equation (2). Figure 5 shows the resulting density of states (filled curves) in comparison with two-sided screening (lines). The starting point $\varepsilon_{\rm E} = 1$ is the same, it corresponds to vacuum on both sides. As $\varepsilon_{\rm E}$ increases, the one-sided screening is less efficient and the resulting spectra retain more Mottish features (smaller quasiparticle peak, Hubbard bands). Still, the overall physics remains the same and Coulomb engineering across the insulator-metal transition is possible. This shows that experiments can use substrate screening in-

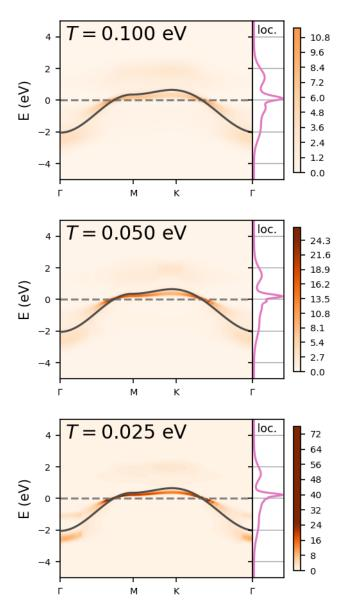


FIG. 4: Spectral function A(k, E) of the monolayer depending on the temperature. Here, $\varepsilon_{\rm E} = 20$ and the Fermi level is at E = 0 (dashed line). The black curve is the non-interacting dispersion. On the right of every momentum-resolved spectral function, the corresponding local part is shown.

stead of both sided screening when it is more convenient.

E. Not just about U

Internal screening in (quasi-)two-dimensional materials is frequently incomplete, leading to substantial intersite Coulomb interactions^{34,35}, as shown in table I for the present model. Environmental screening changes the relative magnitudes of the on-site and intersite Coulomb

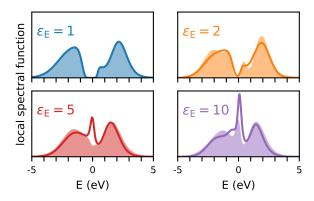


FIG. 5: **Two-sided versus one-sided screening.** The local spectral function for a system surrounded by dielectric constant $\varepsilon_{\rm E}$ on both sides (lines) or on one side (filled curves). In the latter case, screening is less

efficient, resulting in more spectral weight in the Hubbard bands and less in the quasi-particle peak.

$\varepsilon_{\rm E}$	V_0 (eV)	$V_1 (eV)$	V_2 (eV)	V_3 (eV)	1 2
1	4.19	1.88	1.20	1.07	V2
2	3.51	1.32	0.76	0.67	
5	2.77	0.76	0.36	0.31	$\langle \rangle$
10	2.38	0.49	0.19	0.16	

TABLE I: Screening the Coulomb interaction. Shown are the on-site, first, second and third neighbour interactions as a function of the dielectric environment. Screening is more effective at larger distances. Note

that these four interaction parameters are given here only to illustrate, our model includes interactions on all length scales.

matrix elements. The influence of intersite interactions on the electronic properties is determined by the spatial extent of charge excitations³⁶: only short-ranged (onsite and nearest-neighbour) interactions are relevant sufficiently deep in the insulating phase, whereas larger interaction lengths are important for the delocalized electrons in a metal. The crux here is that Coulomb engineering pushes the system across the boundary between the two distinct screening regimes, insulator and metal. Thus, screening in both phases has to be captured appropriately and consistently in a single theoretical description, necessitating advanced theoretical techniques such as the diagrammatic extensions of DMFT used here.

DISCUSSION

After this computational demonstration of Coulomb engineering and its spectral fingerprints, we analyse qualitatively how the relevant parameters and scales enter, to guide experimental realizations. The effective height hof the monolayer determines the length and momentum scale where the environment becomes important. For the limit of large $qh \gg 1$, Equation (1) reduces to a twodimensional Coulomb interaction with dielectric constant $\varepsilon_{\rm M}$. In other words, on short length scales the interaction is exclusively determined by the monolayer. The relevant dimensionless parameter is h/a, the ratio between the height of the monolayer and the in-plane lattice constant. For the Coulomb engineering to be efficient, h/ashould not be large. This is confirmed by GW+DMFT calculations, as described in the "Methods" section.

The control parameter in our study is $\varepsilon_{\rm E}$, the dielectric constant of the environment. This means that the environment should not influence the monolayer in other ways such as hybridization or (pseudo)doping³⁷, or the bandwidth widening that occurs in, e.g., strontium iridate superlattices³⁸.

The internal dielectric constant $\varepsilon_{\rm M}$ of the monolayer sets the scale for $\varepsilon_{\rm E}$, as the expression for x shows. Typical values of $\varepsilon_{\rm E}$ range from 1 for vacuum, via 3.9 for SiO₂³⁹ to 12 for Si⁴⁰. If $\varepsilon_{\rm M}$ is large, i.e., if screening inside the monolayer is already very effective, then much larger changes in the dielectric environment are needed to change V(q). For the possibility to turn an insulator into a metal, the monolayer material itself should be an insulator and not too far way from the metallic state. If the goal is only to change the size of the Mott gap then the original material can be deeper inside the Mott phase.

The Hubbard interaction U between electrons on the same site can serve as a useful indicator for the screening possibilities, when we compare a freestanding monolayer ($\varepsilon_{\rm E} = 1$) and the corresponding bulk material ($\varepsilon_{\rm E} = \varepsilon_{\rm M}$). For the (supposed) Mott insulator CrI₃, the Hubbard interaction is reduced from U = 2.9 eV for the monolayer to U = 2.0 eV for the bulk⁴¹. For the strongly correlated metal SrVO₃ there is a reduction from U = 3.7-3.95 eV in the monolayer to U = 3.3 eV in the bulk⁴². These substantial reductions of the Coulomb interaction are achieved by replacing vacuum with other Mott layers, meaning that a more effective dielectric environment will reduce the Coulomb interaction even more.

Meanwhile, the interlayer spacing and in-plane lattice constants in CrI_3 are both approximately 7 Å so that $h/a \approx 1^{43}$. Layered cuprate materials, another material family known for strong correlation physics, is worse in this respect, with typical values⁴⁴ of $a \approx 4$ Å and $h \approx 12$ Å, so h/a = 4. While it is possible to exfoliate cuprate single layers⁴⁵, their thickness compared to the lattice constant renders Coulomb engineering more challenging. For transition metal dichalcogenides, h/a < 2 can be achieved²⁶, which is better than the cuprates but not as good as CrI_3 .

It is even possible to reach h < a when a is the size of an emergent superlattice which can be much larger than the interatomic distance of the underlying lattice. One example is twisted bilayer graphene^{46–48} with a moiré superlattice hundreds of times larger than the graphene unit cell so that h/a can become genuinely small. We should note that $\varepsilon_{\rm M}$ is quite large in twisted bilayer graphene⁴⁹ and that the insulating state is not of the idealized Mott-Hubbard type but likely involves spontaneous symmetry breaking in the valley and spin degrees of freedom^{50–53}. Correspondingly, the interpretation of first possible experimental reports^{17–19} of Coulomb engineering related effects in twisted bilayer graphene is intricate^{49,54}.

A clearer situation appears for certain charge density wave phases in 2d materials: 1T-TaS_2^{55-57} , NbSe₂ and TaSe₂ have so-called commensurate charge density waves with a star-of-David lattice reconstruction, the emergent scale is $\sqrt{13}$ times the original lattice constant. The starof-David reconstructed TaSe₂ monolayer has a Mott gap of approximately 0.1 eV⁵⁸, and lends itself as a natural candidate for the exploration of Coulomb engineering of Mott materials.

A final important point for experimental realizations is the specific shape and extent of the correlated orbitals. This is of relevance for the interaction V(r) when r is small. Our modelling assumes that the charge density of the electronic orbitals is homogeneous on the scale a of the unit cell. A Wannier function with radius $r_{\rm WF} < a$ will have an increased local interaction, whereas the interaction between electrons in different unit cells is less affected by the Wannier radius. As an example, an Ohno fit⁵⁹, $V(r) = V_0/\sqrt{1+r^2/r_{\rm WF}^2}$, to the on-site and nearest-neighbor interactions in cuprates³⁵ gives $a/r_{\rm WF} \approx 4.5$, whereas the same Ohno model in graphene³⁶ gives $a/r_{\rm WF} \approx 1.5$. Since the dielectric screening is more efficient on longer length scales, Coulomb engineering is more favourable for materials with a larger Wannier radius.

I. CONCLUSION

We have demonstrated that the dielectric environment can be used to control Mott insulating layered materials and that Coulomb engineering across the insulator-metal transition is possible. Our calculations show the spectroscopic fingerprints of Coulomb engineering, namely eV-scale movement of the Hubbard bands and the appearance of a quasiparticle band as the system turns metallic. Based on our modelling, we can identify necessary conditions for Coulomb engineering. To be effective, the dielectric environment should be close to the monolayer, while also avoiding other monolayer-environment couplings like pseudodoping and hybridization. Furthermore, the monolayer itself should not screen too strongly. A good indicator is if the Hubbard parameter U is much larger for the monolayer than for the corresponding bulk material. Our results open a perspective for the fabrication of heterostructures by the application of dielectric covering on parts of a Mott monolayer. In this way, the environment can create local phase transitions in correlated materials: metallic paths in an otherwise insulating layer or the control of unconventional superconducting

phases via the reduction of the effective interaction. The sharpness of these dielectrically controlled heterostructures is controlled by the electronic Green's function², so in Mott insulators where the electrons are localized, heterostructures can be atomically sharp.

METHODS

Dual Boson

The system is studied in the grand canonical ensemble with density fixed to half-filling. For our computations, we use the Dual Boson method³⁰ with the implementation described in Ref. 31. It consists of a self-consistency cycle to determine the optimal Anderson Impurity Model (AIM). In this cycle, we include vertex corrections to the susceptibility in the ladder approach to ensure that the susceptibility satisfies charge conservation at small momenta. This is important when dealing with long-ranged V(q). When self-consistency has been reached, we calculate the spatial self-energy $\tilde{\Sigma}(k,\nu)$ in the last iteration using the second-order diagram of Figure 2b from 31, which together with the AIM self-energy is used to determine the Green's function G and finally the spectral function A(k, E). The diagrammatic calculations are done on a 64×64 periodic lattice, sufficient to rule out electronic finite-size effects, especially since the electrons are rather localized in the regime studied here. We study the nonmagnetic insulator-metal transition, we do not allow for magnetic order in our calculations. The Anderson Impurity Model is solved using the ALPS/w2dynamics (for GW+DMFT, see below) CT-HYB solvers^{60–63}. All our calculations are done in Matsubara space, the analytical continuation to real energies is done to determine A(k, E). For this, we use OmegaMaxEnt⁶⁴. To verify the reliability, we have also performed stochastic continuation using Spektra $(https://spektra.app)^{65,66}$ for a representative subset of our calculations.

Effective mass

In the metallic phase, the effective electronic mass is a useful indicator of the strength of correlations. The effective mass renormalization consists of two parts^{67,68}, a dynamical contribution $\left(1 - \frac{\partial \operatorname{Re} \Sigma(\mathbf{k},\omega)}{\partial \omega}\right)^{-1}$ and a static contribution. The dynamical contribution decreases as the Coulomb interaction is reduced by screening, but the spatial contribution actually increases due to Fock-like band widening. The latter effect turns out to be smaller, leading to an overall decrease of the effective mass upon increased screening. The values of the effective mass given in the Results section were determined on the Γ -M high symmetry line, at the Fermi surface crossing. In our calculations, the effective mass depends only weakly on momentum.

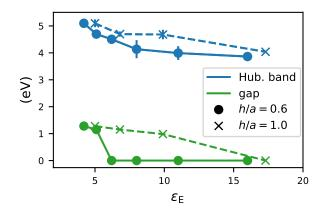


FIG. 6: Influence of h/a. In blue, the energy where the Hubbard band in the square lattice model has

maximal spectral weight as a function of the environmental dielectric constant $\varepsilon_{\rm E}$. This maximum is determined for $k = \Gamma$ and k = M, the symbols show the average and the error bars the difference. In green, the magnitude of the gap.

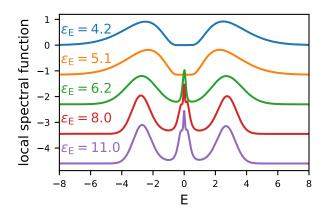


FIG. 7: Local spectral function of the Hubbard model on the square lattice. GW+DMFT results are shown as a function of the environmental screening, with h/a=0.6 constant.

GW + DMFT

To illustrate that our findings are representative of Mott monolayers in general, we have also performed $GW+DMFT^{32}$ calculations for a square lattice system, based on the implementation of Ref.^{33,68}. The non-local contributions of the self-energy, calculated in a single-shot GW calculation, are added to the local DMFT self-energy⁶³.

The GW+DMFT treatment of the interaction in this model was restricted to local (U) and nearest-neighbor (V_{nn}) terms. To make a comparison with the dielectric model of equation (1), we map the $(\varepsilon_{\rm E}, \varepsilon_{\rm M}, h/a)$ model onto the two-parameter effective interaction $\hat{V}(\mathbf{q}) = U +$ $2V_{nn}[\cos(q_x) + \cos(q_y)]$ via two constraints:

$$\int_{\mathrm{BZ}} V(\mathbf{q}) d\mathbf{q} = \int_{\mathrm{BZ}} \hat{V}(\mathbf{q}) d\mathbf{q},\tag{4}$$

$$V(\pi,\pi) = \hat{V}(\pi,\pi).$$
(5)

The first constraint ensures that the overall magnitude of the interaction is the same in the effective model, which is important for the Mott physics, the second constraint that the potential energy cost of checkerboard charge-density waves is equal for both interactions. The latter is important to ensure that the effective model is not biased towards the CDW phase of the square lattice extended Hubbard model⁶⁹. For the material parameters, we used a = 2.27 Å, $\varepsilon_{\rm M} = 2.9$ and both h/a = 0.6 and h/a = 1. The hopping was set to t = 0.5 eV, the temperature to T = 0.025 eV (290 K, room temperature).

The numerical advantage of the GW+DMFT approach compared to the Dual Boson method is that it does not involve so-called vertex corrections, which makes it substantially cheaper and allows us to explore larger parts of phase space even at low temperatures. Here, we use it to study the effect of h/a. At the same time, the neglect of vertex corrections is an approximation, which is potentially problematic for collective excitations on longer length scales. This is why we cut off the interaction after the nearest-neighbors in this model. The square lattice at half-filling has particle-hole symmetry, for the present investigation this, for example, means that the lower and upper Hubbard band should appear at the same (absolute) energy, which is used to estimate the error bars in figure 6, coming from uncertainty in the analytical continuation.

The results are shown in figures 6 and 7. As in the Dual Boson results, the $\varepsilon_{\rm E}$ induced insulator-metal transition is clearly visible. Here, this transition occurs around $\varepsilon_{\rm E} = 5$ for h/a = 0.6 and $\varepsilon_{\rm E} = 10$ for h/a = 1. As $\varepsilon_{\rm E}$ increases, the Hubbard bands move towards the Fermi surface.

ACKNOWLEDGMENTS

The authors thank P. Hofmann for useful discussions and K. Ghanem for the help with the stochastic continuation. The authors acknowledge the North-German Supercomputing Alliance (HLRN) for providing computing resources via project number hbp00047 that have contributed to the research results reported in this paper. D. S. and J. M. T. acknowledge support by the Austrian Science Fund (FWF) through project 'LinReTraCe' P 30213-N36. Some calculations were performed on the Vienna Scientific Cluster (VSC). G. S. acknowledges financial support from the DFG through the Würzburg-Dresden Cluster of Excellence on Complexity and Topology in Quantum Matter – ct.qmat (EXC 2147, project-id 39085490). T.W. acknowledges support from the DFG through QUAST (FOR 5249, No. 449872909) and via the Cluster of Excellence "CUI: Advanced Imaging of Matter" (EXC 2056, No. 390715994).

AUTHOR CONTRIBUTIONS

EvL performed the Dual Boson calculations, MS performed the analytical continuations, DS and JMT per-

- ¹ Debdeep Jena and Aniruddha Konar, "Enhancement of carrier mobility in semiconductor nanostructures by dielectric engineering," Phys. Rev. Lett. **98**, 136805 (2007).
- ² M. Rösner, C. Steinke, M. Lorke, C. Gies, F. Jahnke, and T. O. Wehling, "Two-dimensional heterojunctions from nonlocal manipulations of the interactions," Nano Letters 16, 2322–2327 (2016), pMID: 26918626.
- ³ Archana Raja, Andrey Chaves, Jaeeun Yu, Ghidewon Arefe, Heather M Hill, Albert F Rigosi, Timothy C Berkelbach, Philipp Nagler, Christian Schüller, Tobias Korn, *et al.*, "Coulomb engineering of the bandgap and excitons in two-dimensional materials," Nature communications 8, 15251 (2017).
- ⁴ Diana Y. Qiu, Felipe H. da Jornada, and Steven G. Louie, "Environmental screening effects in 2d materials: Renormalization of the bandgap, electronic structure, and optical spectra of few-layer black phosphorus," Nano Letters 17, 4706–4712 (2017), pMID: 28677398.
- ⁵ Branimir Radisavljevic and Andras Kis, "Mobility engineering and a metal-insulator transition in monolayer MoS2," Nature materials **12**, 815 (2013).
- ⁶ Sven Borghardt, Jhih-Sian Tu, Florian Winkler, Jürgen Schubert, Willi Zander, Kristjan Leosson, and Beata E. Kardynał, "Engineering of optical and electronic band gaps in transition metal dichalcogenide monolayers through external dielectric screening," Phys. Rev. Materials 1, 054001 (2017).
- ⁷ Z. Papić, R. Thomale, and D. A. Abanin, "Tunable electron interactions and fractional quantum hall states in graphene," Phys. Rev. Lett. **107**, 176602 (2011).
- ⁸ Yuxuan Lin, Xi Ling, Lili Yu, Shengxi Huang, Allen L. Hsu, Yi-Hsien Lee, Jing Kong, Mildred S. Dresselhaus, and Tomás Palacios, "Dielectric screening of excitons and trions in single-layer MoS2," Nano Letters 14, 5569–5576 (2014), pMID: 25216267.
- ⁹ Garima Gupta, Sangeeth Kallatt, and Kausik Majumdar, "Direct observation of giant binding energy modulation of exciton complexes in monolayer MoSe₂," Phys. Rev. B **96**, 081403 (2017).
- ¹⁰ Matthias Drüppel, Thorsten Deilmann, Peter Krüger, and Michael Rohlfing, "Diversity of trion states and substrate effects in the optical properties of an MoS2 monolayer," Nature communications 8, 2117 (2017).
- ¹¹ Matthias Florian, Malte Hartmann, Alexander Steinhoff, Julian Klein, Alexander W. Holleitner, Jonathan J. Finley, Tim O. Wehling, Michael Kaniber, and Christopher Gies, "The dielectric impact of layer distances on exciton and trion binding energies in van der Waals heterostructures," Nano Letters 18, 2725–2732 (2018), pMID: 29558797.
- ¹² Philipp Steinleitner, Philipp Merkl, Alexander Graf, Philipp Nagler, Kenji Watanabe, Takashi Taniguchi, Jonas

formed the GW+DMFT calculations. All authors contributed to the interpretation of the results and to the writing of the manuscript.

Zipfel, Christian Schüller, Tobias Korn, Alexey Chernikov, Samuel Brem, Malte Selig, Gunnar Berghäuser, Ermin Malic, and Rupert Huber, "Dielectric engineering of electronic correlations in a van der Waals heterostructure," Nano Letters 18, 1402–1409 (2018), pMID: 29365262.

- ¹³ Soohyung Park, Niklas Mutz, Thorsten Schultz, Sylke Blumstengel, Ali Han, Areej Aljarb, Lain-Jong Li, Emil J W List-Kratochvil, Patrick Amsalem, and Norbert Koch, "Direct determination of monolayer MoS2 and WSe2 exciton binding energies on insulating and metallic substrates," 2D Materials 5, 025003 (2018).
- ¹⁴ Guang Yi Jia, Yan Zhou, Yong Zheng Niu, Shu Bin Huang, and Yan Peng Cao, "Screening effect of ultrathin gold films on excitons in monolayer WS2," Plasmonics (2019), 10.1007/s11468-018-00894-6.
- ¹⁵ M Iqbal Bakti Utama, Hans Kleemann, Wenyu Zhao, Chin Shen Ong, H Felipe, Diana Y Qiu, Hui Cai, Han Li, Rai Kou, Sihan Zhao, *et al.*, "A dielectric-defined lateral heterojunction in a monolayer semiconductor," Nature Electronics **2**, 60 (2019).
- ¹⁶ Lutz Waldecker, Archana Raja, Malte Rösner, Christina Steinke, Aaron Bostwick, Roland J. Koch, Chris Jozwiak, Takashi Taniguchi, Kenji Watanabe, Eli Rotenberg, Tim O. Wehling, and Tony F. Heinz, "Rigid band shifts in two-dimensional semiconductors through external dielectric screening," Phys. Rev. Lett. **123**, 206403 (2019).
- ¹⁷ Petr Stepanov, Ipsita Das, Xiaobo Lu, Ali Fahimniya, Kenji Watanabe, Takashi Taniguchi, Frank HL Koppens, Johannes Lischner, Leonid Levitov, and Dmitri K Efetov, "Untying the insulating and superconducting orders in magic-angle graphene," Nature **583**, 375–378 (2020).
- ¹⁸ Yu Saito, Jingyuan Ge, Kenji Watanabe, Takashi Taniguchi, and Andrea F Young, "Independent superconductors and correlated insulators in twisted bilayer graphene," Nature Physics **16**, 926–930 (2020).
- ¹⁹ Xiaoxue Liu, Zhi Wang, K. Watanabe, T. Taniguchi, Oskar Vafek, and J. I. A. Li, "Tuning electron correlation in magic-angle twisted bilayer graphene using coulomb screening," Science **371**, 1261–1265 (2021).
- ²⁰ G. Schönhoff, M. Rösner, R. E. Groenewald, S. Haas, and T. O. Wehling, "Interplay of screening and superconductivity in low-dimensional materials," Phys. Rev. B **94**, 134504 (2016).
- ²¹ Masatoshi Imada, Atsushi Fujimori, and Yoshinori Tokura, "Metal-insulator transitions," Rev. Mod. Phys. **70**, 1039–1263 (1998).
- ²² Alexandre Emelyanenko and Ludmila Boinovich, "On the effect of discrete charges adsorbed at the interface on nonionic liquid film stability: charges in the film," Journal of Physics: Condensed Matter **20**, 494227 (2008).

- ²³ M. Rösner, E. Şaşıoğlu, C. Friedrich, S. Blügel, and T. O. Wehling, "Wannier function approach to realistic Coulomb interactions in layered materials and heterostructures," Phys. Rev. B **92**, 085102 (2015).
- ²⁴ Mikhail I Katsnelson, Graphene: carbon in two dimensions (Cambridge University press, Cambridge, 2012).
- ²⁵ F. Aryasetiawan, M. Imada, A. Georges, G. Kotliar, S. Biermann, and A. I. Lichtenstein, "Frequencydependent local interactions and low-energy effective models from electronic structure calculations," Phys. Rev. B **70**, 195104 (2004).
- ²⁶ A.A. Al-Hilli and B.L. Evans, "The preparation and properties of transition metal dichalcogenide single crystals," Journal of Crystal Growth **15**, 93 101 (1972).
- ²⁷ Antoine Georges, Gabriel Kotliar, Werner Krauth, and Marcelo J. Rozenberg, "Dynamical mean-field theory of strongly correlated fermion systems and the limit of infinite dimensions," Rev. Mod. Phys. 68, 13–125 (1996).
- ²⁸ G. Kotliar, S. Y. Savrasov, K. Haule, V. S. Oudovenko, O. Parcollet, and C. A. Marianetti, "Electronic structure calculations with dynamical mean-field theory," Rev. Mod. Phys. **78**, 865–951 (2006).
- ²⁹ G. Rohringer, H. Hafermann, A. Toschi, A. A. Katanin, A. E. Antipov, M. I. Katsnelson, A. I. Lichtenstein, A. N. Rubtsov, and K. Held, "Diagrammatic routes to nonlocal correlations beyond dynamical mean field theory," Rev. Mod. Phys. **90**, 025003 (2018).
- ³⁰ A. N. Rubtsov, M. I. Katsnelson, and A. I. Lichtenstein, "Dual boson approach to collective excitations in correlated fermionic systems," Annals of Physics **327**, 1320 (2012).
- ³¹ Erik G. C. P. van Loon, Alexander I. Lichtenstein, Mikhail I. Katsnelson, Olivier Parcollet, and Hartmut Hafermann, "Beyond extended dynamical mean-field theory: Dual boson approach to the two-dimensional extended hubbard model," Phys. Rev. B **90**, 235135 (2014).
- ³² S. Biermann, F. Aryasetiawan, and A. Georges, "Firstprinciples approach to the electronic structure of strongly correlated systems: Combining the *GW* approximation and dynamical mean-field theory," Phys. Rev. Lett. **90**, 086402 (2003).
- ³³ J. M. Tomczak, P. Liu, A. Toschi, G. Kresse, and K. Held, "Merging *GW* with DMFT and non-local correlations beyond," The European Physical Journal Special Topics **226**, 2565–2590 (2017).
- ³⁴ T. O. Wehling, E. Şaşıoğlu, C. Friedrich, A. I. Lichtenstein, M. I. Katsnelson, and S. Blügel, "Strength of effective Coulomb interactions in graphene and graphite," Phys. Rev. Lett. **106**, 236805 (2011).
- ³⁵ Motoaki Hirayama, Takahiro Misawa, Takahiro Ohgoe, Youhei Yamaji, and Masatoshi Imada, "Effective Hamiltonian for cuprate superconductors derived from multiscale ab initio scheme with level renormalization," Phys. Rev. B 99, 245155 (2019).
- ³⁶ M. Schüler, M. Rösner, T. O. Wehling, A. I. Lichtenstein, and M. I. Katsnelson, "Optimal Hubbard models for materials with nonlocal Coulomb interactions: Graphene, silicene, and benzene," Phys. Rev. Lett. **111**, 036601 (2013).
- ³⁷ Bin Shao, Andreas Eich, Charlotte Sanders, Arlette S Ngankeu, Marco Bianchi, Philip Hofmann, Alexander A Khajetoorians, and Tim O Wehling, "Pseudodoping of a metallic two-dimensional material by the supporting substrate," Nature communications **10**, 180 (2019).

- ³⁸ Bongjae Kim, Peitao Liu, and Cesare Franchini, "Dimensionality-strain phase diagram of strontium iridates," Phys. Rev. B **95**, 115111 (2017).
- ³⁹ J Robertson, "High dielectric constant oxides," The European Physical Journal-Applied Physics 28, 265–291 (2004).
- ⁴⁰ Simon M Sze and Kwok K Ng, *Physics of semiconductor devices* (John Wiley & Sons, 2006).
- ⁴¹ Seung Woo Jang, Min Yong Jeong, Hongkee Yoon, Siheon Ryee, and Myung Joon Han, "Microscopic understanding of magnetic interactions in bilayer CrI₃," Phys. Rev. Materials **3**, 031001 (2019).
- ⁴² Zhicheng Zhong, Markus Wallerberger, Jan M. Tomczak, Ciro Taranto, Nicolaus Parragh, Alessandro Toschi, Giorgio Sangiovanni, and Karsten Held, "Electronics with correlated oxides: SrVO₃/SrTiO₃ as a mott transistor," Phys. Rev. Lett. **114**, 246401 (2015).
- ⁴³ Nikhil Sivadas, Satoshi Okamoto, Xiaodong Xu, Craig. J. Fennie, and Di Xiao, "Stacking-dependent magnetism in bilayer CrI3," Nano Letters 18, 7658–7664 (2018), pMID: 30408960.
- ⁴⁴ D. W. Murphy, S. Sunshine, R. B. van Dover, R. J. Cava, B. Batlogg, S. M. Zahurak, and L. F. Schneemeyer, "New superconducting cuprate perovskites," Phys. Rev. Lett. 58, 1888–1890 (1987).
- ⁴⁵ K. S. Novoselov, D. Jiang, F. Schedin, T. J. Booth, V. V. Khotkevich, S. V. Morozov, and A. K. Geim, "Two-dimensional atomic crystals," Proceedings of the National Academy of Sciences **102**, 10451–10453 (2005).
- ⁴⁶ Rafi Bistritzer and Allan H. MacDonald, "Moiré bands in twisted double-layer graphene," Proceedings of the National Academy of Sciences **108**, 12233–12237 (2011).
- ⁴⁷ Yuan Cao, Valla Fatemi, Shiang Fang, Kenji Watanabe, Takashi Taniguchi, Efthimios Kaxiras, and Pablo Jarillo-Herrero, "Unconventional superconductivity in magicangle graphene superlattices," Nature **556**, 43 (2018).
- ⁴⁸ Yuan Cao, Valla Fatemi, Ahmet Demir, Shiang Fang, Spencer L Tomarken, Jason Y Luo, Javier D Sanchez-Yamagishi, Kenji Watanabe, Takashi Taniguchi, Efthimios Kaxiras, *et al.*, "Correlated insulator behaviour at halffilling in magic-angle graphene superlattices," Nature **556**, 80 (2018).
- ⁴⁹ J. M. Pizarro, M. Rösner, R. Thomale, R. Valentí, and T. O. Wehling, "Internal screening and dielectric engineering in magic-angle twisted bilayer graphene," Phys. Rev. B **100**, 161102 (2019).
- ⁵⁰ Xiaobo Lu, Petr Stepanov, Wei Yang, Ming Xie, Mohammed Ali Aamir, Ipsita Das, Carles Urgell, Kenji Watanabe, Takashi Taniguchi, Guangyu Zhang, *et al.*, "Superconductors, orbital magnets and correlated states in magic-angle bilayer graphene," Nature **574**, 653–657 (2019).
- ⁵¹ Aaron L Sharpe, Eli J Fox, Arthur W Barnard, Joe Finney, Kenji Watanabe, Takashi Taniguchi, MA Kastner, and David Goldhaber-Gordon, "Emergent ferromagnetism near three-quarters filling in twisted bilayer graphene," Science **365**, 605–608 (2019).
- ⁵² Yuhang Jiang, Xinyuan Lai, Kenji Watanabe, Takashi Taniguchi, Kristjan Haule, Jinhai Mao, and Eva Y Andrei, "Charge order and broken rotational symmetry in magic-angle twisted bilayer graphene," Nature **573**, 91–95 (2019).
- ⁵³ M Serlin, CL Tschirhart, H Polshyn, Y Zhang, J Zhu, K Watanabe, T Taniguchi, L Balents, and AF Young,

"Intrinsic quantized anomalous hall effect in a moiré heterostructure," Science **367**, 900–903 (2020).

- ⁵⁴ Zachary A. H. Goodwin, Fabiano Corsetti, Arash A. Mostofi, and Johannes Lischner, "Twist-angle sensitivity of electron correlations in moiré graphene bilayers," Phys. Rev. B **100**, 121106 (2019).
- ⁵⁵ Tosatti, E. and Fazekas, P., "On the nature of the lowtemperature phase of 1T-TaS2," J. Phys. Colloques 37, C4-165-C4-168 (1976).
- ⁵⁶ P. Fazekas and E. Tosatti, "Electrical, structural and magnetic properties of pure and doped 1T-TaS2," Philosophical Magazine B **39**, 229–244 (1979).
- ⁵⁷ P. Fazekas and E. Tosatti, "Charge carrier localization in pure and doped 1T-TaS2," Physica B+C **99**, 183 – 187 (1980).
- ⁵⁸ Yi Chen, Wei Ruan, Meng Wu, Shujie Tang, Hyejin Ryu, Hsin-Zon Tsai, Ryan L Lee, Salman Kahn, Franklin Liou, Caihong Jia, *et al.*, "Strong correlations and orbital texture in single-layer 1T-TaSe2," Nature Physics **16**, 218–224 (2020).
- ⁵⁹ Kimio Ohno, "Some remarks on the Pariser-Parr-Pople method," Theoretica chimica acta 2, 219–227 (1964).
- ⁶⁰ B Bauer, L D Carr, H G Evertz, A Feiguin, J Freire, S Fuchs, L Gamper, J Gukelberger, E Gull, S Guertler, A Hehn, R Igarashi, S V Isakov, D Koop, P N Ma, P Mates, H Matsuo, O Parcollet, G Pawłowski, J D Picon, L Pollet, E Santos, V W Scarola, U Schollwöck, C Silva, B Surer, S Todo, S Trebst, M Troyer, M L Wall, P Werner, and S Wessel, "The ALPS project release 2.0: open source software for strongly correlated systems," Journal of Statistical Mechanics: Theory and Experiment **2011**, P05001 (2011).
- ⁶¹ Hartmut Hafermann, Philipp Werner, and Emanuel Gull, "Efficient implementation of the continuous-time hybridization expansion quantum impurity solver," Com-

puter Physics Communications **184**, 1280 – 1286 (2013).

- ⁶² Hartmut Hafermann, "Self-energy and vertex functions from hybridization-expansion continuous-time quantum monte carlo for impurity models with retarded interaction," Phys. Rev. B 89, 235128 (2014).
- ⁶³ Markus Wallerberger, Andreas Hausoel, Patrik Gunacker, Alexander Kowalski, Nicolaus Parragh, Florian Goth, Karsten Held, and Giorgio Sangiovanni, "w2dynamics: Local one- and two-particle quantities from dynamical mean field theory," Computer Physics Communications 235, 388 – 399 (2019).
- ⁶⁴ Dominic Bergeron and A.-M. S. Tremblay, "Algorithms for optimized maximum entropy and diagnostic tools for analytic continuation," Phys. Rev. E **94**, 023303 (2016).
- ⁶⁵ Khaldoon Ghanem, Stochastic Analytic Continuation: A Bayesian Approach, Dissertation, RWTH Aachen University (2017), dissertation, RWTH Aachen University, 2017.
- ⁶⁶ Khaldoon Ghanem and Erik Koch, "Average spectrum method for analytic continuation: Efficient blocked-mode sampling and dependence on the discretization grid," Phys. Rev. B **101**, 085111 (2020).
- ⁶⁷ Jan M. Tomczak, M. Casula, T. Miyake, and S. Biermann, "Asymmetry in band widening and quasiparticle lifetimes in $SrVO_3$: Competition between screened exchange and local correlations from combined GW and dynamical meanfield theory GW + DMFT," Phys. Rev. B **90**, 165138 (2014).
- ⁶⁸ T. Schäfer, A. Toschi, and Jan M. Tomczak, "Separability of dynamical and nonlocal correlations in three dimensions," Phys. Rev. B **91**, 121107 (2015).
- ⁶⁹ P. Hansmann, T. Ayral, L. Vaugier, P. Werner, and S. Biermann, "Long-range coulomb interactions in surface systems: A first-principles description within selfconsistently combined *GW* and dynamical mean-field theory," Phys. Rev. Lett. **110**, 166401 (2013).