One-Clock Priced Timed Games are PSPACE-hard

John Fearnley, Rasmus Ibsen-Jensen, and Rahul Savani

Dept. of Computer Science, University of Liverpool

December 29, 2021

Abstract

The main result of this paper is that computing the value of a one-clock priced timed game (OCPTG) is PSPACE-hard. Along the way, we provide a family of OCPTGs that have an exponential number of event points. Both results hold even in very restricted classes of games such as DAGs with treewidth three. Finally, we provide a number of positive results, including polynomial-time algorithms for even more restricted classes of OCPTGs such as trees.

1 Introduction

In this paper, we study *priced timed games* (PTG), which are two-player zero-sum games that are played on a graph. The defining feature of PTGs is that the game is played over time, with players accumulating costs both for spending time waiting in states, and for using edges. Ultimately, one of the players would like to reach a goal state while minimizing the cost, while the opponent would like to prevent the goal state from being reached, or if that is impossible, to maximize the cost of reaching the goal state.

Priced timed games have been studied extensively in the literature, starting with the work of La Torre, Mukhopadhyay, and Murano [18] who first studied games on DAGs, with the later paper of Bouyer, Cassez, Fleury, and Larsen [8] being the first to study the concept on general graphs. Since then, there has been a great deal of follow-up work on these games, e.g., [1, 3, 5–16, 18, 20], including work on practical applications in, for example, embedded systems, and also applications in other theoretical results.

One-clock priced timed games. In general, a PTG can have any number of *clocks*, which all increase at the same rate as time progresses, but which can be independently *reset* back to zero. The edges of the game can have *guards*, which only allow the edge to be used if the clock values satisfy the conditions of the guard.

In this paper, we focus on the case in which there is exactly one clock, and so we study *one-clock priced timed* games (OCPTG). It has been shown that one-clock priced timed games always have a value [11], and moreover algorithms have been proposed [11,15,20] for computing the value of these games. The current state of the art is the algorithm of Hansen, Ibsen-Jensen, and Miltersen [15], who give an algorithm that runs in $O(m \cdot \text{poly}(n) \cdot 12^n)$ time, where *m* is the number of edges and *n* is the number of vertices. This gives an exponential-time upper bound for the problem.

It has remained open, however, whether the problem can be solved in polynomial time. The running time of Hansen, Ibsen-Jensen, and Miltersen's algorithm [15] is polynomial in the number of *event points* in the game, which are the set of points at which the gradient of the value function changes. They showed that all OCPTGs have at most $24m(n + 1)12^n$ event points, which directly leads to the running time of their algorithm mentioned above. They conjectured that the number of event points in a OCPTG is actually bounded by a polynomial [15], and if this conjecture were true, then their algorithm would always terminate in polynomial time.

1.1 Our contribution

Lower bounds. This paper shows that computing the value of a one-clock priced timed game is very unlikely to be solvable in polynomial time, by showing that the problem is actually PSPACE-hard. We begin by constructing a family of examples that have exponentially many event points. This explicitly disproves the conjecture of Hansen, Ibsen-Jensen, and Miltersen. We then use those examples as the foundation of our computational complexity reductions. We first show that the problem is both NP and coNP-hard, and we then combine the techniques from both those reductions to show hardness for the *k*-th level of the polynomial-time hierarchy, for all k, and finally PSPACE.

All of our lower bound constructions produce graphs with special structures. In particular they are all acyclic, planar, have in-degree and out-degree at most 2, and overall degree at most 3 (our figures show a simpler variant with overall degree at most 4). Also, the treewidth, cliquewidth, and rankwidth of our constructions are all 3.

Our results for the polynomial-time hierarchy give additional properties. To obtain hardness for the k-th level of the polynomial time hierarchy, we only need k + 2 distinct *holding rates*, which are the costs that the players incur by waiting in a particular state.

Another interesting feature is that, in a variant of the construction, which loses planarity, all but k + 1 of the states, can be made *urgent*. A state is urgent if the player is not allowed to wait at the state. Urgent states are relevant because the results of [11,20] are based on the technique of converting more and more states into urgent states, since it is easy to solve a game in which all states are urgent.

In particular, our NP- and CONP-hardness constructions have 3 distinct holding rates, namely 0, 1/2, 1, and there is a variant in which all but two states can be made urgent.

Finally, members of our initial family that has exponentially many event points have the additional properties of having pathwidth 3, using only holding rates {0, 1}, and having only a single state that cannot be made urgent. Thus, the games may still have exponentially-many event points even for many of the most obvious special cases.

Upper bounds. Our hardness results essentially rule out finding polynomial-time algorithms for many questions in a large number of special cases, unless P = PSPACE. We are able to prove some upper bounds: we show that undirected graphs and trees have a polynomial number of event points, and so can be solved in polynomial time.

Finally, we show that OCPTGs on DAGs are in PSPACE by showing that a variant of the event-point iteration algorithm [15] can solve games on DAGS in polynomial space. Combined with our hardness results, we obtain a PSPACE-completeness result for OCPTGs played on DAGs. This result improves on an exponential-time algorithm by [1] that in turn improved on a double- exponential-time algorithm [18], both of which are designed for games with many clocks.

1.2 Related work

As shown in [7], building on a similar result in [12] for five clocks, some problems are undecidable in general for priced timed games with three clocks. This was extended to the value problem in [10]. The complexity of most problems for two clocks is still open.

Games with only a single player, called priced timed automata, have been studied extensively on their own, following their introduction in [2,4]. They can be solved in NL for the one-clock case [19] and in PSPACE for the multiple clock case [6]. Games on DAGs are in EXP for any number of clocks [1], which improved on a previous 2EXP bound in [18]. Games with no costs and holding rates in {0, 1} are called reachability timed games. They can be solved in polynomial time for one clock [15, 21] and in polynomial space for multiple clocks [16].

This result has been generalised by [14] to show a polynomial time algorithm for the decision question¹ for one clock=priced timed games with rates $\{0, 1\}$ and integer costs. Previously, they also claimed that such games would have only a polynomial number of event points, implying that one could find the full value functions in polynomial time. This, however is incorrect: We show in Appendix J how to convert our examples with exponentially-many event points and two holding rates to have integer costs. Their result [14] does show a pseudo-polynomial number of event points for such games though.

More generally, [14] also give a pseudo-polynomial time algorithm for the special case with holding rates in $\{-d, 0, d\}$ for any number *d* (note that our paper otherwise does not discuss negative rates or costs).

2 Definitions

As shown by [15], every one-clock priced timed game can be reduced, in polynomial time, to a *simple* priced timed game (SPTG), which is an OCPTG in which there are no edge guards and no clock resets. Our hardness results will directly build SPTGs, and so we restrict our definitions to SPTGs in this section. Since every SPTG is a OCPTG, all of our hardness results directly apply to OCPTGs.

SPTGs. A simple priced timed game is a game played between two players called the minimizer and the maximizer. The game is formally defined by a 6-tuple: (V_1, V_2, G, E, c, r) , where

¹I.e. given a game, a state, and a number, is the value of starting in that state at time 0 above the value?

- V_1 is the set of states belonging to the minimizer, V_2 is the set of states belonging to the maximizer, and *G* is a set of goal states. The set of all states is denoted as $V = V_1 \cup V_2 \cup G$, and we use *n* to denote the number of states.
- *E* is a set of directed *edges*, which is a subset of $V \times V$. We use *m* to denote the number of edges.
- $c: E \to \mathbb{R}_{\geq 0}$ is a non-negative *cost function* for edges.
- $r: V \to \mathbb{R}_{\geq 0}$ is a non-negative *holding rate function* for states.

The game takes place over a period of time. At the start of the game, a pebble is placed on one of the states of the game. In each round of the game, we will be at some time $t \in [0, 1]$. The player who owns the state that holds the pebble, can choose to move the pebble along one of the outgoing edges of that state, or to delay until some future point in time. Moving along an edge *e* incurs the fixed one-time cost given by c(e), while delaying for *d* time units at a state *s* incurs a cost of $r(s) \cdot d$.

The game starts at time 0, and either ends when a goal state is reached, or it never ends. If a goal state is not reached, then the minimizer loses the game, and receives payoff $-\infty$. Otherwise, the payoff is the total amount of cost that was incurred before the goal state was reached, which the maximizer wins, and the minimizer loses.

Strategies. Our players will use *time-positional strategies*, meaning that for each state and each point in time, the strategy chooses a fixed action that is executed irrespective of the history of the play. Formally, for each $j \in \{1, 2\}$, a time-positional strategy σ_j for player j is defined by a pair (W^j, S^j) .

- W^j is a set of non-negative *change points*. That is, $W^j = \{0 = w_0^j < w_1^j < w_2^j < \cdots < w_{k-1}^j < 1 = w_k^j\}$ gives a sequence of points in time at which the player changes their strategy. For notational convenience we define $w_{k+1}^j = \infty$.
- $S^j = \{S_0^j, S_1^j, \dots, S_k^j\}$ is a corresponding list of *strategy choices*, which defines what action the player chooses at each point in time. The player can either choose an outgoing edge, or choose to wait at the state, which we denote with the symbol δ . So, for each *i*, we have that $S_i^j : V_j \to E \cup \{\delta\}$ with the requirement that if $S_i^j(s) \in E$ then $S_i^j(s) = (s, s')$ for some state s'. At time 1, delay is not possible, so for all $s \in V_i$ we require that $S_k^j(s) \neq \delta$.

Plays. Given a pair of strategies σ_1 , σ_2 for the minimizer and the maximizer, respectively, the resulting *play* from a starting state s_0 , and a starting time t_0 is denoted as $P(\sigma_1, \sigma_2, s_0, t_0)$, and is defined as follows. Initially, place a pebble on s_0 at time t_0 . For each $j \in \{1, 2\}$ and i, whenever the pebble is placed on a state s_i in V_j at time t_i , let i' be the index such that $t_i \in [w_{i'}^j, w_{i'+1}^j)$ and let $\ell \ge i'$ be the smallest index such that $e_i := S_{\ell}^j(s_i) = (s_i, s_{i+1}) \ne \delta$. Then, player j waits until time $t_{i+1} = w_{\ell}$, and then moves the pebble on to s_{i+1} at time t_{i+1} . We also define $\delta_i := t_{i+1} - t_i$ to be the delay that player i chooses at time t_i .

If $s_i \in G$, then the play is over and $|P(\sigma_1, \sigma_2, s_0, t_0)| = i$. If the play is never over, i.e. for all $i, s_i \notin G$, we have that $|P(\sigma_1, \sigma_2, s_0, t_0)| = \infty$.

Outcomes and values. The *outcome* val(*P*) is defined to be ∞ if $|P| = \infty$, since no goal state is reached. Otherwise, the outcome is

$$\operatorname{val}(P) := \sum_{t=0}^{|P|} (r(s_t) \cdot \delta_t + c(e_t)),$$

where $r(s_t) \cdot \delta_t$ is the cost for holding at the state s_t for δ_t time units, and $c(e_t)$ is the cost for using the edge e_t . Fix *s* to be a state, and *t* to be a time. The *lower value* is defined to be $\underline{val}(s, t) = \sup_{\sigma_1} \inf_{\sigma_2} val(P(\sigma_1, \sigma_2, s, t))$, while the *upper value* is defined to be $\overline{val}(s, t) = \inf_{\sigma_2} \sup_{\sigma_1} val(P(\sigma_1, \sigma_2, s, t))$.

By definition, $\underline{val}(s, t) \le \overline{val}(s, t)$. As shown in [11], for a richer class of strategies, $\underline{val}(s, t) = \overline{val}(s, t)$. It mostly follows from [11] (but formally, one also needs [15]) that this equality holds even when the minimizer is restricted to time-positional strategies in the definition of lower value and the maximizer is restricted to time-positional strategies, and strategies in the definition of upper value. Therefore, the game is determined in time-positional strategies, and we use $val(s, t) := \underline{val}(s, t) = \overline{val}(s, t)$ to denote the value of the game starting at the state *s*, and time *t*.

Optimal and ϵ **-optimal strategies.** Given an $\epsilon \ge 0$, a strategy σ_1 is ϵ -optimal for the minimizer if val $(s, t) - \epsilon \le \inf_{\sigma_2} \operatorname{val}(P(\sigma_1, \sigma_2, s, t))$ for all s and t. A strategy is optimal if it is 0-optimal. The definitions for the maximizer are symmetric. As shown in [11], for all $\epsilon > 0$, ϵ -optimal strategies exist in OCPTGs, and [15] have shown that optimal strategies exist in SPTGs. Moreover, the function val(s, t) is piecewise linear for OCPTGs [11], and continuous for SPTGs [15]

Event points. As mentioned, the value function of each state in an SPTG is piecewise linear. An *event point* is a point in time at which the value function of some state *s* changes from one linear function to another. The set of *event points* contains every event point for every state in the game.

As shown in [15], improving on [11,20], the number of event points is less than 12^n for SPTGs and it is less than $m \cdot 12^n \cdot \text{poly}(n)$ for OCPTGs. The optimal strategies for SPTGs constructed by [15] have the set of change points being equal to the set of event points. Conversely, it is clear that event points are a subset of the change points in any optimal strategy.

3 Exponentially many event points are required

We begin by constructing a family of simple priced timed games in which the number of event points in the optimal strategy is exponential. This serves two purposes. Firstly, it provides a negative answer to the question, posed in prior work [15], of whether the number of event points is polynomial. Secondly, this construction will be used in a fundamental way in the hardness results that we present in later sections.

The construction. The family of games is shown on the left-hand side in Figure 1. States belonging to the maximizer are drawn as squares, while states belonging to the minimizer are drawn as triangles. The number displayed on each state is the holding rate for that state, while the number affixed to each edge is the cost of using that edge.

The game is divided into levels, with each level containing two states, which we will call the *left state* (denoted as v_{ℓ}^i) and the *right state* (denoted as v_r^i). These names correspond to the positions at which these states are drawn in Figure 1.

At the bottom of the game, on level 0, the left state v_{ℓ}^0 is the goal state and the right state v_r^0 is a maximizer state with holding rate 1. The state v_r^0 has an edge to v_{ℓ}^0 with cost 0. For each level i > 0, the left state v_{ℓ}^i is a minimizer state with holding rate 1, and the right state v_r^i is a maximizer state with holding rate 0. Both states have the same outgoing edges: an edge to v_{ℓ}^{i-1} with cost 2^{-i} , and an edge to v_{ℓ}^{i-1} with cost 0.

Value diagrams. On the right-hand side in Figure 1, we show the value function for each state, represented as *value diagrams*. These show the value for each state at each point in time. The bottom-left diagram shows the value function of the goal state, which is zero at all points in time, since the game ends when the state is reached. The bottom-right diagram shows the value function of the state v_r^0 (the bottom-right state of the game). At this state, the maximizer will wait for as long as possible before moving to the goal, since this maximizes the cost generated from the holding rate of 1. Hence, the value of this state is 1 - x at time $0 \le x \le 1$, which is shown in the diagram.

For the states at level one of the game, first observe that there is no incentive for either player to wait. The left state has holding rate 1, which is the worst possible holding rate for the minimizer, and the right state has holding rate 0, which is the worst possible holding rate for the maximizer. Hence both players will move immediately to the lower level, and we must determine which state is chosen.

To do this, we use the value function diagrams of the lower level. Both players can move to the goal with an edge cost of 0.5, or move to v_r^0 with a cost of zero. So we shift the value function of the goal state up by 0.5, and then overlay it with the value function of v_r^0 . This is displayed in the value diagram that lies between the two layers. The minimizer's value function is the *lower envelope* of these two functions, which minimizes the value, while the maximizer's value function is the *upper envelope*, which maximizes the value. This is shown in the value diagrams of the two states at level one.

This process repeats for each level. For level two, we overlay the two value diagrams from level one, after shifting the left-hand diagram up by the edge cost of 0.25, and then we take lower and upper envelopes for the respective players.

The exponential lower bound. To see that this game produces exponentially many event points, observe that the left-hand value diagram at level two contains two complete copies of the left-hand value diagram at level one, and that the same property holds for the right-hand value diagrams. This property generalizes, and we can show that the value diagrams for v_{ℓ}^n and v_r^n both contain 2^n distinct line segments. The following theorem is shown in Appendix B.

Theorem 1. There is a family of simple priced time games that have exponentially many event points.

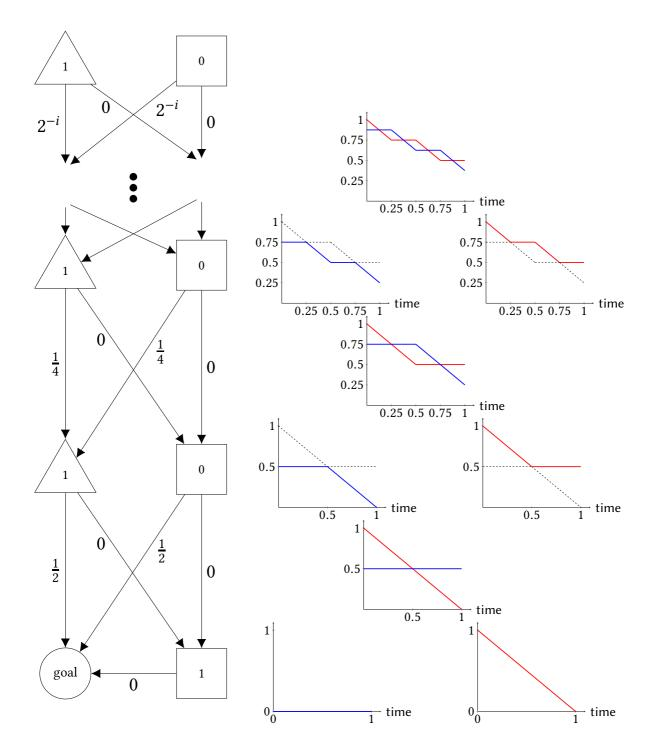


Figure 1: Event points lower bound construction.

3.1 Inapproximability with few change points

We are also able to show that both players must use strategies with exponentially many change points in order to play close to optimally in our lower bound game. Specifically, we can show that if the game starts at the *k*th level of our game, that is, in the vertices v_{ℓ}^k or v_r^k , and if both players play ϵ -optimally for $\epsilon < 1/2^k$, then every interval of the form

$$\left[\frac{x}{2^{k-1}},\frac{x+1}{2^{k-1}}\right)$$

for some integer x, must contain a change point. This is only possible if there are 2^{k-1} distinct change points.

We shall illustrate this for the case where k = 3, by showing that the minimizer must use four different change points at v_{ℓ}^3 to play an ϵ -optimal strategy with $\epsilon < 1/8$. The value diagram of v_{ℓ}^3 is the lower envelope of the value diagram at the top of Figure 1. Let us consider the interval D = [x/4, (x + 1)/4) for some integer x, and for the sake of contradiction, suppose that there are no change points in this interval.

Since the minimizer cannot change their strategy, they have only three options during D: always go to v_{ℓ}^2 , always go to v_{ℓ}^2 , or wait at v_{ℓ}^3 until the end of D.

If the minimizer chooses to wait, then let us consider a play starting at time x/4. This play has a payoff of at least

$$1/4 + \operatorname{val}(v_{\ell}^3, (x+1)/4),$$

because we wait with a holding rate of 1 for 1/4 time units, and then the best we can do at time (x + 1)/4 is to follow the optimal strategy, which gives us a payoff of val $(v_{\ell}^3, (x + 1)/4)$. On the other hand, we have

$$\operatorname{val}(v_{\ell}^3, x/4) = \operatorname{val}(v_{\ell}^3, (x+1)/4) + 1/8.$$

This can be seen from the value function for v_{ℓ}^3 in Figure 1: the first half of the value function during *D* is flat, while the second half falls at rate 1, hence the difference is 1/8. Since choosing to wait achieves a value that is 1/8 bigger than this, waiting cannot be ϵ -optimal for any $\epsilon < 1/8$.

For the other two options, the outcomes can be seen in the top value diagram in Figure 1. The red line gives the outcome for starting in v_{ℓ}^3 and always going to v_r^2 , while the blue line gives the outcome for always going to v_{ℓ}^2 , assuming that both players play optimally afterwards. The optimal strategy takes the lower envelope of the two lines.

There is a difference of 1/8 between the two lines at x/4 and (x + 1)/4, but the lines cross in the middle of the interval, so the line that is part of the lower envelope at x/4 is not the line that is part of the lower envelop at (x + 1)/4. Hence, choosing to go to v_r^2 , or to v_ℓ^2 for the entire interval will cause a loss in value of up to 1/8, relative to the optimal strategy, which is the difference in height between the lines. The strategy is therefore not ϵ -optimal since $\epsilon < 1/8$.

This argument is generalized to all $k \ge 1$ and both players in Appendix B.1. Ultimately, the result is stated in the following lemma.

Lemma 1. There is a family of simple priced time games in which every ϵ -optimal strategy with $\epsilon < 1/2^k$ uses 2^{k-1} change points.

4 NP and **CONP** lower bounds

We now present NP-hardness and CONP-hardness results for computing the value of a simple priced timed game. This serves two purposes. Firstly, it introduces some of the key concepts that we will use in our PSPACE-hardness result. Secondly, these hardness results will hold for SPTGs that have only the holding rates $\{0, 1/2, 1\}$, which is not the case for our later results.

Our goal in this section is to show hardness results for the following decision problem: given a state *s* and a constant *c*, decide whether $val(s, 0) \ge c$. In other words, it is hard to determine the value of a particular state at time zero. The majority of this section will be used to describe the NP-hardness result, and the coNP-hardness will be derived by slightly altering the techniques that we develop.

Relative values. The family of games from Section 3 will be used as a basis for this result. We start by discussing a change in perspective that is helpful when dealing with value diagrams. Take, for example, the value diagram at the top of Figure 1. Observe that both of the value functions depicted in this diagram are weakly monotone. This will always be the case in an SPTG, since there are no guards, meaning that costs can only increase as the amount of time left in the game increases.

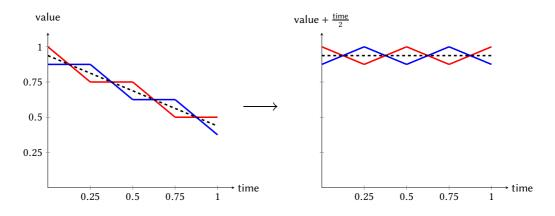


Figure 2: Our relative value diagramming convention.

We will use values at specific points in time to encode information. But we will not use the absolute value, but rather the value *relative* to some monotone linear function. This is shown in Figure 2. On the right-hand side we have added the linear function time/2, which causes the value functions to become horizontal. The diagram shows the value functions increasing and decreasing relative to this linear function.

We will use relative values in our reduction, because it makes it easier to understand. It is worth pointing out, however, that this is only a change in perspective. The underlying absolute values are still always weakly monotone.

Enumerating bit strings. Our NP-hardness reduction will be a direct reduction from Boolean satisfiability. There are two steps to the reduction. First we build a set of gadgets that enumerate all possible *n*-bit strings over time, and then we build a gadget that tests whether a Boolean formula is true over this set of bit strings.

We start by describing the enumeration gadget. We denote the *n* bits of a bit string as v_1 through v_n . The enumeration gadget builds 2n states, corresponding to v_i and $\neg v_i$ for each index *i*. The top half of Figure 3 shows the relative value diagrams for these states.

The gadget divides time into 2^n intervals, with each interval corresponding to a particular bit string. Bit values of the bit-string are encoded using the relative value function of the states, using two fixed constants *L* and *H* that the relative value stays between.

- If a bit is zero for an interval, then the relative value of the state remains at *L* during the interval.
- If a bit is one for an interval, then the relative value of the state begins the interval at *L*, it increases during the interval to *H*, and then decreases back to *L* by the end of the interval. This forms the peaks shown in Figure 3.

The enumeration gadget produces these value functions by using several copies of the exponentially-many event point games from Section 3. From Figure 1, we can see that the value functions there are similar to what we want: the functions alternate between having high relative value and low relative value, and there are exactly 2^{i} alternations at level *i*. However, these value functions do not exactly match those shown in Figure 3. Specifically:

- The exponential lower bound functions are symmetric with respect to peaks and troughs, but we would like zeroes to be represented by the fixed constant *L*, and ones to be represented as peaks.
- The functions start at either peaks or troughs, but we would like to start in the middle of the waveform. So attempting to represent v_1 in Figure 3 using the value functions from the exponential lower bound would result in a bit-sequence like 1 1 0 0 0 0 1 1, rather than 0 0 0 0 1 1 1 1.
- When a state has a sequence of intervals that all encode one-bits, we would like each to contain a copy of the peaks shown in Figure 3. However, the exponentially-many event point game value functions would instead give us a single large peak during the whole interval.

To address these issues, we transform the exponentially-many event point game value functions so that they have these properties. This involves inserting a sequence of intermediate states, and the construction is described in detail in Appendix F.1.

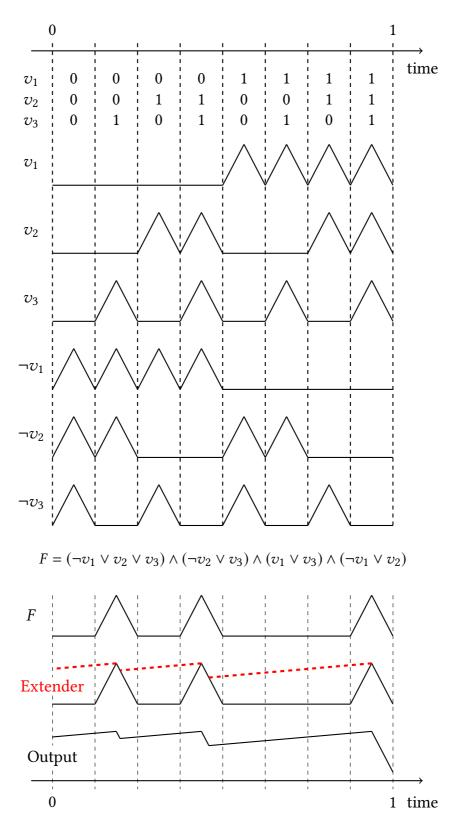


Figure 3: NP lower bound construction.

Evaluating a Boolean formula. Once we have constructed the states v_1 through v_n and $\neg v_1$ through $\neg v_n$, we can then design a gadget to evaluate an arbitrary Boolean formula *F* over every *n*-bit string. The output of this gadget is a state, that we will also call *F*, whose value is depicted in Figure 3. The output of the *F* state uses the same encoding as before: if *F* evaluates to false for a specific bit string, then the value of *F* remains at *L* for the entire interval, while if it evaluates to true, the value forms a peak that starts at *L*, increases to touch *H*, and then returns to *L* by the end of the interval.

To evaluate the formula, we first apply De Morgan's laws to ensure that all negations are applied to propositions, meaning that all internal operations of the formula consist only of \land and \lor operations. Next, we introduce a state in the game for each sub-formula $F' = x \oplus y$ of F, where $\oplus \in \{\land, \lor\}$. This state will have edges to the states corresponding to x and y with no edge costs, and

- if $\oplus = \lor$ then the state is a *maximizer* state with *holding rate* 0, while
- if $\oplus = \wedge$ then the state is a *minimizer* state with *holding rate* 1.

As in the exponentially-many event point games, the holding rates have been chosen so that neither player has an incentive to wait at these states. So the relative value of the state F'

- will be the maximum of the two input states for an \lor gate, meaning that in any particular interval the relative value of F' will contain a peak if either of the two input states contains a peak,
- while for a ∧ gate, the relative value will be the minimum of the two inputs, meaning that an interval will contain a peak only when both inputs contain peaks².

Hence this correctly simulates boolean logic, and the output of state F will encode the set of bit strings that satisfy the formula.

NP-hardness of computing values. Finally, we can turn this into our NP-hardness result. So far, we have shown how to evaluate the Boolean formula, but the outcome of the evaluation does not affect the values at time zero, because each evaluation is entirely contained within its interval.

To address this, we introduce one final state called the *extender*. The relative value function of the extender is shown at the bottom of Figure 3. Whenever the relative value of F peaks at the value H, the extender makes the relative value decay more gradually on the left-hand side of the peak. This decay rate is carefully chosen so that the value will not have returned to L even after all 2^n intervals. Hence,

- if the relative value of *F* touches *H* at any point in time, the relative value of the extender at time zero will be strictly greater than *L*, while
- if the relative value of *F* is never more than *L*, then the relative value of the extender will be *L* at time zero.

This implies that the relative value (and hence absolute value) of the extender at time zero depends on the satisfiability of the formula *F*, which gives us our NP-hardness result.

The extender state is a maximizer state that has one outgoing edge to the state F with no edge cost, and a carefully chosen holding rate. The second to last relative value diagram in Figure 3 shows the affect of the holding rate of the extender. The idea is that the maximizer would like to wait in the extender until the next interval in which the formula evaluates to true (if there is such an interval).

The holding rate at the extender determines the gradient of the blue lines. For NP-hardness it is sufficient for this line to be horizontal³, and never touch the relative value of L, but the ability for the extender state to decay back to L after a finite amount of time will be later used in our PSPACE-hardness result.

One final thing to note is that this construction uses exactly three different holding rates. The exponentiallymany event point games use the holding rates 0 and 1, and one extra holding rate (of 1/2) is introduced in the enumeration gadget. We get the following theorem. The full formal description of the construction, along with a proof of correctness, can be found in Appendix G.

Theorem 2. For an SPTG, deciding whether $v(s, 0) \ge c$ for a given state s and constant c is NP-hard, even if the game has only holding rates in $\{0, 1/2, 1\}$.

coNP-hardness of computing values. To obtain coNP hardness, we use essentially the same technique, but with one important difference in our encoding of bits. In the NP-hardness result we used the constant L to encode a zero bit, and a peak that touches the constant H to encode a one bit. To prove coNP hardness, we flip that upside down.

 $^{^{2}}$ An issue could arise if the peaks were located at different points in the intervals, but as shown in Lemma 10 of Appendix F.2, the peaks are always exactly in the middle.

³Horizontal in our relative value diagrams means a holding rate of 1/2 in the actual game with absolute values.

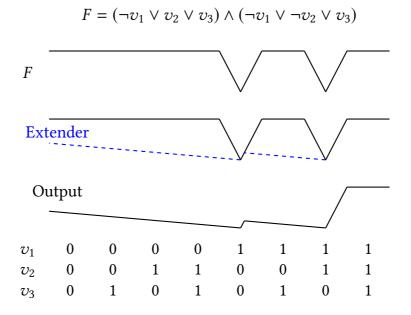


Figure 4: CONP lower bound construction. Troughs encode false assignments.

- If a bit is one during an interval, then the relative value of the state will remain at *H* for the entire interval.
- If a bit is zero during an interval, then this is encoded as a trough, during which the relative value touches L.

We use this encoding, which we call the *reverse encoding* throughout the CONP-hardness construction: all of the states of the enumeration gadget use the reverse encoding, and the formula evaluation is also done in reverse encoding. We end up with a state whose relative value encodes *F* in reverse encoding, as shown in Figure 4.

With the reverse encoding, if F is always true, then the relative value of the state will be H. If there exists an input that makes F false, then this will be encoded as a trough. We can extend this back to time zero using an extender state with a carefully chosen holding rate⁴, though this time the extender state must be a minimizer state, since we want the extender player to obtain a lower value by waiting until F is not satisfied.

The end result is that the relative value at time 0 is H if F is always true, and it is strictly less than H if there exists an assignment to variables that makes F false. Again, this construction uses only three holding rates, so we obtain the following theorem.

Theorem 3. For an SPTG, deciding whether $v(s, 0) \ge c$ for a given state s and constant c is CONP-hard, even if the game has only holding rates in $\{0, 1/2, 1\}$.

The proof of this theorem appears in Appendix G. Since the NP and CONP-hardness proofs are very similar, we prove them both at the same time in the appendix.

5 PSPACE lower bound

We now move on to our main result, and show that computing the value of a particular state at time zero is PSPACE-hard. We will reduce directly from TQBF, which is the problem of deciding whether a quantified Boolean formula is true. The high level idea is to make use of the techniques from our NP-hardness reduction to deal with existential quantifiers, and the techniques from our CONP-hardness reduction to deal with universal quantifiers.

As a running example, we will use the formula

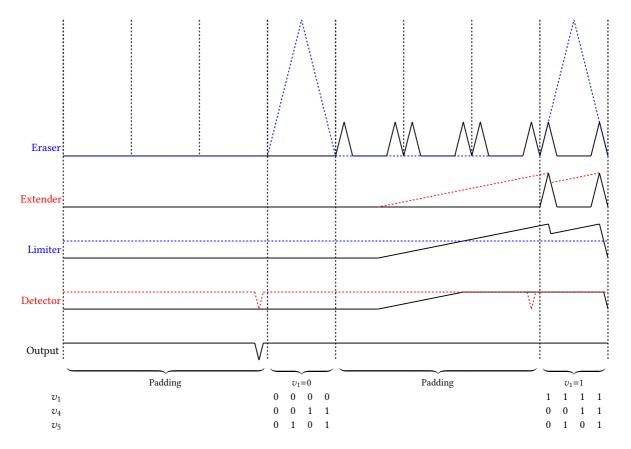
$$F = (v_1 \lor v_4 \lor v_5) \land (v_1 \lor \neg v_4 \lor \neg v_5),$$

and we will apply the reduction to the TQBF instance

 $\forall v_1 \exists v_4 v_5 \cdot F(v_1, v_4, v_5).$

The slightly odd choice of variable indices will be explained shortly.

 $^{^{4}}$ As for NP-hardness, this holding rate can be 1/2.



 $F(v_1, v_4, v_5) := \forall v_1 \exists v_4 v_5 \cdot (v_1 \lor v_4 \lor v_5) \land (v_1 \lor \neg v_4 \lor \neg v_5)$

Figure 5: PSPACE lower bound construction.

Overview. As in previous reductions, we will divide the time period into intervals, and we will associate each interval with a bit string, and evaluate the formula on each of those bit strings. However, in this setting we must now deal with both types of quantifiers.

Our solution is shown in Figure 5. We use the quantifiers to divide the bit strings into blocks, and place padding between the blocks. For our running example, we have two blocks, which correspond to the case where $v_1 = 0$ and the case where $v_1 = 1$. So we have split the bit strings according to the universal quantifier in the formula. We will refer to the two sub-instances as $F'(v_1) := \exists v_4 v_5 \cdot F(v_1, v_4, v_5)$.

The idea is to evaluate the two blocks separately using the method from the NP-hardness reduction. So we will determine whether $F'(v_1)$ holds when $v_1 = 0$, and independently determine whether it holds when $v_1 = 1$. This then leaves us with the problem of deciding whether $\forall v_1 \cdot F'(v_1)$ is true, which will be evaluated using methods from the coNP-hardness reduction. We do this by turning the output of the two independent evaluations of F' into a reverse encoded input for the coNP problem.

The padding. The padding between the blocks is used to ensure that the two evaluations of F' are independent. The padding is implemented by inserting extra dummy variables into the formula. In our running example, we add the extra dummy variables v_2 and v_3 , but we do not modify the formula itself in any way. As shown in the first line of Figure 5, this leads to each block being repeated four times, since we enumerate all four possible settings for v_2 and v_3 , but none of these change the output of the formula.

The first step is to take the minimum of this relative value function with a state that we call the *eraser*, whose relative value function is shown in blue in the first line of Figure 5. This value function peaks during the block⁵ that we would like to keep, but stays at the value *L* during the blocks that we would like to erase. So by taking the minimum, we keep the right-most copy, and erase the other three, which gives us the padding between the blocks.

Recall from the NP-hardness reduction that the extender state is used to detect whether the relative value has peaked during a block. Furthermore, the relative value of the extender decays over time, and that the rate at which this happens is controlled by the holding rate of the extender.

In the PSPACE-hardness reduction, we choose the decay rate so that the value will always decay back to L during the padding before the next block starts. This can be seen in the extender state in the second line of Figure 5. In the right-hand block, there are two assignments that make the formula true, and this information is carried to the left-hand edge of the block by the extender. The padding provides enough space for the extender to decrease back to L before the left-hand block begins.

Changing the encoding. So far we have independently evaluated $F'(v_1)$ for both possible settings of v_1 , and this is encoded in the second value function of Figure 5. The rest of the steps in that figure show how we then turn this into a reverse encoding of $\forall v_1 \cdot F'(v_1)$.

The overall goal is to detect whether the extender is above *L* at the left-hand boundary of each block. In fact, we choose the decay rate of the extender to be slow enough to guarantee that if there was a peak during the block the value of the extender is above (H + L)/2 at the left-hand edge of the block.

The first step is to take the minimum of the relative value function with a *limiter* state, shown in blue in the third line of Figure 5, whose relative value is constant at (H + L)/2. This effectively chops off the top half of the function. We then construct a state, known as the *detector*, shown in red in the fourth line of Figure 5. This state has a relative value function that remains at (H + L)/2 throughout, except at the left-hand edge of each block, where there is a trough that touches *L*. We do this by encoding the formula $(\neg v_2 \lor v_3 \lor \neg v_4 \lor \neg v_5)$ in reverse encoding.

We take the maximum of the value function with the detector. This does the following.

- If there was a peak during the block, the value of the extender will be above (H + L)/2, and so the trough in the detector will be eliminated. The limiter ensures that the relative value does not exceed (H + L)/2 in this case.
- If there was no peak during the block, the value of the extender will be *L*, and so the trough in the detector will not be eliminated.

The end result is that we have a trough in the final value function if and only if $F'(v_1)$ was false for the corresponding block.

Observe that this is a valid reverse encoding of the problem $\forall v_1 \cdot F'(v_1)$, with the only change being that the relative function ranges between *L* and (H + L)/2 rather than *L* and *H*. So we can apply the techniques from the coNP-hardness reduction to determine whether $\forall v_1 \cdot F'(v_1)$ is true.

⁵We do so by encoding the formula ($v_2 \wedge v_3$) using our previous constructions for formulas but only over these two variables, which results in the very high peak.

PSPACE-hardness. So far, we have seen how to deal with alternations of the form $\forall x \exists y$, but the same techniques can also deal with alternations of the form $\exists y \forall x$. The only difference is that we must turn a reverse encoded output into the normal encoding, which can again be done with appropriately constructed limiter and detector states.

The full PSPACE-hardness result applies the two techniques inductively. Every alternation of quantifiers in the formula is handled by turning one encoding into the other, ready to be evaluated by the next level of quantifiers. The full details can be found in Appendix H, where we prove the following result.

Theorem 4. For an SPTG, deciding whether $v(s, 0) \ge c$ for a given state s and constant c is PSPACE-hard.

It is also worth noting that if the formula only has k alternations, then the resulting game uses k + 2 distinct holding rates. The holding rates 0 and 1 are already used by the exponential lower bound game. Each level of alternation uses an extender state with a distinct holding rate, which accounts for the other k holding rates. Hence, we also get the following result.

Theorem 5. For an SPTG with k + 2 distinct holding rates, deciding whether $v(s, 0) \ge c$ for a given state s and constant c is hard for the k-th level of the polynomial-time hierarchy.

5.1 Other decision problems

All of our results so far have shown hardness of deciding whether $v(s, 0) \ge c$ for some state *s*, and some constant *c*. In this section, we point out that our construction can also prove hardness for other, related, decision problems.

As in the NP- and CONP-hardness section, we can let the outer-most extender state produce a horizontal line, rather than a decaying one. This ensures that we can pick two constants H' and L' such that val(v, 0) = H' if the formula is true and val(v, 0) = L' if the formula is false. Thus, all our hardness proofs for each of NP-, CONP- and PSPACE-hardness, and hardness for the *k*-th level of the polynomial time hierarchy, apply to the following promise problem.

PromiseSPTG: Given an SPTG, a state v and two numbers c > c', with the promise that $val(v, 0) \in \{c, c'\}$, is val(v, 0) = c?

This problem can be reduced in polynomial time to each of the following problems.

- 1. DecisionSPTG: Given an SPTG *G*, a state *v* and a value *c*, is val $(v, 0) \ge c$?
- 2. EqualDecisionSPTG: Given an SPTG *G*, a state *v* and a value *c*, is val(v, 0) = c?
- 3. ϵ -StrategySPTG: Given an SPTG *G*, a state v, an $\epsilon > 0$ and an action *a* is there an ϵ -optimal strategy that uses *a* at time 0?
- 4. StrategySPTG: Given an SPTG G, a state v and an action a is there an optimal strategy that uses a at time 0?
- 5. AllOptimalStrategiesSPTG: Given an SPTG G, a state v and an action a do all optimal strategies use a at time 0?

The reduction is trivial for (1) and (2), since we have just removed the promise.

For (3), (4) and (5), fix some $\epsilon < \frac{c-c'}{2}$. We add another minimizer state v' to the game with holding rate M + 1, where M is the largest holding rate in the rest of the game. The state v' has an edge to v and an edge to a goal state. The edge to v has cost 0 and the edge to the goal state has cost $\frac{c+c'}{2}$.

It is clear that val(v', 0) = c' if and only if val(v, 0) = c'. Also, if val(v, 0) = c', then no ϵ -optimal strategy can use the edge to v at time 0, so no optimal strategy can do this either. Similarly, if val(v, 0) = c, then no ϵ -optimal strategy can use the edge to the goal state. This proves hardness for (3) and (4). Also, since the holding rate is larger than M in the above construction, the minimizer will not wait in v' under an optimal strategy and therefore he must use an edge immediately, which proves hardness for (5).

That said, it is ϵ -optimal, for any $\epsilon > 0$, to wait for a duration of $\frac{\epsilon}{M}$ in v' and then make the optimal choice in either cases, when starting in v' at time 0. This explains why the ϵ -optimal variant of AllOptimalStrategiesSPTG does not appear in our list.

Note that parametrising the problems with time *t*, instead of always using time 0, trivially makes the questions even harder. Also, using techniques similar to what we use for shifting in our construction allow us to show hardness for any of these problems for a given time $t \in (0, 1)$. Finally, as shown by [15], finding val(v, 1) and the optimal and ϵ -optimal choice at time 1 can be solved in time $O(m + n \log n)$ and is thus in P.

6 Properties of our hard instances

The instances that we have constructed actually lie in a very restricted class of graphs, which we describe in this section.

The exponential-many event point games. In Section 3 the family of games that we constructed are all DAGS with degree four, as seen in Figure 1. In Appendix I, we show that by slightly modifying the graph, this can actually be reduced to a **DAG with degree three**. Furthermore, there are only **two distinct holding rates** namely the ones in {0, 1}.

The game also has a **planar graph**. This can be seen by redrawing Figure 1 in the following way. The crossing of edges in the middle of each level can be eliminated by taking each edge (v_r^i, v_ℓ^{i-1}) and making it "wrap-around" under the structure by passing v_r^0 on the right before going to the left side and moving up.

While proving an upper bound on the number of event points in a class of games similar, but more general than ours, the authors of [11, 20] use a technique based on adding more and more *urgent* states to the game. A state is urgent if the owner is not allowed to wait in it. In our construction with exponentially-many event points, the minimizer would not want to wait in a state with rate 1, and the maximizer would not want to wait in a state with rate 1, and the maximizer would not want to wait in a state with rate 0, because in both cases this is the worst possible rate for them. So the optimal strategies only wait in the state v_r^0 . Therefore, making any number of states, besides v_r^0 , urgent does not change the value functions. Hence, our results show that, while games with no non-urgent states are easy (because they can be solved as a priced game) games with a *single* non-urgent state still may have an exponential number of event points.

In Appendix I we give a more in depth argument for this and also argue that each member of the family have **pathwidth**, **treewidth**, **cliquewidth** and **rankwidth** three.

The PSPACE-hard games. The PSPACE-hard games add several extra gadgets to the exponentially-many event point games. These gadgets essentially form a directed tree structure, whose leafs have outgoing edges to a unique copy of one of our exponential lower bound games. Hence, the games continue to be **DAGs** and **planar** (because no edge goes "over" the top states in our exponentially-many event point games), and the gadgets can also be constructed so that the games continue to have **degree three**. In Appendix I we give a more in depth argument for this and also argue that each member of the family have **treewidth**, **cliquewidth** and **rankwidth** three. We lose bounded pathwidth as a property, which is caused by the large tree of states that we add to construct our gadgets.

For the NP, CONP, and polynomial time hierarchy results, we show in Appendix I that a variant of our constructions (that is not planar and where the treewidth, cliquewidth and rankwidth is 4 instead of 3) has the property that for NP and CONP hard instances there are only 2 states that cannot be made urgent. Each alternation adds one extra state that cannot be made urgent. Hence, it is NP-hard to solve games with 2 non-urgent states and hard for the *k*-th level of the polynomial time hierarchy to solve games with k + 1 non-urgent states.

7 Upper bounds for undirected graphs, trees and DAGs

In Section 3 and Section 6, we showed that there are an exponential number of event points for SPTGs belonging to even very restrictive graph classes. In this section we show that there are some classes of games in which there is at most a polynomial number of event points. Specifically, this holds for undirected graphs and trees. It then follows by [15] that the event point iteration algorithm algorithm runs in polynomial-time for these problems.

Secondly, we show that SPTGs on DAGs are in PSPACE. The result extends to OCPTGs because of a reduction by [15]. Our main result implies that they are PSPACE-hard and thus, this shows that they are PSPACEcomplete.

Undirected graphs. The trick is to consider that whenever play goes to a maximizer state v at some time t from some other state v', the maximizer can choose to send the play immediately back to state v'. Because our strategies are time-positional, if the maximizer follows this strategy, and the play then ever goes to a maximizer state v from some other state v', the play will continue going back and forth between v and v' forever, and therefore never reach a goal state. The outcome is therefore ∞ , which is the best possible for the maximizer, and so we can assume that he will adopt this strategy.

As shown in [15], if $val(v, t') = \infty$ for some t', then $val(v, t) = \infty$ for all t and val(v, 1) can be found in $O(m + n \log n)$. In the remaining states, we can assume that maximizer states cannot be entered. This allows us to solve the minimizer and goal states as a sub-game first (which can be done in polynomial time since it is a

priced timed automata [15, 19]). The remaining maximizer states are also easy to solve in polynomial time once this has been done. Full details of the argument can be found in Appendix C.

Trees. The argument for trees is also fairly straightforward, in that the following lemma (see Appendix C) can easily be shown, using structural induction and how value functions are computed by the value iteration algorithm.

We will say that a line segment *L* is covered by a line or line segment *L'* if $L \subseteq L'$ and also extend the notion to sets, i.e. a set *S* is covered by a set *S'* if each element $L \in S$ is covered by some element $L' \in S'$ (which may depend on *L*).

Lemma 2. Consider a state s which is the root of a tree with k leaves, for some number k. Then, let L_s be the line segments of val(s, t). There exists a set L_k of k lines that covers L_s .

Because there can be at most $\frac{k(k-1)}{2}$ intersections of k lines, that is also a bound on the number of line segments of val(v, t). This, in turn, means that there are at most $O(n^3) = O(nk^2)$ many line segments for val(v, t) over all n states of the graph. Because an event point is the time coordinate of an end point of some line segment of val(v, t) for some state v, we therefore have at most $O(n^3)$ event points.

DAGs. To show that DAGs are in PSPACE, we will first argue that the denominator of each event point t^* and number val (v, t^*) for all v can be expressed in polynomial space. For a natural number c, we say that a fraction x is *c*-expressible if the denominator d of x is such that $d \cdot k = c$ for some natural number k. In Appendix C, we show the following lemma.

Lemma 3. Consider a SPTG on a DAG of depth h with integer holding rates. Let $R = \prod_{v_1, v_2 \in V | r(v_1) \neq r(v_2)} | r(v_1) - r(v_2) |$. Let v be some state at depth h_v and (x, y) some end point of a line segment of val(v, t). If $y = \infty$, then $val(v, t) = \infty$ and otherwise, if $y \neq \infty$, the numbers x and y are R^{h-h_v} -expressible.

We can find the set of states for which $val(v, t) = \infty$ in time $O(m + n \log n)$ by using techniques from [15]. Specifically, that paper shows that if $val(v, t') = \infty$ for some t' then $val(v, t) = \infty$ for all t, and that paper also shows how to find val(v, 1) in time $O(m + n \log n)$ for all v.

For the remaining states, note that R^{h-1} can be described in polynomial space, since it is a product of $\leq hn^2$ numbers, each of which are bounded by the largest holding rate. In turn, we can also bound the numerators as using at most polynomial space and thus all the numbers.

This, in turn, means that a variant of the event point iteration algorithm given in [15] (that does not store the end points of line segments of val(v, t), which is only used for the output) runs in polynomial space (see Appendix A for pseudo-code for the event point iteration algorithm), because it then stores only t^* and $val(v, t^*)$ for all v at any one point for some event point t^* . That can then find val(v, t') for some given v, t' by finding the value $val(v, t^*)$ for the smallest event point $t^* > t$ and how val(v, t) behaves between t^* and the next smaller event point (which is how the algorithm iterates over the event points). Thus, it can solve the decision question we are interested in. We give more details of this argument in Appendix C.

Games with holding rates $\{0, 1\}$. In [14], it was previously claimed (fixed in the latest arXiv version 6, arXiv:1404.5894v6) that an SPTG with holding rates $\{0, 1\}$ and integer costs can be solved in polynomial time because, it was claimed, such games would have only polynomially-many event points. Our results, however, show that this claim is incorrect: We show in Appendix J how to convert our examples with exponentially-many event points and holding rates $\{0, 1\}$ to have integer costs.

8 Open questions

While our results show that one-clock priced timed games and many special cases are PSPACE-hard, there are still a number of open questions.

The biggest open question for priced timed games is likely the complexity of two-clock priced timed games. That said, a number of other models related to priced timed games have been considered and there is often a jump in complexity when going from one clock to two or more clocks in those models, as we mentioned in the introduction. Also, many questions related to three or more clocks for priced timed games are undecidable [7, 10, 12]. This suggests that similar questions for the case of two clocks are also undecidable.

Besides that, we show that the complexity of priced timed games is PSPACE-hard. Previous work have shown them to be solvable in exponential time [15, 20], which does leave a gap. A possible way to resolve the question is to show a conjecture by [11]. If, as conjectured by [11], the number of iterations of the value iteration

algorithm is polynomial, the problem is PSPACE-complete, since DAGs are in PSPACE, as we show, and the value iteration algorithm in essence turns the game into a DAG with states polynomial in the number of iterations and the number of states of the game.

Let ℓ be the number of event points. We show $\ell \ge 2^{n/2}/2$. Previous work [15] has shown that $\ell \le 12^n$ for SPTGs. This means that $\ell = 2^{\Theta(n)}$, but this is quite a wide gap, and one could work on making it smaller.

We have shown that priced timed games on DAGs with one clock are PSPACE-complete, but the best result for DAGS with more clocks [1] is exponential. For DAGs the results for more clocks seems similar to the one clock case though: The value iteration algorithm runs in exponential time (see [1] for the upper bound on more clocks, and we show the lower bound for one clock). There is an exponential number of areas (called event points for one clock) where the strategy should change (see [1] for more clocks, we have the lower bound for one clock and the upper bound for one clock is in [15, 20]). Does our PSPACE upper bound generalise to more clocks?

While we resolve several special cases of one-clock priced timed games, a number are still open:

- *Constant pathwidth.* We show that each member of our family that has exponentially many event points has pathwidth 3, but no computational-complexity hardness is shown and it is plausible that they are easier than the general case.
- *Pseudo-polynomial time algorithm for costs.* Our constructions use costs that double as we double the number of event points. To avoid the lower bounds, one could consider pseudo-polynomial time algorithms.
- *A player with few states.* Our PSPACE-hard construction has a nearly equal number minimizer and maximizer states. On the other hand, the for automata (i.e., when only one player has states) the corresponding problem is in NL [19]. Can one design fast algorithms for the case where one player only has a few states? Here, few could mean either constant or one could do a parametrized analysis.
- *Very limited graph width.* We show hardness for games with treewidth, cliquewidth and rankwidth three, but the cases of lower treewidths, cliquewidths and rankwidths are still open (apart from trees, which we have shown in Section 7 can be solved in polynomial time).

References

- Rajeev Alur, Mikhail Bernadsky, and P. Madhusudan. Optimal reachability for weighted timed games. In Proc. of ICALP, pages 122–133, 2004.
- [2] Rajeev Alur, Salvatore La Torre, and George J. Pappas. Optimal paths in weighted timed automata. In Proc. of HSCC, pages 49–62, 2001.
- [3] Gerd Behrmann, Agnès Cougnard, Alexandre David, Emmanuel Fleury, Kim G. Larsen, and Didier Lime. Uppaal-tiga: Time for playing games! In *Proc. of CAV*, pages 121–125, 2007.
- [4] Gerd Behrmann, Ansgar Fehnker, Thomas Hune, Kim Larsen, Paul Pettersson, Judi Romijn, and Frits Vaandrager. Minimum-cost reachability for priced time automata. In *Proc. of HSCC*, pages 147–161, 2001.
- [5] Patricia Bouyer. Weighted timed automata: Model-checking and games. *Electronic Notes in Theoretical Computer Science*, 158:3 17, 2006.
- [6] Patricia Bouyer, Thomas Brihaye, Véronique Bruyère, and Jean-François Raskin. On the optimal reachability problem of weighted timed automata. *Formal Methods in System Design*, 31(2):135–175, 2007.
- [7] Patricia Bouyer, Thomas Brihaye, and Nicolas Markey. Improved undecidability results on weighted timed automata. *Information Processing Letters*, 98(5):188 194, 2006.
- [8] Patricia Bouyer, Franck Cassez, Emmanuel Fleury, and Kim G. Larsen. Optimal strategies in priced timed game automata. In *Proc. of FSTTCS*, pages 148–160, 2004.
- [9] Patricia Bouyer, Franck Cassez, Emmanuel Fleury, and Kim G. Larsen. Synthesis of optimal strategies using hytech. *Electronic Notes in Theoretical Computer Science*, 119(1):11 31, 2005.
- [10] Patricia Bouyer, Samy Jaziri, and Nicolas Markey. On the value problem in weighted timed games. In *Proc. of CONCUR*, pages 311–324, 2015.
- [11] Patricia Bouyer, Kim G. Larsen, Nicolas Markey, and Jacob Illum Rasmussen. Almost optimal strategies in one clock priced timed games. In Proc. of FSTTCS, pages 345–356, 2006.
- [12] Thomas Brihaye, Véronique Bruyère, and Jean-François Raskin. On optimal timed strategies. In Proc. of FORMATS, pages 49–64, 2005.
- [13] Thomas Brihaye, Gilles Geeraerts, Axel Haddad, Engel Lefaucheux, and Benjamin Monmege. Simple priced timed games are not that simple. In *Proc. of FSTTCS*, pages 278–292, 2015.
- [14] Thomas Brihaye, Gilles Geeraerts, Shankara Narayanan Krishna, Lakshmi Manasa, Benjamin Monmege, and Ashutosh Trivedi. Adding negative prices to priced timed games. In *Proc. of CONCUR*, pages 560–575, 2014.
- [15] Thomas Dueholm Hansen, Rasmus Ibsen-Jensen, and Peter Bro Miltersen. A faster algorithm for solving one-clock priced timed games. In Proc. of CONCUR, pages 531–545, 2013.
- [16] Marcin Jurdziński and Ashutosh Trivedi. Reachability-time games on timed automata. In Proc. of ICALP, pages 838–849, 2007.
- [17] Leonid Khachiyan, Endre Boros, Konrad Borys, Khaled Elbassioni, Vladimir Gurvich, Gabor Rudolf, and Jihui Zhao. On short paths interdiction problems: Total and node-wise limited interdiction. *Theory of Computing Systems*, 43(2):204–233, 2008.
- [18] Salvatore La Torre, Supratik Mukhopadhyay, and Aniello Murano. Optimal-reachability and control for acyclic weighted timed automata. In Proc. of IFIP 17th World Computer Congress – TC1 Stream, pages 485– 497, 2002.
- [19] F. Laroussinie, N. Markey, and Ph. Schnoebelen. Model checking timed automata with one or two clocks. In Proc. of CONCUR, pages 387–401, 2004.
- [20] Michal Rutkowski. Two-player reachability-price games on single-clock timed automata. In *Proc. of QAPL*, pages 31–46, 2011.
- [21] Ashutosh Trivedi. Competitive Optimisation on Timed Automata. PhD thesis, University of Warwick, 2011.

A Two known algorithms for OCPTGs

In this section we describe two known algorithms that we will use in our analysis. There first algorithm iterates over how many steps one is allowed to take before the game is over. The second algorithm iterates over the event points of the game.

The value iteration algorithm. A variant of the algorithm that iterates over how many steps one is allowed to take before the game is over is used for many classes of games and is typically called the *value iteration algorithm*. The algorithm was defined and shown correct independently by [1,8]. The algorithm, given a game *G*, is based on defining the notion of a finite-horizon game G^k , where *k* is some natural number. In G^k , the outcome is ∞ if more than *k* steps are taken. This definition allows one to find val (v, t, G^k) easily from the value functions for its successors in G^{k-1} (because, when entering the successors, one less step is left). For a piecewise linear function f(t), where $t \in [0, 1]$ let L(f(t)), be the set of end points of line segments of f(t). The function upper (resp. lower) envelope of a set of functions, i.e. basically max (resp. min), but for functions. Formally, let $f_1, \ldots, f_\ell : [0, 1] \to \mathbb{R}$, for some number ℓ , then

$$upper(f_1, \ldots, f_\ell)(x) = \max(f_1(x), \ldots, f_\ell(x))$$

and

$$lower(f_1, \ldots, f_\ell)(x) = \min(f_1(x), \ldots, f_\ell(x))$$

For a fixed *i* and *x*, the number $f_i(x)$ is omitted from the max or min, if it is undefined and in turn the functions upper, lower are undefined at *x* if all of $f_i(x)$ are. Also, given two points (x, y), (x', y'), we let (x, y) - (x', y') be the line between them. We give pseudo-code for the algorithm in Algorithm 1. As shown by [11],

$$\lim_{k \to \infty} \operatorname{val}(v, t, G^k) = \operatorname{val}(v, t, G).$$

```
Algorithm 1: Value iteration algorithm
```

```
Result: val(v, t, G^k) for all v, t
for v \in V do
     if v is a goal state then
       \operatorname{val}(v, t, G^0) = 0
     else
      \operatorname{val}(v, t, G^0) = \infty
     end
end
for (k' \leftarrow 1; k' \le k; k' \leftarrow k' + 1) do
     for v \in V do
          if v is a goal state then
             \operatorname{val}(v, t, G^{k'}) = 0;
           else
                S \leftarrow \emptyset;
                for (v, u) \in E do
                      S \leftarrow S \cup \{ \operatorname{val}(u, t, G^{k'}) + c((v, u)) \};
                      for (x, y) \in L(val(u, t, G^{k'}) + c((v, u))) do
                       S \leftarrow S \cup \{(0, y + r(v)x) - (x, y)\};
                     end
                end
                if v \in V_1 then
                  \operatorname{val}(v, t, G^{k'}) = \operatorname{lower}(S);
                 else
                  \operatorname{val}(v, t, G^{k'}) = \operatorname{upper}(S);
                end
           end
     end
end
```

The event point iteration algorithm. The second algorithm iterates over the event points. The algorithm was given and shown correct by [15]. In particular, given an event point t' and val(v, t') for all v, it finds the largest event point t'' < t' and val(v, t'') for all v. This is done using that if one starts waiting at time t'', then one waits until time at least t'. Also, val(v, 1) is easy to find for all v, since one cannot wait any more and the game turns in to a priced game. As shown by [17], such games can be solved in $O(m + n \log n)$ time, using an algorithm similar to Dijkstra's shortest path algorithm. The edge costs in the following priced games are lexicographic ordered pairs (but we omit the second component if it is 0). To give pseudo-code for the algorithm, for an SPTG G and a function $f : V \to \mathbb{R}_+$, let PG(G) be the priced game with the same states and edges as G and let PG(G, f) be the extension of PG(G), that, for all v has an edge (v, g) of cost f(v) where g is a goal state. To define a piecewise-linear function, one just needs to define the set of end points of line segments. Therefore, to define val(v, t), we will just define L(val(v, t)), i.e. the end points of line segments of val(v, t). We give pseudo-code for the algorithm in Algorithm 2 (the number t^* becomes in turn each of the event points, starting from the last at 1, and ending with the first at 0).

Algorithm 2: Event point iteration algorithm

```
Result: val(v, t) for all v, t
Solve PG(G);
t^* \leftarrow 1;
for v \in V do
     L(val(v, t)) \leftarrow \{(1, val(v, PG(G)))\};
     f(v) \leftarrow (val(v, PG(G)), r(v));
end
while t^* \ge 0 do
     Solve PG(G, f);
     d \leftarrow t^*;
     for (v, u) \in E do
           (x, y) \leftarrow \operatorname{val}(v, \operatorname{PG}(G, f));
           (x', y') \leftarrow val(u, PG(G, f)) + (c((v, u)), 0);

if v \in V_1 and y' < y and x' > x and d > (x' - x)/(y - y') then

d \leftarrow (x' - x)/(y - y');
           end
           if v \in V_2 and y' > y and x' < x and d > (x - x')/(y' - y) then
            d \leftarrow (x - x')/(y' - y);
           end
     end
     for v \in V do
           (x, y) \leftarrow \operatorname{val}(v, \operatorname{PG}(G, f));
           L(val(v, t)) \leftarrow L(val(v, t)) \cup \{(t^* - d, x + yd)\};
           f'(v) \leftarrow (x + yd, r(v));
     end
      f \leftarrow f';
     t^* \leftarrow t^* - d:
end
```

B Exponentially-many event points

In this section we provide the technical details and proofs for our basic construction with exponentially-many event points.

Consider the following graph *G*. The graph is divided into levels, with two states per level. We will divide the states into left and right states. For all *i*, the left state of level *i* is v_{ℓ}^i and the right state is v_r^i . On level 0, the left state, v_{ℓ}^0 , is the goal state and the right state, v_r^i , is a maximizer state with holding rate 1. The state v_r^i has an edge to v_{ℓ}^0 of cost 0. For all $i \ge 1$, at level *i*, the left state, v_{ℓ}^i is a minimizer state of holding rate 1 and the right state, v_r^i is a maximizer state of holding rate 1 and the right state, v_{ℓ}^i is a maximizer state of holding rate 1 and the right state, v_{ℓ}^i is a maximizer state of holding rate 0. Each node $v \in \{v_{\ell}^i, v_r^i\}$ has an edge to v_{ℓ}^{i-1} of cost 2^{-i} and an edge to v_{ℓ}^{i-1} of cost 0.

We will in this section argue that G has 2^n many event points.

Lemma 4. The value function for each node at level *i* consists of 2^i line segments, each of duration (in time) 2^{-i} , with slope alternating between 0 and -1. The first line segment of $val(v_{\ell}^i, t)$ has slope 0 and starts at value $1 - 2^{-i}$ and the first line segment of $val(v_r^i, t)$ has slope -1 and starts at value 1. Furthermore, $val(v_{\ell}^i, t) + 2^{-i-1}$ intersects 2^{i+1} times with $val(v_r^i, t)$ on a line *L* with slope -1/2, starting at $1 - 2^{-i-1}$. More precisely, the intersections are at time $t = 2^{-i-2} + k \cdot 2^{-i-1}$, for $k \in \{0, \ldots, 2^{i+1} - 1\}$. Finally, at time $k \cdot 2^{-i-1}$, for $k \in \{0, \ldots, 2^{i+1} - 1\}$, we have that $|val(v_{\ell}^i, t) + 2^{-i-1} - val(v_r^i, t)| = 2^{-i-1}$

Proof. The proof will be by induction in the level.

The base case, level 0. We see that the value function for v_{ℓ}^0 (being a goal state) is 0, satisfying the statement. The optimal strategy in state v_r^0 is to wait until time 1 and then move to goal. At time *t*, we have t - 1 duration left, costing t - 1. Thus, the value falls from 1 at time 0 to 0 at time or, equivalently, $val(v_r^0, t) = 1 - t$. Thus, satisfying the lemma statement.

The induction case, level *i*. By induction, we have the lemma statement for level *i* and needs to show it for level *i* + 1, for some $i \ge 0$. Let $f_{\ell}(t) = \operatorname{val}(v_{\ell}^{i}, t) + 2^{-i-1}$ and let $f_{r}(t) = \operatorname{val}(v_{r}^{i}, t)$ for all *t*.

The value function

 $\operatorname{val}(v_{\ell}^{i}) = \operatorname{lower}(\operatorname{val}(v_{\ell}^{i}) + 2^{-i-1}, \operatorname{val}(v_{r}^{i})) = \operatorname{lower}(f_{\ell}(t), f_{r}(t))$

and the value function

$$\operatorname{val}(v_r^i) = \operatorname{upper}(\operatorname{val}(v_\ell^i) + 2^{-i-1}, \operatorname{val}(v_r^i)) = \operatorname{upper}(f_\ell(t), f_r(t))$$

Because of (1) the alternations of slopes 0 and -1, (2) them starting with different slopes; and (3) each line segment having equal duration (of 2^{-i}), we see that at all times (except for the ends of the line segments at time $k2^{-i}$ for some integer k), one of the value functions $val(v_{\ell}^{i})$ and $val(v_{r}^{i})$ have slope -1 and the other has slope 0.

We will use the following claim to show the lemma.

Claim 1. For each $k \in \{1, ..., 2^i\}$, we have the following:

- 1. The values of the functions $f_{\ell}(t_k)$ and $f_r(t_k)$ at time $t_k := k \cdot 2^{-i} 2^{-i-1}$ are equal (and are otherwise different between time $(k 1)2^{-i}$ and $k2^{-i-1}$), i.e. the functions k-th line segment intersect in the middle.
- 2. Also, at time $t'_k := k \cdot 2^{-i}$, we have that $|f_r(t'_k) f_\ell(t'_k)| = 2^{-i-1}$, i.e the functions differ by 2^{-i-1} , at the end of the line segments, when the slopes alternate (it is also the case at time 0).

Proof. We will show the claim by induction in k. First, k = 1. By induction in i, we have that $f_{\ell}(t)$ starts at $1 - 2^{-i} + 2^{-i-1} = 1 - 2^{-i-1}$ and in the first line segment, of duration 2^{-i} , it has slope 0. On the other hand, $f_r(t)$ starts at 1 and for the first line segment, of duration 2^{-i} , it has slope -1. Thus, at time $2^{-i-1}(=t_1)$ they intersect, as wanted. Also, $f_{\ell}(t'_1) = 1 - 2^{-i-1}$ and $f_r(t'_1) = 1 - 2^{-i}$, for $t'_1 = 2^{-i}$. Thus, $|f_r(t'_1) - f_{\ell}(t'_1)| = 2^{-i-1}$.

as wanted. Also, $f_{\ell}(t_1') = 1 - 2^{-i-1}$ and $f_r(t_1') = 1 - 2^{-i}$, for $t_1' = 2^{-i}$. Thus, $|f_r(t_1') - f_{\ell}(t_1')| = 2^{-i-1}$. Next, consider $k \ge 2$. By induction in k, we have that $|f_r(t_{k-1}') - f_{\ell}(t_{k-1}')| = 2^{-i-1}$ and that the function $f_{\ell}(t)$ intersected with $f_r(t)$ at time $t_{k-1} = t_{k-1}' - 2^{-i-1}$. At time t_{k-1}' (by induction in i), the slopes of $f_{\ell}(t)$ and $f_r(t)$ alternate. Because the two functions intersected in the middle of the last line segment, the function with least (resp. highest) value must have slope 0 (resp. -1) in the next line segment. They therefore intersect after a duration of 2^{-i-1} into the line segment, i.e. at time $t_{k-1}' + 2^{-i-1}(=t_k)$ and differ by 2^{-i-1} after a duration 2^{-i} (which is also the duration of the line segment), i.e at time $t_{k-1}' + 2^{-i}(=t_k')$, as wanted.

Because of the use of lower, resp. upper in the above definition of the value function for v_{ℓ}^{i} , resp. v_{r}^{i} , the first part of the lemma follows from the first part of the claim. The second part of the lemma (about the first line segment), follows from that (1) $f_{\ell}(t) \leq f_{r}(t)$ until time 2^{-i-1} , (2) that the first line segment of $f_{\ell}(t)$ has slope 0 and starts at value $1 - 2^{-i} + 2^{-i-1} = 1 - 2^{-i-1}$; and (3) that the first line segment of $f_{r}(t)$ has slope -1 and starts at value 1. All three statements comes from induction in *i*, but (1) also uses that the functions first intersect at time 2^{-i-1} , which comes from the claim. The third and fourth part of the lemma also comes from the claim. The lemma thus follows from the claim.

The lemma implies the following theorem as a corollary:

Theorem 1. There is a family of simple priced time games that have exponentially many event points.

B.1 Inapproximability with few change points

We will in this section argue that a strategy for the minimizer (resp. maximizer) such that if there exists a duration $[x \cdot 2^{-k+1}, (x+1) \cdot 2^{-k+1})$, for some integer k, x in which there are no strategy change points, then the strategy is not ϵ -optimal for $\epsilon < 2^{-k}$ when starting in v_{ℓ}^k (resp. v_r^k). In particular, such a duration exists if there are $< 2^{k-1}$ many strategy change points in the strategy or if there exists any duration of length 2^{-k+2} without strategy change points.

The argument is nearly identical to the one in Section 3.1, but instead of referencing Figure 1, it uses Lemma 4.

Thus, consider towards contradiction that $\epsilon < 2^{-k}$ and that we have an ϵ -optimal minimizer strategy with no strategy change points in $D = [x \cdot 2^{-k+1}, (x+1) \cdot 2^{-k+1}]$ for some integer x. Let $a = x \cdot 2^{-k+1}$ and $b = (x+1) \cdot 2^{-k+1}$. Thus, D = [a, b). Since there are no strategy change points in D, minimizer has only three options for the duration of D: Always go to v_{ℓ}^{k-1} , always go to v_{r}^{k-1} or wait until the end of D and then possible do something else. If he waits, the outcome, for play starting at time a is $\geq \operatorname{val}(v_{\ell}^{k}, b) + 2^{-k+1}$ (because at best the minimizer starts playing optimally thereafter), while $\operatorname{val}(v_{\ell}^{k}, a) = \operatorname{val}(v_{\ell}^{k}, b) + 2^{-k+1}/2$, since in the first half, the slope is 0 and in the last half it is -1, by Lemma 4. The strategy is therefore not ϵ -optimal, since $\epsilon < 2^{-k} = 2^{-k+1}/2$. Alternately, if we always go to state v_{ℓ}^{k-1} (and pay the cost of 2^{-k}) or state v_{r}^{k-1} : We have that $|\operatorname{val}(v_{\ell}^{k-1}, t)+2^{-k}-\operatorname{val}(v_{r}^{k-1}, t)| = 2^{-k}$, by Lemma 4 for $t \in \{a, b\}$, but which one is smaller differs. Thus, at either t = a or $t = b - (2^{-k} - \epsilon)/2$ (the adjustment is because there might be a change point at b) the outcome we get in v_{ℓ}^{k} differs from $\operatorname{val}(v_{\ell}^{k}, t)$ by at least $2^{-k} - (2^{-k} - \epsilon)/2 = \frac{2^{-k+\epsilon}}{2}$ (atleast because minimizer need not play optimally after leaving v_{ℓ}^{k}) - the differences in outcome between going to v_{ℓ}^{k-1} and v_{r}^{k-1} changes linearly at all times because of Lemma 4. The strategy is therefore not ϵ -optimal, since $\epsilon < 2^{-k}$.

The argument for the maximizer is symmetric and uses v_r^k instead of v_ℓ^k , but if the maximizer waits during D, the outcome for starting at time a is $\leq \operatorname{val}(v_\ell^k, b)$, because v_r^k has a holding rate of 0. Still $\operatorname{val}(v_\ell^k, a) = \operatorname{val}(v_\ell^k, b) + 2^{-k+1}/2$ and the strategy is not ϵ -optimal.

We get the following lemma.

Lemma 1. There is a family of simple priced time games in which every ϵ -optimal strategy with $\epsilon < 1/2^k$ uses 2^{k-1} change points.

C Upper bounds for trees and undirected graphs

In this section, we will argue that there are few event points (i.e. at most polynomial many) in SPTGs that are either trees or undirected graphs. Recall that the event point iteration algorithms runs in time $O(|E|(m+n\log n))$, where *E* is the set of event points.

We will say that a line segment *L* is covered by a line or line segment *L'* if $L \subseteq L'$ and also extend the notion to sets, i.e. a set *S* is covered by a set *S'* if each element $L \in S$ is covered by some element $L' \in S'$ (which may depend on *L*).

Lemma 2. Consider a state s which is the root of a tree with k leaves, for some number k. Then, let L_s be the line segments of val(s, t). There exists a set L_k of k lines that covers L_s .

Proof. The proof is by structural induction in the tree-structure. Consider a leaf *s*. Either, it is a goal state or not. If it is then val(s, t) = 0 and otherwise $val(s, t) = \infty$. In either case, they form a (horizontal) line, satisfying the statement.

Next, consider an inner node v of the tree, with children c_1, \ldots, c_ℓ such that c_i can be covered by a set of k_i lines, which is also a lower bound on the number of leaves below c_i . No matter if it is a maximizer or minimizer state, we have that val(v, t) is an upper/lower envelope of some functions, according to the value iteration algorithm. We can split the upper/lower envelope into some sets and then first apply the upper/lower envelope on the set of results for each set. This will still give the same result.

The sets $C = \{C_1, \ldots, C_\ell\}$ are the value function and the corresponding line segments for each of the successors. Fix an *i*. It is clear that lower/upper envelope of C_i is a piecewise linear function with at most as many pieces as the function $val(c_i, t)$ and since $val(c_i, t)$ could be covered with k_i lines before, then the upper/lower envelope of the set can be covered by k_i lines now (or fewer). This is because there is an added line segment for each event point and they are parallel. Thus, then a line segment is left it can never be reentered, because we must have entered a better line segment in-between and we could then just continue on that instead. Let the set that covers the upper/lower envelope of C_i be L_i . As a side remark, we do not necessarily have that L_i is the set that covers $val(c_i, t)$, because the additional line segments might require us to change some lines.

If we have a set of lines L_i that can cover each of the sets on their own, then the union L of them can cover the lower/upper envelope, i.e. L can cover val(v, t). Note that there are at atleast $k = \sum_{i=1}^{\ell} k_i$ leaves under v(because there were at least k_i leaves under c_i and the leaves must be disjoint since the graph is a tree) and the size of L is at most k.

Theorem 6. In a SPTG that forms a tree, there are at most $O(n^3)$ many event points

Proof. According to Lemma 2, each state is made up of a subset of at most *n* lines. There can be at most $\frac{n(n-1)}{2} = O(n^2)$ intersections of *n* lines.

The next lemma can especially be applied on undirected graphs.

Lemma 3. Consider a SPTG on a DAG of depth h with integer holding rates. Let $R = \prod_{v_1, v_2 \in V | r(v_1) \neq r(v_2)} | r(v_1) - r(v_2) |$. Let v be some state at depth h_v and (x, y) some end point of a line segment of val(v, t). If $y = \infty$, then $val(v, t) = \infty$ and otherwise, if $y \neq \infty$, the numbers x and y are R^{h-h_v} -expressible.

Proof. We have that minimizer will never, in an optimal strategy, from a state *s* such that $val(s, t) \neq \infty$ (it is easy to see that $val(s, t') = \infty$ for some *t'* iff $val(s, t) = \infty$ for all *t*), take an edge to a maximizer state. This is because if he did so, the maximizer could just immediately move back to *s* and there play would never reach goal. Thus, we can remove all such edges. Now, the set of minimizer states forms a component, which we can solve first. Because only 1 player has states in the component, it can be solved as a one player game, and such has at most a polynomial number of event points.

Next, there are two kinds of maximizer states s', those with edges to another maximizer state s'' and those without. If $(s', s'') \in E$, then $(s'', s') \in E$ by the assumption of the graph. Thus, the maximizer can just move back and forth between the states forever and thus $val(s', t) = val(s'', t) = \infty$. Otherwise, if the maximizer only have edges to minimizer states, we can see, following the value iteration algorithm, that it is the upper envelope of a polynomial number of line segments. Upper envelopes of line segments form a Davenport-Schinzel sequence of order 3, which implies that, if you have n line segments, then the output consists of at most $2n\alpha(n) + O(n)$ line segments, where α is the inverse of the Ackermann function - α is much slower growing than e.g. log. Thus, we see that we have at most a polynomial number of event points.

D PSPACE upper bound for DAGs

In this section, we show that DAGs can be solved in polynomial space, by arguing that, for each state v, each end point of a line segment of val(v, t) is a pair with at most polynomially many bits.

For a natural number *c*, we say that a fraction *x* is *c*-expressible if the denominator *d* of *x* is such that $d \cdot k = c$ for some natural number *k*. We trivially see that if *p*, *q* are *c*-expressible and *r c'*-expressible, then p - q and p + q are *c*-expressible and $p \cdot r$ is $(c' \cdot c)$ -expressible for all natural numbers *p*, *q*, *r*, *c*, *c'*. Also, if a number is *c*-expressible, then it is also $(c \cdot k)$ -expressible for all natural numbers *k*.

Lemma 5. Consider a SPTG on a DAG of depth h with integer holding rates. Let $R = \prod_{v_1, v_2 \in V | r(v_1) \neq r(v_2)} | r(v_1) - r(v_2)|$. Let v be some state at depth h_v and (x, y) some end point of a line segment of val(v, t). If $y = \infty$, then $val(v, t) = \infty$ and otherwise, if $y \neq \infty$, the numbers x and y are R^{h-h_v} -expressible.

Proof. We will show the statement using structural induction and consider how the value iteration algorithm computes the function.

First, for the leaves, which are at depth *h*. Either the leaf v is a goal state or not. If so, then val(v, t) = 0 and otherwise, val $(v, t) = \infty$. In either case, the statement is satisfied, in the former case, because the only end points are (0, 0), (1, 0) and all those are $R^0 = 1$ -expressible.

Next, consider a non-leaf node v of height h_v , with successors c_1, \ldots, c_k . By structural induction, we have that for each i, each end point (x_i, y_i) of a line segment of $val(v_i, x)$ are R^{h-h_v-1} . The -1 is because they are at a depth 1 larger.

First of all, the val(v, t) is either always ∞ or never ∞ . To see this consider first that v is a maximizer state. Either one of c_1, \ldots, c_k is such that val $(c_i, t) = \infty$ or not. In the first case, val $(v, t) = \infty$ and in the second, by definition of upper and that each line segment has bounded end points, we have that val(v, t) is finite. Otherwise, if v is a minimizer state, then either all of c_1, \ldots, c_k is such that val $(c_i, t) = \infty$ or not. In the first case, val(v, t) is finite. Otherwise, if v is a minimizer state, then either all of c_1, \ldots, c_k is such that val $(c_i, t) = \infty$ or not. In the first case, val $(v, t) = \infty$ and in the second, by definition of lower and that each line segment has bounded end points, we have that val(v, t) is finite.

To show the lemma we thus just need to consider the case where $y \neq \infty$. In that case, each line segment of $val(c_i, t)$ or the additional line segments in L_i has a slope corresponding to minus some holding rate and starts in

an end point of some line segment of $val(c_i, t)$ for some *i* and goes towards the left. Fix two such line segments, defined from end point (x_i, y_i) and slope $-r_i$, for $i \in \{1, 2\}$. They can potentially generate a new end point of a line segment in val(v, t), at the intersection of the two line segments (the upper and lower envelope of the line segments can trivially not contain other new end points of line segments). We consider the case when $x_1 \ge x_2$ and the other case is symmetric. We see that the line segment starting in (x_1, y_1) is going through $(x_2, y_1 + r_1(x_1 - x_2))$. We let $y' = y_1 + r_1(x_1 - x_2)$. If $y' = y_2$, then the line segments intersect in (x_2, y_2) . We have by induction that x_2, y_2 are such that their denominator *d* satisfies that $c \cdot d = R^{h-h_v-1}$ for some integer *c* and thus satisfies the statement. If $y' < y_2$ and $r_2 \ge r_1$ or $y' > y_2$ and $r_2 \le r_1$, then line segments intersect in (x, y) where $x = |y' - y_2|/|r_1 - r_2|$ and $y = (x_2 - x)r_2 + y_2(= (x_2 - x)r_1 + y')$.

First, observe that $y' = y_1 + r_1(x_1 - x_2)$ is R^{h-h_v-1} -expressible, because each of y_1, x_1, x_2 are and r_1 is some integer and thus 1-expressible. Next, $x = |y' - y_2|/|r_1 - r_2|$ is R^{h-h_v} -expressible, because y', y are R^{h-h_v-1} -expressible and $1/|r(v_1) - r(v_2)|$ is R-expressible. Finally, $y = (x_2 - x)r_2 + y_2$ is R^{h-h_v} -expressible, because x_2, y_2 are R^{h-h_v-1} -expressible and thus R^{h-h_v} -expressible, x is R^{h-h_v} -expressible and r_2 is some integer and thus 1-expressible.

Theorem 7. Consider an SPTG on a DAG with integer holding rates. Then DecisionSPTG is in PSPACE.

Proof. We will first argue that for each event point t' and state v, we have that val(v, t') is R^h -expressible. Fix a state v and a event point t'. An event point is the x-coordinate of an end point of a line segment of val(v', t) and, by Lemma 5, event points are therefore R^h -expressible. The number val(v, t') is on some line segment of val(v, t), starting from some end point of a line segment (x, y) which is R^h -expressible and having slope -r for some holding rate r. Thus, $x \ge t'$ and hence val(v, t') = (t' - x)r + y. Note that t', x, y are R^h -expressible and r, being some holding rate, is 1-expressible. Thus, val(v, t') is R^h -expressible.

The event point iteration algorithm, given an event point t' and val(v, t') for all v, finds the next smaller event point t'' and val(v, t'') for all v. and finally outputs all of these numbers as the value function. To solve the DecisionSPTG problem with t^* as input time and v as input state (i.e. we want to find $val(v, t^*)$), we then use a variant of the event point iteration algorithm that iterates over the event points, but simply deletes the values from previous iterations, until the iteration in which we have the smallest event point $t' \ge t^*$ and then finds $val(v, t^*)$ from that.

We have that val(v', t') are R^h -expressible as shown above. Let M be the largest holding rate (which requires linear space). For obvious reasons, the nominator of t' is smaller than its denominator (or equal, but only in case t' = 1). By the event point iteration algorithm, we see that $val(v, 0) \leq val(v, 1) + M$ for all v. Also, $val(v, 0) \geq val(v, t)$ for all t. And finally, $val(v, 1) \leq n \cdot W$ (unless $val(v, 1) = \infty$), where W is the biggest weight, since it is the cost of some acyclic path in the graph from v to a goal node. Hence, the nominator of val(v, t')Hence, the nominator of val(v, t') can at most be $n \cdot W + M$ times the denominator (which was R^h -expressible). Thus, each of the 2n + 2 numbers (i.e. nominator and denominator) is bounded by $(n \cdot W + M)R^h$. We see, by definition, that R has at most n^2 factors, each of which are at most M. Hence, we need at most $h \cdot n^2 \cdot \log_2(M)$ bits to write down R^h and thus any denominator of a R^h -expressible number in each iteration. Each of the 2n + 2numbers thus takes up at most $\log_2(n \cdot W + M) + h \cdot n^2 \cdot \log_2(M)$ many bits, which is polynomial in the input size.

In the last iteration (i.e. the one where we output val (v, t^*)), we have an event point $t' \ge t^*$ and the next event point $t'' < t^*$. We have that val (v, t^*) is then val $(v, t') + r \cdot (t' - t^*)$ for the holding rate r of that line segment of val(v, t). We see that this computation can be done in polynomial space, since val(v, t'), t' fits in polynomial space and r, t^* , being explicitly in the input, takes at most linear space.

In conclusion, the above described variant of the event point iteration algorithm runs in PSPACE and solves DecisionSPTG. $\hfill \square$

E A helpful lemma

Before giving our lower bound constructions, we state following useful lemma. The intuition behind it was also an important part of the proof in [11] that one clock priced timed games have a value.

Lemma 6. In a minimizer state s with $r(s) = \max_{v} r(v)$, the minimizer can always avoid waiting, i.e.

$$\operatorname{val}(s,t) = \min_{\upsilon \in V \mid (s,\upsilon) \in E} (\operatorname{val}(\upsilon,t) + c((s,\upsilon))).$$

Similarly, in a maximizer state with holding rate 0, the maximizer can always avoid waiting, i.e.,

$$\operatorname{val}(s,t) = \max_{v \in V \mid (s,v) \in E} (\operatorname{val}(v,t) + c((s,v))).$$

Proof. We consider the case with a maximizer state of holding rate 0 and the argument for minimizer states (with holding rate $r(s) = \max_{v} r(v)$) is similar.

The argument is based on the two algorithms described in Appendix A. We have from the value iteration algorithm (Algorithm 1) that val(s, t) is the upper envelope of a set of functions, some that corresponds to waiting and some that corresponds to going to a successor. However, the waiting line segments cannot be above the value function of the successor that spawned it. This is because each line segment has slope at least 0 (by Algorithm 2).

F Encoding formulas

This section is intended to serve as a link between our exponentially lower bound, in the previous section and our NP and CONP hardness proof in the next. In essence, we will use our exponential lower bound to encode the variables in SAT/Tautology and then later TQBF.

Assignment time interval. For the set of booleans $B = \{b_1, \ldots, b_n\}$, an assignment A is a map from B to $\{0, 1\}$ (or false and true). For an assignment A, we define an interval of times T^A , where $t \in T^A$ iff, for all $i \in [n]$, the *i*-th bit of *t* after the comma, t_i , is $A(b_i)$ and there exists some j > n, such that $t_j \neq 1$ (this latter requirement is for formal reasons, since e.g. 0.11... = 1 in binary by definition of the reals). Note that each time $t \neq 1$ is mapped to an assignment (t = 1 is not mapped to any assignment).

- t_s^A . We let t_s^A be the first $t \in T^A$, i.e. $t \in T^A$ and $t_{s,i}^A = A(b_i)$, for $i \in [n]$ and $t_j = 0$ for $j \ge n + 1$.
- t_m^A . We let t_m^A be the middle $t \in T^A$, i.e. $t \in T^A$ and $t_{s,i}^A = A(b_i)$, for $i \in [n]$, $t_{n+1} = 1$ and $t_j = 0$ for $j \ge n+1$.
- t_e^A . We let t_e^A be the last $t \in T^A$, i.e. $t \in T^A$ and $t_{s,i}^A = A(b_i)$, for $i \in [n]$ and $t_j = 1$ for $j \ge n + 1$ (it is equal to $t_s^{A'}$, where A' is the "next" assignment, by definition of reals).

Definition of function encoding. We will encode functions using two numbers, a *value* v and a *offset* v'. We have two encodings, *straight encoding* and *reverse encoding* (that depends on v, v' and the set of variables it is over, the latter because it changes the duration of an assignment). Straight is used for exists, such as SAT and in exists alternations of TQBF and reverse encoding is used for for all, such as Tautology and for all alternations of TQBF. We will then convert from one to the other as a part of our PSPACE-hardness proof.

For a boolean function F (in particular (quantified) boolean formulas) and an assignment A to its variables, we write F(A) for the boolean the function evaluates to when the variables are assigned according to assignment A.

Definition 1 (Straight encoding). A state s encodes a boolean function F under straight encoding iff

(S1) $\forall t$ we have that

$$val(s, t) \in [v - t/2, v + v' - t/2];$$

(S2) $\forall A \text{ s.t. } F(A) \text{ is false, we have that}$

$$\forall t \in t^A : \operatorname{val}(s, t) = \upsilon - t/2.$$

(S3) $\forall A \text{ s.t. } F(A) \text{ is true, we have that } \exists t \in t^A$:

$$\operatorname{val}(s, t) = v + v' - t/2; \quad and$$
$$\operatorname{val}(s, t_s^A) = \operatorname{val}(s, t_s^A) = v - t/2;$$

Definition 2 (Reverse encoding). A state s encodes a boolean function F under reverse encoding iff

(R1) $\forall t$ we have that

 $val(s, t) \in [v - v' - t/2, v - t/2];$

(R2) $\forall A \text{ s.t. } F(A) \text{ is true, we have that}$

 $\forall t \in t^A : \operatorname{val}(s, t) = \upsilon - t/2;$

(R3) $\forall A \text{ s.t. } F(A) \text{ is false, we have that } \exists t \in t^A$:

 $\operatorname{val}(s, t) = v - v' - t/2; \quad and$ $\operatorname{val}(s, t_s^A) = \operatorname{val}(s, t_s^A) = v - t/2;$

Since the encodings are so similar, we will at times be able to prove results for both variants at the same time. We will, for $i \in \{1, 2, 3\}$, then use (eni) to refer to (stri) for the proof for straight encoding and to (revi) for reverse encoding.

F.1 Encoding booleans

In this sub-section we will show how to use our lower bound family to encode booleans, i.e. v_i and $\neg v_i$ for each *i*, in our encodings.

Step 1 of using our game to encode a variable. To encode a variable, v_i , we first construct a game according to our lower bound family from the previous section, with *i* levels. We then add a new state s_i (which will encode v_i - whether it is minimizer state of holding rate 1 or a maximizer state of holding rate 0 does not matter) which has an edge *e* to v_r^i . The cost of *e*, c(e), is $1/4 - 2^{-i-2} + 2^{-i-1}$. This means that $val(s_i, t)$ intersect, according to Lemma 4, the function $(val(v_\ell^i) + 1/4 - 2^{-i-2} + 2 \cdot 2^{-i-1}) 2^{i+1}$ times on the line *L* that starts at $5/4 - 2^{-i-2}$ and has slope -1/2. The value $val(s_i, t)$ has some similarities with what we want, when we encode v_i in (straight or reverse) encoding with $v = 5/4 - 2^{-i-2}$ and $v' = 2^{-i-2}$. In particular,

- 1. There are 2^{i+1} durations (the first and last are of length 2^{-i-2} , the rest of length 2^{-i-1} each);
- 2. For all times *t* in every odd duration,

$$\upsilon - t/2 \le \operatorname{val}(s, t) \le \upsilon + \upsilon' - t/2,$$

and for some⁶ *t* in each such duration

$$\operatorname{val}(s,t) = \upsilon + \upsilon' - t/2;$$

3. For each *t* in an even duration

$$\upsilon - \upsilon' - t/2 \le \operatorname{val}(s, t) \le \upsilon - t/2,$$

and for some 7 *t* in each such duration

$$\operatorname{val}(s,t) = \upsilon - \upsilon' - t/2.$$

To encode $\neg v_i$ (i.e., a variable which is true iff v_i is false), we can then first use a state \hat{s}_i , which has an edge e' to v_{ℓ}^i of cost $c(e') = 1/4 - 2^{-i-2} + 2 \cdot 2^{-i}$. Such a construction have similar properties to that of s_i (but the properties of odd and even durations are exchanged). The constructed states s_i and \hat{s}_i have values similar to what we want in our encoding of v_i and $\neg v_i$ (with $v = 5/4 + 2^{-i-2}$ and $v' = 2^{-i-2}$), but there are three differences:

- (D1) We start and end in the middle of a duration (and it is not equal to v t/2 at the start of the first duration or end of the last duration);
- (D2) There are two times too many durations;
- (D3) In straight encoding the value should be equal to v t/2 if the variable is false (instead of below it) and in reverse encoding it should be equal to v t/2 (instead of above it) when the variable is true.

We next deal with these three issues, first dealing with (D1) and (D2) by shifting.

Shifting. To deal with (D1) and (D2), we would like to have a state s'_i such that $val(s'_i, t) = val(s_i, t/2+1/2-2^{-i-1})$ for $t \in [0, 1]$ (we use t/2 to ensure that we do not consider the function $val(s_i, t)$ outside the [0, 1] interval for t that we have already considered). Note that the last duration (which is the one cut in half) is of length 2^{-i-1} , which is why 2^{-i-1} appears here. Also, we keep only half of the durations (because of t/2). By definition, $val(s'_i, t)$ has value 1 at t = 0 (because $val(s_i, 1/2 - 2^{-i-1})$, is equal to $val(L, 1/2 - 2^{-i-1}) = 5/4 - 2^{-i-2} - (1/2 - 2^{-i-1})/2 = 1$) and 3/4 at t = 1 (because $val(s_i, 1 - 2^{-i-1})$, is equal to $val(L, 1/2 - 2^{-i-1}) = 5/4 - 2^{-i-2} - (1 - 2^{-i-1})/2 = 3/4$), also, there are 2^i many durations in a game of half the length, and it is above 1 - t/4 half the time and below it the other half.

To do so, we construct a modified game according to [15, Lemma 4.5-4.8]. The lemmas can be used to construct a game G_1 for the interval $[2^{-i-2}, 2^{-i-2} + 1/2]$ (which is the interval we care about), see Figure 6 for an illustration.

The resulting SPTG then has a state that has value function equal to s'_i as wanted. The game is quite similar to the original construction, but all nodes have holding rate either 0 or 1/2 (basically, because the interval it is

⁶at the start of the first and in the middle of the remaining durations

⁷at the end of the last and in the middle of the remaining durations

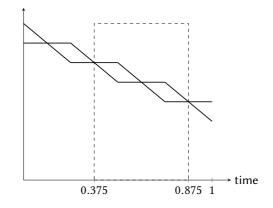


Figure 6: Extracting a time period from a longer game.

constructed over is of length 1/2 and all holding rates were 0 and 1 before) and some additional states and edges have been added⁸. We would prefer to use holding rates 0 and 1, so we use a classic trick from game theory and change the currency of the output to one of half as much value (such tricks are also used in [15]). This causes the holding rates, the cost and the values (at all times), when expressed using the new currency, to double. Let G_2 be that game (which has holding rates in $\{0, 1\}$). Let s''_i be the state in G_2 corresponding to s_i (or equally to s'_i).

We see that $val(s_i'', t)$ is such that (1) there are 2^i durations (each of length 2^{-i} each); (2) for each time *t* in every *even* duration, $2-t/2 \le val(s, t) \le 2+2^{-i-2}-t/2$, and for the middle *t* in each such duration $val(s, t) = 2+2^{-i-2}-t/2$ and (3) for each *t* in an *odd* duration $2-2^{-i-2}-t/2 \le val(s, t) \le 2-t/2$ and for the middle *t* in each such duration $2-2^{-i-2}-t/2 \le val(s, t) \le 2-t/2$ and for the durations and that val(s, t) = 2-t/2 at the start and end of each duration.

We would like to eliminate the additional states. We will show two lemmas that together will do so.

Lemma 7. Consider the game G_2 above. Consider some $i \ge 1$ and let $s = s_\ell^i$ and v_ℓ^i . If val(s, t) = val(v, t), then val(s, 1) = val(v, 1) and val(s, t) = 1 - t + val(v, 1). Also, let $s' = s_r^i$ and $v' = g_r^i$. If $val(s', t) = val(v', t) + 2 \cdot c_{r,i}$, then $val(s', t) = 2 \cdot c_{r,i} = val(s', 1)$

Proof. Observe that $val(v, t) = c_{\ell,i} + 1 - t$, since the maximizer will wait until time 1 and go to goal. Therefore, $val(s, t) = val(v, t) = c_{\ell,i} + 1 - t = 1 - t + val(v, 1)$. On the other hand, if the minimizer waits in *s* until time 1 and then move as at time 1, we have that $val(s, t) \le val(s, 1) + 1 - t$. But, the minimizer can go to *v* at time 1, so $val(s, 1) \le val(v, 1)$. Therefore, since val(s, t) = 1 - t + val(v, 1), we see that val(s, 1) = val(v, 1).

On the other hand, if $val(s', t) = val(v', t) + 2c_{r,i}$ (recall that we multiplied all holding rates and costs by 2 to get G_2 , which explains why there is a 2 here). We have that val(v', t) = val(v', 1) = 0 since it is a goal state and thus, $val(s', t) = c_{r,i}$. On the other hand, the maximizer can wait until time 1 in s' (costing 0) and then do whatever he would do according to an optimal strategy at time 1. Thus, $val(s', t) \ge val(s', 1)$. One of the options for the maximizer at time 1 is to go to v' and thus $val(s', 1) \ge 2 \cdot c_{r,i}$. But, then $val(s', t) = 2 \cdot c_{r,i} = val(s', 1)$. \Box

The lemma says that if a strategy ever goes from *s* to *v* or from *s'* to *v'*, then we can assume that it first wait until time 1 and then do so. We will next argue that (besides v_r^0 , which must use this new edge, but on the other hand, we can just change the cost of the edge to s_{ℓ}^0 instead of adding a new state) that at time 1, there are equally good options to going to the additional states.

Lemma 8. For all $k \ge 0$, in G_2 , we have that

$$\operatorname{val}(s_{\ell}^{k}, 1) = \begin{cases} \operatorname{val}(s_{\ell}^{k-1}, 1) + 2^{1-k} & \text{If } k \ge 2\\ \operatorname{val}(s_{\ell}^{0}, 1) & \text{If } k = 1\\ 0 & \text{If } k = 0 \end{cases}$$

Also,

$$\operatorname{val}(s_r^k, 1) = \begin{cases} \operatorname{val}(s_r^{k-1}, 1) & Ifk \ge 2\\ \operatorname{val}(s_\ell^0, 1) + 1/2 & Ifk = 1\\ 2 \cdot c_{r,0} & Ifk = 0 \end{cases}$$

⁸for each original minimizer state s_{ℓ}^{i} there is a new maximizer state v_{ℓ}^{i} with holding rate 1 and an edge to it of cost 0 and then an edge from v_{ℓ}^{i} to some new goal state g_{ℓ}^{i} of cost $c_{\ell,i} = \operatorname{val}(s_{\ell}^{i}, 1 - 2^{-i-2})$ in the original game. For each original maximizer state s_{r}^{i} , for $i \ge 0$ there is an new goal state g_{r}^{i} and an edge to it from s_{r}^{i} of cost $c_{r,i} = \operatorname{val}(s_{r}^{i}, 1 - 2^{-i-2})$ in the original game. For each original maximizer state s_{r}^{i} , for $i \ge 0$ there is an new goal state g_{r}^{i} and an edge to it from s_{r}^{i} of cost $c_{r,i} = \operatorname{val}(s_{r}^{i}, 1 - 2^{-i-2})$ in the original game

Proof. The state s_{ℓ}^0 is a goal state, thus $\operatorname{val}(s_{\ell}^0, t) = 0$. In the remainder of the proof, let $t = 1 - 2^{-i-1}$. In state s_r^0 , the maximizer can either go to goal with a cost of 0 or of $2 \cdot c_{r,0}$. The number $c_{r,0}$ was $\operatorname{val}(s_r^0, t)$ in *G*. The optimal choice in s_r^0 in *G* was to wait to time 1 and go to goal. We have, in the original game, that $\operatorname{val}(s_r^0, t) = 1 - t = 2^{-i-1}$. Clearly, the latter is preferable. Thus, $\operatorname{val}(s_r^0, 1) = 2 \cdot c_{r,0} = 2^{-i}$.

All nodes s_{ℓ}^k and s_{r}^k (in both *G* and *G*₂), for $k \ge 1$ are either minimizer states of holding rate 1 or maximizer states of holding rate 0 and thus satisfies Lemma 6. We will therefore apply that lemma with no more references for those states in this proof.

We will show using induction in k, for all $1 \le k \le i$, that $c_{\ell,k} = 2^{-i-1} + \sum_{j=2}^{k} 2^{-j} = 1/2 - 2^{-k} + 2^{-i-1} < 1/2$ (in particular, for i = k, we have that $c_{\ell,i} = 1/2 - 2^{-i-1}$ and this is the top state), and $c_{r,k} = 1/2$.

First, the base case. For s_{ℓ}^1 in *G*, we have that

$$\begin{aligned} c_{\ell,1} &= \operatorname{val}(G, s_{\ell}^{1}, t) \\ &= \min(\operatorname{val}(G, s_{\ell}^{0}, t) + 1/2, \operatorname{val}(G, s_{r}^{0}, t)) \\ &= \min(1/2, 2^{-i-1}) = 2^{-i-1}. \end{aligned}$$

For s_r^1 in *G*, we get the same expression, but with max replacing min and thus $c_{r,1} = 1/2$. Next, induction case. For s_{ℓ}^k in *G*, we have that

$$\begin{aligned} c_{\ell,k} &= \operatorname{val}(G, s_{\ell}^{k}, t) \\ &= \min(2^{-k} + \operatorname{val}(G, s_{\ell}^{k-1}, t), \operatorname{val}(G, s_{r}^{k-1}, t)) \\ &= \min(2^{-k} + 2^{-i-1} + \sum_{j=2}^{k-1} 2^{-j}, 1/2) \\ &= 2^{-i-1} + \sum_{j=2}^{k} 2^{-j}. \end{aligned}$$

For s_r^k in G, we again have get the same expression, but with max replacing min and thus $c_{r,k} = 1/2$. Next, we will, again using induction in k, for all $k \ge 0$, that $val(G_2, s_\ell^k, 1) = 2c_{\ell,k}$ and $val(G_2, s_r^k, 1) = 2c_{r,k}$ and that there is an option that is equally good as going to v_ℓ^k and g_r^k in s_ℓ^k and s_r^k respectively.

First, the base case, for k = 1. For s_{ℓ}^1 in G_2 , we have that

$$val(G_2, s_{\ell}^1, 1) = min(val(G_2, s_{\ell}^0, 1) + 1, val(G_2, s_{\ell}^0, 1), 2c_{\ell,1} + val(G_2, v_{\ell}^1, 1)) = min(1, 2^{-i}, 2^{-i}) = 2^{-i} = 2c_{\ell,1}.$$

Note that $\operatorname{val}(G_2, s_{\ell}^1, 1) = \operatorname{val}(G_2, s_r^0, 1)$. For s_r^1 in G_2 , we have get the same expression, but with max replacing min and thus $\operatorname{val}(G_2, s_r^1, 1) = 2c_{r,1}$. Also, $\operatorname{val}(G_2, s_r^1, 1) = 1 + \operatorname{val}(G_2, s_{\ell}^0, 1)$.

Next, the induction case, for $k \ge 2$. For s_{ℓ}^k in G_2 , we have that

$$val(G_2, s_{\ell}^k, 1) = min(val(G_2, s_{\ell}^0, 1) + 2^{1-k}, val(G_2, s_{\ell}^0, 1), 2c_{\ell,k} + val(G_2, v_{\ell}^k, 1)) = min(2c_{\ell,k-1} + 2^{1-k}, 1, 2c_{\ell,k}) = min(2c_{\ell,k}, 1, 2c_{\ell,k}) = 2c_{\ell,k}.$$

Note that $\operatorname{val}(G_2, s_\ell^k, 1) = \operatorname{val}(G_2, s_\ell^{k-1}, 1) + 2^{1-k}$. For s_r^k in G_2 , we have get the same expression, but with max replacing min and thus $\operatorname{val}(G_2, s_r^k, 1) = 1 = 2c_{r,k}$. Also, $\operatorname{val}(G_2, s_r^k, 1) = \operatorname{val}(G_2, s_r^{k-1}, 1)$.

We can therefore remove all the states $g_{\ell}^k, v_{\ell}^k, v_r^k$ from G_2 and change the cost of the edge $e = (v_r^0, v_{\ell}^0)$ so that $c(e) = 2^{-i}$ and still have that all states have the same value as before we did so.

An identical sequence of transformations can deal with (D1) and (D2) for $\neg v_i$.

Bounding the booleans. Finally, we deal with (D3). To do so, we add a new maximizer state *L*, which has only a single edge *e*. The holding rate of *L* is r(L) = 1/2. The edge *e* goes to a new goal state and has cost 3/2.

The optimal strategy for the maximizer when in *L* is to wait until time 1 and go to goal. Thus, the value is val(L, t) = (1 - t)/2 + 3/2 = 2 - t/2. We then add a state s_i^* , with an edge to *L* and an edge to s_i'' . In each case, we will have that s_i^* is an encoding with v = 2 and $v' = 2^{-i-2}$.

- 1. **Straight encoding:** In this case, s_i^* should be a maximizer state of holding rate 0. The state s_i^* is then a straight encoding of v_i (note that the value val $(s_i^*, t) \ge v$, because of *L* and s_i^* being a maximizer state).
- 2. **Reverse encoding:** In this case, s_i^* should be a minimizer state of holding rate 1. The state s_i^* is then a reverse encoding of v_i (note that the value val $(s_i^*, t) \le v$, because of *L* and s_i^* being a minimizer state).

The states are such that (en3) is satisfied by the midpoint of the duration in which the variable is true for straight and false for reverse, also the slope of the function in such a duration is t in the first half and -t in the second half.

Again, we can deal with (D3) for $\neg v_i$ in the same way. We get the following lemma:

Lemma 9. For each variable v_i or $\neg v_i$, we can, using 5(i + 1) states, construct a state that is a (straight or reverse) encoding of it with v = 2 and $v' = 2^{-i-2}$

F.2 Formula encoding

In this section, we will show how we encode a boolean formula F over n variables in our construction. We assume that De Morgan's laws have been applied repeatedly so that all negations are on variables only. In the previous section section, we gave an encoding for variables and their negation, and we thus need only show how we encode ANDs and ORs.

ANDs and ORs. We give a recursive implementation of ORs and ANDs, using the same encoding for both types of gate in both straight and reverse encoding. Consider some AND or OR over sub-formulas F_1, F_2, \ldots, F_k , for some $k \ge 1$. We can recursively construct a game A_i , such that a state s_i in it encodes F_i for each i (to ensure that our construction have certain properties, in particular constant tree-width, the game for F_i has no state in common with the game for F_j for $i \ne j$). In common for both ANDs and ORs, we add a state s that has an edge e_i to s_i for each i, of cost $c(e_i) = 0$.

- 1. **AND:** In this case, *s* is a minimizer state of holding rate 1.
- 2. OR: In this case, s is a maximizer state of holding rate 0.

The state *s* has value val(*s*, *t*) and is close to satisfying our properties for straight/reverse encoding. In particular, it satisfies (S1) and (R1) - for some bounds, which is trivial - and (S2)/(R2) for v = 2. The latter comes from the fact that all variables $v_i/\neg v_i$ satisfies (en2) with v = 2 ((en2) is independent of v'). It then follows from Lemma 6 that for any AND or OR directly of variables that (en2) is satisfied for (straight or reverse) encoding with v = 2 and it then follows recursively for all formulas.

However, val(s, t) will not necessarily satisfy requirement (S3)/(R3) of straight/reverse encoding, because different variables use different values of v'. We deal with it for the full formula by using a detector stater; the nodes corresponding to internal ANDs and ORs in the formula will not (necessarily) be straight or reverse encodings.

Detector state. The role of the detector state *c* is to convert the input state (here the state *s* as above for our full formula *F*) to the right format. This will allow us to detect the truthfulness of the formula according to the game value at a specific time. As mentioned above, the issue with *s* is that val(*s*, *t*) + *t*/2 can vary a lot, but we need a state that encodes *F*, in either straight or reverse encoding. To do this, we make *c* encode ($F \land (v_n \lor \neg v_n)$) for straight encoding and ($F \lor (v_n \land \neg v_n)$) for reverse encoding. Note that ($v_n \lor \neg v_n$) is true for any assignment, and ($v_n \land \neg v_n$) is false for all assignments; thus both these boolean formulas are equal to *F*.

Lemma 10. The state *c* (whether we consider straight or reverse encoding) encodes the formula *F*, with v = 2 and $v' = 2^{-n-2}$. Also requirement (en3) is satisfied precisely by t_m^A for any *A* for which *F*(*A*) is true/false

Proof. By the same argument as for *s*, *c* satisfies requirement (en1) and (en2).

We will give the following argument for straight encoding (resp. reverse encoding):

Claim 2. If F is true (resp. false) for some assignment A, then $val(s, t_m^A) \ge 2 + 2^{-n-2}$ (resp. $val(s, t_m^A) \le 2 - 2^{-n-2}$).

Proof. We do so recursively.

- It is true for v_n and $\neg v_n$ straightforwardly (because the duration of t_m^A is exactly the duration for the corresponding state to v_n resp. $\neg v_n$ and variables reach their maximum in the middle).
- It is true for each state *s* corresponding to another variable, because val(*s*, *t*) + *t*/2 increases (resp. decreases) from v' (resp. v) at the start of the duration for *s*, until the middle and then decrease back to v' (resp. v') at the end. The first half of val(*s*, *t*) + *t*/2 has slope *t*/2 (resp. -t/2) and the last half slope -t/2 (resp. t/2). For any i < j, the duration of the variable v_i is 2^{j-i} times the duration of v_j and the duration of each variable v_i starts at the start of a duration for v_j and ends at the end of a duration of v_j . Thus, if v_i and v_j are true in *A*, for i < j, then val(s_i^*, t) \geq val(s_i^*, t) (resp. val(s_i^*, t)) for all $t \in T^A$. It then follows by considering j = n.
- It is true for each state v that encodes an OR over F_1, \ldots, F_n (with state f_i encoding F_i). It is then a maximizer state of holding rate 0 and thus val $(v, t) = \max_i (val(f_i, t))$ (by Lemma 6). If the OR is true (resp. false) for A then it follows since for some (resp. each) F_i , we have $F_i(A)$ is true (resp. false) and it is then true for f_i and thus for v in turn.
- It is true for each state v that encodes an AND, similar to OR.

State *c* satisfies (str3) for straight encoding: Consider the node *v* that encodes the OR outside *F* in the formula $(F \land (v_n \lor \neg v_n))$. It is then a maximizer state of holding rate 0 and thus $val(v, t) = max(val(s_n^*, t), val(\hat{s}_n^*, t))$ (by Lemma 6). Observe that $val(s_i^*, t), val(\hat{s}_i^*, t) \le 2 + 2^{-n-2}$, since they encode the variables $v_n \neq v_n$ in a straight encoding (with v = 2 and $v' = 2^{n-2}$) and $val(s_i^*, t_m^A) = 2 + 2^{-n-2}$ or $val(\hat{s}_i^*, t_m^A) = 2 + 2^{-n-2}$ (because either v_n or $\neq v_n$ is true in each assignment). Also,

$$\operatorname{val}(s_i^*, t_s^A) = \operatorname{val}(\hat{s}_i^*, t_s^A) = \operatorname{val}(s_i^*, t_e^A) = \operatorname{val}(\hat{s}_i^*, t_e^A) = 2 - t/2$$

by straight encoding and thus

$$\begin{aligned} \operatorname{val}(v, t_s^A) &= \max(\operatorname{val}(s_i^*, t_s^A), \operatorname{val}(\hat{s}_i^*, t_s^A)) \\ &= 2 - t/2 \\ &= \max(\operatorname{val}(s_i^*, t_e^A), \operatorname{val}(\hat{s}_i^*, t_e^A)) \\ &= \operatorname{val}(v, t_e^A). \end{aligned}$$

for all A (using Lemma 6). Since c is a minimizer state of holding rate 1 (being an AND), we then have that

$$val(c, t) = min(val(s, t), val(v, t))$$

(by Lemma 6). We get that c satisfies (str3), since $\operatorname{val}(v, t_m^A) = 2 + 2^{-n-2} - t/2$ (and this is not true for other $t \in T^A$) and $\operatorname{val}(s, t_m^A) \ge 2 + 2^{-n-2}$. Also, $\operatorname{val}(c, t_s^A) = \operatorname{val}(c, t_e^A) = 2 - t/2$, for all A, because it was true for v.

The argument for reverse encoding is similar.

G NP- and **CONP**-hardness

As a stepping stone towards PSPACE-hardness, we first show that the problem is NP- and CONP-hard. We will do so by encoding SAT and DNF-tautology, well-known NP- and CONP-hard problems.

NP-hardness. Given a SAT-formula F (with variables encoded in straight format), we construct a game G so that a detector state c encodes F (according to the previous section). Our NP-hardness will use a special state called an *extender state*.

In essence, the job of the extender state x is to extend the duration for which the formula is true (because of the exists part of SAT - we extend the duration for which the formula is false for CONP). The extender state x is a maximizer state, has holding rate 1/2 and an edge to c of cost 0. Consider some time t. If there is an assignment A such that $t \le t_m^A$ and F(A), then it is an optimal strategy in x to wait until t_m^A and then go to c.

We will show so by considering all possible strategies in *x*. Let f(t) = v - t/2. If we start in *x* at time *t*, and wait until time *t'* and then move to *c* (and afterwards follow some optimal strategy), we get

$$(t'-t) \cdot \frac{1}{2} + \operatorname{val}(c, t') = (t'-t) \cdot \frac{1}{2} + \operatorname{val}(c, t') - f(t') + f(t')$$
$$= (\operatorname{val}(c, t') - f(t')) + f(t) ,$$

using that f(t) = v - t/2 = v - t/2 - t'/2 + t'/2 = (t' - t)/2 + f(t'). We thus see that the optimal strategy (for the maximizer, since x belongs to him) is to wait until a time that maximizes (val(c, t') - f(t')) (because f(t)is independent of how much we wait). According to Lemma 10, such times t' are when there is an satisfying assignment A to F for which $t \le t_m^A$. If no such satisfying assignment exists, it is an optimal choice to go to c directly (because we might have that t is just slightly larger than t_m^A for some satisfying assignment A and the function (val(c, t') - f(t')) is then decreasing until hitting 0).

Note that $0 < t_m^A$ for all assignments *A* and thus, we have that $val(x, 0) = 2 + 2^{-n-2}$ if there is a satisfying assignment *A* to *F* (and it is optimal to wait until time t_m^A and then move to *c* when starting in *x* at time 0) and otherwise, if no satisfying assignment exists, *c* is such that val(c, t) = f(t) (because it is a straight encoding of the formula), and, by our above calculations, we see that val(x, t) = f(t) as well. In particular, val(x, 0) = 2. We get the following theorem.

Theorem 8. In the SPTG G constructed above $val(x, 0) \in \{2, 2 + 2^{-n-2}\}$ and $val(x, 0) = 2 + 2^{-n-2}$ iff there is a satisfying assignment to the SAT instance with boolean formula F.

Note that the SPTG problem in the theorem is an instance of the PromiseSPTG problem.

Because DecisionSPTG is harder than PromiseSPTG and since we only used holding rates in $\{0, 1/2, 1\}$, we get the following theorem as a corollary:

Theorem 2. For an SPTG, deciding whether $v(s, 0) \ge c$ for a given state s and constant c is NP-hard, even if the game has only holding rates in $\{0, 1/2, 1\}$.

We can show CONP-hardness similarly, by considering DNF-tautology, using reverse encoding and having the extender be a minimizer state instead. Changing the extender to be a minimizer state instead, then ensures that $val(x, 0) \in \{2, 2 - 2^{-n-2}\}$ and $val(x, 0) = 2 - 2^{-n-2}$ iff there is an assignment to the DNF-tautology instance such that it evaluates to false (or in other words, the formula *F* is a tautology iff val(x, 0) = 2).

We get the following theorem:

Theorem 3. For an SPTG, deciding whether $v(s, 0) \ge c$ for a given state s and constant c is CONP-hard, even if the game has only holding rates in $\{0, 1/2, 1\}$.

H Quantified boolean formula encoding and PSPACE-hardness

In this section, we will show how to encode a quantified boolean formula in our encoding. This then trivially allows us to show PSPACE-hardness, since if we can encode a quantified boolean formula, we can (easily) solve TQBF. Doing it this way also allows us to give a more precise picture of what is required for being hard for the k-th level of the polynomial time hierachy.

Consider a quantified booolean formula

$$\forall v_1^1, \dots, v_{n_1}^1 \exists v_1^2, \dots, v_{n_2}^2 \forall \dots \exists v_1^n, \dots, v_{n_n}^n : F(v_{n_1}^1, \dots, v_{n_n}^1, v_1^2, \dots, v_{n_n}^n),$$

where, like before $F(v_{n_1}^1, \ldots, v_{n_1}^1, v_1^2, \ldots, v_{n_n}^n)$ is assumed to have negations only on the variables (we can still assume so, because of De Morgan's laws).

Variable encoding. We use variables v_1, \ldots, v_{n_1} to encode $v_1^1, \ldots, v_{n_1}^1$, variables $v_{n_1+3}, \ldots, v_{n_1+n_2+2}$ to encode $v_1^2, \ldots, v_{n_2}^2$ and in general variable v_S to encode v_i^j , where $S = \sum_{k=1}^{j-1} (n_k + 2) + i$. In particular, we skip two variables whenever we have an alternation.

Recursive construction. We will recursively construct an encoding of our quantified boolean formula by showing: Given a straight encoding, where $v \ge 2$ and $0 < v' \le 2^{-n-2}$ (with free variables $v_1^1, \ldots, v_{n_1}^1, v_1^2, \ldots, v_{n_i}^i$ - i.e. the ones given by time) of

$$F_{i+1}^A := \forall v_1^{i+1}, \dots, v_{n_{i+1}}^{i+1} \exists v_1^{i+2}, \dots, v_{n_{i+2}}^{i+2} \forall \dots \exists v_1^n, \dots, v_{n_n}^n :$$

$$F(v_{n_1}^1, \dots, v_{n_1}^1, v_1^2, \dots, v_{n_n}^n)$$

we give a reverse encoding, where $v \ge 2$ and $0 < v' \le 2^{-n-2}$, (with free variables $v_1^1, \ldots, v_{n_1}^1, v_1^2, \ldots, v_{n_{i-1}}^{i-1}$ - i.e. the ones given by time) of

$$F_{i}^{E} := \exists v_{1}^{i}, \dots, v_{n_{i}}^{i} \forall v_{1}^{i+1}, \dots, v_{n_{i+1}}^{i+1} \exists \dots \exists v_{1}^{n}, \dots, v_{n_{n}}^{n} :$$
$$F(v_{n_{1}}^{1}, \dots, v_{n_{1}}^{1}, v_{1}^{2}, \dots, v_{n_{n}}^{n}).$$

Also, we will show how to, given a reverse encoding, where $v \ge 2$ and $0 < v' \le 2^{-n-2}$ (with free variables $v_1^1, \ldots, v_{n_1}^1, v_1^2, \ldots, v_{n_i}^i$ - i.e. the ones given by time) of

$$\begin{split} F^E_{i+1} &:= \exists v_1^{i+1}, \dots, v_{n_{i+1}}^{i+1} \forall v_1^{i+2}, \dots, v_{n_{i+2}}^{i+2} \exists \dots \exists v_1^n, \dots, v_{n_n}^n :\\ F(v_{n_1}^1, \dots, v_{n_1}^1, v_1^2, \dots, v_{n_n}^n) \end{split}$$

give a straight encoding, where $v \ge 2$ and $0 < v' \le 2^{-n-2}$ (with free variables $v_1^1, \ldots, v_{n_1}^1, v_1^2, \ldots, v_{n_{i-1}}^{i-1}$ - i.e. the ones given by time) of

$$F_i^A := \forall v_1^i, \dots, v_{n_i}^i \exists v_1^{i+1}, \dots, v_{n_{i+1}}^{i+1} \forall \dots \exists v_1^n, \dots, v_{n_n}^n :$$

$$F(v_{n_1}^1, \dots, v_{n_1}^1, v_1^2, \dots, v_{n_n}^n).$$

Note that we can directly give a straight/reverse encoding of $F(v_{n_1}^1, \ldots, v_{n_1}^1, v_1^2, \ldots, v_{n_n}^n)$ using the section on formula encoding, and thus, if we show how to make this recursive construction, we can recursively construct the full quantified boolean formula.

The detector state. Let v_S be the variable encoding v_1^i . We construct a state c which encodes the formula $F' = (F_{i+1}^A \land v_{S-1} \land v_{S-1})$ (i.e. by having states s_{S-1}^* and s_{S-2}^* , encoding v_{S-1} and v_{S-2} respectively and then c is a minimizer state of holding rate 1 with an edge to each of s, s_{S-1}^*, s_{S-2}^* . The edge to s has cost 0 and the ones to s_{S-1}^*, s_{S-2}^* have cost v - 2. Thus, val $(c, t) = \min(val(s, t), val(s_{S-1}^*, t) + v - 2, val(s_{S-2}^*, t) + v - 2)$ (by Lemma 6).

Lemma 11. The state c straight encodes F' with the same v and v' as for s.

Proof. Consider time split into durations of length 2^{-S+3} (i.e. a duration for v_{S-3}) each. Then, for any time t in the first 3/4 of the duration, we have that val(c, t) = v - t/2, because the assignment A for which $t \in T^A$ is such that at least one of v_{S-1} and v_{S-2} is false. Still, the state c is a straight encoding of $(F \wedge v_{S-1} \wedge v_{S-1})$ (with the same v and v' as for s): Property (str2) comes, similar to earlier cases, from that each of the functions val(s, t), $val(s_{S-1}^*, t) + v - 2$ v - 2 and thus also the minimum of them. Also, $val(c, t) \le val(s, t) \le v + v' - t/2$. That (str3) is satisfied comes from that for the last 1/4 of the durations of length 2^{-S+3} , we have that val (s_{S-1}, t) starts with v - t/2 and then increases with the highest holding rate in the game (i.e. holding rate 1) until 7/8 of the duration and then falls back to v - t/2 at the very end with the smallest holding rate in the game (i.e holding rate 0). Therefore, $val(s_{S-1}, t) \ge val(s, t)$ for such t. Similarly, $val(s_{S-1}, t)$ increases, from value v - t/2, with the highest holding rate from the middle of these durations, until 3/4 into the duration at which point it falls back to v - t/2 at the end. Again, therefore val $(s_{s-2}, t) \ge val(s, t)$. In particular, val(c, t) = val(s, t) for such t and thus, since val(s, t)satisfies (str3) for such t, it is also satisfied by c. On the other hand, in the first 3/4 of these durations, at least one of val(s_{S-1} , t) and val(s_{S-2} , t) have value v - t/2, because they are straight encodings (and all such t belongs to T^A for some assignment where either v_{S-1} or v_{S-2} are false).

The extender state. Next, let *x* be a maximizer state with holding rate $r(x) = 1/2 - \frac{v'}{2.5 \cdot 2^{-S+1}}$ and an edge to *c* of cost 0. Intuitively, *x* is an extender, similar to in our NP-hardness proof, for extending the truth value of our assignments to all variables, but which resets (back to having value v - t/2) between each assignment of the first S - 3 variables.

Consider (like in the proof for *c* being a straight encoding) time split into durations of length $2^{-S+3} = 4 \cdot 2^{-S+1}$ (i.e. a duration for v_{S-3}) each. Consider such a duration, which corresponds to some assignment \hat{A} of variables v_1^1, \ldots, v_{S-3} . **Lemma 12.** For all t in a slim region, from 11/16 to 3/4 = 12/16 into the duration, either val $(x, t) \ge v + v'/2 - t/2$, if $F_i^E(\hat{A})$ is true, or val(x, t) = v - t/2 if $F_i^E(\hat{A})$ is false

Proof. We will first argue that the maximizer never wait $w > 2.5 \cdot 2^{-S+1}$ in *x* from time *t*, for any *t*. This is because the outcome is then

$$\begin{aligned} r(x) \cdot w + \operatorname{val}(c, t + w) &\leq \frac{w}{2} - w \cdot \frac{v'}{2.5 \cdot 2^{-S+1}} + v + v' - \frac{t + w}{2} \\ &< v - \frac{t}{2}. \end{aligned}$$

On the other hand not waiting at all gives an outcome of $val(c, t) \ge v - t/2$, because *c* is a straight encoding.

Observe that $\operatorname{val}(c, t) = v - t/2$ for t from 0 to 3/4 into a duration, because at least one of v_{S-1} and v_{S-2} are false. Let t' be some number between 11/16 and 3/4 into the duration. If for all t the durations, $\operatorname{val}(c, t) = v - t/2$, then the maximizer will not wait in x in that duration, because, he cannot, as shown above, wait until 3/4 or later into the next duration. This means that $\operatorname{val}(c, t) = \operatorname{val}(x, t) = v - t/2$ for such durations. In particular, $\operatorname{val}(x, t') = v - t'/2$. But if $\operatorname{val}(c, t) = v - t/2$ for each $t \in T^A$ for each assignment A that extends \hat{A} into an assignment to variables $v_1^1, \ldots, v_{n_i}^i$, then, $F_i^E(\hat{A})$ is false.

On the other hand, if for some t in a duration, we have that val(c, t) = v + v' - t/2 (which is the case if $val(c, t) \neq v - t/2$ for all t in such a duration, by straight encoding), then, $val(x, t') \geq v + v'/2 - t/2$, because, t > t' (since val(c,t'') = v - t/2 for all t'' before 3/4th into the duration) and thus t - t' is at most 5/16 of the duration. If we wait $d \leq w = 5/16 \cdot 2^{-S+3} = 5/4 \cdot 2^{-S+1}$ from time t until time t', we get an outcome of

$$\begin{aligned} f'(x) \cdot d + \operatorname{val}(c, t') &= r(x) \cdot d + v + v' - t'/2 \\ &= d/2 - \frac{d \cdot v'}{2.5 \cdot 2^{-S+1}} + v + v' - t'/2 \\ &= (v' - \frac{d \cdot v'}{2.5 \cdot 2^{-S+1}}) + v - t/2 \\ &\ge (v' - \frac{w \cdot v'}{2.5 \cdot 2^{-S+1}}) + v - t/2 \\ &= v + v'/2 - t/2. \end{aligned}$$

But if val(c, t) = v + v' - t/2 for some $t \in T^A$ and some assignment A that extends \hat{A} into an assignment to variables $v_1^1, \ldots, v_{n_i}^i$, then, $F_i^E(\hat{A})$ is true.

Limiter. We will now, using a few more states, use the above lemma to create a state s' that is a reverse encoding of F_i^E with $v_i \leftarrow v + v'/2$ and $v'_i \leftarrow v'/2$. First, to ensure that $val(s', t) \le v_i - t/2$, we will introduce a limiter state *L*. The state *L* is a minimizer state of holding rate 1, with an edge to *x* and one to a maximizer state s'' of holding rate 1/2, each of cost 0. The state s'' has a single edge to a goal state of cost $v_i - 1/2$. Thus, $val(s'', t) = v_i - 1/2 + (1 - t)/2 = v_i - t/2$ (because the maximizer will wait until time 1 and then move to goal). We have that $val(L, t) = min(val(x, t), val(s'', t)) = min(val(x, t), v_i - t/2)$, by Lemma 6.

The reverse encoding state *s*'. The state *s*', which we will show, reverse encodes F_i^E is a maximizer state of holding rate 0 that has an edge to *L* and to a state *r* reverse encoding $F'' = (\neg v_{S+1} \lor \neg v_S \lor v_{S-1} \lor \neg v_{S-2})$ with v_i and v'_i .

Lemma 13. The state s' reverse encodes F_i^E with v_i and v'_i

Proof. We have that val(s', t) = max(val(L, t), val(r, t)) by Lemma 6.

First, property (rev1) follows from that $val(L, t) \le v_i - t/2$ and $val(r, t) \in [v_i - t/2, v_i - v'_i - t/2]$ (by reverse encoding), and thus, $val(s', t) = max(val(L, t), val(r, t)) \in [v_i - t/2, v_i - v'_i - t/2]$.

For property (rev2) and (rev3), consider some assignment \hat{A} to the variables v_1, \ldots, v_{S-3} . For each $t \in \{t_s^{\hat{A}}, t_e^{\hat{A}}\}$, we have that val $(s', t) = val(s', t) = v_i - t/2$, because val $(L, t) = v_i - t/2$ for such t (by reverse encoding and since such t are also the end of durations for higher numbered variables) and val $(s', t) \leq v_i - t/2$ and thus, val $(s', t) = max(val(L, t), val(r, t)) = v_i - t/2$.

We have that the duration for \hat{s}_{S+1}^* , the state encoding $\neg v_{S+1}$, has a duration of $2^{-S-1} = 2^{-S+3}/16$. Also, the boolean encoding of 11/16 is 0.1011, and thus, F'' is true, except for a period of length 1/16, starting at 11/16 into the duration. For any $t \notin [11/16, 3/4]$, we have that (1) val $(r, t) = v_i - t/2$; (2) val $(L, t) \leq v_i - t/2$ and (3) val $(s', t) = \max(\text{val}(L, t), \text{val}(r, t))$ (by Lemma 6), we have that val(s', t) = v - t/2. For any $t \in [11/16, 3/4]$,

we have by Lemma 12 that $\operatorname{val}(c, t)$ is greater than and therefore $\operatorname{val}(L, t)$ is equal to $v + v'/2 - t/2 = v_i - t/2$ if $F_i^E(\hat{A})$ is true and equal to $v - t/2 = v_i - v'_i - t/2$ if $F_i^E(\hat{A})$ is false. Let A be the extension of \hat{A} that maps v_{S+1}, v_S, v_{S-2} to true and v_{S-1} to false. Note that T^A is the duration covering [11/16, 3/4] of the duration. We have that $\operatorname{val}(L, t_m^A) = v_i - v'_i - t/2$, by it reverse encoding F'' with those parameters. Thus, for all t in the duration, $\operatorname{val}(s', t) = v_i - t/2$ if $F_i^E(\hat{A})$ is true and otherwise, $\operatorname{val}(s', t_m^A) = v_i - v'_i - t/2$ if $F_i^E(\hat{A})$ is false. \Box

We can similar give a straight encoding of F_i^A , with $v \leftarrow v - v'/2$ and $v' \leftarrow v'/2$ if given a reverse encoding of F_{i+1}^E with v and v'.

We can thus encode any quantified boolean formula. In particular, we see that PromiseSPTG is PSPACEhard. Hence, we get the following theorem.

Theorem 4. For an SPTG, deciding whether $v(s, 0) \ge c$ for a given state s and constant c is PSPACE-hard.

Also, since we need holding rates $\{0, 1\}$ for our family with exponentially many event points and besides that one more distinct holding rate (for the extender state) per alternation to encode a quantified boolean formula, we also get the following theorem.

Theorem 5. For an SPTG with k + 2 distinct holding rates, deciding whether $v(s, 0) \ge c$ for a given state s and constant c is hard for the k-th level of the polynomial-time hierarchy.

I Graph properties

We will in this section argue that our construction (or similar constructions) belongs to very many special cases of graphs. A simple way to understand our PSPACE-hardness construction is that it basically forms a tree, but with the leaves being a member of our family of graphs with exponentially many event points.

First, we will give three simple properties.

- 1. **DAG.** Note that our lower bound graph is acyclic, since our family of graphs with exponentially many event points were, and it is thus a DAG
- 2. **Planar.** It is also planar (i.e. it can be drawn in the plane without edges crossing), since we can draw our family of graphs with exponentially many event points in a planar way such that the last level (i.e. states s_{ℓ}^{i}, s_{r}^{i}) are on the outmost surface and thus, a tree, like our PSPACE-hardness construction is, with such leaves are planar.
- 3. **Degree 3 or 4.** By assuming that ANDs and ORs are over two variables (which we can do without loss of generality), we see that our graph has degree at most 4. In fact, we can get it down to 3, by for each state *s* (1) adding a maximizer state *s'* with holding rate 0; (2) adding an edge from *s'* to *s* of cost 0, thus ensuring that val(*s'*, *t*) = val(*s*, *t*) by Lemma 6 and (3) letting all incoming edges from *s* go to *s'* instead. The resulting game is such that each state has the same value as before the modification, but the degree is at most 3. Doing so does not change any of other graph properties.

Few holding rates. First, observe that we only use two holding rates, 0 and 1, in our exponential lower bound family. Also, in our NP-hardness construction we only use holding rates 0, 1/2, 1. In general, for a formula with k - 1 alterations, we use k + 2 holding rates (2 for the exponential lower bound and 1 more for each \exists or \forall in the formula) and hence SPTGs with k + 2 holding rates are hard for the *k*-th level of the polynomial time hierachy.

I.1 Urgent states

One can consider a slightly more general variant of OCPTGs and SPTGs where a state may be declared *urgent*. In an urgent state, the owner cannot wait.

The notion is of interest at least partly, because the proofs in [11,20], showing that OCPTGs have a value and at most exponentially many event points respectively, are recursive arguments on graphs with more and more urgent states.

We will say that a set of states *S* is *urgent-equivalent* if, for some pair of optimal strategies, no player waits in any state of *S*. Note that changing any number of states in an urgent-equivalent set to being urgent does not change the value (because some optimal strategy in the original game is still useable). Observe that our family with exponentially many event points are such that *S* is urgent-equivalent, where *S* is all states, except for s_r^0 , because of Lemma 6. Hence, even in games with all but 1 state being urgent, we have exponentially many event points. Next, consider that in our NP-hardness or our PSPACE-hardness construction, we reuse the state s_r^0 also use it instead of state *L* (used to bound booleans - the two states have the same value function) instead of coping it for each time we use our family in the construction. Then, similar to above, we see that the problem is NP-hard with 2 non-urgent states (the state s_r^0 and the extender state) and in general, with k + 1 non-urgent states, it is hard for the *k*-th level of the polynomial time hierarchy (we add one extender state for each alternation). Note that the resulting graph is not planar (and also does not have low degree, but it can still be changed similar to before to have degree 3 though while still satisfying all properties except for planarity). One can also show that it has tree-width/clique-width 4 as defined later (by simply having s_r^0 in all bags and giving it a unique color respectively). Since it has clique-width 4 it has rank-width 4 as well.

I.2 Treewidth

Treewidth is a classic measure of how tree-like a graph is, with treewidth being 1 if the graph is a tree. Many algoritmic problems are easier on graphs with constant tree-width, e.g. monodic second order logic, which is lucky since many graph families (e.g. control flow graphs of C programs without gotos, used in verification of programs) have constant tree-width. We will argue that our PSPACE-hard family have tree-width 3, thus showing that solving SPTGs on constant tree-width graphs are PSPACE-hard.

Treewidth definition. A *tree-decomposition* of a graph G = (V, E) is a pair (B, T) where $B = \{B_1, B_2, \ldots, B_k\}$ is a family of subsets of V (called *bags*), and T is a tree with the bags as states, satisfying that

- for each edge $(s, t) \in E$, there exists *i*, such that $s, t \in B_i$.
- for each state $s \in V$, the set of bags X_s containing s (i.e. $B_i \in X_s$ iff $s \in B_i$), is a non-empty subtree in T.

The *width* of a tree-decomposition is $\max_i |B_i| - 1$. The *tree-width* of a graph G = (V, E) is the minimum width of any tree-decomposition of *G* (there can be many tree-decompositions of the same graph). The *path-width* of a graph G = (V, E) is the minimum width of any tree-decomposition (X, T) of *G*, for which *T* is a path.

Tree-decomposition construction. We will first argue that our exponential lower bound example have pathwidth 3.

The bags are such that $B_k = \{s_\ell^{k-1}, s_r^{k-1}, s_\ell^k, s_r^k\}$ for $k \in \{1, \dots, i\}$. The bag B_k has an edge to B_{k+1} for k < i and to B_{k-1} for k > 1.

Note that all edges are in some bag and that each state is in (at most three) consecutive bags.

Next, the full graph has tree-width 3 as well, simply because it is a tree where the leaves has an edge to a a state in the top bag of a graph with pathwidth (and therefore tree-width) 3.

I.3 Clique-width

There are more general graph properties than tree-width (even if tree-width is the most well-known) for which many algorithms runs faster on the special case. One of these are clique-width. It is known that if the treewidth is *w* then clique-width is at most $3 \cdot 2^{w-1}$. In our case, because the tree-width was 3, that would imply that the clique-width is at most 12. We will argue that it is in fact 3.

Definition of clique-width. We will next define *clique-width*. To do so, let k be some number. The set of graphs of clique-width at most k are exactly those that can be constructed using the following set of rules:

- 1. Given an integer $1 \le i \le k$, output a new graph with one state of color *i*
- 2. Given two graphs G, G', output the disjoint union of them
- 3. Given a graph and two integers $i \neq j$ such that $1 \leq i, j \leq k$, output the graph you get by adding an edge from each state of color *i* to each state of color *j*
- 4. Given a graph and two integers $i \neq j$ such that $1 \leq i, j \leq k$, output the graph you get by changing the color of each state of color *i* to color *j*.

Lower bound on clique-width. A graph H = (V', E') is an *induced sub-graph* of a graph G = (V, E), if there exists an injective function $f : V' \to V$, such that for all pairs $s, t \in V'$, we have that $(s, t) \in E'$ iff $(f(s), f(t)) \in E$. There are also further types, e.g. rank-width, however, if a graph has clique-width k, then it has rankwidth at most k as well and thus our graph has rank-width 3.

It is known that the set of graphs (with edges) that have clique-width 2 are exactly the ones that do not have a path of length 4 as an induced sub-graph.

Note that already our exponential lower bound family (with $i \ge 3$) has an induced sub-graph which is a path of length 4. E.g. $s_{\ell}^0, s_{\ell}^1, s_{\ell}^2, s_{\ell}^3$ is such an induced sub-graph. Thus, the clique-width is at least 3.

Upper bound on clique-width. We first construct our family with exponentially many event points.

We do so in steps. In the first few steps, we construct s_{ℓ}^0 and s_r^0 , add the edge between them (this uses 2 colors) and color them, say, green.

We then do an iterative construction to construct all *i* levels as follows. The last level is special though, in that only one state of that level has incoming edges (and we could have omitted the other state from our construction). Consider that for some $k \le i - 2$, states s_{ℓ}^k and s_r^k are green, states s_{ℓ}^j , s_r^j , for $0 \le j < k$ are blue and all edges between them have been added, then, we can add s_{ℓ}^{k+1} and s_r^{k+1} as a red state, add all edges between red and green states blue and then color green states blue and then red states green and we go to the next iteration. We will only use one of s_{ℓ}^i and s_r^i in the tree above our family, so add first the other (i.e. if we want to use s_{ℓ}^i , add first s_r^i) as a red state, add all edges between red and green, color the red state blue and then add the one we want to use later as a red state, add all edges between red and green and color the green states blue and finally the red state green. This used 3 colors.

To construct our full PSPACE-hardness construction, we construct each family member as above and then construct the graph above level by level (i.e. add the next higher state in the tree as a red state, add all edges between red and green and recolor the green states blue and then the red state green and proceed upward like that). Again, this uses 3 colors in total.

J Integer costs

Here we show how to convert our games with exponentially-many event points and two holding rates to have integer costs.

Fix some *i*. Taking the member with *i* levels our family of SPTGs that have an exponential number of event points, and changing the unit of time to be 2^{-i} of the old time unit (thus, the duration of the game that was previously of length 1 time unit is now 2^i time units) and changing the currency for the output to be 2^{-i} -th of the old outputs currency, we see that the costs on edges are scaled with 2^i (and are thus integers), the holding rates are scaled with $2^i \cdot 2^{-i} = 1$ (and are thus still in $\{0, 1\}$), because the change in time unit and in currency cancels and finally the duration has changed to 2^i time units, i.e. time is in $[0, 2^i]$. The resulting game then has the same number of event points (2^{i+1}), but have integer costs and holding rates in $\{0, 1\}$.