## Viscoelasticity induced onset of slip at the wall for polymer fluids

 $Marion \ Grzelka, ^1 Iurii \ Antoniuk, ^2 Eric \ Drockenmuller, ^2 \ Alexis \ Chennevi\`ere, ^3 \ Liliane \ L\'eger, ^1 \ and \ Fr\'ed\'eric \ Restagno^{1,\ *}entre \ Alexis \ Chennevi\rere, ^3 \ Liliane \ L\'eger, ^4 \ and \ Fr\'ed\'eric \ Restagno^{1,\ *}entre \ Alexis \ Chennevi\rere, ^4 \ Liliane \ L\'eger, ^4 \ and \ Fr\'ed\'eric \ Restagno^{1,\ *}entre \ Alexis \ Chennevi\rere, ^4 \ Liliane \ L\'eger, ^4 \ and \ Fr\'ed\'eric \ Restagno^{1,\ *}entre \ Alexis \ Chennevi\rere, ^4 \ Liliane \ L\'eger, ^4 \ and \ Fr\'ed\'eric \ Restagno^{1,\ *}entre \ Alexis \ Restagno^{1,\ *}entre \ Alexis \ Restagno^{1,\ *}entre \$ 

<sup>1</sup> Université Paris-Saclay, CNRS, Laboratoire de Physique des Solides, 91405, Orsay, France <sup>2</sup> Univ Lyon, Université Lyon 1, CNRS, Ingénierie des Matériaux Polymères, UMR 5223, F-69003, Lyon, France <sup>3</sup> Laboratoire Léon Brillouin, CEA Saclay, 91191 Gif-sur-Yvette, France (Dated: January 27, 2022)

The progressive onset of slip at the wall, which corresponds to a slip length increasing with the solicitation time before reaching a plateau, has been investigated for model viscoelastic polymer solutions, allowing one to vary the longest relaxation time while keeping constant solid - fluid interactions. A hydrodynamic model based on a Maxwell fluid and the classical Navier's hypothesis of a linear response for the friction stress at the interface fully accounts for the data. In the limit of the linear viscoelasticity of the fluid, we could postulate a Newtonian response for the interfacial friction coefficient reflecting the local character of solid-liquid friction mechanisms. Deviations between the experiments and our model are observed when the fluid is far from its linear viscoelastic behavior.

doi:10.1021/acsmacrolett.0c00182

The description of liquid flows close to a surface has become a major issue during the last 10 years, due to the fast development of micro and nanofluidics, and driven by potential applications, as for example desalination [1–6] or blue energy [7–11].

In any fluid mechanics problem, two equations are needed: a bulk constitutive equation to describe the fluid properties, and an interfacial constitutive equation to describe the interfacial friction. For simple fluids, a single viscosity  $\eta$ , can be defined, assuming that the friction between two layers of fluid sliding past each other is proportional to their difference in velocity:  $\sigma_{\text{visc}} = \eta \dot{\gamma}$ , where  $\sigma_{\rm visc}$  is the viscous stress and  $\dot{\gamma}$  the shear rate of the flow. Combined with Newton's laws this leads to the classical Navier-Stokes equation. To solve this bulk differential equation, a boundary condition needs be specified. The no slip boundary condition (equal solid and fluid velocities), has long been commonly used. In the past decades however, numerous violations of this no slip boundary condition have been reported, both experimentally [12– 25] and numerically [26–31], especially when polymers were involved.

Navier [32] was the first to introduce the possibility of slip at the wall, assuming a linear constitutive equation at the interface: the friction stress of a layer of fluid sliding over the solid surface,  $\sigma_{\text{friction}}$  is proportional to the slip velocity  $V\colon \sigma_{\text{friction}} = kV$ , where k is the so-called Navier's or friction coefficient. k quantifies the ability of a given fluid to slip on a given solid surface. Balancing friction and viscous stresses, one can define the distance to the interface where the velocity profile extrapolates to zero, the so-called slip length k: k: The order of magnitude of the slip length varies from few nanometers [12, 14–16, 18, 26–28, 30] for simple fluids to micrometers [13, 17, 19–25] for complex fluids such as entangled polymer solutions or melts. It has also been

demonstrated that for soft elastic solids sliding on a solid surface, the friction stress was also obeying a Navier's equation, with a friction stress proportional to the sliding velocity, and on non adsorbing surfaces, the obtained Navier's friction coefficient was exactly the same for a crosslinked elastomer and for a sheared polymer melt of the same chemical nature, except for the crosslinks [25]. This in turn rises a new question: when viscoelastic fluids are involved, is it sufficient to postulate a single constant friction coefficient, or, as for bulk fluid, is it necessary to introduce a viscoelastic response for the interfacial stress? Indeed, when simple or complex fluids are solicited at times smaller than their longest characteristic time, they can no longer be considered as Newtonian and the bulk fluid response presents an elastic contribution at short times, with characteristic times which strongly depend on the nature of the molecular interactions, and is in the nanosecond range for simple fluids while it can become much longer than seconds for complex fluids. The shear stress then depends on the shear time and the bulk constitutive equation has to be modified. Is it necessary to introduce a time dependent Navier coefficient, going from a solid friction coefficient at short times to the classical Navier coefficient at longer times? If so, what physico-chemical phenomena rule the characteristic time of this change in friction response of the interface? Such a time dependent Navier coefficient has rarely been reported [13, 23, 28, 29, 31, 33] in the literature and an universal interfacial constitutive equation is still lacking to pave the way to what could become solid-liquid interfacial rheology.

Inspired by model bulk rheology experiments, we present an investigation the interfacial friction for series of model complex fluid in contact with two different model surfaces, and submitted to an abrupt change of shear. To do so, we used entangled polymer solutions, for which the longest characteristic time, the terminal time, or reptation time  $\tau_{\rm rep}$ , can easily be adjusted over a large range through the polymer volume fraction  $\phi$ , while keeping constant the local fluid - solid interactions.

<sup>\*</sup> Corresponding author: frederic.restagno@u-psud.fr

For such fluids, the slip length, directly linked to the interfacial stress, ranges from tens to thousands of micrometers, large enough to be easily measured. We put into evidence a progressive onset of slip at the wall, characterized by a dependence of the slip length versus the shear time, before reaching a steady state slip regime. All characteristics of this transient slip regime are deeply affected by the polymer volume fraction. To rationalize these results, we built a model for a Maxwell-like fluid in simple shear flow, and obeying a classical Navier's time independent boundary condition. The comparison between experimental data for the time evolution of the slip length during the onset of slip and this model allows one to draw some conclusions on the locality of the fluid - solid friction mechanisms.

## Experimental approach.

Velocimetry using fluorescence photobleaching is commonly used to measure slip lengths in polymer fluids (Fig.1). A drop of fluorescent photobleachable fluid is compressed between two plane solid surfaces. The thickness h of the drop is measured by spectroscopic reflectometry. A pattern is photobleached in the fluid which is then sheared during a monitored time t by displacing the top surface at a constant velocity  $V_{\rm shear} = d_{\rm shear}/t$ , where  $d_{\rm shear}$  is the total displacement of the top surface. The slip length at the bottom surface is directly measured by following the evolution of the displaced photobleached pattern, as previously described [25].

To adjust the characteristic times of the studied viscoelastic fluids, semi-dilute solutions with tunable volume fraction  $\phi$  of polystyrene (PS,  $M_{\rm n} = 10.2 \, {\rm Mg \cdot mol}^{-1}$ D = 1.08, Polymer Source Inc.) in diethyl phthalate (DEP) were used. High molar mass PS and ca. 1wt% of a photobleachable polystyrene  $(M_n = 429 \,\mathrm{kg \cdot mol}^{-1})$ D = 1.05, see Fig. S2) were dissolved in diethyl phthalate and toluene and were gently stirred for at least 3 weeks. Toluene was then evaporated at room temperature under vacuum during a week. The fluorescently labeled polystyrene contains nitro-benzoxadiazole (NBD) fluorescent groups emitting at 550 nm when excited at 458 nm at both chain ends. Synthesis protocol and characterization of PS di-NBD are detailed in Supplementary Materials. The respective viscosity  $\eta$  and reptation time  $\tau_{\rm rep}$  were measured for each solution by oscillatory rheology at 22° C using an Anton-Paar MCR 302 rheometer in a cone plate geometry (2° cone angle, 25 mm diameter). A classical viscoelastic behavior is evidence for all polymer solutions (see Fig. S4).

Table I summarizes the measured characteristics of the PS in DEP solutions.

Slip lengths for 5 solutions with  $\phi$  ranging from 0.023 to 0.061 were measured on two model substrates: a bare silicon wafer and a dense layer of grafted-to PS brushes. Bare silicon wafer (2" diameter, 3 mm width, Si-Mat Inc.) was cleaned before each slip measurement with a UV/O<sub>3</sub> treatment for 30 min. The layer of dense PS brushes was prepared following a previously published protocol [34]. Briefly, a self-assembled mono-

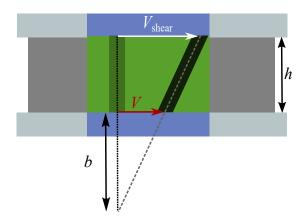


FIG. 1. Measurement of the slip length b of fluids by velocimetry using photobleaching. A drop of fluid, of thickness h, is sheared at a constant velocity  $V_{\rm shear}$  during a time t. The fluid slips with a velocity V on the bottom surface.

$\phi$	$\tau_{\rm rep} \; [{ m s}]$	$\eta$ [Pa·s]	$b_{\infty,\mathrm{PS}}$ [ $\mu\mathrm{m}$ ]	$b_{\infty,\mathrm{Si}}$ [µm]
0.0230	2.7	64	$44\pm1$	$58 \pm 3$
0.0314	8.3	401	$99 \pm 2$	$184 \pm 5$
0.0397	16.3	1,147	$249 \pm 6$	$327\pm7$
0.0495	24.3	3,840	$628\pm13$	$1,254\pm37$
0.0608	50	12,000	$1,217\pm37$	$2,116\pm31$

TABLE I. Experimental characteristics of semi-dilute solutions of PS in DEP.

layer of triethoxy(3-glycidyloxypropyl)-silane was vapor deposited on a Si wafer. The SAM was 0.9 nm thick as measured by ellipsometry. Amino end-functionalized PS  $(M_{\rm n}=5.0\,{\rm kg\cdot mol^{-1}},\,D=1.17,\,{\rm Polymer}$  Source Inc.) was covalently tethered to the SAM in the melt at 140 °C for 48 hours. After through rinsing of the non-covalently tethered chains, the grafted PS layer was 2.8 nm thick and was considered as a dense polymer brush. The solutions are sheared at various shear rates in the range  $[2\times 10^{-4}-5.7]\,{\rm s}^{-1}$ .

As shown in Figure 2 for 3 representative systems, the slip length b increases with the shear time t until it reaches a plateau. Similar results have been observed for all 5 volume fractions on the two substrates (see Supplementary Fig.S3). These data clearly evidence a transient behavior, corresponding to a progressive onset of slip before reaching a steady state regime. The characteristic time of the transient regime (dotted lines in Fig.2) depends on  $\phi$  but not on the substrate. Conversely, the plateau value obtained in the steady state regime, noted  $b_{\infty}$ , strongly depends on both  $\phi$  and the substrate. This complex dependence is interesting by itself and highlights that the stress transmission at the interface depends on both the local structure of the interface and on the bulk properties [35–37]. The discussion of the influence of the concentration on the slip length will be developed in a forthcoming paper. The transient behavior appears to

be independent of the shear velocity  $V_{\rm shear}$ , as the measurements presented in Figure 2 have been obtained for different values of  $V_{\rm shear}$ .

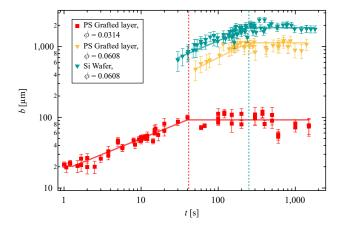


FIG. 2. Transient onset of slippage for polymer solutions. Slip length b of PS in DEP solutions as a function of the shear time t on a bare silicon wafer and on a grafted layer of PS brushes, for different PS volume fractions  $\phi$ . The dotted lines represent  $t=5\tau_{\rm rep}$ , a typical time for which the steady state regime is reached. The solid lines are guides to the eye.

In order to gain a better understanding of the observed transient regime, we built a simple mechanical model, based on the Navier's boundary condition and Maxwelllike fluids.

The polymer solution is considered as a Maxwell-like fluid, characterized by its viscosity  $\eta$  in the linear regime and its elastic modulus E, directly linked to its reptation time  $\tau_{\rm rep}$ :  $\tau_{\rm rep} = \eta/E$ . As the slip length b may depend on the shear time t, the real shear rate experienced by the fluid also depends on t, even for a constant shear velocity  $V_{\rm shear} = d_{\rm shear}/t$ . In the simple shear geometry illustrated in Fig. 1, one can link the shear rate dependence with t to b(t):

$$\dot{\gamma}(t) = \frac{V_{\text{shear}} - V(t)}{h} \tag{1}$$

$$= \frac{V_{\text{shear}}[h+b(t)] - V_{\text{shear}}t\dot{b}(t)}{[h+b(t)]^2}$$
 (2)

In a Maxwell-like fluid, one can write the viscous stress  $\sigma_{\rm visc}(t) = \eta \dot{\gamma}_{\rm visc}(t)$  and the elastic stress  $\sigma_{\rm elas}(t) = E \gamma_{\rm elas}(t)$ . At the solid/liquid interface, assuming the friction coefficient to be independent of the shear time, Navier's hypothesis gives  $\sigma_{\rm friction} = kV(t)$ . The stress balance at the interface and the expression of the imposed shear strain  $\gamma_{\rm tot} = \gamma_{\rm visc} + \gamma_{\rm elas}$  lead to a differential equation for the shear stress. Considering a zero shear stress at the beginning of the shear, the unique solution to this differential equation writes:

$$\sigma(t) = \frac{V_{\text{shear}} E \tau}{h} \left( 1 - e^{-t/\tau} \right) \tag{3}$$

where  $\tau = \frac{\tau_{\rm rep}}{1 + \frac{b_{\infty}}{h}}$  is a characteristic time depending on the steady-state slippage through  $b_{\infty} = \frac{\eta}{k}$ . Equation (3) is the expected expression of the shear stress for a Maxwell-like fluid, except for the fact that the characteristic time  $\tau$  now depends on the amount of slip at the wall. The total shear rate  $\dot{\gamma}$  may also be calculated and the viscous and elastic parts evaluated separately (cf SI).

Pearson and Petrie [38] were the first to introduce theoretically the notion of "retarded slip" due to the presence of a relaxation slip time  $\lambda_s$ , with a model based on an analogy with a mechanical model for Maxwell-like fluids. Considering a power-law slip model, Hill  $et\ al.$  [39] and Hatzikiriakos  $et\ al.$  [40] postulated a differential equation for the shear velocity:  $V + \lambda_s \frac{\mathrm{d}V}{\mathrm{d}t} = a\sigma^m$ , where a is a slip coefficient and m is the slip power-law exponent. The origin of the introduced relaxation slip time  $\lambda_s$  was not discussed in these papers. With our model, the postulated relaxation slip time  $\lambda_s$  can be clearly identified as the differential equation obtained for  $\sigma$  may be written for the slip velocity  $V:V+\dot{V}\tau=\frac{V_{\mathrm{shear}}E^T}{kh}$ . Here the characteristic time  $\tau=\lambda_s$  is directly linked to the slip properties through  $b_\infty$ , the fluid dynamics through  $\tau_{\mathrm{rep}}$  and the geometry of the experiment through h.

Combining equation (3) to the dependence of the shear rate with t (eq. (1) and (2)) allows one to solve the differential equation obtained for b(t), with the initial no slip condition:

$$b(T) = h \left[ \frac{T(1+X)}{T - \frac{X}{1+X}e^{-T(1+X)} + \frac{X}{1+X}} - 1 \right]$$
(4)

where  $T=\frac{t}{\tau_{\rm rep}}$  compares the shear time t and the reptation time  $\tau_{\rm rep}$ .  $X=\frac{b_\infty}{h}$  is the ratio between the steady state slip length  $b_\infty$  and the thickness h of the sheared drop of fluid. Taking into account Navier's hypothesis for a Maxwell-like fluid affords a complex temporal dependence of the slip length. It is worth noting that equation (4) is independent of the shear velocity  $V_{\rm shear}$  and thus of the apparent shear rate  $\dot{\gamma}_{\rm app}=V_{\rm shear}/h$ , in agreement with our experimental results.

As shown in Figure 3a, no matter what is the value of the parameter X, the shear stress calculated from eq. (3) increases with the shear time, before reaching a plateau. The value of X clearly affects the dynamics of the onset of slippage: the larger the thickness h compared to  $b_{\infty}$  (smaller X), the longer the transient slip regime. The dependence of the calculated slip length versus the shear time, presented in Figure 3b, appears however only weakly affected by the value of X.

The theoretical evolution of  $b(t)/b_{\infty}$  shown in Fig3b, is qualitatively similar to the trend of the experimental data: b(t) increases before reaching a steady state regime. A shear time longer than few reptation times is needed to obtain an almost constant slip length. For all X values, the slip length is larger than  $0.8b_{\infty}$  at T=5, as indicated by the dotted line in Fig3b.

To compare quantitatively the experimental data to the prediction of eq. (4), we used the following proce-

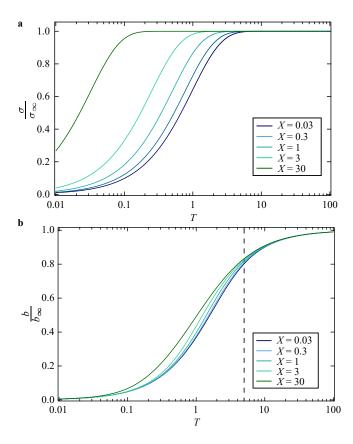


FIG. 3. Slippage of a Maxwell-like fluid following the Navier's boundary condition. a Normalized shear stress  $\sigma/\sigma_{\infty}$  as a function of the normalized shear time  $T=t/\tau_{\rm rep}$ . b Normalized slip length  $b/b_{\infty}$  as a function of the normalized shear time  $T=t/\tau_{\rm rep}$ . The dotted line represents T=5, at which the steady state regime is typically reached. All the calculations are made for 5 non-denationalized values  $X=b_{\infty}/h$ , with h the height of the sheared fluid.

dure. The thickness h of the drop, the reptation time  $\tau_{\rm rep}$  and the slip length depending on the shear time b(t)are measured independently. We fitted the experimental data with eq.(4) with  $b_{\infty}$  as an adjustable parameter. Table I summarizes the fitted values for  $b_{\infty}$ . Figure 4 presents the measured (symbols) and calculated (lines) normalized slip lengths  $b/b_{\infty}$  as a function of the normalized shear time  $T = t/\tau_{\rm rep}$ . All experimental data (five solutions and two surfaces) collapse on a master curve, indicating a universal behavior, only depending on both the volume fraction  $\phi$  and the shear time t, but independent of the solid substrate. Note that in the experiments, the thickness h of the sheared drop is chosen to be as close as possible to  $b_{\infty}$  in order to minimize the error bars on the measured b values. Therefore experimental X values only vary within one decade  $(X \in [0.3 - 3.8])$ . The experimental values can thus be compared with a theoretical model calculated with the corresponding X values. The model clearly well captures the temporal evolution of b(t).

A slight difference between model and experimental

data appears for T<1. The experimental slip lengths estimated by our model seem underestimated compared to the experiments. These points correspond to large shear velocities. For these shear velocities, we enter in the shear-thinning regime of the fluid. This shear thinning regime is out of the scope of the present mechanical model, which only deals with linear viscoelastic fluids. At large T, the time of diffusion of labeled polymers becomes comparable to the shear time, leading to underestimate the error bars for b(t). The good agreement between model and experimental data in the Newtonian regime confirms that viscoelasticity combined to a linear friction fully describe the onset of slippage in these complex fluids.

No viscoelastic response of friction at the wall is needed to account for the observed dependence of the slip length on the shearing time. This confirms the idea that the interfacial friction is a local quantity, as already observed for polymer melts [25, 41, 42]. If indeed governed by phenomena at monomer or solvent molecular scales, the characteristic relaxation times associated to interfacial friction should be several orders of magnitude smaller than the relaxation times of the model viscoelastic fluids used here, and not accessible to the present experiments. The picture of a locally determined interfacial friction could be affected by chains adsorbed at the solid surface. The substrates used here have been specifically chosen to minimize adsorption: PS is known to adsorb slowly (several hours) on bare silicon wafers [43], and we have shown (see SI) that indeed a weakly dense adsorbed layer could form on silica in conditions comparable to our experiments on bare silica, while the dense brush of short PS chains prevents adsorption of high molar mass PS chains on the other investigated surface. However, we see no evidence of any effect of the evolution of such an adsorbed layer during the slippage experiments: they were all done at random order for  $V_{\mathrm{shear}}$  and  $\phi$ . We could not notice any effect of the time of contact of the solution with the surface on the obtained results. This is why the picture of a progressive onset of slippage controlled by the viscoelasticity of the fluid, while keeping a time independent Navier's coefficient appears fully efficient to account for experimental data.

To conclude, we have provided unambiguous experimental evidences of the existence of a progressive increase in slip length with shearing time before reaching a steady state plateau, for polymer solutions flowing on ideal surfaces. A mechanical model based on the Navier's hypothesis for Maxwell-like fluids has been built to describe this transient onset of slip, and pin point the mechanisms at stake. The good agreement between model and experiments validates the main hypothesis of the model: on ideal substrates (no adsorbed chains), the friction is driven by local phenomena and no elastic contribution to interfacial friction is needed to account for the onset of slip. The model, applicable to any linear viscoelastic fluid, provides a firm framework to identify which parameters govern the onset of slip for fluids others than

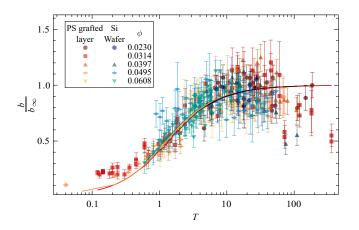


FIG. 4. Comparison between measured slippage of polymer fluids and calculated Maxwell-like fluid slippage. Normalized slip length  $b/b_{\infty}$  of PS in DEP solutions as a function of the normalized shear time  $T=t/\tau_{\rm rep}$  on a bare silicon wafer and on a grafted layer of PS brushes. The lines correspond to the calculation by equation (4),  $b_{\infty}$  being the only adjustable parameters.

polymer solutions. As the shear stress appears to be

more sensitive than the slip length to details of the experimental geometry in the transient slip regime, this work highlights the importance of studying the interfacial rheology at a solid/liquid interface by analyzing the temporal evolution of the interfacial shear stress. The generality of the model may also lead to a better understanding of the molecular mechanisms responsible for the instabilities observed in extrusion process. We anticipate that extending this approach will contribute to understand fluid dynamics in different regimes, such as flow in nanoconfinement and turbulence in transient regimes.

## ACKNOWLEDGMENTS:

This work was supported by ANR-ENCORE program (ANR-15-CE06-005). We thank M. Corpart for experimental help. F.R. thanks J.D. McGraw and C. Derail for regular discussions.

## ASSOCIATED CONTENT

Supporting Information available: Experimental methods and supporting figures.

- [1] Holt, J. K.; Park, H. G.; Wang, Y.; Stadermann, M.; Artyukhin, A. B.; Grigoropoulos, C. P.; Noy, A.; Bakajin, O. Fast Mass Transport Through Sub-2-Nanometer Carbon Nanotubes. *Science* 2006, 312, 1034–1037.
- [2] Majumder, M.; Chopra, N.; Hinds, B. J. Mass Transport through Carbon Nanotube Membranes in Three Different Regimes: Ionic Diffusion and Gas and Liquid Flow. ACS Nano 2011, 5, 3867–3877.
- [3] Qin, X.; Yuan, Q.; Zhao, Y.; Xie, S.; Liu, Z. Measurement of the Rate of Water Translocation through Carbon Nanotubes. *Nano Letters* 2011, 11, 2173–2177.
- [4] Baek, Y.; Kim, C.; Seo, D. K.; Kim, T.; Lee, J. S.; Kim, Y. H.; Ahn, K. H.; Bae, S. S.; Lee, S. C.; Lim, J.; Lee, K.; Yoon, J. High performance and antifouling vertically aligned carbon nanotube membrane for water purification. *Journal of Membrane Science* 2014, 460, 171– 177.
- [5] Radha, B. et al. Molecular transport through capillaries made with atomic-scale precision. *Nature* 2016, 538, 222–225.
- [6] Abraham, J.; Vasu, K. S.; Williams, C. D.; Gopinadhan, K.; Su, Y.; Cherian, C. T.; Dix, J.; Prestat, E.; Haigh, S. J.; Grigorieva, I. V.; Carbone, P.; Geim, A. K.; Nair, R. R. Tunable sieving of ions using graphene oxide membranes. *Nature Nanotechnology* 2017, 12, 546–550.
- [7] Ajdari, A.; Bocquet, L. Giant Amplification of Interfacially Driven Transport by Hydrodynamic Slip: Diffusio-Osmosis and Beyond. *Physical Review Letters* 2006, 96, 186102.
- [8] Pennathur, S.; Eijkel, J. C. T.; Van Den Berg, A. Energy conversion in microsystems: is there a role for micro/nanofluidics? Lab on a Chip 2007, 7, 1234–1237.

- [9] Ren, Y.; Stein, D. Slip-enhanced electrokinetic energy conversion in nanofluidic channels. *Nanotechnology* 2008, 19, 195707.
- [10] Bouzigues, C. I.; Tabeling, P.; Bocquet, L. Nanofluidics in the Debye Layer at Hydrophilic and Hydrophobic Surfaces. *Physical Review Letters* 2008, 101, 114503.
- [11] Goswami, P.; Chakraborty, S. Energy Transfer through Streaming Effects in Time-Periodic Pressure-Driven Nanochannel Flows with Interfacial Slip. *Langmuir* 2010, 26, 581–590.
- [12] Pit, R.; Hervet, H.; Léger, L. Direct experimental evidence of slip in hexadecane: solid interfaces. *Physical Review Letters* 2000, 85, 980–983.
- [13] Zhu, Y.; Granick, S. Rate-Dependent Slip of Newtonian Liquid at Smooth Surfaces. *Physical Review Letters* 2001, 87, 096105.
- [14] Cottin-Bizonne, C.; Cross, B.; Steinberger, A.; Charlaix, E. Boundary Slip on Smooth Hydrophobic Surfaces: Intrinsic Effects and Possible Artifacts. *Physical Review Letters* 2005, 94, 056102.
- [15] Secchi, E.; Marbach, S.; Niguès, A.; Stein, D.; Siria, A.; Bocquet, L. Massive radius-dependent flow slippage in carbon nanotubes. *Nature* **2016**, *537*, 210–213.
- [16] Cottin-Bizonne, C.; Steinberger, A.; Cross, B.; Raccurt, O.; Charlaix, E. Nanohydrodynamics: The Intrinsic Flow Boundary Condition on Smooth Surfaces. *Lang*muir 2008, 24, 1165–1172.
- [17] Durliat, E.; Hervet, H.; Léger, L. Influence of grafting density on wall slip of a polymer melt on a polymer brush. *Europhysics Letters* 1997, 38, 383–388.
- [18] Bonaccurso, E.; Butt, H.-J.; Craig, V. S. J. Surface Roughness and Hydrodynamic Boundary Slip of a New-

- tonian Fluid in a Completely Wetting System. *Physical Review Letters* **2003**, *90*, 144501.
- [19] Boukany, P. E.; Hemminger, O.; Wang, S.-Q.; Lee, L. J. Molecular Imaging of Slip in Entangled DNA Solution. Physical Review Letters 2010, 105, 027802.
- [20] Cuenca, A.; Bodiguel, H. Submicron Flow of Polymer Solutions: Slippage Reduction due to Confinement. *Physical Review Letters* 2013, 110, 108304.
- [21] Bäumchen, O.; Jacobs, K. Slip effects in polymer thin films. Journal of Physics: Condensed Matter 2009, 22, 033102.
- [22] Ilton, M.; Salez, T.; Fowler, P. D.; Rivetti, M.; Aly, M.; Benzaquen, M.; McGraw, J. D.; Raphaël, E.; Dalnoki-Veress, K.; Bäumchen, O. Adsorption-induced slip inhibition for polymer melts on ideal substrates. *Nature Communications* 2018, 9, 1–7.
- [23] Cross, B.; Barraud, C.; Picard, C.; Léger, L.; Restagno, F.; Charlaix, E. Wall slip of complex fluids: Interfacial friction versus slip length. *Physical Review Flu*ids 2018, 3, 062001.
- [24] Boukany, P. E.; Tapadia, P.; Wang, S.-Q. Interfacial stick-slip transition in simple shear of entangled melts. *Journal of Rheology* 2006, 50, 641–654.
- [25] Hénot, M.; Drockenmuller, E.; Léger, L.; Restagno, F. Friction of Polymers: from PDMS Melts to PDMS Elastomers. ACS Macro Letters 2018, 7, 112–115.
- [26] Thompson, P. A.; Robbins, M. O. Shear flow near solids: Epitaxial order and flow boundary conditions. *Physical Review A* 1990, 41, 6830–6837.
- [27] Bocquet, L.; Barrat, J.-L. Hydrodynamic boundary conditions, correlation functions, and Kubo relations for confined fluids. *Physical Review E* 1994, 49, 3079–3092.
- [28] Thompson, P. A.; Troian, S. M. A general boundary condition for liquid flow at solid surfaces. *Nature* 1997, 389, 360–362
- [29] Priezjev, N. V.; Troian, S. M. Molecular Origin and Dynamic Behavior of Slip in Sheared Polymer Films. *Physical Review Letters* 2004, 92, 018302.
- [30] Chen, S.; Wang, H.; Qian, T.; Sheng, P. Determining hydrodynamic boundary conditions from equilibrium fluctuations. *Physical Review E* 2015, 92, 043007.

- [31] Omori, T.; Inoue, N.; Joly, L.; Merabia, S.; Yamaguchi, Y. Full characterization of the hydrodynamic boundary condition at the atomic scale using an oscillating channel: Identification of the viscoelastic interfacial friction and the hydrodynamic boundary position. *Physical Review Fluids* 2019, 4, 114201.
- [32] Navier, C. L. Mémoire de l'académie des sciences de l'institut de France; Imprimerie royale, 1823; pp 389-440.
- [33] Craig, V. S. J.; Neto, C.; Williams, D. R. M. Shear-Dependent Boundary Slip in an Aqueous Newtonian Liquid. *Physical Review Letters* 2001, 87, 054504.
- [34] Chennevière, A.; Cousin, F.; Boué, F.; Drockenmuller, E.; Shull, K. R.; Léger, L.; Restagno, F. Direct Molecular Evidence of the Origin of Slip of Polymer Melts on Grafted Brushes. *Macromolecules* 2016, 49, 2348– 2353.
- [35] Mhetar, V.; Archer, L. A. Slip in entangled polymer solutions. *Macromolecules* 1998, 31, 6639–6649.
- [36] Plucktaveesak, N.; Wang, S.-Q.; Halasa, A. Interfacial Flow Behavior of Highly Entangled Polybutadiene Solutions. *Macromolecules* 1999, 32, 3045–3050.
- [37] Sanchez-Reyes, J.; Archer, L. A. Interfacial Slip Violations in Polymer Solutions: Role of Microscale Surface Roughness. *Langmuir* 2003, 19, 3304–3312.
- [38] Pearson, J.; Petrie, C. Polymer systems: deformation and flow, macmillan ed.; Wetton RE, Whorlow RH, 1968; pp 163–187.
- [39] Hill, D. A.; Hasegawa, T.; Denn, M. M. On the apparent relation between adhesive failure and melt fracture. Journal of Rheology 1990, 24.
- [40] Hatzikiriakos, S. G.; Dealy, J. M. Wall slip of molten high density polyethylene. I. Sliding plate rheometer studies. *Journal of Rheology* 1991, 35, 497–523.
- [41] De Gennes, P.-G. Écoulements viscométriques de polymAlres enchevêtrés. C. R. Acad. Sc. Paris 1979, 219–220.
- [42] BÃdumchen, O.; Fetzer, R.; Jacobs, K. Reduced Interfacial Entanglement Density Affects the Boundary Conditions of Polymer Flow. *Physical Review Letters* 2009, 103, 247801.
- [43] Housmans, C.; Sferrazza, M.; Napolitano, S. Kinetics of Irreversible Chain Adsorption. *Macromolecules* 2014, 47, 3390–3393.