Train-by-Reconnect: Decoupling Locations of Weights from Their Values

Yushi Qiu Reiji Suda Graduate School of Information Science and Technology, The University of Tokyo {yushi621, reiji}@is.s.u-tokyo.ac.jp

Abstract

What makes untrained deep neural networks (DNNs) different from the trained performant ones? By zooming into the weights in well-trained DNNs, we found that it is the *location* of weights that holds most of the information encoded by the training. Motivated by this observation, we hypothesized that weights in DNNs trained using stochastic gradient-based methods can be separated into two dimensions: the location of weights, and their exact values. To assess our hypothesis, we propose a novel method called *lookahead permutation* (LaPerm) to train DNNs by reconnecting the weights. We empirically demonstrate LaPerm's versatility while producing extensive evidence to support our hypothesis: when the initial weights are random and dense, our method demonstrates speed and performance similar to or better than that of regular optimizers, e.g., *Adam*. When the initial weights are random and sparse (many zeros), our method changes the way neurons connect, achieving accuracy comparable to that of a well-trained dense network. When the initial weights share a single value, our method finds a weight agnostic neural network with far-better-than-chance accuracy.

1 Introduction

Conventional gradient-based algorithms for training deep neural networks (DNNs), such as stochastic gradient descent (SGD), find the appropriate numerical values for a set of predetermined weight vectors θ . These algorithms apply the changes $\Delta \theta$ to θ at each iteration. Denoting the weight vectors at the *t*-th iteration as θ_t , the following update rule is used: $\theta_t \leftarrow \theta_{t-1} + \Delta \theta_{t-1}$. Therefore, we have the relationship between a trained and an untrained DNN: $\theta_T = \theta_0 + \sum_{t=1}^T \Delta \theta_t$, given the initial weights θ_0 and the weights θ_T obtained by training the network for *T* iterations. However, since $\Delta \theta_t$ is dependent on θ_{t-1} and $\Delta \theta_{t-1}$ for every *t*, it is difficult to directly interpret from the term $\sum_{t=1}^T \Delta \theta_t$ what is the most substantial change that the training has applied to the initial weights.

In this work, we examine the relationship between θ_0 and θ_T from a novel perspective by hypothesizing that weights can be decoupled into two dimensions: the *locations* of weights and their *exact values*. DNNs can be trained following the same stochastic gradient-based regime but using a fundamentally different update rule: $\theta_t \leftarrow \sigma_t(\theta_{t-1})$, for a permutation operation σ_t . Consequently, we have $\theta_T = \sigma_T(...(\sigma_1(\theta_0)))$, and thus have $\theta_T = \sigma_k(\theta_0)$ for σ_k from the same permutation group. Supporting our hypothesis, in the first half of this paper, we demonstrate that SGD encodes information to DNNs in the way their weights are connected. In the latter half of this paper, we show that given an appropriately chosen neural architecture initialized with *random weights*, while fine-tuning of the exact values of weights is essential for reaching state-of-the-art results, properly determining the location of weights alone plays a crucial role in making neural networks performant.

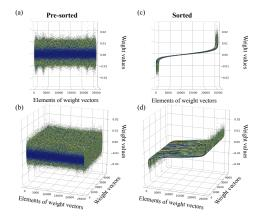
In Section 2, we describe an interesting phenomenon in the distribution of weights in trained DNNs, which casts light on understanding how training encodes information. In Section 3, we show that

34th Conference on Neural Information Processing Systems (NeurIPS 2020), Vancouver, Canada.

it is possible to translate stochastic gradient updates into *permutations*. In Section 4, we propose a novel algorithm, named *lookahead permutation (LaPerm)*, to effectively train DNNs by reconnection. In Section 5, we showcase LaPerm's versatility in both training and pruning. We then improve our hypothesis based on empirical evidence.

2 Similarity of Weight Profiles (SoWP)

DNNs perform chains of mathematical transformations from their input to output layers. At the core of these transformations is *feature extraction*. Artificial neurons, the elementary vector-to-scalar functions in neural networks, are where feature extraction takes place. We represent the incoming weighted connections of a neuron using a one-dimensional vector (flattened if it has a higher dimension, e.g., convolutional kernel), which we refer to as a *weight vector*. We then represent all neuron connections between two layers by a *weight matrix* in which columns are weight vectors.



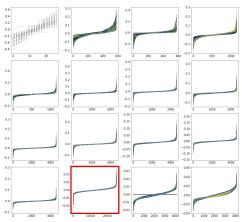


Figure 1: *Profiling* a weight matrix in a pretrained VGG16 on ImageNet. Parts (b) and (d) are the same plots as (a) and (c), respectively, from different viewing angles. The color of each single scatter plot is chosen in order, cyclically, from midnight-blue, gold, dark-green, and steel-blue.

Figure 2: *Profiling* all weight matrices in a pre-trained VGG16. The weight profile selected for Figure 1 is marked in red. The *z*-axes are hidden, as in Figure 1.

To gain insight into how the information is encoded in a trained DNN, we zoom into the weight vectors. Here, we visualize a weight matrix by drawing a scatter plot for each of its weight vectors, where the *x*- and *y*-axis indicate the indices and weight values associated with each entry, respectively. We stack these scatter plots on the same figure along the *z*-axis, such that all plots share the same *x* and *y*-axis. Figure 1 (a) and (b) show such a visualization of a weight matrix from different viewing angles; it represents all weighted connections between the last convolutional layer and the first fully-connected layer in VGG16 [43] pre-trained on ImageNet [7]. At a glance, these plots appear to be roughly zero-mean, but as a jumble of random-looking points. Nothing is particularly noticeable *until we sort all the weight vectors* and redo the plots to obtain Figure 1 (c) and (d). The patterns shown on these figures imply that *all 4096 weight vectors have almost identical distributions and centers* as their scatter plots closely overlap with each other. In the forthcoming discussion, we refer to sorted weight vectors as a *weight profile*.

As shown in Figure 2, although the shapes may vary, similar patterns are observed in most layers. We also found these patterns in every other tested pre-trained convolutional neural network (CNN), such as ResNet50 [15], MobileNet [17], and NASNet [54]. Please refer to Appendix A.2 for their visualizations. We call this phenomenon of weight vectors associated with a group of neurons possessing strikingly similar statistical properties, the *similarity of weight profiles (SoWP)*. It reveals the beauty and simplicity of how well-trained neural networks extract and store information.

Similarity is where two or more objects lack differentiating features. SoWP implies that many features encoded by training are lost after sorting. In other words, the features are mostly stored in the order of weights before sorting. Consequently, SoWP allows the weights of a well-trained DNN

to be near-perfectly separated into two components: the *locations* (relative orders) of weights and a statistical distribution describing their *exact values*.

3 Is Permutation the Essence of Learning?

If information can truly be encoded in the relative order of weights, we would expect changes in this order to reflect the training progress. We train a fully-connected DNN with two hidden layers (100 ReLU units each) using the MNIST database [26]. In isolation, we train using the same architecture and initialization under three different settings: (1) SGD (1e-1) with no regularization. (2) *Adam* (1e-3) with no regularization. (3) *Adam* (1e-3) with L2 regularization [24]. The learning rates in all experiments are divided by 2 and 5 at the 10th and 20th epochs. Full experimental settings are given in the Appendix. We extract the orders of weights during the training by focusing on their *rankings* within each weight vector.

The ranking of a weight vector w_j is defined as a vector R_j , where $\#R_j = \#w_j$, of distinct integers in $[0, \#w_j)$, such that $w_j[p] > w_j[q]$ implies $R_j[p] > R_j[q]$, for all integers $p, q \in [0, \#w_j), p \neq q$. Here, $\#w_j$ denotes the number of elements in w_j ; and $w_j[p]$ denotes the *p*-th element of the vector w_j . If the ranking $R_{j,t}$ of w_j at the *t*-th iteration is different from $R_{j,t-1}$ at the t-1-th iteration, there must exist a *permutation* σ_t such that $R_{j,t} = \sigma_t(R_{j,t-1})$. For simplicity, we compute $D_{j,t} = |R_{j,t} - R_{j,t-1}|$, which we refer to as the *ranking distance*. The *i*-th entry of the ranking distance $D_{j,t}[i]$ indicates the distance of change in the ranking of $w_j[i]$ in the past iteration.

For a weight matrix W, we compute mean: $\overline{D_t} = \sum_j \sum_i D_{j,t}[i]/\#W$, where #W is the total number of entries in W, and the standard deviation: $SD[D_t] = \sqrt{\sum_j \sum_i (D_{j,t}[i] - \overline{D_t})^2 / \#W}$ of the ranking distance.

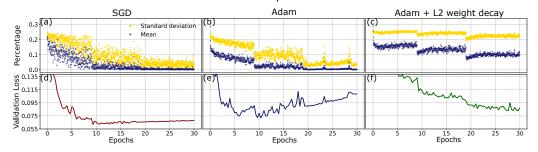


Figure 3: Monitoring ranking distance and validation loss in the first weight matrix of the network. Each column title indicates the experimental setting. Shown under each title (top to bottom) is the evolution of the ratio of the mean and standard deviation of the ranking distance to the size of the weight vector, i.e., $\overline{D_t}/784$ and $SD[D_t]/784$, and the trend of validation loss on 10,000 test images.

Results and Analysis We briefly point out that in the results shown in Figure 3, changes in the ranking reflect the progress of learning. The behaviors of permutations in (a)~(c) show unique traits under each setting. In (a), the trend seems random, especially when the learning rate is 0.1, reflecting how SGD updates largely depend on the randomly sampled batches. In contrast, in (b) and (c), since the *Adam* updates consider previous gradients, the permutations appear to follow a particular trend. In (c), when L2 regularization is applied, the change in ranking is more significant in both number and size. This implies that the weights become smaller and closer to each other because of the weight penalties. The closer they are, the easier their rankings can be swapped, and the greater the ranking distance the swap would cause by an update. Moreover, in (b) and (e) at around the 24th and 29th epoch, the sharp rise in the mean of the ranking distance predicts a deterioration in validation loss. The full experiment and analysis are presented in the Appendix.

4 Lookahead Permutation (LaPerm)

Motivated by the observation in Section 3 that the changes in the ranking (order) of weights reflect the progress of training, we try to achieve the inverse: we propose LaPerm, a method for training DNNs by *reconnecting* the weights. This method adopts an inner loop structure similar to the Lookahead (LA) optimizer [52] and the Reptile optimizer [38]. Pseudocode for LaPerm is shown in Algorithm 1.

We consider training a feedforward network $F_{\theta_0}(x)$ with initial weights $\theta_0 \sim D_{\theta}$. Before the training starts, LaPerm creates a copy of θ_0 and sorts every weight vector of this copy in ascending order.

We store the newly created copy as θ_{sorted} . At any step t during training, LaPerm holds onto both θ_{sorted} and θ_t , where θ_{sorted} is served as a preparation for *synchronization* and is maintained as sorted throughout training; Weights θ_t , which are updated regularly at each mini-batch using an inner optimizer, Opt, of choice, e.g., *Adam*, are used as a reference to permute θ_{sorted} .

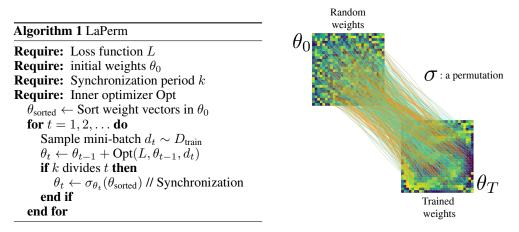


Figure 4: (Left) Pseudocode for LaPerm. (Right) Given a randomly initialized fully-connected DNN with one hidden layer trained using MNIST [26], one typical weight vector associated with the hidden layer before (upper left) and after training (lower right) using LaPerm. Reconnected weights with same values are connected using a green or orange arrow chosen at random.

Synchronization Once every k steps, synchronization: $\theta_t \leftarrow \sigma_{\theta_t}(\theta_{\text{sorted}})$ is performed, where σ_{θ_t} is a permutation operation generated based on θ_t . We refer to k as the synchronization period (sync period). More formally, synchronization involves the following two steps: 1) permuting the weight vector w'_j in θ_{sorted} according to its counterpart w_j in θ_t such that w_j and w'_j have the same ranking (defined in Section 3) for every j; and 2) assigning the permuted θ_{sorted} to θ_t . It is important to keep weight vectors in θ_{sorted} as always sorted so that the permutation can be directly generated by indexing each w'_j using the ranking R_j of w_j with no extra computational overhead. Optionally, we could make a copy θ'_{sorted} before synchronization and only permute θ'_{sorted} so that θ_{sorted} is unchanged.

In essence, how exactly the magnitude of weights in θ_t have been updated by Opt is not of interest; θ_t is only considered to be a correction to the ranking of θ_0 . In other words, we extract permutations from θ_t . If the total number of training batches N and synchronization period k are chosen such that k divides N, at the end of the training, the network's weights θ_T is guaranteed to be $\sigma(\theta_0)$, for a weight vector-wise permutation σ . A visualization of such permutation is shown in Figure 4 (Right).

Computational Complexity Sorting is required to get the rankings of weight vectors at synchronization. Suppose we use a linearithmic sorting method for weight vectors of size $\#w_j$, an inner optimizer with time complexity T, and sync period k. In this case, the amortized computational complexity for one LaPerm update is $O(T + \frac{1}{k}\sum_{j} \#w_j \log \#w_j)$. When k and the learning rate of the inner optimizer are chosen such that the weight distribution and range of θ_t are similar to those of the initial weights θ_0 , the performance of sorting can be improved by adopting, e.g., bucket sort, especially when the weights are near-uniformly distributed. In modern DNN architectures, the average size of weight vectors is usually under 10^4 , e.g., in ResNet50 and MobileNet, it is approximately 1017 and 1809, respectively.

5 Experiments: A Train-by-Reconnect Approach

In this section, we reconnect randomly weighted CNNs listed in Table 1 trained with the MNIST [26] and CIFAR-10 [23] datasets using LaPerm under various settings. LaPerm has two hyperparameters to itself: the initial weights θ_0 and sync period k. In Section 5.1, we examine how the distribution of θ_0 affects LaPerm's performance. In Section 5.2, we vary the size of k within a wide range and analyze its effect on optimization. In Section 5.3, based on the experimental results, we improve our hypothesis initially stated in Section 1. In Section 5.4, we test our hypothesis as well as comprehensively assess the capability of LaPerm to train sparsely-initialized neural networks from scratch. In Section 5.5, we create weight agnostic neural networks with LaPerm. Here, we only show hyperparameter settings

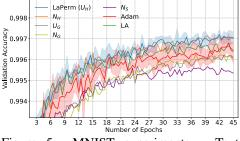
Network	Conv7	Conv2	Conv4	Conv13	ResNet50
Conv Layers	2x32, 32(5x5;Stride 2) 2x64, 64(5x5;Stride 2) 128 (4x4)	2x64, pool	2x64, pool 2x128, pool	2x64, pool, 2x128, pool 3x256, pool 3x512, pool, 3x512, pool	16, 16x16 16x32 16x64
FC Layers	10	256, 256, 10	256, 256, 10	512, 10	avg-pool, 10
All / Conv Weights	s 325k / 326k	4.3M / 38K	2.4M / 260K	14.9M / 14.7M	760K / 760K
Epochs / Batch	45 / 50	125 / 50	90 or 125 / 50	125 / 50	200 / 50

Table 1: Architectures used in the experiments. The table is modified based on [9, 53]. Convolutional networks, if not specified, use 3x3 filters in convolutional (Conv) layers with 2x2 maxpooling (*pool*) followed by fully-connected (FC) layers. Conv2 and Conv4 are identical to those introduced in [9]. Newly introduced Conv7 is modified based on LeNet5 [25], and Conv13 is a modified VGG [43] network for CIFAR-10 adapted from [35].

necessary for understanding the experiments. Detailed settings are in Table 1 and Appendix A.4. The usage of batch normalization (BN) [19] is explained in Appendix A.4.6.

5.1 Varying the Initial Weights We train Conv7 on MNIST using different random initializations: He's uniform $U_{\rm H}$ and normal $N_{\rm H}$ [14], Glorot's uniform $U_{\rm G}$ and normal $N_{\rm G}$ [11]. We also train the same network initialized with $N_{\rm H}$ using *Adam* [22] and LA [52] in isolation. The trained weights obtained with *Adam* at the best accuracy are shuffled weight vector–wise and used as another initialization for LaPerm, which we refer to as $N_{\rm S}$. We use five random seeds and train the network for 45 epochs with a batch size of 50 and a learning rate decay of 0.95. We choose k = 20 for LaPerm. For all experiments in this paper, LaPerm and LA use *Adam* as the inner optimizer.

The results are presented in Figure 5. While only a small discrepancy is observed between LaPerm's validation accuracy using $U_{\rm H}$ and $N_{\rm H}$, they are consistently ~0.1% above that of $U_{\rm G}$ and $N_{\rm G}$, which shows the importance of the statistical properties of weight for LaPerm to reach the last bit of accuracy. $N_{\rm S}$ performs similarly to $N_{\rm G}$ until the 25th epoch, where it stops improving. A possible cause is that *Adam* over-adapted the values of weights in its training. When weights were shuffled to obtain $N_{\rm S}$, it became difficult to rediscover the right permutation.



Overall, although LaPerm pulls all the weights back it to uniform random values every 20 batches (*k*=20), f we see no disadvantage in its performance compared with *Adam* and LA. This observation implies that the synchronization, encodes information to the weights captured by extracting their change in ranking. In the

Figure 5: MNIST experiments. Text "LaPerm" is omitted except for $U_{\rm H}$. The band, if shown, indicates the minimum and maximum values obtained from five runs, otherwise they are omitted for visual clarity.

with Adam and LA. This observation implies that the inner optimizer of LaPerm, between each synchronization, encodes information to the weights in a manner that can be almost perfectly captured by extracting their change in ranking. In the end, we obtained state-of-the-art accuracy using MNIST, i.e., ~0.24% test error, which slightly outperformed Adam and LA.

5.2 Understanding the Sync Period k In Section 5.1, we observe that LaPerm succeeds at interpreting θ_t as a permutation of θ_0 . What happens if we vary the value of k? We train Conv4 on CIFAR-10 and sweep over 1 to 2000 for k. The results are shown in Figure 6(a). We observe an unambiguous positive correlation between the size of the sync period k and the final validation and training accuracy. Interestingly, when k = 2000, i.e., sync only once every two epochs, its accuracy started as the slowest but converged to the highest point, whereas for $k \leq 100$, the trend starts fast but ends up with much lower accuracy. To see this clearly, in Figure 6 (b) and (c), we smoothed [42] the accuracy curves and found that before the 60th epoch (shown in (b)), the accuracies are negatively correlated with k, but are reversed afterward (shown in (c)).

It is worth noting that when k=1, LaPerm shows significant degradation in its performance, which implies that one batch update is not enough to alter the structure of weights such that the newly added information can be effectively interpreted as permutations. In contrast, in (d) for k=2000, sharp fluctuations are observed after and before synchronization, which implies that the 2000 updates of the inner optimizer might have encoded information in a way that is beyond just permutations. However, we argue that this extra information in the latter case is not fundamentally important, as omitting it did not have a significant negative impact on the final accuracy.

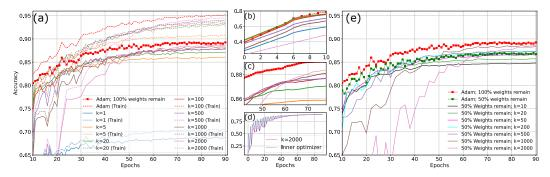


Figure 6: Conv4 on CIFAR-10. Conv4 trained for 90 epochs using a batch size of 50, with k chosen from {1, 5, 10, 20, 50, 100, 200, 500, 1000, 2000}. In (a)~(d), Conv4 is fully initialized. (b) and (c) are smoothed curves for specific epochs in the experiment. (d) shows validation accuracy of the inner optimizer when k=2000. (e) shows the behavior of LaPerm when the initial weights are randomly pruned. The training accuracies, if shown, are obtained by going through 30,000 randomly selected training examples.

Finally, we train Conv2, Conv4, and Conv13 initialized with $U_{\rm H}$ on CIFAR-10 [23], using a batch size of 50, and compare LaPerm with *Adam* and LA. We safely choose k to be 1000 for all architectures, i.e., the synchronization is done once per epoch.

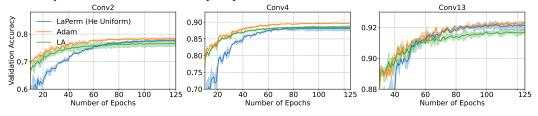


Figure 7: Validation accuracy of Conv2, Conv4, and Conv13 on CIFAR-10.

The results are shown in Figure 7. Similar to Figure 6, LaPerm using large k started slow but demonstrated a steep growth trend in all cases. In addition, we observe growth in LaPerm's performance compared with regular optimizers as the network grows large. This observation could be partially attributed to a large number of possible permutations in heavily parameterized DNNs. For a DNN with N weight vectors each of size $\#w_j$, not considering biases, LaPerm has access to $\prod_j^N \#w_j!$ different permutations. This number for Conv2, Conv4, Conv7, and Conv13 is approximately $10^{1.6e7}$, 10^{8e6} , 10^{8e5} , and 10^{5e7} , respectively.

5.3 Two Dimensions of Weights Hypothesis We formalize our claim by hypothesizing that there are two dimensions of differences between initial and learned weights as follows. D_1 : locations of weights; and D_2 : the exact values of weights. D_2 can be further decoupled into a well-chosen common distribution $(D_{2_{\theta}})$ and the deviations of exact learned weights $(D_{2_{\delta}})$ from that distribution. Each weight vector w_j can thus be represented as $w_j = \sigma_j(\theta) + \delta_j$, where θ is a vector drawn from the common distribution $(D_{2_{\theta}})$, σ_j is a permutation operation (D_1) , and δ_j is the remainder $(D_{2_{\delta}})$. However, this decomposition is not unique unless we put more restrictions on the choice of θ and σ_j . In section 2, by sorting the weight vectors (eliminating D_1), we observed SoWP in which a common distribution is enough to approximate all the information remaining in $(D_{2_{\theta}})$. SoWP implies that given a moderately chosen $D_{2_{\theta}}$, modifying D_1 alone can result in a performant DNN.

As demonstrated in Section 3, 5.1, and 5.2, SGD-based methods update D_1 and D_2 simultaneously at each learning step. However, we hypothesize that after enough iterations, the changes applied to D_1 and D_2 become increasingly isolatable as the SoWP begins to appear. Especially in Section 5.2, we demonstrate that LaPerm is more capable of extracting effective permutations when k is larger.

In Figure 6(a), we observe a negative correlation between k and the convergence speed in the early epochs. We consider it to be possible that although D_1 serves as a foundation for a trained DNN to perform well, its progress may or may not be immediately reflected in the performance. In Section 5.1, we saw how over-adapted (begin with a well-tuned D_2 before learning D_1) weight values N_s performed poorly in the end. In Section 5.2, we saw that LaPerm with smaller k converged faster, but to a worse final accuracy. We consider is to be possible that modifying D_2 can help the neural network

appear to learn quickly; however, without a properly established D_1 , prematurely calibrating D_2 may introduce difficulties for further improving D_1 . Nevertheless, LaPerm, which leaves D_2 as completely uncalibrated (the resulted weights are still random values), was usually slightly outperformed by Adam. It implies that D_2 might be crucial for the final squeeze of performance.

5.4 Reconnecting Sparsely Connected Neural Networks We further assess our hypothesis by creating a scenario in which D_1 is crucial: we let the neural network be *sparsely* connected with random weights, i.e., many weights are randomly set to zero before training. We expect a well-isolated D_1 to effectively reconnect the random weights and result in good performance.

We use p to denote the percentage of initial weights that are randomly pruned, e.g., p=10% means that 90% of the weights in θ_0 remain non-zero. We redo the experiments on Conv4 as in Figure 6 (a) with p=50%. As expected, in Figure 6 (e), we see that the removal of weights has no noticeable impact on the performance, especially when k is large. In fact, the performance for k=1000 has improved.

Next, we create a scenario in which D_2 is crucial: we perform the same random pruning as in the previous scenario; while freezing all zero connections, we train the network using *Adam*. In the results shown in Figure 6 (e) labeled as "Adam;50% Weights remain", we observe its performance to be similar to that of LaPerm with k=50; it is clearly outperformed by LaPerm for $k \ge 200$. We consider the possibility that when k is relatively small, it is difficult to trigger a zero and non-zero weight swap, as there are not enough accumulated updates to alter the rankings substantially. The resulting reconnection (permutation of weights within non-zero connections), in this situation, thus behaves similarly to SGD weight updates within frozen non-zero connections.

Since pruning 50% of the weights from an over-parameterized DNN may not significantly impact its accuracy, we test our hypothesis on ResNet50 [15], which has 760K trainable parameters (1/3 compared with Conv4), using a wider range of p. We initialize the network from $U_{\rm H}$. Adam's learning rates for all experiments begin at 0.001 and are divided by 10 at the 80th, 120th, 160th epoch, and by 2 at the 180th epoch. For ResNet50 with a different initial weight sparsity, we sweep over k from {250,400,800} and pick the one with the best performance.

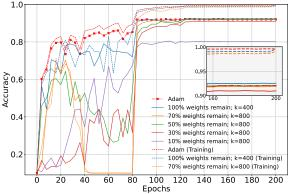


Figure 8: Accuracies of ResNet50 on CIFAR-10.

In the results shown in Figure 8, we observe the accuracies of LaPerm when $p \in \{0\%, 30\%, 50\%, 70\%\}$ to be comparable or better than that of *Adam* when p=0%, which again demonstrates the importance of a well-learned D_1 . Moreover, before the first learning rate drop at the 80th epoch, LaPerm behaves in an extremely unstable manner. For p=30%, LaPerm acts as if it has diverged for almost 20 epochs, but when its learning rate drops by $10\times$, its training accuracy increases from 10% to 95% within three epochs. When p=50%, we observe a similar but less typical trend. This demonstrates that the progress on D_1 is not reflected in the accuracies.

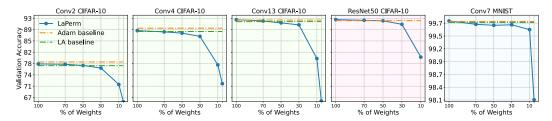


Figure 9: The networks are randomly pruned before training, and reconnected using LaPerm. The percentage of weights remaining in the network before training is shown as "% of Weights."

Finally, similar pruning experiments are performed on all architectures shown in Table 1. The results are summarized in Figure 9 using the previous hyperparameter settings. For all experiments, the weights are initialized from $U_{\rm H}$. We sweep over a sparse grid for k from 200 to 1000 and safely choose the largest one that does not diverge within the first 50 epochs. We observe that LaPerm,

when $p \leq 70\%$, achieves comparable accuracy to that of the original unpruned network. Since setting weights to zeros in a weight vector decreases the number of permutations by a factor of the factorial of the number of zeros, we expect difficulties in optimization as the number of zeros increases. On the other hand, sparsely wired DNNs allow LaPerm, especially when k is large, to trigger architectural (zero and non-zero weight swaps) change, which adds a new dimension to training that may neutralize the damage of losing the possible permutations. In addition, since LaPerm never alters D_2 , they can be tuned to further encode information.

In all of our pruning experiments, we simply remove p% of randomly chosen weights from every weight matrix in the network except for the input layer which is pruned up to 20%. This naive pruning approach is not recommended if a high p is the goal, as it may cause layer-collapse, i.e., improperly pruning layers hinders signal propagation and renders the resulting sparse network difficult to train [27]. In Figure 9, we observe a severe drop in performance when $p \ge 90\%$. The intent of using the most naive pruning approach is to showcase and isolate the effectiveness of a well-learned D_1 . Since our work is on reconnecting the weights and is orthogonal to those on pruning the weights, previous works [2, 28, 33, 36, 46, 48, 49] can be combined to improve performance at higher p.

5.5 Weight Agnostic Neural Networks Inspired by what Gaier and Ha [10] achieved for weight agnostic networks, we reduce the information stored in D_2 to an extreme by setting all weights to a single shared value. We reconnect two simple networks: one with no hidden layers (F_1 , a linear model) and one with two hidden ReLU layers of size 128 and 64 (F_2). Both networks use 10 softmax output units without bias. Since pruning is necessary for triggering architectural change, before training, we randomly prune 40% of the weights in F_1 and 90% of the weights in F_2 . The remaining weights in F_1 and F_2 are all set to 0.08 and 0.03, respectively. We train F_1 and F_2 for 10 and 25 epochs, with a batch size of 128 using LaPerm with k = 250 on MNIST [26] for 30 random seeds each. As shown in Figure 10, we achieved ~85.5% and ~53% on F_1 and F_2 . By using a slightly less naive pruning method, F_2 achieved 78.14% test accuracy. Detailed settings can be found in the Appendix A.5.0.

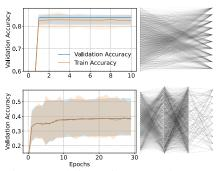


Figure 10: (left) Performance of LaPerm on weight agnostic networks trained on MNIST. (Right) The actual weight agnostic neural network obtained at the highest validation accuracy.

6 Related Work

Lottery Ticket Hypothesis Frankle el al. [9] explored a three-step iterative pruning strategy for finding random subnetworks that can be trained efficiently. They repeatedly trained the network, pruned p% of the weights, and reinitialized the remaining weights. For LaPerm, when p% of initial weights θ_0 are pruned and k is large, synchronization can be considered as finding the top 1 - p% of weights in θ_t and "reinitializing" them. However, as opposed to reinitializing to their original values in θ_0 , as in [9], LaPerm sets them with *proper values* chosen from θ_0 that match the learned rankings. We have demonstrated its virtues: LaPerm is performant despite being *one-shot* using only random weights, whereas the method in [9] requires heavy usage of the training data and to train from scratch for many times. In [9], the p% starts 0 and is gradually increased, whereas LaPerm shows promising performance even when the network is already randomly pruned before training by utilizing the relation between D_1 and D_2 . We plan to explore varying p during training for LaPerm in the future. Moreover, [9] conjectured that SGD seeks out and trains a subset of well-initialized weights. In Section 5.3, 5.4, 5.5, we empirically showed that it is crucial for SGD to seek out a good D_1 that might be pointing to the same direction. Our analysis might offer a complementary perspective for evaluating their conjecture.

Random Weights and Super-masks It was hypothesized and demonstrated in two recent works [41, 53] that pruning is training. In contrast, we show that reconnecting is training. For a vector of size N, they chose from 2^N different ways of masking, whereas we explore the space of N! permutations. Ramanujan et al. [41] mentioned that they could not obtain desirable performance when the network is not sparse enough or too sparse. However, by exploiting the flexibility in reconnection, we are able to achieve promising results with a wide range of sparsity. Finally, it was interesting that the best validation accuracy when p = 50% on Conv2 and Conv4 described in [41] ~78\% and ~86\%

are similar to our results $\sim 78\%$ and $\sim 88.5\%$. It is also intriguing that the better results in [41] were obtained using the *signed Kaiming constant*, as opposed to Kaiming's uniform [14] random values, as we observed.

Learning Rate and Generalization In Figure 6 (d), for Conv4 with LaPerm k=2000, a sharp increase in accuracy is observed between synchronizations. In Section 5.4, when training ResNet50 on Cifar-10, we encountered "resurrection" in training accuracy from 10% to 95% within three epochs after the learning rate drop. [34] investigated a phenomenon in which a small initial learning rate allows for faster training and better test performance initially, whereas large learning rate achieves better generalization soon after the learning rate is annealed. Their key insight is on how small learning rate behaves differently when encountering easy-to-generalize, hard-to-fit patterns v.s. hard-to-generalize, easier-to-fit patterns. Although we never use a large learning rate but forcefully and semi-randomly regularize the weights, our observation in Section 5 on the effect of sync period shares a similar philosophy with their insight. Drawing a connection between the magnitude of learning rate and the size sync period might offer an alternative perspective for understanding the generalization.

Weight Agnostic Neural networks Search Gaier and Ha [10] create neural networks that can perform various tasks without weight training. Different from [10], in Section 5.5, we did not create new connections or discriminate neurons by equipping them with different activation functions, but only reconnect basic layer-based neural networks. On MNIST, they created a neuron-based architecture using fewer connections but achieved better results (~92%) than ours (~85.5%). This may indicate an advantage of neuron-based architectures over basic layer-based ones.

7 Discussion and Future Work

This work explored the phenomenon of weights in SGD-based method trained neural networks that share strikingly similar statistical properties, which implies a surprisingly isolable relation between the values and the locations of weights. Exploiting this property, we proposed a method for training DNNs by reconnection, which has implications for both optimization and pruning. We presented a series of experiments based on our method and offered a hypothesis for explaining the results.

Is SoWP necessarily desirable? We have conducted preliminary experiments in which we force the violation of SoWP by initializing LaPerm with dissimilar weights. We observe that DNNs are still able to learn but show degraded performance. From a different direction, Martin et al. [37] analyzed the implicit self-regularization of DNNs during and after training by leveraging random matrix theory. Extending previous work on training dynamics [13, 20, 32, 37], future work might provide a theoretical explanation for SoWP.

Being able to train-by-reconnect would also simplify the design of physical neural networks [39] by replacing sophisticated memristive-based neuron connections [3, 44] with fixed-weight devices and permutation circuits. DNN trained by LaPerm can be reproduced as long as: (1) a rule is used to generate the initial weights; and (2) sets of distinct consecutive integers representing a permutation are presented. As a complementary approach to previous work on compression and quantization [6, 47], we can store the weights using Lehmer code [29] or integer compression methods [21, 30, 31].

In this work, we primarily utilized static hyperparameter settings. Future work could involve building an adaptive mechanism for tuning the pruning rate. Adjusting the sync period w.r.t. the learning rate would also be an interesting direction. Moreover, we have conducted experiments only for vision-centric tasks on small datasets (MNIST [26], CIFAR-10 [23]), we thus would like to contraint our claims to only classification problems. However, SoWP is also found in DNNs trained on larger datasets and different tasks, e.g., in trained GloVe [40] word embeddings. In future work, we plan to explore how DNNs learn when facing different and more challenging tasks.

LaPerm trains DNNs efficiently by only modifying D_1 , but relies on a regular optimizer that applies changes simultaneously to D_1 and D_2 to lookahead. Can we create an optimizer that does not require the extra work done on D_2 ? In addition, LaPerm involves many random jumps and restarts while still able to train properly. We hope that our findings can benefit the understanding of DNN optimization and motivate the creation of new algorithms that can avoid the pitfalls of gradient-descent.

Acknowledgements We greatly appreciate the reviewers for the time and expertise they have invested in the reviews. In addition, we would like to thank Vorapong Suppakitpaisarn, Farley Oliveira, and Khoa Tran for helpful comments on a preliminary version of this paper.

Funding disclosure The author(s) received no specific funding for this work.

Broader Impact

The hardware implementation [3, 8, 44] can exploit the inherently distributed computation and memory components of DNNs. On the other hand, implementations of physical neural networks usually face difficulties when building a large number of neurons and weighted connections while guaranteeing its reconfigurability [39]. In this work, we presented a novel method that achieved promising results on a variety of convolutional neural architectures by reconnecting random weights. Consequently, for a DNN existing in the physical world to be made of a set of neurons, where each neuron owns a set of neuron connections that is made of different materials functioning as random weights, we can modify such a neural network to perform well for different image classification tasks by simply reconnecting its neurons. Our work might inspire alternative physical weight connection implementations. For example, we could replace sophisticated electrical adjustable weight devices with fixed weight devices and let a permutation circuit control the flow of the input to the weights. When the network needs to function differently, we could directly update the configuration of the permutation circuit without having to rebuild the network. This approach would potentially enable reconfigurable physical neural networks to be produced and deployed at a lower cost. However, such a system may be specifically vulnerable to common security risks associated with DNNs, such as adversarial attacks [12], as it might be difficult to regulate their usage and update them in a timely manner with improved adversarial robustness, as compared with their software-based counterpart. On the bright side, in addition to the obvious benefits, e.g., fast inference, that a physical neural network could offer, they could potentially be made into a new type of puzzle game or Lego[®]-like educational toy. This could benefit children, hobbyists, and experts who would like to tweak an physical artificial neural network to study how it works. In Section 5.5, and Figure 10, we have obtained a simple network F_1 made of around 3000 neuron connections with a single shared weight value, which is able to achieve over 85% accuracy using the MNIST dataset. They can be reconnected for classifying other data, e.g., Fashion-MNIST [50]. Since jigsaw puzzles on today's market come in sizes of 1000~40,000 pieces, assuming a sufficiently advanced technology in the future for producing permutation-based artificial neural networks, 3000 might not be an impressively large number.

References

- [1] Martín Abadi, Ashish Agarwal, Paul Barham, Eugene Brevdo, Zhifeng Chen, Craig Citro, Greg S. Corrado, Andy Davis, Jeffrey Dean, Matthieu Devin, Sanjay Ghemawat, Ian Goodfellow, Andrew Harp, Geoffrey Irving, Michael Isard, Yangqing Jia, Rafal Jozefowicz, Lukasz Kaiser, Manjunath Kudlur, Josh Levenberg, Dandelion Mané, Rajat Monga, Sherry Moore, Derek Murray, Chris Olah, Mike Schuster, Jonathon Shlens, Benoit Steiner, Ilya Sutskever, Kunal Talwar, Paul Tucker, Vincent Vanhoucke, Vijay Vasudevan, Fernanda Viégas, Oriol Vinyals, Pete Warden, Martin Wattenberg, Martin Wicke, Yuan Yu, and Xiaoqiang Zheng. TensorFlow: Largescale machine learning on heterogeneous systems, 2015. Software available from tensorflow.org.
- [2] Guillaume Bellec, David Kappel, Wolfgang Maass, and Robert Legenstein. Deep rewiring: Training very sparse deep networks. *arXiv preprint arXiv:1711.05136*, 2017.
- [3] Francesco Caravelli and Juan Carbajal. Memristors for the curious outsiders. *Technologies*, 6(4):118, Dec 2018.
- [4] François Chollet et al. Keras. https://github.com/fchollet/keras, 2015.
- [5] François Chollet. Xception: Deep learning with depthwise separable convolutions. In *Proceedings of the IEEE conference on computer vision and pattern recognition*, pages 1251–1258, 2017.
- [6] Matthieu Courbariaux and Yoshua Bengio. Binarynet: Training deep neural networks with weights and activations constrained to +1 or -1. *Advances in neural information processing systems*, 2016.
- [7] J. Deng, W. Dong, R. Socher, L.-J. Li, K. Li, and L. Fei-Fei. ImageNet: A Large-Scale Hierarchical Image Database. In CVPR09, 2009.
- [8] Mats Forssell. Hardware implementation of artificial neural networks. 2014.
- [9] Jonathan Frankle and Michael Carbin. The lottery ticket hypothesis: Finding sparse, trainable neural networks. In *International Conference on Learning Representations*, 2019.
- [10] Adam Gaier and David Ha. Weight agnostic neural networks. In Advances in Neural Information Processing Systems 32, pages 5364–5378. Curran Associates, Inc., 2019.
- [11] Xavier Glorot and Yoshua Bengio. Understanding the difficulty of training deep feedforward neural networks. In Yee Whye Teh and Mike Titterington, editors, *Proceedings of the Thirteenth International Conference on Artificial Intelligence and Statistics*, volume 9 of *Proceedings of Machine Learning Research*, pages 249–256, Chia Laguna Resort, Sardinia, Italy, 13–15 May 2010. PMLR.
- [12] Ian J Goodfellow, Jonathon Shlens, and Christian Szegedy. Explaining and harnessing adversarial examples. arXiv preprint arXiv:1412.6572, 2014.
- [13] Guy Gur-Ari, Daniel A Roberts, and Ethan Dyer. Gradient descent happens in a tiny subspace. *arXiv preprint arXiv:1812.04754*, 2018.
- [14] Kaiming He, Xiangyu Zhang, Shaoqing Ren, and Jian Sun. Delving deep into rectifiers: Surpassing human-level performance on imagenet classification. In *Proceedings of the 2015 IEEE International Conference on Computer Vision (ICCV)*, ICCV '15, page 1026–1034, USA, 2015. IEEE Computer Society.
- [15] Kaiming He, Xiangyu Zhang, Shaoqing Ren, and Jian Sun. Deep residual learning for image recognition. In 2016 IEEE Conference on Computer Vision and Pattern Recognition, CVPR 2016, Las Vegas, NV, USA, June 27-30, 2016, pages 770–778. IEEE Computer Society, 2016.
- [16] Kaiming He, Xiangyu Zhang, Shaoqing Ren, and Jian Sun. Identity mappings in deep residual networks. In *European conference on computer vision*, pages 630–645. Springer, 2016.
- [17] Andrew G. Howard, Menglong Zhu, Bo Chen, Dmitry Kalenichenko, Weijun Wang, Tobias Weyand, Marco Andreetto, and Hartwig Adam. Mobilenets: Efficient convolutional neural networks for mobile vision applications. *ArXiv*, abs/1704.04861, 2017.
- [18] G. Huang, Z. Liu, L. Van Der Maaten, and K. Q. Weinberger. Densely connected convolutional networks. In 2017 IEEE Conference on Computer Vision and Pattern Recognition (CVPR), pages 2261–2269, 2017.

- [19] Sergey Ioffe and Christian Szegedy. Batch normalization: Accelerating deep network training by reducing internal covariate shift. In *Proceedings of the 32nd International Conference* on International Conference on Machine Learning - Volume 37, ICML'15, page 448–456. JMLR.org, 2015.
- [20] Arthur Jacot, Franck Gabriel, and Clément Hongler. Neural tangent kernel: Convergence and generalization in neural networks. In Advances in neural information processing systems, pages 8571–8580, 2018.
- [21] Gonzalo Navarro Jérémy Barbay. Compressed representations of permutations, and applications. 26th International Symposium on Theoretical Aspects of Computer Science, pages 111–122, 2009.
- [22] Diederik P. Kingma and Jimmy Ba. Adam: A method for stochastic optimization. In Yoshua Bengio and Yann LeCun, editors, 3rd International Conference on Learning Representations, ICLR 2015, San Diego, CA, USA, May 7-9, 2015, Conference Track Proceedings, 2015.
- [23] Alex Krizhevsky. Learning multiple layers of features from tiny images. Technical report, 2009.
- [24] Anders Krogh and John A. Hertz. A simple weight decay can improve generalization. In J. E. Moody, S. J. Hanson, and R. P. Lippmann, editors, *Advances in Neural Information Processing Systems 4*, pages 950–957. Morgan-Kaufmann, 1992.
- [25] Y. Lecun, L. Bottou, Y. Bengio, and P. Haffner. Gradient-based learning applied to document recognition. *Proceedings of the IEEE*, 86(11):2278–2324, 1998.
- [26] Yann LeCun, Corinna Cortes, and CJ Burges. Mnist handwritten digit database. ATT Labs [Online]. Available: http://yann. lecun. com/exdb/mnist, 2, 2010.
- [27] Namhoon Lee, Thalaiyasingam Ajanthan, Stephen Gould, and Philip HS Torr. A signal propagation perspective for pruning neural networks at initialization. *International Conference on Learning Representations*, 2020.
- [28] Namhoon Lee, Thalaiyasingam Ajanthan, and Philip H. S. Torr. SNIP: single-shot network pruning based on connection sensitivity. *International Conference on Learning Representations*, 2019.
- [29] Derrick Henry Lehmer. Teaching combinatorial tricks to a computer. *Sympos. Appl. Math. Combinatorial Analysis, Amer. Math. Soc.*, (10):179–193, 1960.
- [30] Daniel Lemire and Leonid Boytsov. Decoding billions of integers per second through vectorization. arXiv e-prints, page arXiv:1209.2137, September 2012.
- [31] Daniel Lemire, Leonid Boytsov, and Nathan Kurz. SIMD Compression and the Intersection of Sorted Integers. *arXiv e-prints*, page arXiv:1401.6399, January 2014.
- [32] Chunyuan Li, Heerad Farkhoor, Rosanne Liu, and Jason Yosinski. Measuring the intrinsic dimension of objective landscapes. *International Conference on Learning Representations*, 2018.
- [33] H Li, A Kadav, I Durdanovic, H Samet, and HP Graf. Pruning filters for efficient convnets. arxiv 2016. arXiv preprint arXiv:1608.08710.
- [34] Yuanzhi Li, Colin Wei, and Tengyu Ma. Towards explaining the regularization effect of initial large learning rate in training neural networks. In *Advances in Neural Information Processing Systems*, pages 11669–11680, 2019.
- [35] Shuying Liu and Weihong Deng. Very deep convolutional neural network based image classification using small training sample size. 2015 3rd IAPR Asian Conference on Pattern Recognition (ACPR), pages 730–734, 2015.
- [36] Zhuang Liu, M. Sun, Tinghui Zhou, Gao Huang, and T. Darrell. Rethinking the value of network pruning. *International Conference on Learning Representations*, 2019.
- [37] Charles H. Martin and Michael W. Mahoney. Traditional and heavy-tailed self regularization in neural network models. *CoRR*, abs/1901.08276, 2019.
- [38] Alex Nichol, Joshua Achiam, and John Schulman. On first-order meta-learning algorithms. *CoRR*, abs/1803.02999, 2018.
- [39] Alex Nugent. Physical neural network design incorporating nanotechnology, May 3 2005. US Patent 6,889,216.

- [40] Jeffrey Pennington, Richard Socher, and Christopher D. Manning. Glove: Global vectors for word representation. In *In EMNLP*, 2014.
- [41] Vivek Ramanujan, Mitchell Wortsman, Aniruddha Kembhavi, Ali Farhadi, and Mohammad Rastegari. What's hidden in a randomly weighted neural network? *arXiv preprint arXiv:1911.13299*, 2019.
- [42] Abraham. Savitzky and M. J. E. Golay. Smoothing and differentiation of data by simplified least squares procedures. *Analytical Chemistry*, 36(8):1627–1639, 1964.
- [43] Karen Simonyan and Andrew Zisserman. Very deep convolutional networks for large-scale image recognition. In Yoshua Bengio and Yann LeCun, editors, 3rd International Conference on Learning Representations, ICLR 2015, San Diego, CA, USA, May 7-9, 2015, Conference Track Proceedings, 2015.
- [44] G. Snider. Self-organized computation with unreliable, memristive nanodevices. NANOTECH-NOLOGY Nanotechnology, 18:365202–13, 09 2007.
- [45] Nitish Srivastava, Geoffrey Hinton, Alex Krizhevsky, Ilya Sutskever, and Ruslan Salakhutdinov. Dropout: A simple way to prevent neural networks from overfitting. J. Mach. Learn. Res., 15(1):1929–1958, January 2014.
- [46] Hidenori Tanaka, Daniel Kunin, Daniel LK Yamins, and Surya Ganguli. Pruning neural networks without any data by iteratively conserving synaptic flow. arXiv preprint arXiv:2006.05467, 2020.
- [47] Karen Ullrich, Edward Meeds, and Max Welling. Soft weight-sharing for neural network compression. *International Conference on Learning Representations*, 2017.
- [48] Chaoqi Wang, Guodong Zhang, and Roger Grosse. Picking winning tickets before training by preserving gradient flow. *International Conference on Learning Representations*, 2020.
- [49] Wei Wen, Chunpeng Wu, Yandan Wang, Yiran Chen, and Hai Li. Learning structured sparsity in deep neural networks. In Advances in neural information processing systems, pages 2074–2082, 2016.
- [50] Han Xiao, Kashif Rasul, and Roland Vollgraf. Fashion-MNIST: a novel image dataset for benchmarking machine learning algorithms. *CoRR*, abs/1708.07747, 2017.
- [51] Hongyi Zhang, Yann Dauphin, and T. Ma. Fixup initialization: Residual learning without normalization. *International Conference on Learning Representations*, 2019.
- [52] Michael Zhang, James Lucas, Jimmy Ba, and Geoffrey E Hinton. Lookahead optimizer: k steps forward, 1 step back. In *Advances in Neural Information Processing Systems 32*, pages 9597–9608. Curran Associates, Inc., 2019.
- [53] Hattie Zhou, Janice Lan, Rosanne Liu, and Jason Yosinski. Deconstructing lottery tickets: Zeros, signs, and the supermask. In *Advances in Neural Information Processing Systems 32*, pages 3597–3607. Curran Associates, Inc., 2019.
- [54] Barret Zoph, Vijay Vasudevan, Jonathon Shlens, and Quoc V. Le. Learning transferable architectures for scalable image recognition. 2018 IEEE/CVF Conference on Computer Vision and Pattern Recognition, Jun 2018.

A Appendix

A.1 Contents of Supplementary Materials

In addition to what is included in this Appendix, the supplementary material repository https://github.com/ihsuy/Train-by-Reconnect also includes the code and pre-trained weights. Detailed example usage of the code, e.g., training and validation script for reproducing the main results of the paper, are also included. A table of contents and the explanation for usage are included in README.md in the Supplementary Materials.

A.2 Supplementary Materials for Section 2: Similarity of Weight Profiles

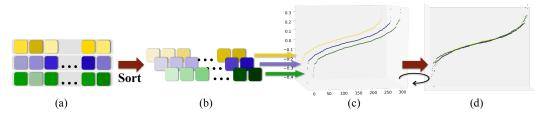
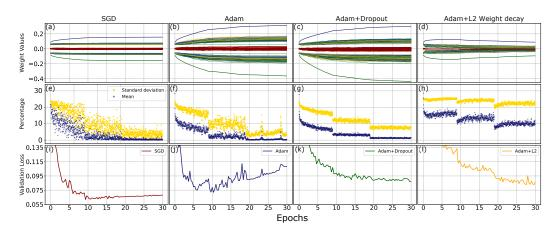


Figure 11: How to plot weight profiles. (a) Given weight vectors, (b) sort each weight vector in ascending order, (c) create a scatter plot for each weight vector, and (d) hide the *z*-axis. For definitions of terms, please refer to Section 2.

Complementary to Section 2, we present the weight profiles of pre-trained convolutional neural networks on ImageNet [7], including VGG16 [43], VGG19 [43], ResNet50 [15], ResNet101 [15], ResNet152 [15], ResNet152-V2 [16], DenseNet121 [18], DenseNet169 [18], DenseNet201 [18], Xception [5], NASNet-Mobile [54], and NASNet-Large [54]. The pre-trained weights of the aforementioned neural networks are downloaded directly from keras.applciations [4]. Since compiling all of the weight profile images into one file may harm the reading experience, we only show the weight profile of DenseNet121 here and store the rest of the images in a folder called weight_profiles, which is included in the Supplementary Materials.



Figure 12: DenseNet121. The image can be zoomed in for details.



A.3 Supplementary Materials for Section 3: Is Permutation the Essence of Learning?

Figure 13: Monitoring weight distributions, changes in the ranking distance (permutations), and validation loss in the first weight matrix of the network. Each column title indicates the experimental setting. Under each title from the top to bottom shows the evolution of: (Row 1) the weight distributions, shown as {15, 50, 85}th percentiles. Each percentile is displayed as 100 lines representing all 100 weight vectors. The 50th percentile is highlighted using red color. The maximum and minimum weights are shown as single lines above and under the percentiles, respectively. (Row 2) ratio of the mean and standard deviation of the ranking distance to the size of the weight vector, i.e., $\overline{D_t}/784$ and $SD[D_t]/784$. (Row 3) the trend of validation loss on 10,000 test images.

Experimental Setting We train a fully-connected DNN with two hidden layers (100 ReLU units each) and an output layer with 10 softmax units using the cross-entropy loss on MNIST [26]. The network is initialized with uniform random weights, as introduced in [14], and is trained using 60,000 training examples for 30 epochs with 50 examples per mini-batch. The network is validated on 10,000 test examples. The learning rates in all experiments are divided by 2 and 5 at the 10th and 20th epochs. In isolation, we train using the same architecture and initialization under four different settings: 1) SGD (initial learning rate: 1e-1) with no regularization; 2) *Adam* (initial learning rate: 1e-3) with 0.4 and 0.3 dropout [45] on the outputs of the first and second hidden layers; and 4) *Adam* (initial learning rate: 1e-3) with 2e-4 L2 regularization [24] on the weights associated with the first and second hidden layers.

Analysis We first study the evolutions of weight distributions in Figure 13 (a)~(d) and (i)~(l). The most noticeable distinction is spotted between (b) and (d), where in (b) the distribution expands but in (d), due to regularization, it collapses. On the other hand, (a) in comparison to (b) shows much less expansion. This is likely because the gradient updates of SGD tend to be scaled uniformly toward every dimension. A simplified example could be as follows. If we uniform-randomly update a uniformly distributed initial weight matrix for n iterations, the resulting weight matrix would possess the properties of an Irwin–Hall distribution in which the standard deviation grows asymptotically to \sqrt{n} . Assuming that the updates in the actual training are sparse and their values are small, 30 epochs (with learning rate decay) would have a comparatively insignificant effect on the weight distribution. However, what we could learn from (a)~(d) is limited, e.g., despite demonstrating drastically different behaviors in validation losses in (j) and (k), (b) and (c) show subtle differences.

Next, we study the statistics of ranking distances in Figure $3(e)\sim(h)$. We observe that the mean distance, which is positively correlated with the total number of changes in ranking, might signify the intensity of learning. For example, overall, (h) maintains a larger but more fluctuating mean distance in comparison to (d), where the corresponding loss curve in (l) appears to be steeper and more unstable in comparison to (k). By contrast, when the network enters the phase where only a few permutations occur, we observe a flatter loss curve and milder fluctuations, signifying that the learning is nearly saturated, e.g., in (i) and (k) after the 20th epoch. Moreover, we notice that during such a saturated phase, any sharp jump in the mean distance could be a sign of overfitting. We consider the possibility that the network has encountered training examples that, according to its current knowledge, are outliers, despite that these examples were presented to the network many times in past epochs. Such sudden jumps could suggest that the network begins to fit the rest of the

examples too well. As a result, more permutations are triggered to cope with such outliers, which results in further overfitting. Parts (f) and (j) epitomize such a situation as follows. At around the 24th and 30th epochs, the sharp rise in the mean of the ranking distance predicts the deterioration in validation loss, without any knowledge about the validation data.

Moreover, the behaviors of permutations show unique traits under different settings. For setting (1), the trends seem highly random, especially at learning rate = 0.1. This is expected, because SGD uses the update rule $\theta \leftarrow \theta - \alpha \cdot \nabla_{\theta} L(\theta, d)$ for learning rate α , weights θ , and loss function L; thus, the updates occurring at each step are largely dependent on the randomly sampled batch d. In contrast, (f)~(h), i.e., the permutations caused by Adam with or without regularization, appear to be much less random. This might have to do with its update rule: $\theta \leftarrow \theta - \alpha \cdot m/\sqrt{v}$, where m and v are dependent on all previous gradients since the beginning of training; thus, given properly chosen hyperparameters, its behavior is not dominated by the randomness in training. Moreover, comparing (f) with (g), we see that dropout enables Adam to create, on average, larger and more stable-sized updates. Since dropout is equivalent to training different randomly sampled sub-networks, neurons are constantly placed in an environment where frequent self-correction is necessary. Finally, when L2 regularization is applied, the changes in ranking tend to be great in both number and size. This can be observed from (d) where the weight distribution collapses due to the L2 weight penalties, i.e., the weights, on average, become closer to each other. The closer two weights are from each other, the easier their rankings can be swapped and the larger the ranking distance the swap would cause by an update.

In conclusion, stochastic gradient-based optimizers not only permute the weights, we also observe frequent changes in the statistics of weights. Nevertheless, within these noisy fluctuations, we can distill substantial progress of learning by only looking at the relative ranking of the weights.

A.4 Supplementary Materials for Section 4: Lookahead Permutation (LaPerm)

If necessary, we could accurately extract the permutations performed by LaPerm by directly comparing the rankings of weights between two consecutive synchronizations and deduce the permutations using a cycle-finding algorithm. Since permutation graphs are perfect, we could adopt simple algorithms, such as depth-first search (DFS), to efficiently find the permutations. A visualization of such permutations is shown in Figure 14.

A TensorFlow [1] implementation of LaPerm is included in the supplementary material. Please refer to A.1 for more details.

The costs of lookahead. Except when k is extremely small, LaPerm, on average, has few extra computational overheads in addition to the cost of its inner optimizer. For example, running the scripts provided in the supplementary material on a Google Colab GPU runtime, synchronizing Conv13 (14.9M parameters) once takes around 200ms. For Conv13 in Figure 6, we needed to synchronize totally 125 times which only added 25s to the overall training time. Moreover, a larger k is observed to work well (e.g. Figure 6) and thus should often be used.

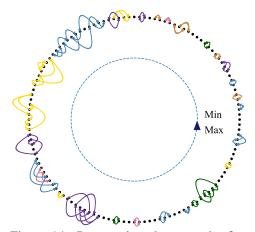


Figure 14: Permutations between the first two LaPerm (use Adam as inner optimizer, k = 20) iterations on a weight vector of size 128 in a convolutional neural network trained on the CIFAR-10 dataset. Vertices (black dots) representing the 128 weight values are aligned counterclockwise in a circle in ascending order. Each disjoint permutation cycle is marked using the same color.

A.5 Supplementary Materials for Section 5: Experiments: A Train-by-Reconnect Approach

We describe extra experiment details that are not mentioned in Section 5. The complete visual-based architecture descriptions for all the neural networks used in this paper are included in the folder called networks. The train and evaluation scripts are also included in the supplementary material; please refer to A.1 for more details. Note that the accuracies for LaPerm for all experiments are calculated right after synchronization.

A.5.0 Improve the Experiment Results The focus of our paper was not on pursuing state-of-the-art accuracy, but to gain an understanding of the effectiveness of a well-learned D_1 , its relationship to D_2 , and its possible implication on optimization and pruning. Therefore, we chose straightforward experimental settings for clear demonstrations. However, the experimental results described in Section 5 can be further improved if we refine the hyperparameters. We demonstrate this using the following examples.

For the last experiment in Section 5.4, we chose $k \leq 1000$ from a sparse grid and obtained the results shown in Figure 9. However, better values of k exist, e.g., when k=2000 (using the same hyperparameter settings), as demonstrated in Figure 15, we are able to achieve a better result compared with what was mentioned in Section 5.4. We expect that a fine-tuned k or a schedule designed for k can further improve the performance of LaPerm.

In Section 5.5, we used the same pruning rate for all three weight matrices of F_2 (hyperparameter details in Appendix A.6.4). However, since there are 100352, 8192, and 640 parameters in the weight matrices, respectively, a simple method for improving the pruning without introducing additional complexity would be to prune while considering the number of parameters, e.g., heavily parameterized matrices should be pruned more. We reconduct the experiment and randomly prune the three weight matrices of F_2

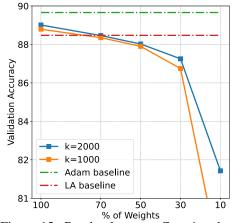


Figure 15: Randomly prune Conv4 and reconnect it using LaPerm with k=1000 and 2000. The percentage of weights remaining is indicated by "% of Weights".

at rates of 93%, 86%, and 67%, respectively (7%, 14%, and 33% of weights remain nonzero). We achieved a test accuracy of 78.14%, which is much higher than the result mentioned in 5.5, i.e., ~53%. Note that the results of all other pruning experiments, e.g., in Section 5.4, can be potentially improved by taking into account the size of weight vectors while setting the pruning rate, as opposed to using the same pruning rate for all layers.

A.5.1 General Information about the Datasets In this paper, we considered classifying images using the MNIST [26] and CIFAR-10 [23] datasets. The MNIST dataset consists of 70,000 black-and-white images of size 28×28 with 10 different categories. The CIFAR-10 dataset consists of 60,000 colored images of size 32×32 , with 10 different categories.

A.5.2 Experiment Details for Section 5.1 Varying the Initial Weights For MNIST, we normalize both training and test data and use real-time random data augmentation with a rotation of up to 10 degrees, width and height shifts of up to 10% of the original image size for the training data, and random zoom at a range of 10%. The learning rate for *Adam* (both as an individual optimizer and inner optimizer) starts with 1e-3 and is multiplied by 0.95 at the end of each epoch. For LA, we use the TensorFlow [1] default settings, i.e., sync period 6 and slow step size 0.5. The networks are trained on 60,000 sample images and validated on 10,000 test images. For Conv7, no regularization except for dropout [45] is used.

A.5.3 Experiment Details for Section 5.2 Understanding the Sync Period k For CIFAR-10, we z-score normalize (subtract by mean and divide by standard deviation) all images, and use real-time random data augmentation with rotation up to 15 degrees and width and height shifts of up to 10% of the original image size and random horizontal flip. The networks are trained on 50,000 training images and validated on 10,000 test images. For all experiments on Conv2, Conv4, and Conv13 in this section, we use a L2 regularization of rate 1e-4, dropout[45], and BN [19]. The BN [19] layers are updated regularly using the inner optimizer of LaPerm. *Adam* (both as an individual optimizer and inner optimizer) uses an initial learning rate of 1e-3, and is multiplied by 0.6 at every 10th epoch.

In addition, LaPerm appears to need repeated synchronizations to find the optimal reordering. We conducted experiments on Conv4 under the same setting as in Section 5.2, but choose to synchronize only once at the end of the training (k = 90000), we obtained on average 13.8% (both validation and training) accuracies.

A.5.4 Experiment Details for Section 5.4 Reconnecting Sparsely Connected Neural Networks We apply the same data preprocessing, data augmentation, and train-validation split as in the previous section. For Conv2, Conv4, and Conv13, we use the same regularizations and training hyperparameters as in the previous section. For ResNet50, the learning rates of *Adam* (both as an individual optimizer and inner optimizer) begin at 1e-3 and are divided by 10 at the 80, 120, 160th epoch, and by 2 at the 180th epoch.

Since the input layer usually has significantly fewer weights in each weight vector, to avoid creating bottlenecks, the input layer is always pruned only up to 20% (at most 20% of weights are set to zero), whereas the remaining layers share the same rate of pruning as described previously. The BN layers and biases (Conv7) are not pruned.

A.5.5 Experiment Details for Section 5.5 Weight Agnostic Neural Networks For the experiments in the section, we perform the same data normalization as mentioned in A.4.1, but do not use data augmentation. For both experiments, we use an initial learning rate of 1e-3 and multiply it by 0.95 at each epoch. For F_1 , we do not use regularization. For F_2 , we use L2 regularization of rate 1e-4 on the hidden layers. The weight matrix of F_1 is randomly pruned by 40% (40% of weights are set to zeros). The weight matrices of F_2 are randomly pruned by 90%.

A.5.6 Usage of Batch Normalization As mentioned in A.5.3, we used BN [19] in Conv2, Conv4, and Conv13. In Section 5.4, we follow the original design of ResNet [16] and thus also adopt BN. The BN layers in the aforementioned experiments are updated regularly using the inner optimizer of LaPerm, i.e., they are not permuted and set to random values. Our intent is to use BN as an optimization tool.

However, the usage of BN may create concern in regard to where the information is actually located, i.e., one could completely attribute LaPerm's effectiveness to BN's learned scaling (γ) and shifting (β) terms. On the other hand, removing BN from all the aforementioned architectures may render the networks difficult to train, and we cannot obtain results comparable to those of related works under similar settings.

To resolve this dilemma, we propose the following " $\gamma\beta$ reset" training scheme to isolate the contribution of γ and β from LaPerm-trained DNNs. Since ResNet50 uses the highest number of BN layers among the chosen architectures, we use it as an example to demonstrate our point. We use BN

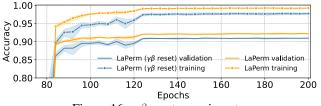


Figure 16: $\gamma\beta$ reset experiments.

as usual in ResNet50 and update γ and β using the inner optimizer of LaPerm. *However, at each* synchronization, we reset γ and β to 1 and 0. We compare its performance with LaPerm (never reset γ and β) using both k = 800 (other experimental settings are the same as in Section 5.4). We repeat the experiment three times and show the results in Figure 16. We observe only roughly a 1% decrease in the final accuracies when γ and β do not hold information. Note that the difference demonstrated in Figure 16 is similar to that between training ResNet50 using a regular optimizer with and without BN [51]. The proposed experiment demonstrates the effectiveness of LaPerm as the main horsepower for training.