Basins of attraction and critical curves for Newton-type methods in a phase equilibrium problem

Gustavo Mendes Platt *

Grupo de Engenharia e Otimização de Processos Industriais, Escola de Química e Alimentos, Universidade Federal do Rio Grande Santo Antônio da Patrulha, RS, Brazil E-mail: gmplatt@furg.br * Corresponding author

Fran Sérgio Lobato

Laboratório de Modelagem, Simulação, Controle e Otimização de Processos Químicos, Faculdade de Engenharia Química, Universidade Federal de Uberlândia Uberlândia, MG, Brazil E-mail: fslobato@ufu.br

Gustavo Barbosa Libotte and Francisco Duarte Moura Neto

Instituto Politécnico, Universidade do Estado do Rio de Janeiro Nova Friburgo, RJ, Brazil E-mail: gustavolibotte@iprj.uerj.br E-mail: fdmouraneto@gmail.com

Abstract: Many engineering problems are described by systems of nonlinear equations, which may exhibit multiple solutions, in a challenging situation for root-finding algorithms. The existence of several solutions may give rise to complex basins of attraction for the solutions in the algorithms, with severe influence in their convergence behavior. In this work, we explore the relationship of the basins of attractions with the critical curves (the locus of the singular points of the Jacobian of the system of equations) in a phase equilibrium problem in the plane with two solutions, namely the calculation of a double azeotrope in a binary mixture. The results indicate that the conjoint use of the basins of attraction and critical curves can be a useful tool to select the most suitable algorithm for a specific problem.

 ${\bf Keywords:}$ Newton's methods ; Basins of attraction ; Nonlinear systems ; Phase equilibrium.

1 Introduction

Root-finding methods have been extensively used in many engineering fields in the last decades. In many situations, the nonlinear systems to be solved show more than one solution; see Libotte et al. [17], Guedes et al. [14] and Platt et al. [28]. In such cases, the construction of basins of attraction for the solutions can be useful to determine convergence patterns for the different algorithms [35].

As pointed by Bischi et al. [4], the use of basins of attractions is a common tool in the study of dynamical systems and in iterative numeric procedures arising from the employment of root-finding methods. Scott et al. [31] detailed the basins of attraction for several algorithms (including Newton's and Halley's methods) in order to evaluate the impact of this diagram in the convergence properties of the investigated methods, using a polynomial equation with one real root and two complex conjugate roots. Schneebeli and Wihler [30] proposed an adaptive Newton method based on a dynamic approach to solve nonlinear systems of equations. These authors also analyzed basins of attractions for the original and modified Newton's methods, illustrating the relationship of the critical curve (where the Jacobian matrix of the system is singular) and some confinement of the basins of attraction. In a subsequent work, Amrein and Wihler [2] analized the percentage of convergent iterations and the average convergence order for this modified Newton's method in a nonlinear algebraic system with six roots (in

2 G.M. Platt et al.

the plane); basins of attraction and the critical set were displayed in the same figures. Chun and Neta [7] analysed the behavior of several methods of various orders in the calculation of roots of nonlinear equations. They presented the number of function evaluations and also discussed basins of attraction for each algorithm. Petković and Herceg [25] studied the computational performance of simultaneous methods in root-finding problems, using a computational analysis of the convergence order. They advocate the superiority of these classes of algorithms when compared to "deflation" techniques, in which each root is found separately.

In chemical engineering context, basins of attraction were previously studied for some interesting problems, including calculations in complex domains [20], multiple dew point solutions [19], double retrograde vaporization [27] and critical point calculations [24]. Green et al. [12] presented the fractal behavior in the stationary point calculation problem. Furthermore, Guedes et al. [13] presented an initial analysis of the use of basins of attraction for Newton's methods in the calculation of a double azeotrope in the binary system benzene + hexafluorobenzene, but only as a motivation for the use of metaheuristics for solving nonlinear algebraic systems. In fact, metaheuristics can be employed in the solution of nonlinear algebraic problems, converted to a scalar fitness function, but with a higher computational cost when compared to deterministic approaches [26, 6, 21, 5].

In this work, we investigate the basins of attraction for several Newton-type algorithms in the calculation of a double azeotrope in the system 1,1,1,-2,3,4,4,5,5,5-decafluoropentane (HFC-4310 mee) + oxolane (THF), also analyzing the effect of the critical curve – the locus where the Jacobian of the system of equations is non-invertible – of the nonlinear system in the basins of attraction. The calculation of azeotropes in a binary mixture (a mixture with two substances) can be represented by a 2×2 algebraic system with the molar fraction of one component and the system temperature as unknowns (under specified pressure). Thus, considering this situation, the convergence analysis for deterministic algorithms (as Newton's methods) can be conducted with the aid of basins of attraction in a two-dimensional domain.

The proposed methodology is useful considering the development of robust computational frameworks devoted to the solution of phase equilibrium problems, such as azeotropy. The accurate and robust calculation of azeotropic coordinates is applied, for instance, in refrigeration systems [34].

2 Methodology and Modelling of the Problem

In this section, the Newton's method and some variants are presented in a concise form. We also provide the formulation of the azeotrope calculation problem. The last subsection of this section is dedicated to the description of the computational convergence orders for the studied methods.

2.1 Newton's Method (CN)

Newton's method (or classic Newton's method, CN) is probably the best known and most used to find the roots in a nonlinear equations system f(X) = 0. Mathematically, the iterative formula that represents it can be developed by using a geometric approach, or by truncating Taylor's formula, resulting in the following iteration

$$X^{k+1} = X^k + \delta X^k \tag{1}$$

$$J(X^k)\delta X^k = -f(X^k) \tag{2}$$

where k is the iteration counter, J is the Jacobian matrix and δX is the step size.

Given an initial estimate X^{0} , and assuming that the estimate X^{k} has been computed, in each iteration, it is necessary to solve a linear system to find δX^{k} and X^{k+1} . If a predefined stop criterion is reached, this procedure is finalized. Otherwise, the computed value is considered as a new estimate to update the value of the solution. To solve this linear system, direct or iterative approaches can be used, such as Jacobi, Gauss-Seidel, Successive Overrelaxation, Accelerated Overrelaxation and Krylov subspace methods [29, 1].

The Newton's method converges quadratically when a good initial estimate is used. This represents its main advantage. On the other hand, Newton's method may fail if the determinant of the Jacobian matrix is either zero or very small. In addition, it may fail also to converge to the desired root in case the initial estimate is far from this root. In some cases the iterations oscillate and the convergence may be very slow near roots of multiplicity greater than one [18, 29, 1].

In order to overcome these disadvantages, various modifications in the Newton's method can be found in the literature. The following subsections present three variants: Global Newton Method with Residual based Convergence Criterion, Global Newton Method with Error Oriented Convergence Criterion, and Jacobian-free Newton-Krylov Method.

2.2 Global Newton Method with Residual based Convergence Criterion (NLEQ-RES)

During the execution of the classical Newton's Method, the initial estimate is an important factor that influence the convergence process. To minimize this influence, Global Newton methods pursue two approaches, damping or adaptive trust region strategies [9]. Here, the Global Newton method with residual based convergence criterion (NLEQ-RES) will be briefly presented.

In this approach, a modified problem is solved:

$$X^{k+1} = X^k + \lambda^k \delta X^k \tag{3}$$

$$J(X^k)\delta X^k = -f(X^k) \tag{4}$$

where λ^k is the damping factor $(0 < \lambda^k \leq 1)$.

The damping factor is updated considering the following procedure [9]. Initially, an initial estimate X^0 and an initial damping factor (with $\lambda^k \leq 1$) are defined by the user. If the convergence test is not satisfied, the δX^k value is updated by using the Equation (4). Then, the damping factor is computed considering the adaptive trust region strategy [9]:

$$\lambda^{k} = \min(1, \mu^{k})$$
(5)
$$||f(X^{k-1})||_{k-1}$$

$$\mu^{k} = \frac{||f(X)||}{||f(X^{k})||} \mu^{k-1}$$
(6)

Next, to update this value, a regularity test is performed (if $\lambda^k < \lambda^{min}$, the iterative process is finalized). Otherwise, compute a new value for X^{k+1} by using Equation (3).

During the iterative process, the monitoring quantities are computed as (regularity test):

$$\theta^{k} = \frac{||f(X^{k+1})||}{||f(X^{k})||}$$
(7)

$$\mu^{k} = \frac{0.5||f(X^{k})||(\lambda^{k})^{2}}{||f(X^{k+1}) - (1 - \lambda^{k})f(X^{k})||}$$
(8)

If $\theta^k \geq 1$ (or, if restricted: $\theta^k > 1 - \frac{\lambda^k}{4}$) then replace λ^k by $\lambda_p^k = \min(\mu^k, 0.5\lambda^k)$ and go to Regularity test. Else $\lambda_p^k = \min(1, \mu^k)$. If $\lambda_p^k = \lambda_k = 1$ and $\theta^k < \theta^{max}$, then the iterative process is interrupted. Else if $\lambda_p^k \geq 4$, replace λ^k by λ_p^k and compute a new value for X^{k+1} by using Equation (3). Else accept X^{k+1} as a new iterate and update k = k + 1.

2.3 Global Newton Method with Error Oriented Convergence Criterion (NLEQ-ERR)

The Global Newton method with error-oriented convergence criterion (NLEQ-ERR) is also an approach that consists in updating the damping factor. Its procedure is very similar to the previous one. Consider the following modified nonlinear system as function of the damping factor λ^k :

$$X^{k+1} = X^k + \lambda^k \delta X^k \tag{9}$$

$$J(X^k)\delta X^k = -f(X^k) \tag{10}$$

Initially, as in NLEQ-RES method, both initial estimate X^0 and damping factor λ^0 are defined by the user. If the convergence test is not satisfied, the δX^k value is updated by using Equation (10). The damping factor is computed considering the adaptive trust region strategy [9] (for k > 0):

$$\lambda^k = \min(1, \mu^k) \tag{11}$$

$$\mu^{k} = \frac{||\delta X^{k-1}||||\delta X^{k}||}{||\delta X^{k} - \delta X^{k}||||\delta X^{k}||}\lambda^{k-1}$$
(12)

with

$$J(X^{k})\delta X^{k+1} = -f(X^{k+1})$$
(13)

Next, to update this value, a regularity test is performed (if $\lambda^k < \lambda_{min}$, the iterative process is finalized). Otherwise, compute a new value for X^{k+1} by Equation (9).

During the iterative process, the monitoring quantities are computed as (regularity test):

$$\theta^k = \frac{||\delta X^{k+1}||}{||\delta X^k||} \tag{14}$$

$$\mu^{k} = \frac{0.5||\delta X^{k}||(\lambda^{k})^{2}}{||\delta X^{k+1} - (1 - \lambda^{k})\delta X^{k}||}$$
(15)

If $\theta^k \ge 1$ (or, if restricted: $\theta^k > 1 - \frac{\lambda^k}{4}$) then replace λ^k by $\lambda_p^k = \min(\mu^k, 0.5\lambda^k)$ and go to regularity test. Else $\lambda_p^k = \min(1, \mu^k)$. If $\lambda_p^k = \lambda^k = 1$ and $||\delta X^{k+1}|| < \varepsilon$ (ε is a small number and, in our implementation, equals to 1×10^{-12}), then the iterative process is interrupted and the solution is found. If $\lambda_p^k \ge 4$, replace λ^k by λ_p^k and compute a new value for X^{k+1} by using the Equation (9). Else accept X^{k+1} as new iterate and update k = k + 1.

4 G.M. Platt et al.

2.4 Jacobian-free Newton-Krylov Method (JFNK)

The Jacobian-free Newton-Krylov Method (JFNK) is a variant of classical Newton Method. In general, this approach consists in solving a series of linearized Newton correction equation (Equation (2)) [15]. In the JFNK strategy, the linear system, Equation (2), could be effectively solved with a Krylov's method (KM). In this approach, only a matrix-vector product is required and can be approximated as [15]:

$$J^{k}v = \frac{f(X^{k} + \varepsilon v) - f(X^{k})}{\varepsilon}$$
(16)

where v is the Krylov vector and ε is a small number (again equal to 1×10^{-12} in our implementation). The KM method approximates the linear solution in a subspace of the form $(r_0; Jr_0; J^2r_0, ...)$ where r_0 is the initial linear residual with an initial guess δX^k usually taken to be zero. Because Krylov's method requires only the product of the system matrix (the Jacobian) and a vector, the Jacobian matrix does not need to be formed and stored explicitly [16, 36].

After this correction, δX^k is obtained by solving the linear system (Equation (2)), and a new position (k+1) is updated according to Equation (1).

2.5 Method of Babajee et al. [3] (BA)

Next, some higher-order Newton-type methods will be presented, in order to evaluate the relation of the order of convergence of such methods with the convergence rate and the computational cost related to the construction of the basins of attraction. Among these methods, the first one to be approached in this work will be the method proposed by Babajee et al. [3]. In this two-step iterative scheme, the main favorable feature of sequence convergence is that it is not required to evaluate the second or higher order derivatives, such that only by evaluating two first-order derivatives at each step, fourth-order convergence can be achieved. Therefore, the modification proposed by Babajee et al. [3] to Newton's method is calculated through the relation

$$X^{k+1} = X^k - W\left(X^k\right) A_1\left(X^k\right)^{-1} f\left(X^k\right)$$
(17)

in such a way that the corrector step is calculated through

$$A_1\left(X^k\right) = \frac{1}{2}\left(J\left(X^k\right) + J\left(Y\left(X^k\right)\right)\right)$$
(18)

$$W\left(X^{k}\right) = I - \frac{1}{4}\left(\tau\left(X^{k}\right) - I\right) + \frac{3}{4}\left(\tau\left(X^{k}\right) - I\right)^{2}$$

$$\tag{19}$$

In turn, I represents the $n \times n$ identity matrix and the terms $\tau(X^k)$ and $Y(X^k)$ are given by

$$\tau\left(X^{k}\right) = J\left(X^{k}\right)^{-1} J\left(Y\left(X^{k}\right)\right) \tag{20}$$

$$Y\left(X^{k}\right) = X^{k} - \frac{2}{3}J\left(X^{k}\right)^{-1}f\left(X^{k}\right)$$

$$\tag{21}$$

2.6 Method of Grau-Sánchez et al. [11] (GS)

Through expansions in formal developments in power series of the function, Grau-Sánchez et al. [11] proposed a fifth-order method, performing the iterative process through the correction factor calculated by

$$X^{k+1} = Z\left(X^k\right) - J\left(Y\left(X^k\right)\right)^{-1} f\left(Z\left(X^k\right)\right)$$
(22)

with $Z(X^k)$ and $Y(X^k)$ given by

$$Z\left(X^{k}\right) =$$

$$X^{k} - \frac{1}{2}\left(J\left(X^{k}\right)^{-1} + J\left(Y\left(X^{k}\right)\right)^{-1}\right)f\left(X^{k}\right)$$

$$Y\left(X^{k}\right) = X^{k} - J\left(X^{k}\right)^{-1}f\left(X^{k}\right)$$
(23)
(24)

2.7 Method of Cordero et al. [8] (CO)

Cordero et al. [8] proposed a sixth-order method where the correction factor in the iterative process is computed by following relation

$$X^{k+1} = Z\left(X^k\right) - \left(J\left(X^k\right) - 2J(Y(X^k))\right)^{-1} f\left(Z(X^k)\right)\right)$$
(25)

where $Z(X^k)$ and $Y(X^k)$ are given by

$$Z\left(X^{k}\right) = X^{k} - \left(J\left(X^{k}\right)^{-1} + 2J\left(Y\left(X^{k}\right)\right)^{-1}\right) \times (3F\left(X^{k}\right) - 4F\left(Y\left(X^{k}\right)\right))$$

$$Y\left(X^{k}\right) = X^{k} - \frac{1}{2}J\left(X^{k}\right)^{-1}f\left(X^{k}\right)$$
(26)
(27)

2.8 Method of Madhu and Jayaraman [22] (O4N, O5N and O6N)

Recently, Madhu and Jayaraman [22] proposed new higher order iterative methods to solve a system of nonlinear equations where any information about second derivatives is necessary. The fourth order method (O4N) is formulated as

$$X^{k+1} = G4th\left(X^k\right) = X^k - H\left(X^k\right)\left(J(Y\left(X^k\right))\right)$$
(28)

where $H(X^k)$ is given by

$$H\left(X^{k}\right) = I - \frac{3}{4}\left(\tau\left(X^{k}\right) - I\right) + \frac{9}{8}(\tau\left(X^{k}\right) - I)^{2}$$

$$\tag{29}$$

and

$$\tau\left(X^{k}\right) = J\left(X^{k}\right)^{-1} J\left(Y\left(X^{k}\right)\right) \tag{30}$$

$$Y\left(X^{k}\right) = X^{k} - \frac{2}{3}J\left(X^{k}\right)^{-1}f\left(X^{k}\right)$$

$$(31)$$

The fifth order method (O5N) is formulated as

$$X^{k+1} = G5th\left(X^k\right) = G4th\left(X^k\right) - \left(J\left(X^k\right)\right) \tag{32}$$

Finally, the sixth order method (O6N) is formulated as

$$X^{k+1} = G6th\left(X^k\right) = G4th\left(X^k\right) - T\left(X^k\right)\left(J\left(X^k\right)\right)$$
(33)

where

$$T\left(X^{k}\right) = I - \frac{3}{2}\left(\tau\left(X^{k}\right) - I\right) + \frac{1}{2}(\tau\left(X^{k}\right) - I)^{2}$$

$$(34)$$

2.9 Some geometric notions on convergence

Given a nonlinear function $f: \Lambda \subseteq \mathbb{R}^n \to \mathbb{R}^n$, it is possible that the nonlinear equation f(X) = 0 has multiple solutions, say, X_1^*, \ldots, X_m^* . Assuming that one uses Newton's method to search for the solutions, one can write, from Equations (1) and (2), $X^{k+1} = X^k - [J(X^k)]^{-1} f(X^k)$. We want to have an idea of what can happen with this iterative method with respect to converging to the solutions.

Let $N(X) = X - [J(X)]^{-1} f(X)$. The Jacobian J(X) is noninvertible if and only if det (J(X)) = 0, which defines the set of critical curves of f, $C^0(f)$, a closed set in the domain of f. Newton's iteration can be rewritten as $X^{k+1} = N(X^k)$. The sequence thus defined, X^0, X^1, X^2, \ldots is called the orbit of X^0 under the iteration defined by the function N. However, the orbit is not always defined for all k since it might happen that $X^k \in C^0(f)$, for some k, even k = 0 (and the iteration cannot proceed to compute the next term X^{k+1}); in that case we say that $X^0 \in C^k(f)$, which, still, is a closed set. Denote by $C(f) = \bigcup_{k=0}^{\infty} C^k(f)$ the set of X^0 whose orbit hits $C^0(f)$ for a certain value of the iteration counter. Now, the set where Newton's iteration is defined is $\Omega = \Lambda \setminus C(f)$, thus the domain of f splits in two disjoint sets, $\Lambda = \Omega \bigcup^d C(f)$, one where the iteration procedure can be continued *ad infinitum*, and the other where it has to be halted.

One says that $X^0 \in \Omega$ is in the basin of attraction of a solution of the nonlinear equation f(X) = 0, by the iterative method defined by N if its orbit converges to a point \underline{X} . Then necessarily \underline{X} is a fixed point of N, $\underline{X} = N(\underline{X})$, and hence it is a solution of the nonlinear equation, $f(\underline{X}) = 0$. Denote by $B_{X_i^*}(N)$ the basin of attraction of X_i^* . It may happen that $B_{X_i^*}(N)$ is empty. Moreover, if $X_i^* \neq X_j^*$ then $B_{X_i^*}(N) \cap B_{X_j^*}(N) = \emptyset$. Some transitions from a basin of attraction of one point to another may be traversing the critical set of f.

Another set in this respect is the Fatou set of the iteration defined by N, F(N), which is the set of points that behave similarly as the iteration proceed, i.e., their orbits remain close, or go to infinity. More precisely, a point $X^0 \in \Omega$ is in the Fatou set of the iteration, $X^0 \in F(N)$, if given $\varepsilon > 0$, there is a $\delta > 0$ such that for any sufficiently close point $Y^0 \in \Omega$, their orbits are close

$$\|Y^{0} - X^{0}\| < \delta \Rightarrow \|Y^{k} - X^{k}\| = \\\|N^{(k)}(Y^{0}) - N^{(k)}(X^{0})\| < \varepsilon$$
(35)

or they go to infinity, $||Y^0 - X^0|| < \delta \Rightarrow ||Y^k = N^{(k)}(Y^0)|| > \varepsilon^{-1}$ and $||X^k = N^{(k)}(X^0)|| > \varepsilon^{-1}$. By construction, Fatou set is open. The complementary set, a closed set is called Julia set, J(N). The basins of attraction are subsets of the Fatou set, $\cup_i B_{X_i^*}(N) \subset F(N)$.

6 G.M. Platt et al.

 $x_i = y_i$

2.10 Modelling of the problem

Considering the description presented in the last subsection, we will construct and analyze the basins of attraction and the critical curves in a double azeotrope calculation problem at low pressures. An azeotrope is a thermodynamic condition where a boiling liquid produces a vapor with the same composition of the liquid (obviously, pure fluids attend this condition, and the azeotropy phenomenon refers to that mixtures that follow this unusual behavior) [33]. The term azeotrope is derived from Greek and means "does not change when boiling". Some particular binary mixtures can exhibit azeotropes and, in rare occasions, more than one azeotrope. In these cases, we obtain the double azeotropy phenomenon (referring to the existence of two azeotropes in a binary mixture; naturally, multicomponent mixtures can show many binary, ternary, quaternary azeotropes).

We will consider, as an example for the azeotrope calculation, the binary mixture formed by 1,1,1,2,3,4,4,5,5,5-decafluoropentane (HFC-4310 mee) + oxolane (THF). As pointed by Segura et al. [32], this mixture exhibits two azeotropes at 35 kPa. The coordinates for the azeotropic temperature (Kelvin) and molar fraction of HFC-4310 mee in the liquid phase (x_1) are detached in Table 1.

	T(K)	x_1
Azeotrope 1	309.45	0.0923864
Azeotrope 2	309.57	0.2552517

Table 1 Azeotropic coordinates for the binary system HFC-4310 mee + THF at 35 kPa [14]

The azeotropic condition is, first of all, a coexistence condition. It means that the equations that assure vapor-liquid coexistence in a binary mixture must be attended:

$$f_i^L = f_i^V, \quad i = 1, 2, \dots, c$$
 (36)

where f_i^{α} is the fugacity of component *i* in phase α . Considering an ideal vapor phase (due to the low pressure in the system) and a nonideal liquid phase, the vapor-liquid coexistence can be represented as

$$x_i \gamma_i P_i^{sau} = P y_i, \quad i = 1, 2, \dots, c \tag{37}$$

In this last equation, P_i^{sat} is the saturation pressure of a pure component, P is the system pressure (35 kPa in this example) and γ_i is the activity coefficient of component i (that describes the nonideal behavior of the liquid phase; in a general way, $\gamma_i = \gamma_i (x_1, x_2, T)$). The compositions of liquid and vapor phases are represented by molar fractions, x_i and y_i , respectively.

Furthermore, since the vapor and the liquid have the same composition, we obtain:

On the other hand, in a binary mixture the molar fractions must obey $x_1 + x_2 = 1$ and $y_1 + y_2 = 1$. Thus, the set of Equations (37) can be written as:

$$x_1\gamma_1 P_1^{sat} = Py_1 \tag{39}$$

$$(1 - x_1)\gamma_2 P_2^{sat} = P(1 - y_1) \tag{40}$$

With Equation (38) in Equations (39) and (40), the azeotropy calculation problem is then represented by:

$$\gamma_1 P_1^{sat} = P \tag{41}$$

$$\gamma_2 P_2^{sat} = P \tag{42}$$

Thus, we have a nonlinear algebraic problem in the plane, with unknowns $X = (x_1, T)$ (under specified pressure).

The activity coefficient (a quantity related to the modeling of the non-idealities in the liquid phase) will be described by a Redlich-Kister model, as pointed by Segura et al. [32]. The excess molar Gibbs free energy, G^E , is represented by:

$$\frac{G^E}{RT} = x_1 x_2 \left[C_1 + C_2 \left(x_2 - x_1 \right) + C_3 \left(x_2 - x_1 \right)^2 + C_4 \left(x_2 - x_1 \right)^3 \right]$$
(43)

where R is the universal gas constant. Parameters C_1 to C_4 are functions of temperature and are tabulated [32]. The activity coefficients can be obtained by differentiation of G^E with respect to the number of mols of each component, as follows:

$$\ln\left(\gamma_i\right) = \left[\frac{\partial\left(\frac{nG^E}{RT}\right)}{\partial n_i}\right]_{T,P,n_{j\neq i}}$$
(44)

where $n = n_1 + n_2$. Evaluation of the saturation pressures for pure fluids are obtained using the Antoine equation, with the coefficients presented by Segura et al. [32].

Clearly, we are dealing with a nonlinear system in the plane, with x_1 and T as coordinates. Thus, we can present some useful questions for several algorithms applied to this phase equilibrium problem: (i) How does the algorithm behave for a specific initial estimate?; (ii) Is there a clear relationship between the critical curve and the basin of attraction for a specific algorithm?

2.11 Computational Analysis of the Order of Convergence of the Algorithms

Since the set of Newton-type methods used in this work to solve the double azeotrope problem and to generate the basins of attraction have different orders of convergence (for more details, see the bibliography of each technique), there was a natural tendency to the relationship between the respective orders of convergence of the algorithms and the characteristics inherent to each basin of attraction. For these type of methods, two approaches are widely used in the literature: the computational order of convergence [23] and the approximated computational order of convergence [10].

It is known that the analysis of the order of convergence of Newton-type algorithms is conditioned by the fact that the initial estimate must be sufficiently close to the solution. Therefore, given a sequence of points, produced iteratively by a given method, and denoted by $\{X_i^k\}$, the computational order of convergence $\rho(i, k+1)$ is calculated by

$$\rho(i,k+1) = \frac{\ln \left| \left(X_i^{k+1} - \alpha_i \right) / \left(X_i^k - \alpha_i \right) \right|}{\ln \left| \left(X_i^k - \alpha_i \right) / \left(X_i^{k-1} - \alpha_i \right) \right|}$$
(45)

for each of the variables i = 1, ..., n. In this approach, one must consider a known solution, given by α . Therefore, the computational order of convergence, calculated by the ratio that relates three consecutive points of the sequence, to multidimensional problems, is given by the average value of $\rho(k+1)$ for each of the variables (ρ_{avg}) .

When the exact value of the solution α is not known, the computational order of convergence can be estimated through the rate that considers only consecutive solutions of the sequence $\{X_i^k\}$. In these cases, the approximated computational order of convergence is obtained, which is given by

$$\widehat{\rho}(i,k+1) = \frac{\ln\left|\left(X_i^{k+1} - X_i^k\right) / \left(X_i^k - X_i^{k-1}\right)\right|}{\ln\left|\left(X_i^k - X_i^{k-1}\right) / \left(X_i^{k-1} - X_i^{k-2}\right)\right|}$$
(46)

In all cases considered, the iteration counter k was taken as p-1, for a sequence composed of at most p elements and that has at least four elements. Similarly to the previous case, the approximated computational order of convergence of problems with several variables is given by the average between the values calculated for each of the variables i and will be represented as $\hat{\rho}_{avg}$.

3 Results and Discussions

In this section we present the computational experiments in the calculation of the two azeotropes in the binary system HFC-4130 mee + THF at 35 kPa, as represented in Table 1. All methods are evaluated in a grid of initial estimates in the range $1 \times 10^{-6} \le x_1 \le 1 - 1 \times 10^{-6}$ and $280 \le T \le 400$, with 40,000 points (a 200 × 200 grid). If the algorithm converges to the Azeotrope 1, a red point is inserted to identify its basin of attraction. Conversely, when the method converges to Azeotrope 2, a blue point is marked. The yellow portion of the diagrams represents singularities in the Jacobian matrix (a divergence situation, preventing the application of the recurrence relations). The green points indicate the initial conditions that converge to infinity. Finally, when the algorithm shows an oscillatory behavior (without convergence), an orange point is inserted in the figure.

Furthermore, the critical curves are represented by a black continuous line in each figure. In fact, this problem exhibits more than one critical curve, as detailed by Guedes et al. [14]. Here, we are interested only in portions of the critical curve contained in the feasible domain (i.e., with molar fractions in the interval between zero and one); Guedes et al. [14] employed a numerical method of inversion of functions to obtain the two azeotropes in the system and, in this case, even non-physical portions of domain were analyzed.

It is important to highlight that the proposed methodology — the generation of the critical curves and the the construction of the basins of attraction — is expensive from a computational point of view. In real engineering problems, the calculation of the critical curves is not usually conducted. On the other hand, as we will demonstrate, some convergence patterns of root-finding algorithms can be understood in the light of these computational tools.

Figure 1 contains the basin of attraction for the classical Newton method with Jacobian calculated numerically with a five-point formula. We noted that the critical curve essentially "splits" the basin of attraction in two big regions: red and blue. Moreover, initial estimates in the neighborhood of the critical curve show undesirable patterns in many occasions (singular Jacobian matrix and convergence to infinity), which is expected since the critical curve represents a fail in the Newton algorithm. A large portion of non-convergence region is found close to pure HFC-4130 mee, i.e., with molar fractions close to one.

Figure 2 represents the basin of attraction for algorithm NLEQ-RES. We can note a reduction in the non-convergence region, mainly in the vicinities of the critical curve. On the other hand, the green portion of the figure (initial estimates that promote convergence to infinity) are increased in a comparison with Figure 1.

The basin of attraction for the algorithm NLEQ-ERR is detailed in Figure 3. Again, we observe a significant gain in terms of the non-convergence portions of the diagram, mainly close to the critical curve. On the other hand, a more complicated pattern is verified for molar fractions close to one.

Figure 4 illustrates the basin of attraction for the Newton-Krylov algorithm. As expected, there is no portion of the diagram corresponding to the singularity of the Jacobian. But there is a significant quantity of initial estimates in the neighborhood of the critical curve that converges to infinity (unwanted behavior, since we are mainly interested in the physical roots of the problem).

The results of the method of Babajee et al. [3] are depicted in Figure 5. Clearly, the application of this algorithm was not recommended in this specific problem, since extremely complicated patterns were produced.

An analysis of Figures 6 and 7, representing the basins of attraction for the methods of Grau-Sánchez et al. [11] and Cordero et al. [8], respectively, indicates - qualitatively - a good behavior with respect of the non-convergence region in the proximity of the critical curves. Even with large portions of non-convergence/convergence to infinity close to the pure component 1 and a

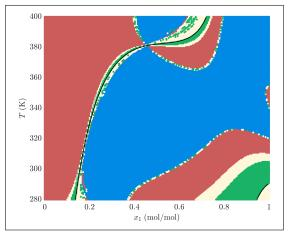


Figure 1 Basin of attraction for the classical Newton's method with 200×200 points. Red points: Azeotrope 1. Blue points: Azeotrope 2. Yellow points: singular Jacobian matrix. Green points: convergence to infinity. Orange points: oscillatory behavior. Black continuous line: critical curve.

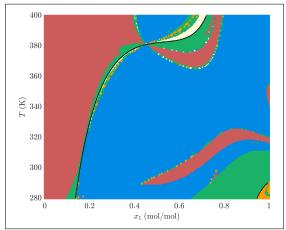


Figure 2 Global Newton method with residual based convergence criterion and adaptive trust region strategy (NLEQ-RES) with 200×200 points. Red points: Azeotrope 1. Blue points: Azeotrope 2. Yellow points: singular Jacobian matrix. Green points: convergence to infinity. Orange points: oscillatory behavior. Black continuous line: critical curve.

chaotic pattern for the algorithm of Cordero et al. [8] at high temperatures, the vicinities of the critical curve are comparable to that obtained, for instance, with NLEQ-RES method.

Figures 8 to 10 represent the basins of attraction for fourth to sixth order Newton's methods, respectively. We note a severe increase in the non-convergence region and the convergence to infinity - with comparison with the other methods - indicating an undesirable behavior for the identification of multiple solutions. These results indicate that these algorithms only can be used when good initial estimates are available. Furthermore, the vicinity of the critical curve must be avoided, since we can note non-convergence regions in the neighborhood of the critical curve. Considering that, in practical problems, the explicit calculation of the critical curve is not performed, *a priori*, the use of these expressions should be considered with care. Obviously, this recommendation cannot be extrapolated to other problems without a similar analysis; our main point here is to propose the application of the methodology for a particular class of problems.

Basins of attraction illustrate – in a qualitative way – the convergence properties of the studied methods, but we are also interested in the computational convergence order for the algorithms. Table 2 contains the results for the different algorithms considering four initial estimates. Two of them converged to Azeotrope 1 and the other ones converged to Azeotrope 2. We analyzed the number of function evaluations (NFE), the computational order of convergence ρ_{avg} and the approximated computational order of convergence $\hat{\rho}_{avg}$. The table also presents the convergence rate for each method, indicating the percentage of converged points in the 200 × 200 grid, considering only the physical solutions, i.e., without the convergence to infinity.

The results displayed in Table 2 indicated that:

- 1. in a global point of view, CN and JFNK are the more "robust" methods, i.e., with lower rates of divergence;
- 2. the globalization techniques represented in algorithms NLEQ-RES and NLEQ-ERR provoked an increase in NFE, but without effects in the convergence rate (in fact, we observed a small reduction in the convergence rate). This result is, in some sense, conflicting with that contained in the basins of attraction. In fact, we noted a reduction in the non-convergence condition for algorithms NLEQ-RES and NLEQ-EER only in the vicinities of the critical curve (mainly in NLEQ-ERR). On the other hand, somewhat complex patterns were verified in the other portions of the basin of attraction (for instance, close to the pure component 1 and low temperatures);

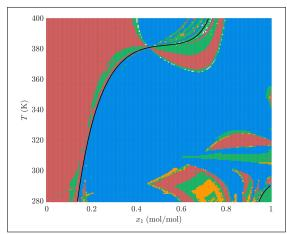


Figure 3 Global Newton method with error-oriented convergence criterion and adaptive trust region strategy (NLEQ-ERR) with 200×200 points. Red points: Azeotrope 1. Blue points: Azeotrope 2. Yellow points: singular Jacobian matrix. Green points: convergence to infinity. Orange points: oscillatory behavior. Black continuous line: critical curve.

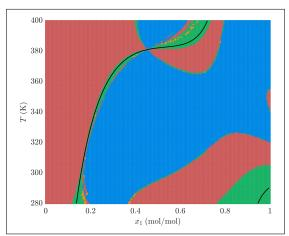


Figure 4 Jacobian-free Newton-Krylov method with 200×200 points. Red points: Azeotrope 1. Blue points: Azeotrope 2. Yellow points: singular Jacobian matrix. Green points: convergence to infinity. Orange points: oscillatory behavior. Black continuous line: critical curve.

- 3. the approximated computational convergence order is severely affected by the initial estimate considered in the results;
- 4. the algorithms O5N e O6N, even presenting high computational convergence orders for a good initial estimate with $X^0 = (0.1, 340)$ exhibited very low convergence rates in comparison with other techniques, and must be avoided in the absence of high quality initial estimates;
- 5. qualitatively, higher values of ρ_{avg} and $\hat{\rho}_{avg}$ implied in lower convergence rates.

Considering the previous results – in terms of basins of attraction, computational convergence orders and convergence rates – we will investigate, in a more detailed way, the algorithm NLEQ-ERR, considering two desirable properties of the method: (i) high convergence rates (close to the original Newton method and JFNK method); (ii) simple convergence patterns in the neighborhood of the critical curve.

Figure 11 illustrates the iterative procedure - until convergence to the azeotropes, represented as gray circles - for some initial estimates in the vicinities of the critical curve for the algorithm NLEQ-ERR. In this situation we can note that the region with convergence to infinity (green points) is apart from the critical curve. Thus, with small perturbations in the critical curve we can obtain an adequate set of initial estimates. This behavior can be useful in the development of a new Newton-type algorithm, based in the identification of the critical curve of the problem.

Finally, Figure 12 presents an amplification of the region close to the critical curve for the method NLEQ-ERR. Notably, the identification of the critical curve – in this problem – permits the calculation, in a robust way, of the two physical solutions of the problem, fixing one variable and with small perturbations of the second one in opposite sides.

4 Conclusions

In this work we evaluated the basins of attraction for some Newton-type methods in the calculation of a double azeotrope (a problem in the plane), as well as presented the computational convergence orders for each algorithm.

The results indicated that:

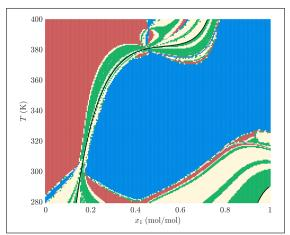


Figure 5 Method of Babajee et al. [3] with 200×200 points. Red points: Azeotrope 1. Blue points: Azeotrope 2. Yellow points: singular Jacobian matrix. Green points: convergence to infinity. Orange points: oscillatory behavior. Black continuous line: critical curve.

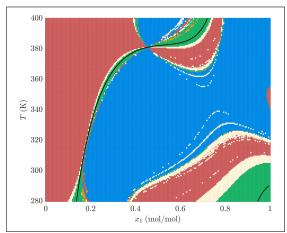


Figure 6 Method of Grau-Sánchez et al. [11] with 200 × 200 points. Red points: Azeotrope 1. Blue points: Azeotrope 2. Yellow points: singular Jacobian matrix. Green points: convergence to infinity. Orange points: oscillatory behavior. Black continuous line: critical curve.

	$\alpha = (0.0923864, 309.54)$								$\alpha = (0.2552517, 309.57)$				
Method	$X^0 = (0.1, 340)$			$X^0 = (0.2, 380)$		$X^0 = (0.6, 330)$		$X^0 = (0.8, 360)$			C(%)		
	NFE	ρ_{avg}	$\widehat{ ho}_{avg}$	NFE	ρ_{avg}	$\widehat{ ho}_{avg}$	NFE	ρ_{avg}	$\widehat{ ho}_{avg}$	NFE	$ ho_{avg}$	$\widehat{ ho}_{avg}$	
CN	5	1.7309	1.7388	7	1.8711	1.7803	4	1.5082	1.7272	5	1.2236	2.4567	0.8970
NLEQ-RES	44	1.7309	1.7388	62	1.8711	1.7803	35	1.5082	1.7272	44	1.2236	2.4567	0.8881
NLEQ-ERR	13	1.7312	1.7383	17	1.8712	1.7805	11	1.5092	1.7256	13	1.2219	2.4626	0.8881
BA	16	0.9991	0.99	18	0.9991	0.9967	16	0.9995	0.9981	18	0.9995	0.9983	0.7548
GS	9	1.3901	15.496	12	0.6486	3.6833	9	0.0033	3.981	9	1.5101	3.2736	0.8383
CO	12	0.5813	17.259	12	3.0870	3.5727	12	0.6863	2.8384	12	2.1461	2.7981	0.8155
O4N	8	1.5513	2.6390	10	1.0169	3.9754	8	0.0865	3.6147	8	1.2787	3.0926	0.6638
O5N	9	3.2105	8.8649	12	2.4431	4.4258	9	1.2777	3.0538	12	0.0052	3.9642	0.5938
O6N	9	2.3401	12.1644	12	1.4191	3.6947	9	0.8841	3.4398	9	2.5013	2.2356	0.6355
JFNK	16	1.7301	1.7387	22	1.8703	1.7796	13	1.5084	1.7271	16	1.2223	2.46012	0.9315

Table 2 Relationship among the number of function evaluations (NFE) and the convergence rate (C(%)) of the analyzed methods, compared to the computational order of convergence (ρ_{avg}) and approximated computational order of convergence ($\hat{\rho}_{avg}$), for four distinct initial estimates (X^0) and their respective solutions (α).

1. basins of attraction and critical curves are closely related to the convergence properties of Newton-type methods;

2. some globalization techniques (mainly the algorithm NLEQ-ERR) promoted a more adequate convergence pattern in the vicinity of the critical curve, but without gains in terms of convergence rates;

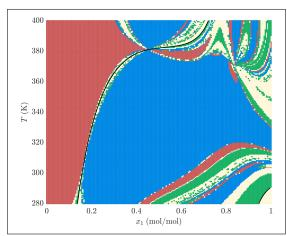
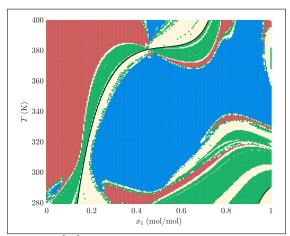


Figure 7 Method of Cordero et al. [8] with 200×200 points. Red points: Azeotrope 1. Blue points: Azeotrope 2. Yellow points: singular Jacobian matrix. Green points: convergence to infinity. Orange points: oscillatory behavior. Black continuous line: critical curve.



- Figure 8 Fourth-order Newton-type method [22] with 200×200 points. Red points: Azeotrope 1. Blue points: Azeotrope 2. Yellow points: singular Jacobian matrix. Green points: convergence to infinity. Orange points: oscillatory behavior. Black continuous line: critical curve.
 - 3. high order methods implied in a qualitative analysis in more complicated behaviors in basins of attraction and lower convergence rates, which suggests that these methods should only be used when good initial estimates far from the critical curve are available;
 - 4. the identification of the critical curve, coupled with a well-designed algorithm (for a specific problem, such as NLEQ-ERR in this particular problem) can be used as a basis for the development of robust algorithms (in terms of capabilities for identification of all roots of the problem);
 - 5. this kind of analysis can be extended to other complex phase equilibrium problems with multiple solutions, serving as a guideline to the selection of robust root-finding algorithms.

References

- A. Amiri, A. Cordero, M. T. Darvishi, and J. R. Torregrosa. A fast algorithm to solve systems of nonlinear equations. Journal of Computational and Applied Mathematics, 354:242–258, 2019.
- [2] M. Amrein and T. P. Wihler. An adaptive Newton-method based on a dynamical systems approach. Communications in Nonlinear Science and Numerical Simulation, 19:2958–2973, 2014.
- [3] D. K. R. Babajee, A. Cordero, F. Soleymani, and J. R. Torregrosa. On a novel fourth-order algorithm for solving systems of nonlinear equations. *Journal of Applied Mathematics*, 2012:Article ID 165452, 2012.
- [4] G.-I. Bischi, L. Gardini, and C. Mira. Contact bifurcations related to the critical sets and focal points in iterated maps of the plane. In Proceedings of the International Workshop Future Directions in Difference Equations, Vigo, Spain, 2011.
- [5] Y. Chen and D. Pi. Novel fruit fly algorithm for global optimisation and its application to short-term wind forecasting. Connection Science, 31(3):244–266, 2019.

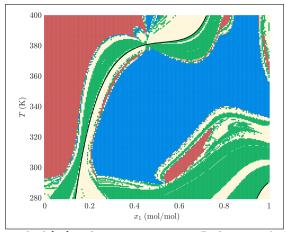
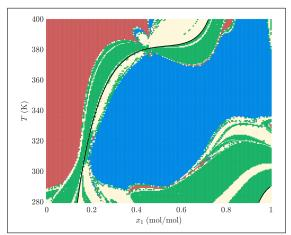


Figure 9 Fifth-order Newton-type method [22] with 200×200 points. Red points: Azeotrope 1. Blue points: Azeotrope 2. Yellow points: singular Jacobian matrix. Green points: convergence to infinity. Orange points: oscillatory behavior. Black continuous line: critical curve.



- Figure 10 Sixth-order Newton-type method [22] with 200×200 points. Red points: Azeotrope 1. Blue points: Azeotrope 2. Yellow points: singular Jacobian matrix. Green points: convergence to infinity. Orange points: oscillatory behavior. Black continuous line: critical curve.
- [6] S. Cheng, J. Chen, Q. Qin, and Y. Shi. Population diversity of particle swarm optimisation algorithms for solving multimodal optimisation problems. *International Journal of Computational Science and Engineering*, 17(1):69–79, 2018.
- [7] C. Chun and B. Neta. Comparative study of methods of various orders for finding simple roots of nonlinear equations. Journal of Applied Analysis and Computation, 9(2):400–427, 2019.
- [8] A. Cordero, J. R. Torregrosa, and M. P. Vassileva. Pseudocomposition: A technique to design predictor-corrector methods for systems of nonlinear equations. *Applied Mathematics and Computation*, 218(23):11496–11504, 2012.
- [9] P. Deuflhard. Newton Methods for Nonlinear Problems Affine Invariance and Adaptive Algorithms. Springer Series in Computational Mathematics, 2004.
- [10] M. Grau-Sánchez, M. Noguera, and J. M. Gutiérrez. On some computational orders of convergence. Applied Mathematics Letters, 23(4):472–478, 2010.
- [11] M. Grau-Sánchez, A. Grau, and M. Noguera. On the computational efficiency index and some iterative methods for solving systems of nonlinear equations. *Journal of Computational and Applied Mathematics*, 236(6):1259–1266, 2011.
- [12] K. A. Green, S. Zhou, and K. D. Luks. The fractal response of robust solution techniques to the stationary point problem. *Fluid Phase Equilibria*, 84:49–78, 1993.
- [13] A. L. Guedes, F. D. Moura Neto, and G. M. Platt. Double azeotropy: calculations with Newton-like methods and continuous GRASP (C-GRASP). International Journal of Mathematical Modelling and Numerical Optimisation, 2(4):387–404, 2011.
- [14] A. L. Guedes, F. D. Moura Neto, and G. M. Platt. Prediction of azeotropic behavior by the inversion of functions from the plane to the plane. *Canadian Journal of Chemical Engineering*, 93:914–928, 2015.
- [15] D. A. Knoll and D. E. Keyes. Jacobian-free Newton-Krylov methods: a survey of approaches and applications. Journal of Computational Physics, 193(2):357–397, 2004.

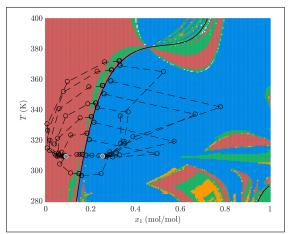
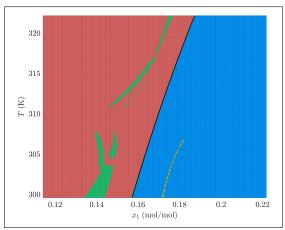


Figure 11 Iterative process of different runs of the NLEQ-ERR method, with initial estimates located in the vicinity of the critical curve and convergence for each solution of the double azeotropy problem, represented by the gray circles.



- Figure 12 Amplification of the basin of attraction for global Newton method with error-oriented convergence criterion and adaptive trust region strategy (NLEQ-ERR) with 200 × 200 points. Red points: Azeotrope 1. Blue points: Azeotrope 2. Yellow points: singular Jacobian matrix. Green points: convergence to infinity. Orange points: oscillatory behavior. Black continuous line: critical curve.
- [16] J.-F. Lemieux, S. F. Price, K. J. Evans, D. Knoll, A. G. Salinger, D. M. Holland, and A. J. Payne. Implementation of the Jacobian-free Newton-Krylov method for solving the first-order ice sheet momentum balance. *Journal of Computational Physics*, 230:6531–6545, 2004.
- [17] G. B. Libotte, F. D. Moura Neto, L. F. C. Jatobá, C. N. Parajara, and G. M. Platt. Geometry of phase equilibrium with an application to double retrograde vaporization prediction. *Industrial & Engineering Chemistry Research*, 57:4651–4663, 2018.
- [18] H. Liu and Q. Ni. Incomplete Jacobian Newton method for nonlinear equations. Computers and Mathematics with Applications, 56:218–227, 2008.
- [19] A. Lucia, X. Guo, P. J. Richey, and R. Derebail. Simple process equations, fixed-point methods, and chaos. AIChE Journal, 36(5):641–654, 1993.
- [20] A. Lucia, X. Guo, and X. Wang. Process simulation in the complex domain. AIChE Journal, 39(3):461–470, 1993.
- [21] B. Ma, M. Zhixin, D. Nie, and X. Li. Ifoa: an improved forest algorithm for continuous nonlinear optimisation. International Journal of Computational Science and Engineering, 19(3):343–353, 2019.
- [22] K. Madhu and J. Jayaraman. Some high order newton-like methods for solving system of nonlinear equations and its applications. International Journal of Applied and Computational Mathematics, 3(3):2213–2230, 2017.
- [23] G. H. Nedzhibov. A family of multi-point iterative methods for solving systems of nonlinear equations. Journal of Computational and Applied Mathematics, 222(2):244–250, 2008.
- [24] C. N. Parajara, G. B. Libotte, G. M. Platt, and F. D. Moura Neto. Basins of attraction in the calculation of critical points. International Review of Chemical Engineering (Testo Stampato), 9:55–59, 2017.

- [25] I. Petković and D. Herceg. Computer methodologies for comparison of computational efficiency of simultaneous methods for finding polynomial zeros. Journal of Computational and Applied Mathematics, 368:112513, 2020.
- [26] G. M. Platt and L. V. P. C. Lima. Azeotropy in a refrigerant system: a useful scenario to test and compare metaheuristics. International Journal of Metaheuristics, 7(1):43–66, 2018.
- [27] G. M. Platt, I. N. Bastos, and R. P. Domingos. Calculation of double retrograde vaporization: Newton's methods and hyperheuristic approach. Journal of Nonlinear Systems and Applications, 3:107–120, 2012.
- [28] G. M. Platt, F. D. Moura Neto, R. P. Domingos, M. A. A. Kappel, and I. N. Bastos. Multiple solution algorithm with applications to robot kinematics. *Journal of the Brazilian Society of Mechanical Sciences and Engineering*, 39:1313–1321, 2016.
- [29] H. Ramos and J. Vigo-Aguiar. The application of Newton's method in vector form for solving nonlinear scalar equations where the classical Newton method fails. *Journal of Computational and Applied Mathematics*, 275:228–237, 2015.
- [30] H. R. Schneebeli and T. P. Wihler. The Newton-Raphson method and adaptive ODE solvers. Fractals, 19(1):87–99, 2011.
- [31] M. Scott, B. Beta, and C. Chun. Basin attractors for various methods. Applied Mathematics and Computation, 218: 2584–2599, 2011.
- [32] H. Segura, R. A. González, and J. Wisniak. Comments on 'Computing all the azeotropes in refrigerant mixtures through equations of state by Naveed Aslam and Aydin K. Sunol [Fluid Phase Equilib., 224 (2004) 97–109]'. Fluid Phase Equilibria, 236:261–266, 2005.
- [33] W. Swietoslawski. Azeotropy and Polyazeotropy. MacMillan Publishers, 1964.
- [34] Y. Zhao, Z. Li, X. Zhang, X. Wang, X. Dong, B. Gao, M. Gong, and J. Shen. Azeotropic refrigerants and its application in vapor compression refrigeration cycle. *International Journal of Refrigeration*, 108:1–13, 2019.
- [35] E. E. Zotos. Determining the Newton-Raphson basins of attraction in the electromagnetic Copenhagen problem. International Journal of Nonlinear Mechanics, 90:111–123, 2017.
- [36] L. Zou, H. Zhao, and H. Zhang. Numerical implementation, verification and validation of two-phase flow four-equation drift flux model with Jacobian-free Newton-Krylov method. *Journal of Computational Physics*, 87:707–719, 2016.