Black-box Mixed-Variable Optimisation Using a Surrogate Model that Satisfies Integer Constraints

Laurens Bliek, Arthur Guijt, Sicco Verwer, Mathijs de Weerdt

Delft University of Technology,

Faculty of Electrical Engineering, Mathematics and Computer Science, Van Mourik Broekmanweg 6, 2628 XE Delft, The Netherlands l.bliek@tudelft.nl

Abstract

A challenging problem in both engineering and computer science is that of minimising a function for which we have no mathematical formulation available, that is expensive to evaluate, and that contains continuous and integer variables, for example in automatic algorithm configuration. Surrogate-based algorithms are very suitable for this type of problem, but most existing techniques are designed with only continuous or only discrete variables in mind. Mixed-Variable ReLU-based Surrogate Modelling (MVRSM) is a surrogate-based algorithm that uses a linear combination of rectified linear units, defined in such a way that (local) optima satisfy the integer constraints. This method outperforms the state of the art on several synthetic benchmarks with up to 238 continuous and integer variables, and achieves competitive performance on two real-life benchmarks: XGBoost hyper-parameter tuning and Electrostatic Precipitator optimisation.

1 Introduction

Surrogate modelling techniques such as Bayesian optimisation have a long history of success in optimising expensive black-box objective functions [18, 14, 19]. These are functions that have no mathematical formulation available and take some time or other resource to evaluate, which occurs for example when they are the result of some simulation, algorithm or scientific experiment. Often there is also randomness or noise involved in these evaluations. By approximating the objective with a cheaper surrogate model, the optimisation problem can be solved more efficiently.

While most attention in the literature has gone to problems in continuous domains, recently solutions for combinatorial optimisation problems have started to arise [10, 1, 2, 25, 6]. Yet many problems contain a mix of continuous and discrete variables, for example material design [13], optical filter optimisation [27], and automated machine learning [12]. The literature on surrogate modelling techniques for these types of problems is even more sparse than for purely discrete problems. Discretising the continuous

variables to make use of a purely discrete surrogate model, or applying rounding techniques to make use of a purely continuous surrogate model are both seen as common but inadequate ways to solve the problem [10, 23]. The few existing techniques that can deal with a mixed variable setting still have considerable room for improvement in accuracy or efficiency. When the surrogate model is not expressive enough and does not model any interaction between the different variables, it will perform poorly, especially when many variables are involved. On the other hand, most Bayesian optimisation techniques do model the interaction between all variables, but use a surrogate model that grows in size every iteration. This causes those algorithms to become slower over time, potentially even becoming more expensive than the expensive objective itself.

Our main contribution is a surrogate modelling algorithm called Mixed-Variable ReLU-based Surrogate Modelling (MVRSM) that can deal with problems with continuous and integer variables efficiently and accurately. This is realised by using a continuous surrogate model that:

- models interactions between all variables,
- does not grow in size over time and can be updated efficiently, and
- has local optima that are located exactly in points of the search space where the integer constraints are satisfied.

The first point ensures that the model remains accurate, even for large-scale problems. The second point ensures that the algorithm does not slow down over time. Finally, the last point eliminates the need for rounding techniques, and also eliminates the need for repeatedly using integer programming as is done in [8].

Besides the proposed algorithm, the contributions include a proof that the local optima of the proposed surrogate model are integer-valued in the intended variables. We also include an experimental proof of the effectiveness of this method on several large-scale synthetic benchmarks from related work and on two real-life benchmarks: XGBoost hyperparameter tuning and Electrostatic Precipitator optimisation.

2 Preliminaries

This work considers the problem of finding the minimum of a mixed-variable blackbox objective function $f : \mathbb{R}^{d_c} \times \mathbb{Z}^{d_d} \to \mathbb{R}$ that can only be accessed via expensive and noisy measurements $y = f(\mathbf{x}_c, \mathbf{x}_d) + \epsilon$. That is, we want to solve

$$\min_{\mathbf{x}_c \in X_c, \mathbf{x}_d \in X_d} f(\mathbf{x}_c, \mathbf{x}_d),\tag{1}$$

where d_c is the number of continuous variables, d_d the number of integer variables, $\epsilon \in \mathbb{R}$ is a zero-mean random variable with finite variance, and $X_c \subseteq \mathbb{R}^{d_c}$ and $X_d \subseteq \mathbb{Z}^{d_d}$ are the bounded domains of the continuous and integer variables respectively. In this work, the lower and upper bounds of either X_c or X_d for the *i*-th variable are denoted l_i and u_i respectively. Since $X_d \subseteq \mathbb{Z}^{d_d}$, we call $\mathbf{x}_d \in \mathbb{Z}^{d_d}$ the integer constraints. Expensive in this context means that it takes some time or other resource to

evaluate y, as is the case in for example hyperparameter tuning problems [3] and many engineering problems [5, 25]. Therefore, we wish to solve (1) using as few samples as possible.

The problem is usually solved with a surrogate modelling technique such as Bayesian optimisation [19]. In this approach, the data samples $(\mathbf{x}_c, \mathbf{x}_d, y)$ are used to approximate the objective f with a surrogate model g. Usually, g is a machine learning model such as a Gaussian process, random forest or a weighted sum of nonlinear basis functions. In any case, it has an exact mathematical formulation, which means that g can be optimised with standard techniques as it is not expensive to evaluate and it is not black-box. If g is indeed a good approximation of the original objective f, it can be used to suggest new candidate points of the search space $X_c \times X_d$ where f should be evaluated. This happens iteratively, where in every iteration f is evaluated, the approximation g of f is improved, and optimisation on g is used to suggest a next point to evaluate f.

3 Related work

In Bayesian optimisation, Gaussian processes are the most popular surrogate model [19]. On the one hand, these surrogate models lend themselves well to problems with only continuous variables, but not so much when they include integer variables as well. On the other hand, there have been several recent approaches to develop surrogate models for problems with only discrete variables [10, 1, 25, 6].

The mixed-variable setting is not as well-developed, although there are some surrogate modelling methods that can deal with this. We start by mentioning two well-known methods, namely SMAC [11] and HyperOpt [3], followed by more recent work, along with their strengths and shortcomings. We end this section with recent work on discrete surrogate models that we make use of throughout this paper.

SMAC [11] uses random forests as the surrogate model. This captures interactions between the variables nicely, but the main disadvantage is that the random forests are less accurate in unseen parts of the search space, at least compared to other surrogate models. HyperOpt [3] uses a Tree-structured Parzen Estimator as the surrogate model. This algorithm is known to be fast in practice, has been shown to work in settings with over 200 variables, and also has the ability to deal with conditional variables, where certain variables only exist if other variables take on certain values. Its main disadvantage is that complex interactions between variables are not modelled. Most other existing Bayesian optimisation algorithms have to resort to rounding or discretisation in order to deal with the mixed variable setting, which both have their disadvantages [10, 23].

More recently, the CoCaBO algorithm was proposed [23], which is developed for problems with a mix of continuous and categorical variables. It makes use of a mix of multi-armed bandits and Gaussian processes. Another interesting new research direction is to combine the advantages of Gaussian processes and artificial neural networks [15], although more research is required to make this computationally feasible for larger problems. Other research groups have focused their attention to multi-objective mixed-variable problems [27, 13].

Most of the methods mentioned here suffer from the drawback that the surrogate

model grows while the algorithm is running, causing the algorithms to slow down over time. This problem has been addressed and solved for the continuous setting in the DONE algorithm [5] and for the discrete setting in the COMBO [25] and IDONE algorithms [6] by making use of parametric surrogate models that are linear in the parameters. The MiVaBO algorithm [8] is, to the best of our knowledge, the first algorithm that applies this solution to the mixed variable setting. It relies on an alternation between continuous and discrete optimisation to find the optimum of the surrogate model.

In contrast with MiVaBO, the IDONE algorithm has the theoretical guarantee that any local minimum of the surrogate model satisfies the integer constraints, so only continuous optimisation needs to be used. This is achieved by using a surrogate model consisting of a linear combination of rectified linear units (ReLUs), a popular basis function in the machine learning community. Using only continuous optimisation is much more efficient than the approach used in MiVaBO. However, this theory only applies to problems without continuous variables.

4 Mixed-Variable ReLU-based Surrogate Modelling

In this section, we use the theory from the IDONE algorithm to develop a ReLU-based surrogate model for the mixed-variable setting. This is far from trivial, as a wrong choice of surrogate model might result in limited interaction between all variables, in not being able to optimise the surrogate model efficiently, or in not being able to satisfy the integer constraints.

Below we present the Mixed-Variable ReLU-based Surrogate Modelling (MVRSM) algorithm. This algorithm makes use of a surrogate model based on rectified linear units and includes interactions between all variables, is easy to update and to optimise, and has its local optima situated in points that satisfy the integer constraints.

4.1 Proposed surrogate model

As in related work [4, 6, 8], we use a continuous surrogate model $g : \mathbb{R}^{d_c+d_d} \to \mathbb{R}$:

$$g(\mathbf{x}_c, \mathbf{x}_d) = \sum_{k=1}^{D} c_k \phi_k(\mathbf{x}_c, \mathbf{x}_d),$$
(2)

with D being the number of basis functions. The model is linear in its own parameters c, which allows it to be trained with linear regression. We choose the basis functions ϕ in such a way that all local optima $(\mathbf{x}_c^*, \mathbf{x}_d^*)$ of the model satisfy $\mathbf{x}_d \in \mathbb{Z}^{d_d}$, as explained later in this section. This leads to an efficient way of finding the minimum of the surrogate model for mixed variables. We choose rectified linear units as the basis functions:

$$\phi_k(\mathbf{x}_c, \mathbf{x}_d) = \max\{0, z_k(\mathbf{x}_c, \mathbf{x}_d)\},\tag{3}$$

$$z_k(\mathbf{x}_c, \mathbf{x}_d) = \begin{bmatrix} \mathbf{v}_k^T \mathbf{w}_k^T \end{bmatrix} \begin{bmatrix} \mathbf{x}_c \\ \mathbf{x}_d \end{bmatrix} + b_k,$$
(4)

with $\mathbf{v}_k \in \mathbb{R}^{d_c}$, $\mathbf{w}_k \in \mathbb{R}^{d_d}$, and $b_k \in \mathbb{R}$. This causes the surrogate model g to be piecewise linear. There are four strategies for choosing the model parameters \mathbf{v}_k , \mathbf{w}_k , b_k :

- optimise them together with the weights c_k ,
- choose them directly according to the data samples in a non-parametric way using kernel basis functions [19, 23],
- choose them randomly once and then fix them [5, 4, 25, 8], or
- choose them according to the variable domains X_c, X_d and then fix them [6].

The first option is not recommended as nonlinear optimisation would have to be used, while linear regression techniques can be used for the parameters c_k . The second option has the downside that more and more basis functions need to be added as data samples are gathered, making the surrogate model grow in size while the algorithm is running. This is what happens in most Bayesian optimisation algorithms, which causes them to slow down over time. The third option fixes this problem, but even though there are good approximation theorems available for a random choice of the parameters [20, 5], it does not give any guarantees on satisfying the integer constraints. The fourth option does, but only for problems that have no continuous variables. Therefore, we propose to use a mix of the third and fourth option, getting the best of both options, as explained below.

We first state the required definitions, followed by our main theoretical contribution.

Definition 1 (Integer z-function). An integer z-function z_k is chosen according to (4) with $\mathbf{v} = \mathbf{0}$ and with \mathbf{w} and b having integer values chosen according to Algorithm 2 from [6]. That means it has one of the following forms: $z_k(\mathbf{x}_c, \mathbf{x}_d) = z_k(\mathbf{x}_d) =$ $\pm (x_i - \alpha)$, with x_i an element from \mathbf{x}_d and $\alpha \in \mathbb{Z}$ chosen between l_i and u_i (the lower and upper bounds of x_i), or $z_k(\mathbf{x}_c, \mathbf{x}_d) = z_k(\mathbf{x}_d) = \pm (x_i - x_{i-1} - \alpha)$, for i > 1 and $\alpha \in \mathbb{Z}$ chosen between $l_i - u_{i-1}$ and $u_i - l_{i-1}$. This results in a basis function that depends only on one or two subsequent integer variables and does not depend on any continuous variables.

By making use of the integer z-functions, we have a surrogate model with basis functions that depend on the integer variables. If we would add basis functions that depend only on the continuous variables, the possible interaction between continuous and integer variables would not be modelled. But if we add randomly chosen mixed basis functions as in [8], then we might lose the guarantee that integer constraints are satisfied in local minima. See Figure 1 (left).

To avoid both problems, we propose to add mixed basis functions as in [8], but we choose them pseudo-randomly rather than randomly. This benefits from the success that randomly chosen weights have had in the past [5, 4, 25, 8], while avoiding the problem from Figure 1 (left).

Definition 2 (Mixed z-function). A mixed z-function z_k is chosen according to (4) with $\omega_k = \begin{bmatrix} \mathbf{v}_k \\ \mathbf{w}_k \end{bmatrix}$ sampled from a set Ω that contains d_c random vectors in $\mathbb{R}^{d_c+d_d}$

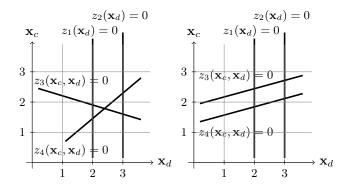


Figure 1: (left) Example of the problem with mixed basis functions for 1 integer (\mathbf{x}_d) and 1 continuous variable (\mathbf{x}_c) . All local minima are located in points where two lines intersect. This works fine for the intersections with the integer z-functions z_1 , z_2 , but not for the two randomly chosen z-functions z_3 , z_4 , as in that point \mathbf{x}_d takes on a non-integer value. (**right**) A solution to the problem is to use mixed z-functions that are parallel to a number of linearly independent vectors equal to d_c . This ensures that all intersections are located in points where \mathbf{x}_d is integer.

with a continuous probability distribution p_{ω} , and b_k is then chosen from a random continuous probability distribution p_b which depends on ω_k . This results in a basis function that depends on all continuous and on all integer variables.

The probability distributions p_{ω} and p_b are chosen in such a way that the mixed *z*-functions are never completely outside the domain $X_c \times X_d$. (The exact procedure for choosing them can be found in the appendix.) As a result of the definition, all mixed *z*-functions will be parallel to one of the d_c random vectors. See Figure 1 (right). This gives the following result, which guarantees the unique property of this continuous surrogate model, i.e. that all local minima are integer-valued in the intended variables:

Theorem 1. If the surrogate model g consists entirely of integer and mixed z-functions, then any strict local minimum $(\mathbf{x}_c^*, \mathbf{x}_d^*)$ of g satisfies $\mathbf{x}_d \in \mathbb{Z}^{d_d}$.

This result makes it possible to apply continuous optimisation to find a minimum of our surrogate model, instead of having to solve a mixed-integer program which is more expensive, or having to resort to rounding which is sub-optimal. As the rectified linear units are linear almost everywhere, the surrogate model can be optimised relatively easily with a gradient-based technique such as L-BFGS [26] or other standard methods.

Before presenting the proof, we state two results that are relevant to our approach:

Lemma 1. Any strict local minimum of g is located in a point $(\mathbf{x}_c^*, \mathbf{x}_d^*)$ with $z_k(\mathbf{x}_c^*, \mathbf{x}_d^*) = 0$ for $(d_c + d_d)$ linearly independent functions z_k [6].

This follows from the fact that g is piece-wise linear, so any strict local minimum must be located in a point where the model is nonlinear in all directions.

Lemma 2. If $z_k(\mathbf{x}_d) = 0$ for d_d different linearly independent integer z-functions z_k , then $\mathbf{x}_d \in \mathbb{Z}^{d_d}$.

Proof. The proof follows exactly the same reasoning as the proof of [6, Thm. 2 (II)].

We now show the proof of Theorem 1 below.

Proof of Theorem 1. From Lemma 1 it follows that $z_k(\mathbf{x}_c^*, \mathbf{x}_d^*) = 0$ for $d_c + d_d$ linearly independent z_k . Since all mixed z-functions are parallel to one of the d_c randomly chosen vectors, there can only be d_c linearly independent mixed z-functions. As all other z-functions are integer z-functions, this means that there are d_d linearly independent integer z-functions. The result now follows from Lemma 2.

4.2 MVRSM details

In the proposed algorithm, we first initialise the model by adding basis functions consisting of integer and mixed z-functions. The procedure of generating integer z-functions is the same as in the advanced model of [6], which gives $D_d = 1 + 4|X_d| - |X_d[1]| - |X_d[d_d]|$ basis functions in total, with $X_d[i]$ the domain of the *i*-th integer variable. We then generate D_c mixed z-functions. Since our approach allows us to choose any number of mixed z-functions without losing the guarantee of satisfying the integer constraints, computational resources are the only limiting factor here. We choose $D_c = [d_c \cdot D_d/d_d]$ to have the same number of mixed z-functions per continuous variable as the number of integer z-functions per integer variable.

The algorithm proceeds with an iterative procedure consisting of four steps: 1) evaluating the objective, 2) updating the model, 3) finding the minimum of the model, and 4) performing an exploration step. Evaluating the objective f gives a data sample $(\mathbf{x}_c, \mathbf{x}_d, y)$. The update procedure of the surrogate model is performed with the recursive least squares algorithm [24], which can be done since the model is linear in its parameters c_k . We also add a regularisation factor of 10^{-8} here for numerical stability. Furthermore, the weights c_k from (2) are initialised as $c_k = 1$ for the basis functions corresponding to integer z-functions, and as $c_k = 0$ for the basis functions corresponding to the mixed z-functions. The minimum of the model is found with the L-BFGS method [26], which is improved by giving an analytical representation of the Jacobian. For this purpose, we define $\left[\frac{d}{dx}\max\{0,x\}\right](0) = 0.5$, as the rectified linear units are non-differentiable in 0. We run the L-BFGS method for 20 sub-iterations only, as the goal is not to find the exact minimum of the surrogate model, but rather to find a promising area of the search space. Lastly, we perform an exploration step on the point $(\mathbf{x}_{c}^{*}, \mathbf{x}_{d}^{*})$ found by the L-BFGS algorithm, where the point is given a small perturbation so that local optima can be avoided. The whole algorithm is shown in Algorithm 1.

5 Experiments

To see if the proposed algorithm overcomes the drawbacks of existing surrogate modelling algorithms for problems with mixed variables in practice, we compare MVRSM with different state-of-the-art methods and random search on two real-life benchmarks and on several synthetic benchmark functions used in related work. For the real-life benchmarks we consider one from machine learning and one from engineering, namely

Algorithm 1 MVRSM algorithm

Input Objective f, domains X_c , X_d , budget N **Output** $\mathbf{x}_c^{(N)}, \mathbf{x}_d^{(N)}, y^{(N)}$ Initialise surrogate g with integer and mixed z-functions Initialise $c_k = 1$ for integer z-functions and $c_k = 0$ for mixed z-functions, initialise other recursive least squares parameters

for $n = 1, \ldots, N$ do

Evaluate $y^{(n)} = f\left(\mathbf{x}_c^{(n)}, \mathbf{x}_d^{(n)}\right) + \epsilon$

Update the parameters of g with data point $(\mathbf{x}_c^{(n)}, \mathbf{x}_d^{(n)}, y^{(n)})$ using recursive least squares

Solve min $g(\mathbf{x}_c, \mathbf{x}_d)$ over domains X_c, X_d with relaxed integer constraints using L-BFGS

Explore around the found solution $(\mathbf{x}_c^*, \mathbf{x}_d^*)$ by adding random perturbation $(\delta_c, \delta_d) \in \mathbb{R}^{d_c} \times \mathbb{Z}^{d_d}$: $(\mathbf{x}_c^{(n+1)}, \mathbf{x}_d^{(n+1)}) = (\mathbf{x}_c^*, \mathbf{x}_d^*) + (\delta_c, \delta_d)$

XGBoost hyperparameter tuning and Electrostatic Precipitator (ESP) optimisation. For the synthetic benchmarks we consider mixed-variable problems of up to 238 variables from related literature.

For comparison with other methods, we consider state-of-the-art surrogate modelling algorithms that are able to deal with a mixed-variable setting, have code available, and are concerned with single-objective problems. We compare our method with HyperOpt [3] (HO) and SMAC [11] as two popular and established surrogate modelling algorithms that can deal with mixed variables, and we compare with CoCaBO [23] as a more recent method that can deal with a mix of continuous and categorical variables. As is good practice in surrogate modelling, we include random search (RS) in the comparisons to confirm whether more sophisticated methods are even necessary. For the same reason, we include a standard Bayesian optimisation (BO) algorithm, where we use rounding on the integer variables when calling the objective function.

Though we consider MiVaBO [8] also to be part of the state of the art, at the time of writing the authors have not made their code available yet. We still include their benchmarks in the comparison. We make no comparison with multi-fidelity methods such as Hyperband [17] or BOHB [9], as these methods can only be applied to our hyperparameter tuning benchmark and not to the other benchmarks. We also did not compare with the multi-objective methods from the related work section, as we did not find a way to make a fair comparison for single-objective problems, even though they were specifically developed for the mixed-variable setting. Because MiVaBO uses a more expensive optimisation method, we expect MVRSM to outperform not only multi-objective methods but also MiVaBO on single-objective domains in terms of efficiency, but further research is required to confirm this.

5.1 Implementation details

To enable the use of categorical variables in MVRSM, we convert those variables to integers. To enable the use of integer or binary variables for CoCaBO, we convert those variables to categorical variables. For CoCaBO, we chose a mixture weight [23, Eq. (2)] of 0.5 as this seemed to give the best results on synthetic benchmarks. SMAC is put in deterministic mode instead of the default, as this improved the results in all of our experiments: the default often repeats function evaluations at the same location, leading to an inefficient method. The random search uses HyperOpt's implementation. The code for HyperOpt¹, SMAC², CoCaBO³, and MVRSM⁴ is availabe online. For Bayesian Optimisation we use an existing implementation⁵ which uses Gaussian processes with the Upper Confidence Bound acquisition function. Experiments were done in Python on an Intel(R) Xeon(R) Gold 6148 CPU @ 2.40GHz with 32 GB of RAM, and each experiment was performed using only a single CPU core. In line with [23], all methods start with 24 initial random guesses, which are not shown in the figures. We used each algorithm's own implementation for this, but made sure to set it to the same uniform probability distribution over the whole search space.

All methods are compared using the same number of iterations, and the best function value found at each iteration is reported, averaged over multiple runs. The standard deviations are indicated with shaded areas in the relevant figures. The computation time of the methods is also reported for every iteration.

5.2 Results on XGBoost hyperparameter tuning

First, we consider a problem similar to that of hyperopt-sklearn [16], where hyperparameters for a preprocessing method as well as for a classifier need to be selected and tuned simultaneously. The choice of classifier is limited to the XGBoost method only [7], which has several hyperparameters of different shapes (continuous, integer, binary, categorical, and conditional).⁶

Conditional variables only exist when other variables take on certain values. SMAC and HO can both deal with these efficiently, but for the other methods we use a naïve encoding where these variables still exist but do not influence the objective function if other choices are made. Together with the hyperparameters for preprocessing, there are 7 integer, 11 continuous, and over 116 categorical/binary/conditional variables. The preprocessing method and XGBoost are applied to the steel-plates-faults dataset⁷, and the objective is the result of a 5-fold cross-validation, multiplied by -1 to make it a minimisation problem. To find not just accurate but also efficient hyperparameters, we set a time limit of 8 seconds, chosen roughly equal to twice the time it takes when using default hyperparameters. If the objective took longer than that to evaluate, an objective

¹ https://github.com/hyperopt/hyperopt

²https://github.com/automl/SMAC3

³ https://github.com/rubinxin/CoCaBO_code

⁴ https://github.com/lbliek/MVRSM

⁵https://github.com/fmfn/BayesianOptimization

⁶The hyperparameters for XGBoost can be found at https://xgboost.readthedocs.io/en/latest/parameter. html#learning-task-parameters

⁷https://archive.ics.uci.edu/ml/datasets/Steel+Plates+Faults

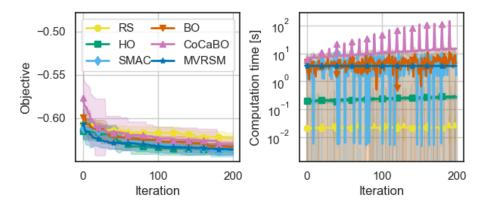


Figure 2: Results on the XGBoost hyperparameter tuning benchmark (7 integer, 11 continuous, >116 categorical/binary/conditional), averaged over 7 runs.

value of 0 was returned. On average, the evaluation of the objective took just over 3 seconds on our hardware.

Figure 2 shows the results on this benchmark for 200 iterations, averaged over 10 runs. MVRSM gets a similar performance as its competitors on this problem, ending up with an average objective of -0.637. A pair-wise Student's T-test on the final iteration shows no significant difference between MVRSM and the other surrogate-based methods (p > 0.05), though it outperforms random search ($p \approx 0.003$).

It is important to note that besides random search, MVRSM is the only method that has a fixed computation time per iteration. All other methods (except SMAC, as shown later in this paper) become slower over time. This is especially important for problems where the evaluation time of the objective takes a similar time as the surrogate-based algorithm, e.g. 10 seconds or less for CoCaBO, which is the case for this hyperparameter tuning problem. In this case it is not possible anymore to disregard the computation time of the algorithm, even though this is often done in literature. Furthermore, Co-CaBO tunes its own hyperparameters every 10 iterations, which costs even more computational resources. In contrast, MVRSM has quite a low number of hyperparameters, and we choose them the same way in all reported experiments. This makes it much easier to apply than other methods, or in the case of CoCaBO, much more efficient. The practical use of this fact should not be underestimated, as especially on hyperparameter tuning problems one wants to avoid having to tune the hyperparameters of the surrogate-based algorithm.

5.3 Results on Electrostatic Precipitator optimisation

The ESP problem [22] is a real-life industrial problem where components of a gas cleaning system need to be designed. The goal is to reduce environmental pollution. The system contains 49 different slots that can each hold one of 8 different types of metal plates that each influence the gas flow in a different way. After choosing the configuration of the plates, an expensive computational fluid dynamics simulator calculates

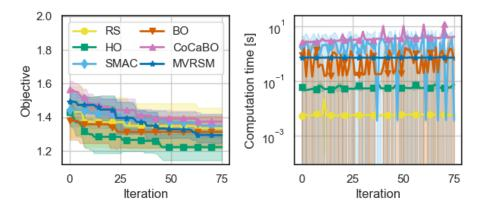


Figure 3: Results on the ESP benchmark (49 categorical, 5 continuous), averaged over 5 runs.

the corresponding objective, taking around 27 seconds on average on our hardware. This problem has 8 categories for each variable, though 5 of the categories correspond to ordinal variables, namely the size of holes in the metal plates.

We have adapted the ESP problem such that the 5 hole sizes are not restricted to fixed values, but are free to take on different continuous values. This adds 5 continuous variables to the problem with otherwise only categorical variables, using the same five options for each slot, as having each slot take on a different value would substantially increase the manufacturing costs.

Figure 3 shows the results on this benchmark for 76 iterations, as the problem typically has a budget of 100 function evaluations [21] and we used 24 of them for random initial guesses. MVRSM ends up with an average objective of 1.29. A pair-wise Student's T-test on the final iteration shows no significant difference between MVRSM and the other methods ($p \approx 0.13$ when compared with HO), except when comparing with CoCaBO ($p \approx 0.024$) which performs more poorly on this problem. This indicates that MVRSM is a competitive method in realistic expensive optimisation problems. However, the effect of slowdown in the other algorithms is not clearly visible due to the low number of iterations used. The real life benchmarks are too expensive to evaluate for a large number of iterations, which is why we now turn to investigate synthetic benchmarks. Besides a larger number of function evaluations, the use of synthetic benchmarks also allow us to investigate the performance of MVRSM on large-scale problems.

5.4 Results on relevant synthetic benchmarks

To investigate the effect of algorithms slowing down, as well as the scalability of MVRSM and how it compares to other algorithms on their own benchmarks, we make a comparison on several large-scale synthetic functions from related literature. The Ackley and Rosenbrock functions are two well-known benchmarks in the black-box

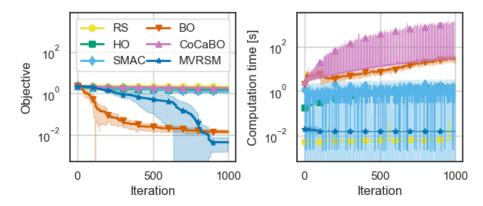


Figure 4: Results on the Ackley53 benchmark (50 binary, 3 continuous), averaged over 7 runs. Note that the left figure has a logarithmic scale. This problem is of a similar scale as variational auto-encoder hyperparameter tuning [8, Sec. 4.2].

optimisation community⁸. Both can be scaled to any dimension. For the Ackley function we choose a dimension of 53, but 50 of the variables were adapted to binary variables in $X_d = \{0, 1\}^{50}$. The 3 continuous variables were limited to $X_c = [-1, 1]^3$. This causes the problem to be of a similar scale as the problem of variational autoencoder hyperparameter tuning after binarising the discrete hyperparameters [8, App. E.1]. For the Rosenbrock function we choose a dimension of 239, with the first 119 variables adapted to integers in $X_d = \{-2, -1, 0, 1, 2\}^{119}$, and 119 continuous variables limited to $X_c = [-2, 2]^{119}$. The function was scaled with a factor 1/50000. This problem is of the same scale as the problem of feed-forward classification model hyperparameter tuning [3], except that the ratio between continuous and integer variables is chosen to be 1 : 1. Uniform noise in $[0, 10^{-6}]$ was added to each function evaluation in both functions. Finally, we investigated a randomly generated synthetic test function from [8, Appendix C.1, Gaussian weights variant]. We scaled this problem up to have 119 integer and 119 continuous variables. No bounds were reported for this problem so we set them to $X_d = \{0, 1, 2, 3\}^{119}$ for the integer variables and $X_c = [0, 3]^{119}$ for the continuous variables.

Figures 4-6 show the performance of the different algorithms on these three benchmarks. MVRSM clearly outperforms the other methods in terms of accuracy, and the computation times of BO and CoCaBO become prohibitively large. The slowdown of the other surrogate-based algorithms is now clearly visible, with their computation time increasing every iteration, although SMAC does not suffer from this.

The fact that MVRSM outperforms both HO and SMAC is surprising, considering that the scale of the larger problems is similar to that of one of HO's own benchmarks, while the authors of HO consider SMAC a potentially superior optimiser [3, p. 8].

⁸Details available at https://www.sfu.ca/~ssurjano/optimization.html

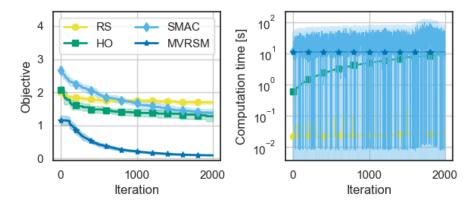


Figure 5: Results on the Rosenbrock238 benchmark (119 integer, 119 continuous), averaged over 7 runs. BO and CoCaBO were not evaluated for this benchmark due to the large computation time. This problem is of a similar scale as feed-forward classification model hyperparameter tuning [3].

6 Conclusion and Future Work

We showed how Mixed-Variable ReLU-based Surrogate Modelling (MVRSM) solves three problems present in methods that can deal with mixed variables in expensive black-box optimisation. First, it solves the problem of slowing down over time due to a growing surrogate model. Second, it solves the problem of sub-optimality and inefficiency that may arise due to the need to satisfy integer constraints. Third, it solves the problem of model inaccuracies due to limited interaction between the mixed variables. MVRSM's surrogate model, based on a linear combination of rectified linear units, avoids all of these problems by having a fixed number of basis functions that contain interaction between all variables, while also having the guarantee that any local optimum is located in points where the integer constraints are satisfied. These properties cause MVRSM to give competitive performance on two real-life benchmarks, which we have shown experimentally. It also makes MVRSM more accurate than the state-ofthe-art on large-scale synthetic problems (e.g. > 50 variables) and more efficient than most competitors. All of this is achieved using the same hyperparameter settings for MVRSM, while for other methods it might be necessary to spend some time on finding the right settings.

For future work we will investigate the exploration part of the surrogate model, for example by applying techniques with more theoretical guarantees such as Thompson sampling, and adapt the method to efficiently deal with categorical and conditional variables and with constraints.

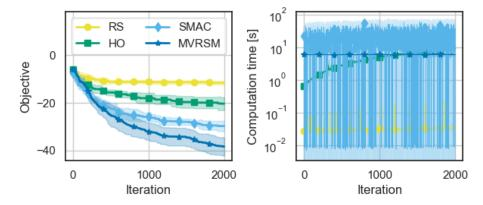


Figure 6: Results on one randomly generated MiVaBO synthetic benchmark [8, Appendix C.1, Gaussian weights variant] with a larger scale (119 integer, 119 continuous), averaged over 7 runs. BO and CoCaBO were not evaluated for this benchmark due to the large computation time. This problem is of a similar scale as feed-forward classification model hyperparameter tuning [3].

Acknowledgements

This work is part of the research programme Real-time data-driven maintenance logistics with project number 628.009.012, which is financed by the Dutch Research Council (NWO). The authors thank Erik Daxberger for providing the code for generating one of MiVaBO's synthetic test functions (called MiVaBO synthetic function in this paper), Frederik Rehbach for providing information on the ESP problem, and anonymous reviewers of an earlier version of this paper for providing constructive feedback.

References

- [1] R. Baptista and M. Poloczek. Bayesian optimization of combinatorial structures. In *ICML*, pages 471–480, 2018.
- [2] T. Bartz-Beielstein and M. Zaefferer. Model-based methods for continuous and discrete global optimization. *Applied Soft Computing*, 55:154–167, 2017.
- [3] J. Bergstra, D. Yamins, and D. Cox. Making a science of model search: hyperparameter optimization in hundreds of dimensions for vision architectures. In *ICML Volume 28*, pages I–115, 2013.
- [4] L. Bliek, M. Verhaegen, and S. Wahls. Online function minimization with convex random ReLU expansions. In *MLSP*, pages 1–6. IEEE, 2017.
- [5] L. Bliek, H. R. Verstraete, M. Verhaegen, and S. Wahls. Online optimization with costly and noisy measurements using random Fourier expansions. *IEEE Transactions on Neural Networks and Learning Systems*, 29(1):167–182, Jan 2018.

- [6] L. Bliek, S. Verwer, and M. de Weerdt. Black-box combinatorial optimization using models with integer-valued minima. arXiv preprint arXiv:1911.08817, 2019.
- [7] T. Chen and C. Guestrin. XGBoost: A scalable tree boosting system. In Proceedings of the 22nd ACM SIGKDD international conference on knowledge discovery and data mining, pages 785–794, 2016.
- [8] E. Daxberger, A. Makarova, M. Turchetta, and A. Krause. Mixed-variable Bayesian optimization. arXiv preprint arXiv:1907.01329, 2019.
- [9] S. Falkner, A. Klein, and F. Hutter. Bohb: Robust and efficient hyperparameter optimization at scale. *arXiv preprint arXiv:1807.01774*, 2018.
- [10] E. C. Garrido-Merchán and D. Hernández-Lobato. Dealing with categorical and integer-valued variables in Bayesian optimization with Gaussian processes. *Neurocomputing*, 380:20–35, 2020.
- [11] F. Hutter, H. H. Hoos, and K. Leyton-Brown. Sequential model-based optimization for general algorithm configuration. In *International conference on learning* and intelligent optimization, pages 507–523. Springer, 2011.
- [12] F. Hutter, L. Kotthoff, and J. Vanschoren. Automated Machine Learning. Springer, 2019.
- [13] A. Iyer, Y. Zhang, A. Prasad, S. Tao, Y. Wang, L. Schadler, L. C. Brinson, and W. Chen. Data-centric mixed-variable Bayesian optimization for materials design. In ASME. American Society of Mechanical Engineers Digital Collection, 2019.
- [14] D. R. Jones, M. Schonlau, and W. J. Welch. Efficient global optimization of expensive black-box functions. *Journal of Global optimization*, 13(4):455–492, 1998.
- [15] S. H. Kim and F. Boukouvala. Surrogate-based optimization for mixed-integer nonlinear problems. *Computers & Chemical Engineering*, page 106847, 2020.
- [16] B. Komer, J. Bergstra, and C. Eliasmith. Hyperopt-sklearn: automatic hyperparameter configuration for scikit-learn. In *ICML workshop on AutoML*, volume 9, page 50. Citeseer, 2014.
- [17] L. Li, K. Jamieson, G. DeSalvo, A. Rostamizadeh, and A. Talwalkar. Hyperband: A novel bandit-based approach to hyperparameter optimization. *The Journal of Machine Learning Research*, 18(1):6765–6816, 2017.
- [18] J. Močkus. On Bayesian methods for seeking the extremum. In *Optimization techniques IFIP technical conference*, pages 400–404. Springer, 1975.
- [19] J. Močkus. *Bayesian approach to global optimization: theory and applications*, volume 37. Springer Science & Business Media, 2012.

- [20] A. Rahimi and B. Recht. Uniform approximation of functions with random bases. In *Communication, Control, and Computing, 2008 46th Annual Allerton Conference on*, pages 555–561. IEEE, 2008.
- [21] F. Rehbach, M. Rebolledo, and T. Bartz-Beielstein. Gecco2020 industrial challenge. https://www.th-koeln.de/informatik-und-ingenieurwissenschaften/geccochallenge-2020_72989.php, 2020. Accessed 30-06-2020.
- [22] F. Rehbach, M. Zaefferer, J. Stork, and T. Bartz-Beielstein. Comparison of parallel surrogate-assisted optimization approaches. In *Proceedings of the Genetic and Evolutionary Computation Conference*, GECCO 18, page 13481355, New York, NY, USA, 2018. Association for Computing Machinery.
- [23] B. Ru, A. S. Alvi, V. Nguyen, M. A. Osborne, and S. J. Roberts. Bayesian optimisation over multiple continuous and categorical inputs. *arXiv preprint* arXiv:1906.08878, 2019.
- [24] A. H. Sayed and T. Kailath. Recursive least-squares adaptive filters. *The Digital Signal Processing Handbook*, 21(1), 1998.
- [25] T. Ueno, T. D. Rhone, Z. Hou, T. Mizoguchi, and K. Tsuda. COMBO: An efficient Bayesian optimization library for materials science. *Materials discovery*, 4:18– 21, 2016.
- [26] S. Wright and J. Nocedal. Numerical optimization. *Springer Science*, 35:67–68, 1999.
- [27] K. Yang, K. van der Blom, T. Bäck, and M. Emmerich. Towards single-and multiobjective Bayesian global optimization for mixed integer problems. In *Proceedings of the 14th International Global Optimization workshop*, volume 2070, page 020044. AIP Publishing LLC, 2019.

A Details for generating mixed basis functions

In this section we show how to choose p_{ω} and p_b from Definition 2 in such a way that the mixed z-functions are never completely outside the domain $X_c \times X_d$. We recommend to choose p_{ω} to be a uniform distribution over $\left[-\frac{1}{d_c+d_d}, \frac{1}{d_c+d_d}\right]^{d_c+d_d}$. This way, the term $\mathbf{v}_k^T \mathbf{x}_c + \mathbf{w}_k^T \mathbf{x}_d$ will not take on large values, which might cause numerical problems.

After sampling $\omega_k = \begin{bmatrix} \mathbf{v}_k \\ \mathbf{w}_k \end{bmatrix}$ from p_{ω} , we look for two cornerpoints $\mathbf{q}_1, \mathbf{q}_2$ of the space $X_c \times X_d$. For every dimension *i*, the *i*-th element of corner points $\mathbf{q}_1, \mathbf{q}_2$ is determined by

$$q_{1_i} = \begin{cases} l_i, & \omega_{k_i} \ge 0, \\ u_i, & \omega_{k_i} < 0, \end{cases}$$
(5)

$$q_{2i} = \begin{cases} u_i, & \omega_{ki} \ge 0, \\ l_i, & \omega_{ki} < 0. \end{cases}$$
(6)

Here, l_i and u_i are the lower and upper bounds of the *i*-th variable respectively, so this gives

$$\omega_k^T \mathbf{q}_1 \le \mathbf{v}_k^T \mathbf{x}_c + \mathbf{w}_k^T \mathbf{x}_d \le \omega_k^T \mathbf{q}_2 \ \forall \ \mathbf{x}_c \in X_c, \mathbf{x}_d \in X_d.$$
(7)

Now we calculate the distance from the hyperplane generated by ω_k to these corner points, which can be done with the inner product:

$$\beta_1 = \omega_k^T \mathbf{q}_1, \ \beta_2 = \omega_k^T \mathbf{q}_2. \tag{8}$$

By the way β_1 and β_2 are constructed and because $l_i < u_i$, we now have $\beta_1 < \beta_2$. We choose p_b equal to the uniform distribution over $[-\beta_2, -\beta_1]$.

Next we prove that this choice of p_b prevents the hyperplane $z_k(\mathbf{x}_c, \mathbf{x}_d) = 0$ from being completely outside the set $X_c \times X_d$.

Theorem 2. Let $\omega_k = \begin{bmatrix} \mathbf{v}_k \\ \mathbf{w}_k \end{bmatrix}$ be sampled from any continuous probability distribution p_{ω} and let b_k be sampled from the uniform distribution over $[-\beta_2, -\beta_1]$, with β_1 , β_2 as in (8). Let $z_k(\mathbf{x}_c, \mathbf{x}_d) = \mathbf{v}_k^T \mathbf{x}_c + \mathbf{w}_k^T \mathbf{x}_d + b_k$. Then, there exists a $(\mathbf{x}_c, \mathbf{x}_d) \in X_c \times X_d$ such that $z_k(\mathbf{x}_c, \mathbf{x}_d) = 0$.

Proof. Suppose that $(\mathbf{x}_c, \mathbf{x}_d) \notin X_c \times X_d$ for all $(\mathbf{x}_c, \mathbf{x}_d)$ for which $z_k(\mathbf{x}_c, \mathbf{x}_d) = 0$. Then from (7), at least one of the following inequalities holds:

$$\mathbf{v}_k^T \mathbf{x}_c + \mathbf{w}_k^T \mathbf{x}_d > \omega_k^T \mathbf{q}_2, \tag{9}$$

$$\mathbf{v}_k^T \mathbf{x}_c + \mathbf{w}_k^T \mathbf{x}_d < \omega_k^T \mathbf{q}_1.$$
(10)

Because $z_k(\mathbf{x}_c, \mathbf{x}_d) = 0$, we have $b_k = -\mathbf{v}_k^T \mathbf{x}_c - \mathbf{w}_k^T \mathbf{x}_d$. Because b_k is sampled from p_b , from (8) we also have $-\omega_k^T \mathbf{q}_2 \leq b_k \leq -\omega_k^T \mathbf{q}_1$. This gives $\omega_k^T \mathbf{q}_1 \leq \mathbf{v}_k^T \mathbf{x}_c + \mathbf{w}_k^T \mathbf{x}_d \leq \omega_k^T \mathbf{q}_2$, which is in conflict with (9)-(10). By contradiction, there has to exist a $(\mathbf{x}_c, \mathbf{x}_d) \in X_c \times X_d$ with $z_k(\mathbf{x}_c, \mathbf{x}_d) = 0$.

B Details on the exploration step for integer variables

This section gives more details on the last step of the MVRSM algorithm, the exploration step. For the integer variables \mathbf{x}_d^* , the exploration step consists of determining a random perturbation $\delta_d \in \mathbb{Z}^{d_d}$ that is added to the solution. Our approach is similar to the one in [6, Sec. 3.4], except that we allow perturbations that are larger than 1. We determine δ_d according to Algorithm 2.

For the continuous variables, we use the procedure from [5], adding a random variable $\delta_c \in \mathbb{R}^{d_c}$ to \mathbf{x}_c^* . For each continuous variable $\mathbf{x}_c[i]$, δ_c is zero-mean normally distributed with a standard deviation of $0.1|X_c[i]|/\sqrt{d_c + d_d}$. The exploration step for both integer and continuous variables is done in such a way that the solution stays within the bounds X_c, X_d .

Algorithm 2 Determining δ_d

Input Domain X_d , current solution \mathbf{x}_d^* Output $\delta_d \in \mathbb{Z}^{d_d}$ for $i = 1, \dots, d_d$ do $r_1 \sim \text{Uniform}[0, 1]$ $r_2 \sim \text{Uniform}[0, 1] \triangleright$ Whether to increase or decrease x_i , the *i*-th element of \mathbf{x}_d^* $p = 1/(d_c + d_d)$ while $r_1 < p$ do if $x_i = l_i$ then $x_i \leftarrow x_i + 1$ else if $x_i = u_i$ then $x_i \leftarrow x_i - 1$ else if $r_2 < 0.5$ then $x_i \leftarrow x_i + 1$ $else x_i \leftarrow x_i - 1$ $r_1 \leftarrow 2r_1$

C Additional experiments on synthetic benchmark functions

In this section we show the results on some additional synthetic benchmarks with lower dimensions.

Func3C

This benchmark was taken from [23, Sec. 5.1]. It has 3 categorical and 2 continuous variables.

Figure 7 shows the results of 200 iterations averaged over 100 runs. We have managed to reproduce the results from [23, Fig. 6(b)] for both HO (also called TPE) and CoCaBO. Our result of SMAC is better here due to not using the default setting. As this benchmark has categorical variables and was one of CoCaBO's benchmarks, we expect CoCaBO to perform best, which it does, though it uses more computation time than the other methods.

Rosenbrock10

The Rosenbrock function⁹ is a standard benchmark in continuous optimisation that can be scaled to any dimension. For any dimension, the function has its global minimum in the point (1, 1, 1, ..., 1), where it achieves the value 0. This benchmark has a dimension of 10, but 3 of the variables were adapted to integers in $X_d = \{-2, -1, 0, 1, 2\}^3$. The 7 remaining continuous variables were limited to $X_c = [-2, 2]^7$. The function was scaled with a factor 1/300, and uniform noise in $[0, 10^{-6}]$ was added to every function evaluation. This problem is of the same scale as the problem of gradient boosting hyperparameter tuning [8, Sec. 4(a)].

⁹Details available at https://www.sfu.ca/~ssurjano/optimization.html

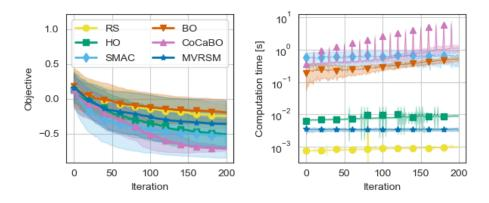


Figure 7: Results on the func3C [23, Sec. 5.1] benchmark (3 categorical, 2 continuous), averaged over 100 runs. The compared methods are random search (RS), HyperOpt (HO), SMAC, Bayesian optimisation (BO), CoCaBO and MVRSM.

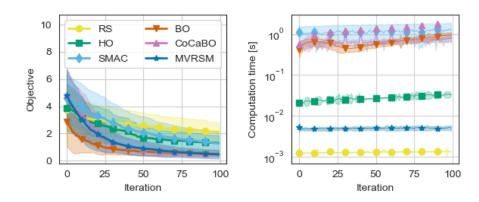


Figure 8: Results on the Rosenbrock10 benchmark (3 integer, 7 continuous), averaged over 100 runs. This problem is of a similar scale as gradient boosting hyperparameter tuning [8, Sec. 4(a)].

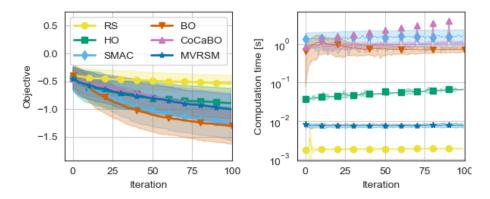


Figure 9: Results on 8 randomly generated MiVaBO synthetic benchmarks [8, Appendix C.1, Gaussian weights variant] (8 integer, 8 continuous), averaged over 16 runs and over the 8 different benchmarks.

Figure 8 shows the results of 100 iterations averaged over 100 runs. Surprisingly, BO has the best performance, though it is much slower than MVRSM. This method is typically used on continuous problems and widely assumed to be inadequate for discrete or mixed problems. Here, we have experimentally shown that this is a false assumption. MVRSM and CoCaBO get similar results as BO on this problem, with MVRSM being the most efficient.

MiVaBO synthetic function

We also compare with one of the randomly generated synthetic test functions from [8, Appendix C.1, Gaussian weights variant]. This problem has 16 variables of which 8 integer and 8 continuous. No bounds were reported so we set them to $X_d = \{0, 1, 2, 3\}^8$ for the integer variables and $X_c = [0, 3]^8$ for the continuous variables. We generated 8 of these random functions and ran all algorithms 16 times on each of them for 100 iterations.

Figure 9 shows the average over all 128 runs. Again, the standard BO algorithm performs best, which is a result that was not concluded in [8].