Unconventional magnetism and electronic state in frustrated layered system PdCrO₂

Evgenia V. Komleva, Valentin Yu. Irkhin, Valentin Yu. Irkhin, Solovyev, Mikhail I. Katsnelson, And Sergey V. Streltsov, Streltsov,

¹M.N. Mikheev Institute of Metal Physics UB RAS, 620137, S. Kovalevskaya str. 18, Ekaterinburg, Russia ²Ural Federal University, Mira str. 19, 620002 Ekaterinburg, Russia ³National Institute for Materials Science, MANA, 1-1 Namiki, Tsukuba, Ibaraki 305-0044, Japan ⁴Radboud University, Institute for Molecules and Materials, NL-6525 AJ Nijmegen, The Netherlands (Dated: December 26, 2021)

First-principles calculations and a model consideration of magnetically frustrated layered material $PdCrO_2$ are performed. The results on the exchange parameters are in agreement with the experimental data on the Curie-Weiss temperature (θ) . We show that experimentally observed strong suppression of the Néel temperature (T_N) in comparison with the Curie-Weiss temperature is due to three main factors. First, as expected, this is connected with the layered structure and relatively small exchange interaction along the c axis. Second, deformation of the ideal in-plane 120° magnetic structure is crucial to provide finite T_N value. However, these two factors are still insufficient to explain low T_N and the large frustration factor $|\theta|/T_N$. Thus, we suggest a scenario of an exotic non-Fermi-liquid state in $PdCrO_2$ above T_N within the frameworks of the Anderson lattice model, which seems to explain qualitatively all its main peculiarities.

PACS numbers:

I. INTRODUCTION

The metallic layered system PdCrO₂ possesses quite unconventional magnetic and electronic properties and demonstrates a number of puzzling (even mysterious) features. First of all, this is a rather low Néel temperature $T_N \approx 37$ K, while the Curie-Weiss temperature θ characterizing average exchange field is ~ 500 K, so that frustration factor $|\theta|/T_N$ exceeds 13 [1, 2]. There is also a number of anomalies in thermodynamic, spectroscopic and transport characteristics. In particular, magnetic diffuse scattering of neutrons is clearly seen above T_N [1], which implies that the short-range spin correlations start to develop at temperatures much higher than T_N . Moreover, the magnetic Bragg peaks are broad even at temperatures much below T_N [2]. This fact implies that coherence length of the ordered moments remains finite. Below T_N the conventional 120° spin structure has been observed first [2], but later more detailed investigations found some deformations of this order [3, 4].

The magnetic specific heat in PdCrO₂ shows a critical behavior that extends in an unusually wide temperature range above T_N . Interestingly, the critical exponents do not match with the exponents of the standard models, and they are also strongly asymmetric above and below T_N . As for the transport properties, a sub-linear temperature dependence of the electrical resistivity (with the exponent about 0.4) above T_N is observed [2]. Such a behavior is quite different from what we typically have in conventional magnetic metals. The magnetic entropy at T_N is 3.9 J/mol-K [2]. This value is rather small being only one third of the expected entropy for a system with S = 3/2 localized spins (Cr is 3+ with electronic configuration $3d^3$), $R \ln(2S+1) = 11.5$ J/mol-K (with R being the universal gaseous constant). This again stresses pres-

ence of strong short-range spin correlations at temperatures much above T_N . The same conclusion was made based on an analysis of magnetotransport, namely, thermoelectric power in magnetic field [5] and anisotropic magnetoresistance [6].

To describe qualitatively these anomalous properties, the model of completely localized Cr spins (which corresponds to the s-d exchange model [7, 8] when treating the electronic characteristics) was used in Refs. [5, 6]. However, the situation can be more complicated. First, in a very recent spectroscopic study [9] strong enough hybridization between Cr d-sites and metallic electrons of Pd has been observed. Also, first-principle dynamical mean field (DMFT) calculations [10] show that, despite Cr d-electron subsystem is strongly correlated and lies on the insulating side of Mott transition they are pretty far from the atomic limit assumed in Refs. [5, 6]. Last not least, it follows from theory of quasi-two-dimensional magnets [11] that so high ratio $|\theta|/T_N$ corresponds to enormously strong anisotropy of exchange interactions which may be difficult to expect in the systems with three-dimensional metallic Fermi surface clearly seen at low temperatures [6] and therefore with (supposedly) RKKY type of exchange interactions [7, 8]. From a general point of view, it is much easier to expect a very large anisotropy due to a strong suppression of interlayer hopping and interactions in exotic (non-Fermi-liquid) phases of strongly correlated systems [12–14], especially, in combination with magnetic frustrations [15].

In the present work, we discuss the applicability of the Heisenberg and Kondo-lattice model to describe magnetism of PdCrO₂. In particular, we calculate from the first principles in-plane and out-of-plane exchange interactions and show that their anisotropy is far from being large enough to explain the observed ratio of $|\theta|/T_N$

within the Heisenberg model. Tiny single ion anisotropy also useless in solving this puzzle.

The paper is organized as following. In Sec. II we present details of the computation methods. In Sec. III the results of density functional theory (DFT) calculations of electronic structure and exchange parameters are presented. These parameters are used to calculate various magnetic characteristics within the Heisenberg model and to demonstrate that they cannot explain the observed value of the Néel temperature $T_N \approx 37$ K. In Sec. IV we discuss qualitatively electronic properties and the applicability of more itinerant Anderson-lattice model to the system under consideration.

II. COMPUTATIONAL DETAILS

Crystal structure of PdCrO₂ is described by the $R\bar{3}m$ (166) space group. The lattice parameters were taken from Ref. [16] (a=2.930 Å and c=18.097Å), while atomic positions from Ref. [17]. In order to estimate exchange interaction parameters we used the total energy calculations, which were performed for the unit cell consisted of twelve formula units.

We used density functional theory (DFT) within the generalized gradient approximation (GGA) [18] taking into account strong Coulomb correlations via the GGA+U method [19]. On-site Hubbard U repulsion parameter was taken to be 3-4 eV and Hund's exchange $J_H=0.7$ eV. Similar values were successfully used for description of electronic and magnetic properties of various chromium oxides [20, 21] including previous DFT+DMFT calculations of PdCrO₂ [10].

Electronic structure GGA+U calculations were performed in the Vienna ab initio simulation package (VASP) [22] with exchange-correlation potential chosen as proposed in Ref. [23]. The plane-wave energy cutoff was chosen to be 500 eV. The k-space integration was performed by the tetrahedron method and the density of the k-mesh we used was $4\times4\times4$. The convergence criterion for the total energy was chosen to be 10^{-5} eV.

In order to find exchange parameters J_{ij} of the classical Heisenberg model, which was written in the following form:

$$H = \sum_{i>j} J_{ij} \mathbf{S_i} \mathbf{S_j},\tag{1}$$

where i and j numerate lattice sites, we used the total energy method as realized in the JaSS code [24].

We took advantage of the Luttinger-Tisza method [25] to find the wave vector **Q** corresponding to the magnetic ground state and then used it along with the isotropic exchange parameters to estimate the Néel temperature. There are different options how this can be done for quasi-two-dimensional and frustrated systems with a low ordering temperature and strong short-range order above it. It is convenient to use various versions of the spinwave theory (SWT) which include self-consistent SWT,

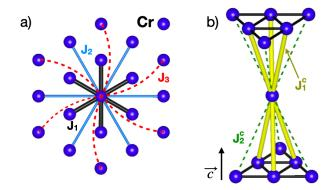


FIG. 1: (a) In-plane exchanges paths J_1 , J_2 , J_3 and (b) out-of-plane J_1^c , J_2^c considered in the article.

linear SWT, and Tyablikov theory [11, 26, 27]. The spinwave Tyablikov approximation corresponds to the large-S case of SWT (see Eqs. 2.34, 2.38, 2.43 in Ref. [27]). Explicit formulas for T_N in the case of the spiral spin configurations [28, 29] can be written for arbitrary spin value as

$$T_N = \frac{1}{2}S^2 \left(\frac{1}{N} \sum_{\mathbf{q}} \frac{A_{\mathbf{q}}}{E_{\mathbf{q}}^2}\right)^{-1},$$
 (2)

where N is the number of q-points and the spin-wave dispersion $E(\mathbf{q})$ is expressed via coefficients $A_{\mathbf{q}}$ and $B_{\mathbf{q}}$ in the standard way

$$E_{\mathbf{q}} = \sqrt{A_{\mathbf{q}}^2 - B_{\mathbf{q}}^2},\tag{3}$$

$$A_{\mathbf{q}} = J_{\mathbf{q}} + \frac{1}{2} (J_{\mathbf{q}+\mathbf{Q}} + J_{\mathbf{q}-\mathbf{Q}}) - 2J_{\mathbf{Q}},$$
 (4)

$$B_{\mathbf{q}} = J_{\mathbf{q}} - \frac{1}{2} \left(J_{\mathbf{q}+\mathbf{Q}} + J_{\mathbf{q}-\mathbf{Q}} \right), \tag{5}$$

where $J_{\mathbf{q}}$ are corresponding Fourier transforms of exchange parameters J_{ij} .

It should be noted that these approximations are not valid if T_N is not small as compared to its mean-field value, so that spin-wave theory does not work in this case. In such a situation, we can use the high-temperature Tyablikov approximation [30] which takes into account non-Bose commutation relations of spin operators and provides an interpolation to the mean-field approximation:

$$T_N = \frac{1}{2} \frac{S(S+1)}{3} \left(\frac{1}{N} \sum_{\mathbf{q}} \frac{A_{\mathbf{q}}}{E_{\mathbf{q}}^2} \right)^{-1}.$$
 (6)

This result differs from Eq. (2), if S>1/2. Also, an account of renormalization factors of self-consistent SWT and field-theoretical corrections can modify the results of linear spin-wave theory by a factor about 1.5 [11, 26, 27]. However, such uncertainties will be not too important for our conclusions.

J_{ij}	U = 3 eV	U = 3.2 eV	U = 3.5 eV	U = 4.eV
J_1	5.55	5.15	4.61	3.81
J_2	0.20	0.17	0.13	0.09
J_3	0.27	0.24	0.21	0.16
J_1^c	-0.11	-0.14	-0.19	-0.23
J_2^c	0.27	0.24	0.20	0.14
θ_{CW}	-539	-493	-431	-346

TABLE I: Calculated in the GGA+U approximation parameters of the isotropic exchange interactions (in meV) for various values of Hubbard U ($J_H=0.7~{\rm eV}$). J_1 - J_3 are in-plane exchange paths, while J_1^c and J_2^c correspond to the exchange interaction between the first and the second out-of-plane neighbors. In last row Curie-Weiss temperatures (in K) recalculated from these exchange parameters are presented.

The summation in (2) was performed using the $500\times500\times500$ mesh over the unit cell of the reciprocal space given by the following vectors: $\mathbf{b}_1=(\frac{2\pi}{a},-\frac{2\pi}{\sqrt{3}a},-\frac{2\pi}{3c}),\ \mathbf{b}_2=(0,\frac{4\pi}{\sqrt{3}a},-\frac{2\pi}{3c}),\ \text{and}\ \mathbf{b}_3=(0,0,\frac{2\pi}{c}).$

III. DFT RESULTS: EXCHANGE PARAMETERS AND NÉEL TEMPERATURE

Previous DFT calculation of exchange parameters reported in Ref. [31] unfortunately did not take into account strong Coulomb correlations, which were recently shown to be important for PdCrO₂ [9, 10]. Also, only two in-plane isotropic exchange parameters were calculated there, namely, between the nearest and next-nearest neighbors. Interestingly, ab initio calculations for other Cr-based delafossites, MCrS₂ systems with M=Li, Na, K, Ag, and Au, demonstrated that exchange interactions between third nearest neighbors are not small [32]. Moreover, it was shown to control the magnetic structure of these materials. It motivated us to consider all these exchange paths (and moreover two out-of-plane ones, see Fig. 1) in our calculations and check whether the same situation realizes in PdCrO₂.

Table I summarizes our results obtained within the GGA+U calculations for various U, while Fig. 2 illustrates them. First of all, one might see that while the exchange constants depend on Hubbard U, the results do not change qualitatively if U is varied within reasonable limits.

It is revealing that similarly to the results of Ref. [32] in our case interaction between the third in-plane neighbors (J_3) also appears to be of the same order as for the second (J_2) ones. This, J_3 , coupling was argued to occur by means of super-super exchange mechanism via p orbitals of two adjacent ligands [32, 33]. While in MCrS₂ it is even larger than the exchange interaction between nearest neighbors (by absolute value), in our case much less spatially extended O 2p orbitals (comparing to S 3p) make this coupling less efficient. Also additional mechanism - RKKY interaction - in metallic PdCrO₂ can mod-

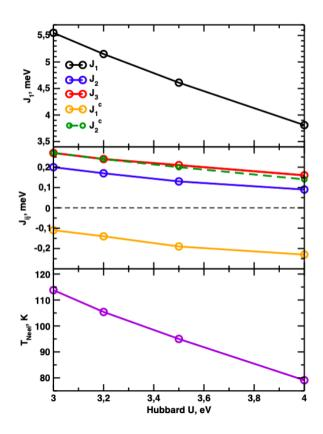


FIG. 2: Dependence of the calculated isotropic exchange parameters and Néel temperature on Hubbard U. J_1 , J_2 , and J_3 are first, second, and third nearest neighbor exchange couplings (in the ab plane), while J_1^c and J_2^c stand for exchanges between triangular planes.

ify exchange coupling in our case. The U-dependence of the interaction between the third in-plane neighbors appears to be of the same order as for the second ones.

Strong antiferromagnetic exchange coupling between the first nearest neighbors suggests the 120° spin ordering, while both antiferromagnetic J_2 and J_3 frustrate it. We used the Luttinger-Tisza method [25] to determine the magnetic ground state for calculated exchange parameters and found that it does correspond to the 120° structure ($\mathbf{Q}=(\frac{2\pi}{3a},\frac{2\pi\sqrt{3}}{3a},...)$) if we consider purely 2D triangular lattice. An account of both interlayer J_1^c and J_2^c exchange interactions leads to a slightly different inplane magnetic structure so that an almost 120° structure is realized. The new $\mathbf{Q} = (\frac{2\pi}{3a} + \delta_x, \frac{2\pi\sqrt{3}}{3a} + \delta_y, \frac{\pi}{3c}),$ where $\delta_x = 0.078/a$ and $\delta_y = 0.352/a$, corresponds to one $\approx 110^{\circ}$ and two $\approx 125^{\circ}$ in-plane angles between the magnetic moments in a one triangle. It is interesting that interlayer exchange interaction is of the order of J_3 , with one of the out-of-plane exchange parameters being ferromagnetic. It is also important that for the ideal 120° magnetic structure the exchange interaction between triangle planes should be zero.

In the mean-field theory, one may recalculate the

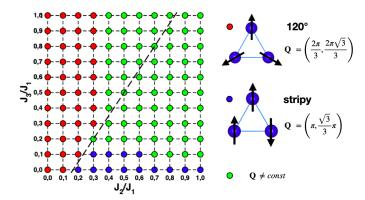


FIG. 3: Calculated phase diagram (**Q**-vector) of a 2D triangular lattice model with three in-plane exchange parameter. Our values of J_2/J_1 and J_3/J_1 are close to 0.03 and 0.05 respectively. In green region **Q**-vector depends on exchange constants and changes with J_2/J_1 and J_3/J_1 ratios. Without going to details we would only like to mention that in fact there are two different phases in the green region. The dashed black line corresponds to the spin-wave instability, vanishing \tilde{a} parameter in Eq. (13).

Curie-Weiss temperature

$$\theta_{CW} = -\frac{S(S+1)}{3} J_{\mathbf{q}=\mathbf{0}}.$$
 (7)

Resulting values for different choices of Hubbard U are summarized in Tab. I. We see that the best agreement with experimentally observes $\theta_{CW}^{exp} \approx -500$ K [1] takes place for U=3.2 eV. We note also that θ_{CW} in PdCrO₂ is much larger than what was measured in sulfides (110 K maximum [34]).

The corresponding mean-field value of the Néel temperature is somewhat lower owing to frustrations and is mainly determined by intralayer exchange parameters,

$$T_N^{MF} = \frac{S(S+1)}{3} J_{\mathbf{q}=\mathbf{Q}} \tag{8}$$

and is about 250 K.

In fact, in the purely two-dimensional situation one should have $T_N=0$ according to the Mermin-Wagner theorem. The finite interlayer exchanges determine suppression of T_N in our layered structure [11]. Since the experimental Néel temperature is very low, $T_N=37$ K, we can use the linear spin-wave theory result (2) to estimate its value. To clarify the physical picture, we consider the spin-wave spectrum near its zeros at $\mathbf{q}=0$ and $\mathbf{q}=\mathbf{Q}$, which lead to singularities at calculating T_N according to (2). This can be done by expansions

$$E_{\mathbf{q}}^2 = 4(4.5J_1 + 0.05J_2 + 4.5J_3)F(\mathbf{q}),$$
 (9)

$$E_{\mathbf{Q}-\mathbf{q}}^2 = (9J_1 - 0.2J_2 + 9J_3)F(\mathbf{q}),$$
 (10)

where

$$F(\mathbf{q}) = (1.4J_1 - 9J_2 + 6J_3)q_x^2 + (1.6J_1 - 9J_2 + 6J_3)q_y^2 + (-0.26J_1^c + 0.56J_2^c)q_z^2 + (0.36J_1 - 0.1J_2 - 2.6J_3 + 0.9J_1^c + 3.1J_2^c)q_xq_y + (J_1^c - 1.74J_2^c)(3.1q_xq_z + 1.8q_yq_z).$$
(11)

After diagonalization this can be written down in the new axes representation as

$$F(\mathbf{q}) = a_x q_x^2 + a_y q_y^2 + a_z q_z^2, \tag{12}$$

where

$$a_x = 1.7J_1 - 9J_2 + 6J_3,$$

$$a_y = 1.3J_1 - 9J_2 + 6J_3,$$

$$a_z = -0.26J_1^c + 0.56J_2^c - 1.95(J_1^c - 1.74J_2^c)^2/J_1$$

$$\approx 0.01J_1.$$
(13)

The last (approximate) value for a_z is rewritten according to the previously obtained J_i/J_1 values.

Formally, at $a_z \to 0$ the integral (sum) in (2) is logarithmically divergent in the z direction at the singularity points, and a finite value of a_z provides a natural cutoff for the divergence, which defines suppression of the Néel temperature due to quasi-2D magnetic structure.

In the purely two-dimensional situation one returns to the ideal 120° structure with

$$F(\mathbf{q}) = \tilde{a}(q_x^2 + q_y^2), \quad \tilde{a} = 1.5J_1 - 9J_2 + 6J_3.$$
 (14)

Then the J-dependence of the prefactor \tilde{a} demonstrates the role of frustrations of exchange interactions. For $\tilde{a} \to 0$ (straight line in Fig. 3) we have softening of spin-wave spectrum, so that the zero-point spin-wave correction to the sublattice magnetization of the triangular lattice diverges and the magnetic structure becomes unstable (cf. Ref. [35]).

The numerical integration in (2) gives Néel temperatures equal to 114 K ($U=3~{\rm eV}$), 105 K ($U=3.2~{\rm eV}$), 95 K ($U=3.5~{\rm eV}$), and 79 K ($U=4~{\rm eV}$), as illustrated in Fig. 2. We see that, first of all, the calculated values of T_N are not too low and therefore the spin-wave theory should be applicable. Second, as it has been explained above, the exchange parameters corresponding to $U=3.2~{\rm eV}$ fit the experimental Curie-Weiss temperature the best and therefore realistic estimation of Néel temperature, which can be obtained by the spin-wave theory is $T_N=105~{\rm K}$. This still overestimates T_N in nearly 3 times. Thus our calculations demonstrate insufficiency of the localized-spin model to describe PdCrO₂.

It's worth mentioning that the Tyablikov approximation (6) for S = 3/2 (which is appropriate for higher T_N and seems to be inapplicable in the present situation) yields the values which are lower by the factor of 5/9 and underestimate T_N in the Heisenberg model. Other versions of modified spin-wave theory [27] can provide

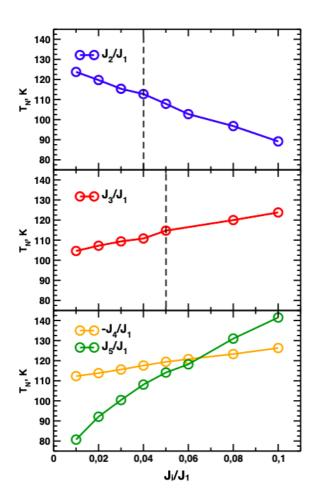


FIG. 4: Dependence of the transition temperature on the J_2/J_1 , J_3/J_1 , $|J_1^c/J_1|$, and J_2^c/J_1 ratios. For each presented set all the rest exchange parameters were fixed at the DFT calculated ratios obtained with the Hubbard U=3 eV (see Table I).

the values which are slightly smaller as compared to (2). However, this does not change the above conclusion.

One can see from Fig. 4 that T_N depends appreciably on small exchange parameters J_2 and J_3 , so that the role of frustrations in formation of magnetic state is considerable, but not decisive. This figure also illustrates the lowering of the transition temperature T_N with the decrease of the total out-of-plane exchange parameters J_1^c and J_2^c thus confirming that our calculations are in agreement with the Mermin-Wagner theorem.

Finally, another factor, that is, magnetic anisotropy should be taken into account in discussions of the long-range magnetic order. The Dzyaloshinskii-Morya interaction is forbidden by symmetry and thus we computed only single-ion anisotropy, again, via total energy method, but now taking into account the spin-orbit coupling (SOC).

The simplest ferromagnetic structure was used for this purpose. For U=3.0 eV we obtained that the configuration with all spins lying in the ab plane is slightly lower

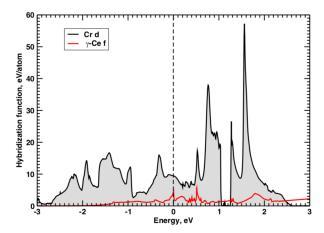


FIG. 5: Hybridization function for the d states of Cr atom obtained according to Ref. [38]. For comparison the hybridization function for the f states in γ -Ce is also presented [39]. The Fermi level corresponds to zero energy.

in energy than others, while the single-ion anisotropy constant D (introduced via $D(S_z)^2$ term in the spin-Hamiltonian) is tiny ~ 0.04 meV and is in fact beyond the accuracy of our calculations. D is significantly smaller than any of the calculated out-of plane exchange interactions, J_1^c or J_2^c . Thus the single-ion anisotropy can not practically influence the Néel temperature.

IV. DISCUSSION OF ELECTRONIC PROPERTIES: KONDO LATTICE MODEL

Anomalous transport properties of PdCrO₂ were discussed in Refs. [5, 6] within the picture of completely localized chromium spins described by quasi-two-dimensional Heisenberg model. However, microscopic calculations of the exchange parameters presented above clearly show that this model does not provide, at least, quantitatively correct description of the system since the ratio of in-plane to out-of-plane exchange parameters is clearly not large enough to explain the very broad range of short-range order without long-range order, that is, the experimentally observable value of $|\theta|/T_N$. We have to think therefore on alternative and probably more complicated picture.

Recent first-principle density functional plus dynamical mean-field theory (DFT+DMFT) calculation of electronic structure [10] clearly showed that 3d electron subsystem of Cr is strongly correlated and lies in the Mottinsulator region of the phase diagram. Nevertheless, the situation is far from atomic limit, it is definitely not like in rare-earth elements [36].

Note that despite the importance of correlation effects for the electronic structure within the DFT+DMFT approach it does not mean that these effects are equally important for the value of exchange parameters. It is known (although not understood completely) that the

DMFT corrections (i.e. frequency dependence of the selfenergy) to the exchange parameters are typically much weaker than those for the spectral density, and one can safely use DFT or DFT+U values [37].

According to Ref. [9], weak binding energy dependence and Cr character of the reconstructed weight indicate that the spectroscopic properties of PdCrO₂ are essentially determined by a Kondo coupling of nearly free electrons in metallic layers, with localized electrons in a Mott insulating state in adjacent layers.

Thus, the system can be described by the s-d exchange (or Anderson lattice) model. However, the situation is far from the Kondo-lattice strong-coupling heavy Fermi liquid regime (heavy-fermion situation) which occurs at rather small s-d exchange coupling parameter |I|, so that we have an exponentially small energy scale, the Kondo temperature of order of $\exp(-1/2|I|N(E_F))$ $(N(E_F))$ is the bare density of states at the Fermi level). With the values of hybridization function as large as shown in Fig. 5 we are definitely far from the Kondo (or heavy-fermion) limit. Therefore the electronic specific heat is not considerably enhanced. The situation is more close to a spin liquid regime. Indeed, in the case of moderate frustration even relatively small |I| results in tendency to its stabilization (the Kondo-stabilized spin liquid) [40, 41]. At the same time, the Néel temperature can remain finite, although small. Below T_N , we have an ordered localized-moment regime, in agreement with the experimental data on PdCrO₂. However, with increasing T we come to an exotic regime with disordered moments.

The scaling consideration of magnetic ordering formation in the Kondo lattices with usual spin-wave dynamics [42, 43] gives as a rule a sharp crossover with a non-Fermi-liquid (NFL) behavior in a narrow region. A scaling theory of the Kondo lattices with frustrated exchange interactions in spirit of the self-consistent spinwave theory (SSWT), where spin-wave frequency does not vanish in the paramagnetic region [27, 35], was presented in Ref. [43]. This yields, depending on the model parameters, one or two quantum phase transitions into non-magnetic spin-liquid and Kondo Fermiliquid ground states with increasing the bare coupling constant. Whereas the renormalization of the magnetic moment in the ordered phase can reach orders of magnitude, spin fluctuation frequency and coupling constant are moderately renormalized in the spin-liquid phase.

In our case we have a different situation – ground state moment is weakly renormalized, so that the magnetic transition is rather sharp. At the same time, strong short-range order and NFL features are observed in transport properties, so that SSWT picture is insufficient and we have to go beyond spin-wave picture, e.g., including spinon excitations (see discussion in Ref. [43]).

Moreover, it seems that the simple one-parameter scaling consideration is inappropriate, and $PdCrO_2$ situation corresponds to an exotic strong-coupling regime, so that a more detailed treatment of this region is required. A description can be given in terms of the fractionalized Fermi

liquid (FL*) concept [44, 45], the non-Fermi-liquid FL* state with deconfined neutral S=1/2 excitations being essentially a metallic spin-liquid state. Here we have an instability of the heavy Fermi-liquid (FL) Kondo-lattice state towards a magnetic metal where the local moments (d(f)-states) are not part of the Fermi sea.

In Ref. [44], the FL* state was considered as a ground state. However, in the next paper [45] it was concluded that with lowering temperature this state ultimately goes to an antiferromagnetic state. The FL* theory includes two distinct diverging time scales, the shorter one describing fluctuations owing to the reconstruction of the Fermi surface, and a longer one due to fluctuations of the magnetic order parameter. The intermediate time scale physics on the "magnetic" side is suggested to be that of a novel FL* state. Thus, on the magnetic side of the quantum phase transition into the FL state, there should be an intermediate temperature regime $T_N < T < T_{\rm coh}^*$ where we have the FL* picture with the small Fermi surface which does not include d(f)-states (see Fig. 5 of Ref. [45]). The presence of two diverging length scales will influence the scaling properties of a number of physical quantities near the quantum critical point.

This picture naturally explains incoherent character of electron motion perpendicular to Cr layers observed by angular-dependence magnetoresistance in Ref. [6]. One can simply adopt an old theory of Anderson [12] suggested for high-temperature superconducting cuprates. There is a consensus now that his initial suggestion contradicts experimental data for the cuprates. Nevertheless, theoretically it is correct that the tunneling between layers is strongly suppressed and becomes incoherent, if the electronic states within the layers are not Fermi liquids and demonstrate some kind of charge-spin separation. It well may be that this idea initially suggested for the cuprates is applicable rather to PdCrO₂. It would be extremely interesting to check it experimentally in more detail.

In particular, the study of optical conductivity in the direction normal to Cr layer, $\sigma_{cc}(\omega)$, can be very informative. If our picture is correct and we have more or less normal Fermi liquid below T_N and incoherent state above T_N one can expect some decrease of the optical spectral weight,

$$S = \int_0^{\omega_0} \sigma_{cc}(\omega) d\omega,$$

when the temperature crosses the Néel point (here ω_0 is some properly chosen cutoff parameter). Importantly, S is proportional to the kinetic energy of electron motion in the c direction and therefore provides a direct information on the renormalization of interlayer electron hopping. Second, in the model of incoherent interlayer electron tunneling one cold expect a peculiar frequency dependence $\sigma_{cc}(\omega) \propto \omega^{\alpha}$ with some noninteger α [12].

Since the effective exchange interaction between Cr ions is indirect, most likely of the RKKY type, the suppression of the interlayer electron hopping should lead

also to strong temperature dependence of effective interlayer exchange parameters. The latter can be extracted from measurements of spin wave spectra at different temperatures by inelastic neutron scattering. Note that for quasi-to-simendional magnets the spin waves are well defined in almost whole Brillouin zone up to the temperatures of the order of $|\theta|$ rather than T_N [11]. This kind of experiments look also very promising to solve the mystery of PdCrO₂.

Another interesting consequence of our calculations is the closeness of the system to the border of stability of 120° Néel ground state (see Fig. 3). In Ref. [5] a giant magnetothermoelectric power was observed and explained in terms of magnon drag suppressed by mag-Strong magnon drag corresponds to the netic field. regime where the rate of electron-magnon scattering is much higher than that of magnon-magnon one. For the triangular-lattice Heisenberg model three-magnon scattering processes are forbidden; magnetic field allows such processes and increases thereby essentially the magnonmagnon scattering rate [46]. Since the amplitude of the three-magnon scattering is proportional to the ratio of magnetic field to some combination of exchange energies related to the stability of the Néel state, relative closeness to the transition into stripy phase should enhance further the probability of these processes and the effect of magnetic field on thermoelectric power.

V. CONCLUSIONS

Basing on the first-principles calculations of exchange interactions, we have demonstrated that PdCrO₂ can-

not be described by the frustrated Heisenberg model. In particular, it is impossible to explain within this picture a very large ratio $|\theta|/T_N$ characteristic of this system. Interestingly enough, the far-neighbor exchange interactions turn out to be relevant in the determination of the magnetic ground state which shows a small deviation from the 120° magnetic structure suggested before.

Keeping in mind also anomalous transport properties of $PdCrO_2$ we hypothesise the formation of an exotic state, possibly of FL^* (metallic spin liquid) type. The issue definitely deserves further theoretical and experimental studies.

VI. ACKNOWLEDGEMENTS

Authors are grateful to Yu. N. Skryabin for useful discussions.

This research was carried out within the state assignment of FASO of Russia via program "Quantum" (No. AAAA-A18-118020190095-4). We also acknowledge support by Russian Ministry of Science via contract 02.A03.21.0006. The work of M.I.K. is supported by European Research Council via Synergy Grant 854843 - FASTCORR.

- M. Mekata, T. Sugino, A. Oohara, Y. Oohara, and H. Yoshizawa, Phys. B 213214, 221 (1995).
- [2] H. Takatsu, H. Yoshizawa, S. Yonezawa, and Y. Maeno, Phys. Rev. B 79, 104424 (2009).
- [3] H. Takatsu, G. Nnert, H. Kadowaki, H. Yoshizawa, M. Enderle, S. Yonezawa, Y. Maeno, J. Kim, N. Tsuji, M. Takata, Y. Zhao, M. Green, and C. Broholm, Phys. Rev. B 89, 104408 (2014).
- [4] M. D. Le, S. Jeon, A. I. Kolesnikov, D. J. Voneshen, A. S. Gibbs, J. S. Kim, J. Jeong, H. J. Noh, C. Park, J. Yu, T. G. Perring, and J. G. Park, Phys. Rev. B 98, 24429 (2018).
- [5] S. Arsenijevic, J. M. Ok, P. Robinson, S. Ghannadzadeh, M. I. Katsnelson, J. S. Kim, and N. E. Hussey, Phys. Rev. Lett. 116, 087202 (2016).
- [6] S. Ghannadzadeh, S. Licciardello, S. Arsenijevic, P. Robinson, H. Takatsu, M. I. Katsnelson, and N. E. Hussey, Nature Commun. 8, 15001 (2017).
- [7] S. V. Vonsovsky, Magnetism, Wiley, New York, 1974.
- [8] K. Yosida, Theory of Magnetism, Springer, Berlin, 1996.
- [9] V. Sunko, F. Mazzola, S. Kitamura, S. Khim, P. Kushwaha, O. J. Clark, M. D. Watson, I. Marković, D. Biswas, L. Pourovskii, T. K. Kim, T. L. Lee, P. K. Thakur, H.

- Rosner, A. Georges, R. Moessner, T. Oka, A. P. Mackenzie, and P. D. C. King, Sci. Adv. 6, eaaz0611 (2020).
- [10] F. Lechermann, Phys. Rev. Mater. 2, 085004 (2018).
- [11] V. Yu. Irkhin, A. A. Katanin, and M. I. Katsnelson, Phys. Rev. B 60, 1082 (1999).
- [12] P. W. Anderson, The Theory of Superconductivity in the High-T_c Cuprates, Princeton University Press, Princeton, 1997.
- [13] P. A. Lee, N. Nagaosa, and X.-G. Wen, Rev. Mod. Phys. 78, 17 (2006).
- [14] X.-G. Wen, Quantum Field Theory of Many-body Systems, Oxford University Press, Oxford, 2004.
- [15] M. Vojta, Rep. Prog. Phys. 81, 064501 (2018).
- [16] R. D. Shannon, D. B. Rogers, and C. T. Prewitt, Inorg. Chem. 10, 713 (1971).
- [17] J. P. Doumerc, A. Ammar, A. Wichainchai, M. Pouchard, and P. Hagenmuller, J. Phys. Chem. Solids 48, 37 (1987).
- [18] J. P. Perdew, K. Burke, and M. Ernzerhof, Phys. Rev. Lett. 77, 3865 (1996).
- [19] A. I. Liechtenstein, V. I. Anisimov, and J. Zaanen, Phys. Rev. B 52, R5467 (1995).
- [20] M. A. Korotin, V. I. Anisimov, D. I. Khomskii, and G. A. Sawatzky, Phys. Rev. Lett. 80, 4305 (1998).

- [21] S. V. Streltsov, M. A. Korotin, V. I. Anisimov, and D. I. Khomskii, Phys. Rev. B 78, 054425 (2008).
- [22] G. Kresse and J. Furthmüller, Phys. Rev. B 54, 11169 (1996).
- [23] J. P. Perdew, K. Burke, and M. Ernzerhof, Phys. Rev. Lett. 78, 1396 (1997).
- [24] S. Streltsov, Z. Pchelkina, P. Igoshev, and V. Gapontsev, www.jass-code.org
- [25] J. M. Luttinger and L. Tisza, Phys. Rev. 70, 954 (1946).
- [26] A. A. Katanin and V. Yu. Irkhin, Phys. Rev. B. 55, 12318 (1997).
- [27] A. A. Katanin and V. Yu. Irkhin, Phys. Usp. 50, 613 (2007).
- [28] B. Schmidt, M. Siahatgar, and P. Thalmeier, EPJ Web Conf. 40, 04001 (2013).
- [29] B. Schmidt and P. Thalmeier, Phys. Rep. 703, 1 (2017).
- [30] A. A. Vladimirov, D. Ihle, N. M. Plakida, Theor. Mat. Phys. 177, 1540 (2013).
- [31] Khuong P. Ong and David J. Singh, Phys. Rev. B 85, 134403 (2012).
- [32] A. V. Ushakov, D. A. Kukusta, A. N. Yaresko, and D. I. Khomskii, Phys. Rev. B 87, 014418 (2013).
- [33] S.V. Streltsov and D.I. Khomskii, Physics-Uspekhi 60, 1121 (2017).
- [34] P. F. Bongers, C. F. Van Bruggen, J. Koopstra, W. P. F. A. M. Omloo, G. A. Wiegers, and F. Jellinek, J. Phys. Chem. Solids 29, 977 (1968).
- [35] V.Yu. Irkhin, A.A. Katanin, and M.I. Katsnelson, J.

- Phys.: Condens. Matter 4, 5227 (1992).
- [36] I. L. M. Locht, Y. O. Kvashnin, D. C. M. Rodrigues, M. Pereiro, A. Bergman, L. Bergqvist, A. I. Lichtenstein, M. I. Katsnelson, A. Delin, A. B. Klautau, B. Johansson, I. Di Marco, and O. Eriksson, Phys. Rev. B 94, 085137 (2016).
- [37] Y. O. Kvashnin, O. Granas, I. Di Marco, M. I. Katsnelson, A. I. Lichtenstein, O. Eriksson, Phys. Rev. B 91, 125133 (2015).
- [38] O. Gunnarsson, O. K. Andersen, O. Jepsen, and J. Zaanen, Phys. Rev. B 39, 31708 (1989).
- [39] S. V. Streltsov, A. O. Shorikov, and V. I. Anisimov, JETP Lett. 92, 543 (2010).
- [40] P. Coleman, N. Andrei, J. Phys.: Condens. Matter. 1, 4057 (1989).
- [41] P. Coleman and A.H. Nevidomskyy, J. Low Temp. Phys. 161, 182 (2010).
- [42] V. Yu. Irkhin and M. I. Katsnelson, Phys. Rev. B 56, 8109 (1997).
- [43] V. Yu. Irkhin, J. Phys.: Condens. Matter. 32, 125601 (2020).
- [44] T. Senthil, M. Vojta, and S. Sachdev, Phys. Rev. B 69, 035111 (2004).
- [45] T. Senthil, S. Sachdev, M. Vojta, Physica B 359-361, 9 (2005).
- [46] A. L. Chernyshev and M. E. Zhitomirsky, Phys. Rev. B 79, 144416 (2009).