Rapid characterisation of linear-optical networks via PhaseLift

D. Suess,¹ N. Maraviglia,² R. Kueng,³ A. Maïnos,² C. Sparrow,^{2,4}

T. Hashimoto,⁵ N. Matsuda,^{6,7} D. Gross,¹ and A. Laing²

¹Institute for Theoretical Physics, University of Cologne, Germany

 $^{2}Quantum Engineering and Technology Laboratories, School of Physics and$

Department of Electrical and Electronic Engineering, University of Bristol, UK

³Institute for Integrated Circuits, Johannes Kepler University Linz, Altenbergerstrasse 69, 4040 Linz, Austria

⁴Department of Physics, Imperial College London, London, UK

⁵NTT Device Technology Laboratories, NTT Corporation, Atsugi, Japan

⁶NTT Basic Research Laboratories, NTT Corporation, Atsugi, Japan

⁷Currently at: Department of Communications Engineering, Graduate School of Engineering, Tohoku University, Sendai, Japan

Linear-optical circuits are elementary building blocks for classical and quantum information processing with light. In particular, due to its monolithic structure, integrated photonics offers great phase-stability and can rely on the large scale manufacturability provided by the semiconductor industry. New devices, based on such optical circuits, hold the promise of faster and energyefficient computations in machine learning applications and even implementing quantum algorithms intractable for classical computers. However, this technological revolution requires accurate and scalable certification protocols for devices that can be comprised of thousands of optical modes. Here, we present a novel technique to reconstruct the transfer matrix of linear optical networks that is based on the recent advances in low-rank matrix recovery and convex optimisation problems known as PhaseLift algorithms. Conveniently, our characterisation protocol can be performed with a coherent classical light source and photodiodes. We prove that this method is robust to noise and scales efficiently with the number of modes. We experimentally tested the proposed characterisation protocol on a programmable integrated interferometer designed for quantum information processing. We compared the transfer matrix reconstruction obtained with our method against the one provided by a more demanding reconstruction scheme based on two-photon quantum interference. For 5-dimensional random unitaries, the average circuit fidelity between the matrices obtained from the two reconstructions is 0.993.

INTRODUCTION

Motivation

Linear optical networks (LON) are fundamental to the processing of quantum and classical information with light. Passive and reconfigurable linear optical circuits have been proposed and demonstrated for many applications including telecommunications [1], as processing units for machine learning [2–6], and as platform for quantum computation and simulation [7–9]. With the continuing development of programmable large-scale integrated photonic platforms [10–14], practical and reliable techniques for characterising and validating the operation of these devices are crucial. In this work, we present a new protocol for characterising linear optical devices with low experimental resources by expressing the relation between measured intensities and linear properties of LONs as a phase retrieval problem [15].

A phase-stable LON is characterised by its complex transfer matrix M. The amplitudes of the output light modes, β_j , depend on the amplitudes of the input modes, α_k , via

$$\beta_j = \sum_k M_{jk} \, \alpha_k. \tag{1}$$

Arguably, determining M experimentally is a crucial step to validate and verify an existing LON.

To characterise phase-stable LON, several protocols that feature alternative reconstruction and optimisation algorithms have been demonstrated [16-20]. With the exception of the work presented in [17], further developed in [18], all these schemes rely upon non-classical two-photon interference measurements. Instead, one of the great advantages of the protocol discussed in [17] is that it can be performed with a classical coherent light source and power-meters. However, this benefit can be hindered by the lack of statistical inference of the matrix elements from an over-complete set of data that would instead compensate for experimental sources of errors [20]. Linear optical circuits are also used in the context of quantum computation to implement quantum gates. Characterising these quantum transformations requires the use of quantum process tomography [21, 22], even if implemented by a linear optical systems. In particular, an n modes linear optical system can be treated as an n-dimensional qudit channel for a single photon state [23]. Resorting to these approaches generally requires the capability of preparing and detecting quantum states of light and the acquisition of larger datasets. In return, they can provide additional information on the noise affecting the quantum system due, for example, to incoherent scattering.

In this work, we demonstrate a reconstruction procedure based on efficient optimisation algorithms designed to be resilient to experimental imperfection and that can be performed with classical instrumentation, i.e. a coherent light source and power-meters.

Background: the PhaseLift algorithm

In classical optical experiments, the standard measurable quantities are the intensities, or the power, of the output modes

$$I_j(\boldsymbol{\alpha}) = \left|\beta_j\right|^2 + \epsilon_j = \left|\sum_k M_{jk} \,\alpha_k\right|^2 + \epsilon_j, \qquad (2)$$

for certain coherent input patterns with amplitudes $\boldsymbol{\alpha} = \{\alpha_1, \ldots, \alpha_n\}$. Here, ϵ_j describes noise due to statistical fluctuations or systematic errors. Although the output states (1) are linear in \boldsymbol{M} , the resulting intensity measurements (2) are quadratic in \boldsymbol{M} and oblivious to the phases of β_j . In particular, the problem of reconstructing the matrix \boldsymbol{M} from such a set of data is ill-posed since all the measured intensities are invariant under the multiplication of any row of the matrix by an arbitrary phase-factor $e^{i\phi_j}$.

The crucial observation in this paper is that measurements (2) closely resemble the model of the *phase re*trieval problem, i.e. the problem of recovering a complex vector $\boldsymbol{x} \in \mathbb{C}^n$ from m scalar measurements of the form

$$y^{(l)} = \left| \langle \boldsymbol{x}, \boldsymbol{\alpha}^{(l)} \rangle \right|^2 + \epsilon^{(l)} \quad l = 1, \dots, m.$$
 (3)

Here, $\boldsymbol{\alpha}^{(l)} \in \mathbb{C}^n$ denote measurement vectors and $\boldsymbol{\epsilon}^{(l)}$ the additive measurement errors. One practical solution to the phase retrieval problem [24] – and, by extension, for recovering transfer matrices – is based on its connection to the field of low-rank matrix recovery [25–30].

Note that the measurements (3) are quadratic in the target vector $\boldsymbol{x} \in \mathbb{C}^n$, but *linear* in its outer product $|\boldsymbol{x}\rangle\langle \boldsymbol{x}| \in \mathbb{C}^{n \times n}$:

$$\left|\langle \boldsymbol{x}, \boldsymbol{\alpha}^{(l)} \rangle\right|^2 + \epsilon^{(l)} = \operatorname{Tr}\left((|\boldsymbol{\alpha}^{(l)}\rangle\!\langle \boldsymbol{\alpha}^{(l)}|)(|\boldsymbol{x}\rangle\!\langle \boldsymbol{x}|)\right) + \epsilon^{(l)}.$$
 (4)

This "lifts" the phase retrieval problem to the problem of recovering $\mathbf{X} = |\mathbf{x}\rangle\langle\mathbf{x}|$ from linear measurements. This target matrix has rank one, rank $(\mathbf{X}) = 1$, and is also positive semidefinite (psd), $\mathbf{X} \ge 0$. The connection to low-rank matrix recovery is now apparent. We need to find the lowest-rank matrix $\mathbf{X} \ge 0$ that is compatible with the measurement data. This can be done with an algorithm known as *PhaseLift* [31]:

$$\begin{array}{ll} \underset{\mathbf{Z} \in \mathbb{C}^{n \times n}}{\operatorname{minimize}} & \operatorname{Tr}(\mathbf{Z}) & (5) \\ \text{subject to} & \sum_{l=1}^{m} \left| \operatorname{Tr}\left(|\boldsymbol{\alpha}^{(l)}\rangle\!\langle \boldsymbol{\alpha}^{(l)} | \, \mathbf{Z} \right) - y^{(l)} \right|^2 \leq \eta, \\ & \mathbf{Z} \geq 0. \end{array}$$

Here, $\eta \geq \sum_{l=1}^{m} (\epsilon^{(l)})^2$ is an upper bound on the noise strength and the trace, $\text{Tr}(\mathbf{X})$, penalizes rank among

psd matrices [25–30]. In this work, we will use a variant of PhaseLift that does not require any prior knowledge about the noise strength [32]. Instead, we can directly minimize a simple loss function over the set of psd matrices:

$$\begin{array}{ll} \underset{\boldsymbol{Z}\in\mathbb{C}^{n\times n}}{\text{minimize}} & \sum_{l=1}^{m} \left| \operatorname{Tr}\left(|\boldsymbol{\alpha}^{(l)}\rangle\!\langle \boldsymbol{\alpha}^{(l)} | \boldsymbol{Z} \right) - y^{(l)} \right| & (6) \\ \text{subject to} & \boldsymbol{Z} \ge 0. \end{array}$$

Here, we have chosen the ℓ_1 -loss function which is known to be exceptionally robust with respect to noise corruptions $\epsilon^{(1)}, \ldots, \epsilon^{(m)}$ [32]. The more commonly used leastsquares loss function would also produce qualitatively similar results.

The minimizer \mathbf{Z}^{\sharp} of Algorithm (6) is a psd matrix and must be factorized to recover the estimated signal vector $\mathbf{x}^{\sharp} \in \mathbb{C}^{n}$. After applying an eigenvalue decomposition to \mathbf{Z}^{\sharp} , we set \mathbf{x}^{\sharp} to be the eigenvector associated with the largest eigenvalue λ , re-scaled to length $\|\mathbf{x}^{\sharp}\| = \sqrt{\lambda}$ [31]. Note that \mathbf{x}^{\sharp} is only recovered up to an arbitrary phase factor $e^{i\phi}$ – an unavoidable ambiguity for the phase retrieval problem (3).

The PhaseLift algorithm (and its variants) belongs to a subclass of convex optimisation problems called semidefinite programs. Indeed, Algorithm (6) minimizes a convex loss function over the convex set of psd matrices. Such optimisation problems have no local optima (or saddle points) except for the global optimum that is essentially unique. Dimensions n of many thousands can be handled by scalable semidefinite programming algorithms [33–35].

Reliability and (to some extent) scalability are key advantages of phase retrieval via PhaseLift over alternative optimisation approaches that do not rely on lifting, see e.g. [36]. Minimizing a loss function directly over vectors $\boldsymbol{x} \in \mathbb{C}^n$ results in an optimisation problem that is lower-dimensional, but not convex.

Phase retrieval via PhaseLift is not only a compelling heuristic, it is also supported by rigorous theory. By and large, the theoretical guarantees require stochastic generative models for the measurement vectors, i.e. each $|\alpha^{(l)}\rangle$ in Eq. (3) is sampled independently from a suitable measurement ensemble. A prominent example is the uniform (Gaussian) measurement ensemble [31, 32, 37]. However, ensembles that feature less randomness [37–39] or additional structure tailored to specific applications [40–43] have also been investigated. The strongest theoretical performance guarantees assume the following form:

Theorem 1. Suppose that each phaseless measurement $Eq. (3) \alpha^{(l)}$ is chosen uniformly at random from a suitable ensemble. Then, an order of $m = \text{const} \times n$ measurements suffice to recover any complex vector $\boldsymbol{x} \in \mathbb{C}^n$ via PhaseLift. More precisely, the solution \boldsymbol{Z}^{\sharp} to Eq. (6) obeys $\left\| \boldsymbol{Z}^{\sharp} - |\boldsymbol{x}\rangle\langle \boldsymbol{x}| \right\|_{2} \propto \epsilon^{\text{tot}}/m$, where $\epsilon^{\text{tot}} = \sum_{j=1}^{m} |\epsilon_{j}|$ is the total noise corruption in the measurement process.

The implication of such a result is twofold. First, it ensures that the number of measurements must scale linearly in the problem dimension n. Unfortunately, these theoretical results are ill-equipped to produce the exact proportionality constant. It is known that roughly m = 4n - 4 measurements are necessary (const ≥ 4) to solve the phase retrieval problem unambiguously [44]. Second, the reconstruction is stable with respect to noise in the measurements Eq. (3). Accurate phaseless measurements produce accurate solutions $\boldsymbol{x}^{\sharp} \in \mathbb{C}^{n}$ to the phase retrieval problem.

The main theoretical contribution of this work is a recovery guarantee – similar to Theorem 1 – for a novel measurement ensemble: the randomly erased complex Rademacher (RECR) ensemble. Each measurement vector has random coefficients α_j that can take five distinct values: 0 and $\pm 1, \pm i$. We refer to Eq. (8) below for details.

LON PHASELIFT RECONSTRUCTION

Let us now turn to connecting the two problems introduced in the last section, namely determining the transfer matrix M of a linear optical device on the one hand and the phase retrieval problem on the other hand. Note that the measured intensity at detector j, as given by Eq. (2), exclusively provides us with information about the j-th row vector of M, $1 \le j \le n$:

$$I_j(\boldsymbol{\alpha}) = \left|\sum_{k=1}^n M_{jk} \alpha_k\right|^2 + \epsilon_j = |\langle \boldsymbol{M}_j, \boldsymbol{\alpha} \rangle|^2 + \epsilon_j.$$
(7)

Here, we have defined M_j as the (complex conjugated) row vectors of M. Since the measured intensities in Eq. (7) exactly resemble the measurement model of the phase retrieval problem in Eq. (3), we can use the ideas mentioned in the introduction to reconstruct the transfer matrix. In particular, each projective measurement associated with the vector $|\alpha^{(l)}\rangle$ corresponds to a power reading in a single output mode j while light amplitudes proportional to the components of $\alpha^{(l)}$ are injected into the input modes of LON. Therefore, we propose the following protocol, diagrammatically represented in Fig. 1.

Protocol 2. (for recovering the transfer matrix M)

- 1. Sample m random input states $|\alpha^{(l)}\rangle$ from an appropriate ensemble.
- 2. Measure the $m \times n$ intensities $I_1(\boldsymbol{\alpha}^{(l)}), \ldots, I_n(\boldsymbol{\alpha}^{(l)})$ with $l = 1, \ldots, m$.
- 3. Use PhaseLift (6) to recover each M_i individually.

This protocol is able to reproduce transfer matrices without unitary assumptions and is suitable for nonsquared matrices too. In principle, with sufficiently precise measurements, this technique permits to quantify the degree of deviation from ideally unitary transformations. The availability of a detector at each output mode facilitates a rapid reconstruction of the matrix since the same sequence of input vector $\boldsymbol{\alpha}^{(l)}$ can be used to independently recover multiple rows of the matrix.

Note that, to measure the intensities $I_j(\boldsymbol{\alpha}^{(l)})$, coherent light with amplitude proportional to $\alpha_k^{(l)}$ needs to be simultaneously injected in each input port k. Similarly to [17], this procedure can be performed with a single laser connected to the LON by means of a programmable phase-stable amplitude distribution network. Additionally, in our reconstruction, a previous characterisation of the distribution network is usually required. However, the resilience to experimental errors of our method, based on the recovery guarantee characteristic of the Phaselift algorithm, can compensate for potential errors introduced by the preparation of the input vectors themselves.

Two important questions remain: (i) from which ensemble should we sample the input coherent states and (ii) how many such inputs are sufficient for a successful reconstruction? In this section we provide two different answers to these questions. First, we show that the established uniform measurement ensemble [37] allows for reconstructing M from an asymptotically optimal number of measurements. Second, we show that, although it only requires a simplified light distribution network, the RECR ensemble performs nearly as well as the uniform ensemble.

Measurement ensembles

Uniform ensemble. The uniform sampling scheme consists of choosing α uniformly from the complex unit sphere. Up to normalisation, this is equivalent to choosing the real and imaginary part of the components of $\alpha^{(l)}$ to be centred Gaussian random variables with variance $\frac{1}{2}$ each. Fixing the norm of the input vectors to a constant is convenient for our particular application as it amounts to using the same input power for all the configurations $\alpha^{(l)}$ and, therefore, simplifies the preparation procedure via unitary distribution networks. Strong analytic reconstruction guarantees exist for phase retrieval with this measurement ensemble [37, 45, 46]. We provide a specific formulation for the problem at hand and a simplified proof strategy in the Appendix.

RECR ensemble. The uniform sampling scheme places high demands on the experimental implementation since it necessitates the ability to prepare any multimode coherent input state $|\alpha\rangle$ with α from the complex unit sphere. Therefore, we propose an alternative measurement ensemble that lends itself to implementations in linear optics: For $p \in (0, 1)$, we define a randomly erased complex Rademacher (RECR) random variable a to be distributed according to

$$a \sim \begin{cases} \pm 1, \pm i & \text{each with prob. } p/4 \\ 0 & \text{with prob. } 1-p. \end{cases}$$
(8)

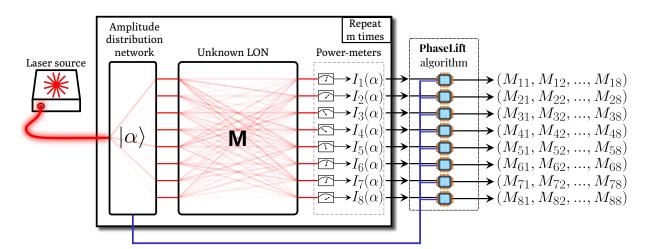


FIG. 1. Schematic of the PhaseLift characterisation protocol. (see Protocol 2). A sequence of input patterns $|\alpha\rangle$ are randomly sampled from the uniform or RECR ensembles. Such input vectors are implemented by a trusted distribution network that coherently distributes the amplitude of a laser source proportionally to the complex components of $|\alpha\rangle$. The modulated light is injected into the input modes of the unknown linear optical network (LON) and the power at each output port is measured. For each output mode, the list of $|\alpha\rangle$ and the measurement outcomes of the power-meter are passed to the convex optimisation algorithm named PhaseLift that retrieves the matrix row associated to that specific output mode. Row by row, the unknown transfer matrix M that characterises the LON is then obtained up to a multiplicative phase factor for each row vector.

For the RECR measurement model, we sample the components α_k of the input state $|\alpha\rangle$ according to Eq. (8), but we can additionally choose to normalise the total intensity, $||\alpha|| = 1$. Notably, a programmable optical circuit able to generate light amplitudes proportional to RECR vectors requires to set as little as four alternative phases and two intensity levels at each input mode. We envisage that photonic devices can be optimised to implement such discrete input configurations; even phaseshifting strategies that are not tunable across a continuous range of phase shifts can be advantageously used to this scope [47, 48].

Performance guarantees. One important theoretical contribution of this work is to provide a rigorous proof of convergence for the proposed reconstruction scheme, which we outline now. We refer the reader to the Appendix for an exact formulation and the proofs.

Theorem 3 (Informal version). Suppose that $m \ge Cn$ input states have been chosen from either the uniform or the RECR ensemble. Then, with high probability, any transfer matrix M can be reconstructed via Protocol 2.

This statement is to be understood as a theoretical performance guarantee in terms of an upper bound on the reconstruction error $\min_{\boldsymbol{\mu}} \| \boldsymbol{M}^{\sharp} - \boldsymbol{D}(\boldsymbol{\mu})\boldsymbol{M} \|_2$. Here, \boldsymbol{M}^{\sharp} is the reconstruction and $\boldsymbol{D}(\boldsymbol{\mu}) = \operatorname{diag}(\mu_1, \ldots, \mu_n)$ with $|\mu_j| = 1$ are the row-phases of \boldsymbol{M} that cannot be recovered from the measurements (2). Our proofs do not give a tight bound for the constant C. This is why we run numerical simulations in the following section in order to determine a practical value of C which is conjectured to be 4.

NUMERICAL ANALYSIS

Firstly, we investigate the applicability of the PhaseLift characterisation protocol via numerical simulations. The results depicted in Fig. 2 aim to visualise the performance guarantees from Theorem 3: For each given dimension n, we choose 100 target unitaries. Each of these is reconstructed by means of Protocol 2 with a varying number of measurements m. The input vectors are sampled from the uniform ensemble in Fig. 2(a) and from the RECR ensemble in Fig. 2(b). For the measurement noise ϵ_i from Eq. (7), we assume independent, centred Gaussian noise with standard deviation $\sigma = 0.05$. The density plots show the fraction of successfully recovered unitaries. Here, the criterion for success is whether the distance of the reconstruction M^{\sharp} measured in Frobenius norm is smaller than the threshold $4\sigma n$ in accordance with the error bound from Corollary 7 in the Appendix. The two plots highlight that a sharp phase transition occurs just above the (red) line m = 4n - 4. The probability for correctly recovering M from m uniform (left) and RECR (right) measurements jumps from zero (black color) to almost one (white color). This demonstrates the high efficiency of Protocol 2 with respect to the number of measurements. Not only does the number of measurements scale linearly in the system size but the proportionality constant is small as well. Hence, the PhaseLift algorithm is a practical candidate for characterising large-scale LONs.

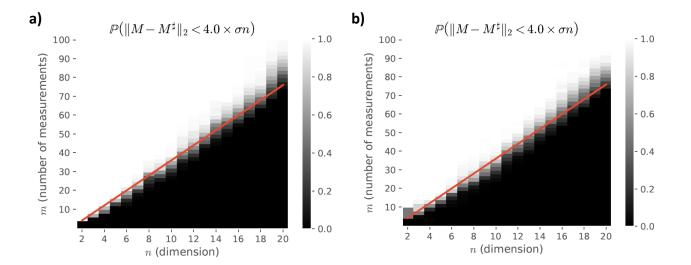


FIG. 2. Simulated probability for correctly recovering transfer matrices M using the two different sampling schemes under noisy measurements with $\sigma = 0.05$. The x-axis labels the problem dimension n, while the y-axis depicts different values for the number of (random) measurements m. For each pair (n,m), the (approximate) probability of correct transfer matrix reconstruction appears color-coded from black (zero) to white (one). Each probability is approximated by testing the protocol for 97 (Haar) random choices for M, as well as the identity, the swap matrix and the discrete Fourier transform. For both uniform (a) and RECR (b) sampling, the probability of successful reconstruction undergoes a sharp phase transition just above m = 4n - 4 (red line).

EXPERIMENTAL RESULTS

To experimentally verify our algorithm, we reconstructed multiple transfer matrices implemented by a reconfigurable integrated LON that has already been tested for quantum information processing [49]. The device is comprised of 30 evanescent couplers and 30 thermo-optic phase-shifters acting on the fundamental optical modes of six single-mode waveguides. The schematic of the LON is shown in Fig. 3(a). By injecting light into the bottom waveguide of the device, an initial sequence of five integrated Mach-Zehnder interferometers and five additional phase-shifters act as a distribution network to prepare the input vectors $|\alpha\rangle$. The remaining triangular mesh of components is then sufficient to implement the unitary transfer matrices M that we analysed [50]. We note, however, that although the design of the distribution network we used is sufficient to perform the PhaseLift reconstruction, it is not optimal since it does not minimise the average number of components the light goes through. For optimal performance, we suggest a distribution network design based on a tree-like connectivity or on a broadcast and modulate approach, see Fig. 3(b,c)for schematic examples.

The LON was configured to implement several 2-, 3and 5-dimensional M, including identity and Fourier transformations, as well as uniformly (Haar) random unitaries. To test the quality of the PhaseLift reconstruction, we also performed an alternative reconstruction procedure for the same matrices based on a different physical principle: the interference signal in the second order correlation function as opposed to first order correlations [51]. Indeed, in this second reconstruction algorithm, the phases of the matrix elements were inferred from two-photon interference measurements. In the Appendix, we report more details on this method based on the work in [16, 20] and performed by using photon pairs generated by a spontaneous down-conversion source.

Since the properties of the photonic components are generally mode-dependent, that is dependent on the wavelength, temporal envelope, polarisation, etc. of the light, we decided to perform the PhaseLift algorithm adopting the closest light source to the bi-photon states used for the two-photon reference reconstruction. Therefore, we used single photons generated by the same downconversion source heralded via the detection of the cogenerated twin photon in the idler mode. The opportunity of using single photons as alternative to coherent states is based on the equivalence, under linear optical transformations, between the probability of detecting a single photon at alternative output modes, and the relative intensity of corresponding coherent states. In particular, assuming $|\alpha| = 1$, the input vector $|\alpha\rangle$ maps to

$$|\psi(\boldsymbol{\alpha})\rangle = \sum_{k} \alpha_{k} a_{k}^{\dagger} |\boldsymbol{o}\rangle, \qquad (9)$$

where $|\mathfrak{o}\rangle$ denotes the vacuum state and a_k^{\dagger} is the bosonic creation operator in the mode k.

The probability of measuring the photon at detector j

6

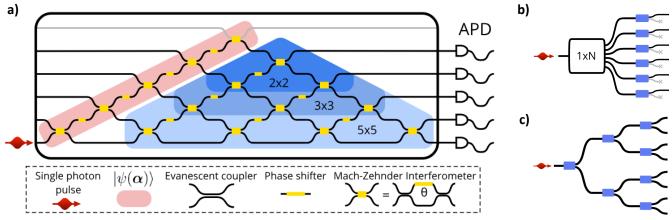


FIG. 3. a) Chip schematics of our experiment. Heralded single photons are injected into the bottom waveguide of a sixmode integrated interferometer. A diagonal sequence of Mach-Zehnder interferometers is used to prepare single-photon states $|\psi(\alpha)\rangle = \sum_k \alpha_k a_k^{\dagger} | \mathbf{o} \rangle$ over the bottom five modes of the device. The remainder of the device is used to implement 2-, 3- and 5-dimensional unitary transformations which are to be characterised. Each output port is coupled to an avalanche single photon detector (APD). b) and c) Alternative optical wiring for integrated devices to implement the amplitude distribution network. Blue squares represent generic tunable component for phase shifting and amplitude modulation. b) broadcast and modulate, c) tree-like structure.

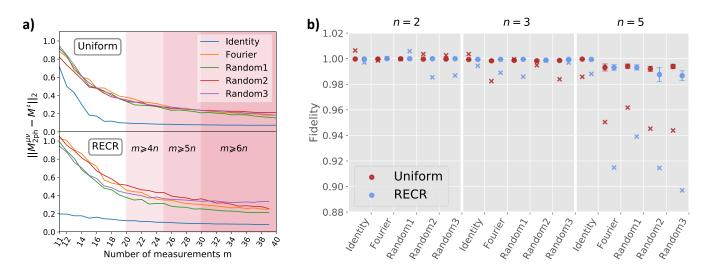


FIG. 4. a) Experimental reconstruction distance, expressed with the Frobenius norm, between the PhaseLift reconstruction and the two-photon reference as a function of the number of input states m. Whenever possible, the distance is averaged over multiple combinations of the m input vectors out of the measured available ones. Performance of the uniform and RECR ensembles are similar. For non sparse unitaries, we witness convergence in line with the aforementioned conjecture m=4n. Their accuracy improves fast with the number of inputs before $m \sim 4n$ when it slows down. b) Circuit fidelity comparison for different dimensions of the target matrices. To both PhaseLift and two-photon reference reconstructions we apply the polar decomposition in order to compare unitary matrices. For each matrix and sampling ensemble, we subsample 100 times m = 6ninput vectors out of the measured ones together with the corresponding measured intensities. Error bars indicate the standard deviation of the distribution obtained from this re-sampling. However, since for n = 2 there are only six distinct RECR vectors up to a global phase, there is only one reconstruction. The crosses show the average fidelity that is observed without applying the polar decomposition to the reconstructions.

is then given by

$$\mathbb{P}(j|\boldsymbol{\alpha}) = \left|\sum_{k} M_{jk} \alpha_{k}\right|^{2}.$$
 (10)

By taking into account the statistical fluctuations intro-

duced by a finite-sample frequentist estimate of the probability, this is analogous to the noisy intensity measurements described in (2).

For both reconstructions, the photons from the free space source were coupled into and out of the photonic

Dimension n	2	3	5
Gaussian	20	30	40
RECR	6	31	39

TABLE I. Total number of distinct input vectors used during the experiment.

chip via pre-packaged polarisation maintaining optical fibres and all output modes were simultaneously measured by an array of single photon avalanche photodiodes. For all transfer matrices M of the same size, the PhaseLift data was collected for the same set of randomly chosen input vectors. The overall number of input vectors recorded is summarised in table Table I. Further technical details are reported in the Appendix.

Since the reconstruction obtained from two-photon interference is also oblivious of the column phases of the matrix, to compare the two-photon and the PhaseLift reconstructions we report the Frobenius distance between the two matrices after optimise the row phases as well as the column phases:

$$\min_{\boldsymbol{\mu},\boldsymbol{\nu}} \left\| \boldsymbol{M}^{\sharp} - \boldsymbol{D}(\boldsymbol{\mu}) \boldsymbol{M}_{2\text{photon}} \boldsymbol{D}(\boldsymbol{\nu}) \right\|_{2}.$$
(11)

For short, we will label $M_{\rm 2ph}^{\mu\nu} = D(\mu^*) M_{\rm 2photon} D(\nu^*)$ the optimal two-photon reconstruction obtained using the corrective phase μ^* and ν^* that minimise Eq. (11).

In Fig. 4(a) we show the results from the 5-dimensional PhaseLift reconstructions. The distance from the two-photon reference is reported as a function of the number of input vectors m used for the PhaseLift reconstruction. The large set of input vectors used for the characterisation measurements allows us to average the reconstruction distance over multiple combinations of input vectors.

From the plot we observe that the performance of the uniform and RECR ensembles are qualitatively similar but with a slightly better agreement with the reference shown by the uniform ensemble. From the reconstruction distance at m = 4n - 4, we obtain an indication of the noise level affecting the reconstruction system $\sigma_{\text{Uniform}} \sim 0.025$ and $\sigma_{\text{RECR}} \sim 0.035$. The experiment also clarifies how, in a real case scenario, the improvement of the reconstruction continues after reaching the suggested number of input vectors, although at a lower pace. Indeed, while the theoretical performance guarantee is valid for both systematic and stochastic source of noise, the PhaseLift algorithm permits to use larger datasets to reduce the noise on the reconstructed matrix due to stochastic errors.

Choosing to fix m = 6n, in Fig. 4(b) we compare the PhaseLift and the reference reconstruction for all tested dimensions by means of the circuit fidelity [49], here defined as:

$$\mathcal{F}(\boldsymbol{A},\boldsymbol{B}) = \frac{\operatorname{Tr}\left(\left|\boldsymbol{A}^{\dagger}.\boldsymbol{B}\right|^{2}\right)}{n},$$
 (12)

where n is the dimension of the square transfer matrices A and B, and the absolute squaring operation of the matrix product is computed element-wise. When computed between two unitary matrices, such fidelity has a clear procedural meaning. It is the probability of projecting a photon prepared according to a column of B onto the corresponding column of A, averaged over the n columns. When comparing unitary matrices, the fidelity Eq. (12)is upper-bounded by 1, however, the particular definition has inconsistent behaviour for matrices with nonnormalised columns. Therefore, the data reported with dots in Fig. 4(b) refer to the fidelity between the unitary approximation of M^{\sharp} and $M^{\mu\nu}_{\rm 2ph}$ obtained by means of polar decomposition that provides us with the closest unitary matrix to a square matrix \boldsymbol{A} as defined by unitarily invariant norms [52]. Error bars represent the standard deviation observed by choosing alternative sub-samples of 6n input vectors from the measured ones. The lack of more than 6 independent 2-dimensional RECR vectors forced us to only use a fixed set of input vectors for this configuration. For 2-, 3-, and 5-dimensional matrices, the average fidelity of the three Haar random unitaries was 0.9997 (0.99999), 0.9985 (0.9993), 0.993 (0.989) when using the uniform (RECR) ensemble. As a comparison, we report with crosses on the same graph the average fidelity obtained between the non-unitary original reconstructed matrices M^{\sharp} and $M_{2ph}^{\mu\nu}$. Without applying the polar decomposition, fidelity above 1 is sometimes observed for lower dimensional matrices while the noise in the reconstruction strongly penalises the 5-dimensional cases. Interestingly, an average fidelity above 0.988 (0.98) is also observed if the columns of the 5-dimensional PhaseLift reconstructed matrices are normalised without imposing their orthogonality.

CONCLUSIONS

In this work, we introduce a practical solution to the problem of characterising linear optical devices based on recent advances in phase retrieval and low-rank matrix recovery. The PhaseLift reconstruction outlined in Protocol 2 can be used to reconstruct transfer matrices using only intensity measurements and classical coherent light as input, by modulating its amplitude according to complex vectors chosen at random from an appropriate ensemble. Not only do we provide numerical and experimental evidence that the number of illumination settings required for this approach scales linearly with the number of modes of the device, but we also support these findings with rigorous theory: PhaseLift ensures stability with respect to additive noise corruptions. This theoretical support extends, in particular, to the RECR ensemble, which holds a great potential for applications in linear optical devices with tailored amplitude network designs.

Due to the additional experimental overhead associated with the calibration of a phase-stable amplitude distribution network, the PhaseLift reconstruction is particularly suited for integrated devices that can be reprogrammed to implement a family of different transformations. We demonstrated the successful implementation of the PhaseLift characterisation protocol on a universally reconfigurable six waveguide device. The results from this experiment show that, even without an ad hoc optimisation of the distribution network, the performance of the RECR ensemble for the PhaseLift reconstruction is close to the more conventional uniform distribution.

Acknowledgements

We are thankful to Jacques Carolan for his work on setting up the optical chip. We acknowledge the experimental support from Patrick Yard in the collection of twophoton interference data. We acknowledge support from the Engineering and Physical Sciences Research Council (EPSRC) Hub in Quantum Computing and Simulation (EP/T001062/1), and the U.S. Army Research Office (ARO) grant W911NF-14-1-0133 and Germany's Excellence Strategy - Cluster of Excellence Matter and Light

- D. A. B. Miller, "Sorting out light," Science, vol. 347, no. 6229, pp. 1423–1424, 2015. [Online]. Available: http://science.sciencemag.org/content/347/6229/1423
- [2] K. Vandoorne, P. Mechet, T. Van Vaerenbergh, M. Fiers, G. Morthier, D. Verstraeten, B. Schrauwen, J. Dambre, and P. Bienstman, "Experimental demonstration of reservoir computing on a silicon photonics chip," *Nature Communications*, vol. 5, 2014. [Online]. Available: https://doi.org/10.1038/ncomms4541
- [3] Y. Shen, N. C. Harris, S. Skirlo, M. Prabhu, T. Baehr-Jones, M. Hochberg, X. Sun, S. Zhao, H. Larochelle, D. Englund, and M. Soljačić, "Deep learning with coherent nanophotonic circuits," *Nat. Photon.*, vol. 11, p. 441, 06 2017. [Online]. Available: http://dx.doi.org/10.1038/nphoton.2017.93
- [4] X. Lin, Y. Rivenson, N. T. Yardimci, M. Veli, Y. Luo, M. Jarrahi, and A. Ozcan, "All-optical machine learning using diffractive deep neural networks," *Science*, vol. 361, no. 6406, pp. 1004–1008, 2018. [Online]. Available: https://science.sciencemag.org/content/361/6406/1004
- [5] C. Roques-Carmes, Y. Shen, C. Zanoci, M. Prabhu, F. Atieh, L. Jing, T. Dubček, C. Mao, M. R. Johnson, V. Čeperić, J. D. Joannopoulos, D. Englund, and M. Soljačić, "Heuristic recurrent algorithms for photonic ising machines," *Nature Communications*, vol. 11, 2020. [Online]. Available: -https://doi.org/10.1038/ s41467-019-14096-z
- [6] S. Abel, F. Horst, P. Stark, R. Dangel, F. Eltes, Y. Baumgartner, J. Fompeyrine, and B. J. Offrein, "Silicon photonics integration technologies for future computing systems," in 2019 24th OptoElectronics and Communications Conference (OECC) and 2019 International Con-

for Quantum Computing (ML4Q) EXC2004/1. Fellowship support from EPSRC is acknowledged by A.L. (EP/N003470/1). The authors are grateful for those who provide support for the following software packages: NumPy [53], Cvxpy [54], IPython [55], matplotlib [56], Seaborn [57], and Pandas [58].

Author contribution

The project was conceived and managed by A.L. and D.G. The mathematical demonstrations of PhaseLift reconstruction properties with uniform and RECR ensembles were developed by D.S., R.K. and D.G. The experiment was designed by C.S., N.Mar., D.S. and A.L. The original code to perform the PhaseLift reconstruction was developed by D.S. who also produced the numerical simulations presented in the text. Experimental data were collected by N.Mar. and A.M. Two-photon reconstruction was done by N.Mar. and A.M. while the analysis of the PhaseLift datasets and their presentation involved N.Mar, A.M., D.S. and C.S. The photonic chip was fabricated by N.Mat. and T.H. The manuscript was prepared by D.S., R.K., N.Mar., A.M. and C.S. All authors edited the paper and contributed to its final revision.

ference on Photonics in Switching and Computing (PSC), 2019, pp. 1–3.

- [7] H. Wang, J. Qin, X. Ding, M.-C. Chen, S. Chen, X. You, Y.-M. He, X. Jiang, L. You, Z. Wang, C. Schneider, J. J. Renema, S. Höfling, C.-Y. Lu, and J.-W. Pan, "Boson sampling with 20 input photons and a 60-mode interferometer in a 10¹⁴dimensional hilbert space," *Phys. Rev. Lett.*, vol. 123, p. 250503, Dec 2019. [Online]. Available: https: //link.aps.org/doi/10.1103/PhysRevLett.123.250503
- [8] W. Asavanant, Y. Shiozawa, S. Yokoyama, B. Charoensombutamon, H. Emura, R. N. Alexander, S. Takeda, J.-i. Yoshikawa, N. C. Menicucci, H. Yonezawa, and A. Furusawa, "Generation of time-domain-multiplexed two-dimensional cluster state," *Science*, vol. 366, no. 6463, pp. 373–376, 2019. [Online]. Available: https://science.sciencemag.org/content/366/6463/373
- [9] C. Sparrow, E. Martín-López, N. Maraviglia, A. Neville, C. Harrold, J. Carolan, Y. N. Joglekar, T. Hashimoto, N. Matsuda, J. L. O'Brien, D. P. Tew, and A. Laing, "Simulating the vibrational quantum dynamics of molecules using photonics," *Nature*, vol. 557, no. 7707, pp. 660–667, may 2018.
- [10] J. Wang, S. Paesani, Y. Ding, R. Santagati, P. Skrzypczyk, A. Salavrakos, J. Tura, R. Augusiak, L. Mančinska, D. Bacco, D. Bonneau, J. W. Silverstone, Q. Gong, A. Acín, K. Rottwitt, L. K. Oxenløwe, J. L. O'Brien, A. Laing, and M. G. Thompson, "Multidimensional quantum entanglement with large-scale integrated optics," *Science*, vol. 360, no. 6386, pp. 285–291, 2018.
- [11] C. Taballione, T. A. W. Wolterink, J. Lugani, A. Eckstein, B. A. Bell, R. Grootjans, I. Visscher, D. Geskus,

C. G. H. Roeloffzen, J. J. Renema, I. A. Walmsley, P. W. H. Pinkse, and K.-J. Boller, "8×8 reconfigurable quantum photonic processor based on silicon nitride waveguides," *Opt. Express*, vol. 27, no. 19, pp. 26842– 26857, Sep 2019. [Online]. Available: http://www. opticsexpress.org/abstract.cfm?URI=oe-27-19-26842

- [12] T. J. Seok, N. Quack, S. Han, R. S. Muller, and M. C. Wu, "Large-scale broadband digital silicon photonic switches with vertical adiabatic couplers," *Optica*, vol. 3, no. 1, pp. 64–70, Jan 2016. [Online]. Available: http://www.osapublishing.org/optica/ abstract.cfm?URI=optica-3-1-64
- [13] D. Pérez, I. Gasulla, L. Crudgington, D. J. Thomson, A. Z. Khokhar, K. Li, W. Cao, G. Z. Mashanovich, and J. Capmany, "Multipurpose silicon photonics signal processor core," *Nature Communications*, vol. 8, 2017. [Online]. Available: https://doi.org/10.1038/ s41467-017-00714-1
- [14] S. Chung, H. Abediasl, and H. Hashemi, "A monolithically integrated large-scale optical phased array in silicon-on-insulator cmos," *IEEE Journal of Solid-State Circuits*, vol. 53, no. 1, pp. 275–296, 2018.
- [15] A. Walther, "The question of phase retrieval in optics," *Journal of Modern Optics*, vol. 10, no. 1, pp. 41–49, 1963.
- [16] A. Laing and J. L. O'Brien, "Super-stable tomography of any linear optical device," 2012. [Online]. Available: http://arxiv.org/abs/1208.2868
- [17] S. Rahimi-Keshari, M. A. Broome, R. Fickler, A. Fedrizzi, T. C. Ralph, and A. G. White, "Direct characterization of linear-optical networks," *Optics express*, vol. 21, no. 11, pp. 13450–13458, 2013.
- [18] R. Heilmann, M. Gräfe, S. Nolte, and A. Szameit, "A novel integrated quantum circuit for high-order w-state generation and its highly precise characterization," *Science Bulletin*, vol. 60, no. 1, pp. 96 – 100, 2015. [Online]. Available: http://www.sciencedirect. com/science/article/pii/S2095927316305400
- [19] N. Spagnolo, E. Maiorino, C. Vitelli, M. Bentivegna, A. Crespi, R. Ramponi, P. Mataloni, R. Osellame, and F. Sciarrino, "Learning an unknown transformation via a genetic approach," *Scientific Reports*, vol. 7, no. 1, p. 14316, 2017. [Online]. Available: https: //doi.org/10.1038/s41598-017-14680-7
- M. Tillmann, C. Schmidt, and P. Walther, "On unitary reconstruction of linear optical networks," *Journal of Optics*, vol. 18, no. 11, p. 114002, 2016. [Online]. Available: http://stacks.iop.org/2040-8986/18/i=11/a=114002
- [21] J. L. O'Brien, G. J. Pryde, A. Gilchrist, D. F. V. James, N. K. Langford, T. C. Ralph, and A. G. White, "Quantum process tomography of a controlled-not gate," *Phys. Rev. Lett.*, vol. 93, p. 080502, Aug 2004.
 [Online]. Available: https://link.aps.org/doi/10.1103/ PhysRevLett.93.080502
- [22] S. Rahimi-Keshari, A. Scherer, A. Mann, A. T. Rezakhani, A. I. Lvovsky, and B. C. Sanders, "Quantum process tomography with coherent states," *New Journal of Physics*, vol. 13, no. 1, p. 013006, 2011. [Online]. Available: http://arxiv.org/abs/1009.3307
- [23] J. J. M. Varga, L. Rebón, Q. Pears Stefano, and C. Iemmi, "Characterizing d-dimensional quantum channels by means of quantum process tomography," *Opt. Lett.*, vol. 43, no. 18, pp. 4398–4401, Sep 2018. [Online]. Available: http://ol.osa.org/abstract.

 $cfm?URI{=}ol{-}43{-}18{-}4398$

- [24] R. Balan, B. G. Bodmann, P. G. Casazza, and D. Edidin, "Painless reconstruction from magnitudes of frame coefficients." *J. Fourier Anal. Appl.*, vol. 15, pp. 488–501, 2009.
- [25] A. Ahmed, B. Recht, and J. Romberg, "Blind deconvolution using convex programming," *IEEE Transactions on Information Theory*, vol. 60, no. 3, pp. 1711–1732, 2014.
- [26] E. J. Candès and B. Recht, "Exact matrix completion via convex optimization," *Found. Comput. Math.*, vol. 9, no. 6, pp. 717–772, 2009.
- [27] E. J. Candès and Y. Plan, "Tight oracle bounds for lowrank matrix recovery from a minimal number of random measurements," *IEEE Trans. Inform. Theory*, vol. 57, no. 4, pp. 2342–2359, 2011.
- [28] B. Recht, M. Fazel, and P. A. Parrilo, "Guaranteed minimum-rank solutions of linear matrix equations via nuclear norm minimization." *SIAM Rev.*, vol. 52, pp. 471–501, 2010.
- [29] D. Gross, "Recovering low-rank matrices from few coefficients in any basis," *IEEE Trans. Inform. Theory*, vol. 57, pp. 1548–1566, 2011.
- [30] Y. Chen, "Incoherence-optimal matrix completion," *IEEE Transactions on Information Theory*, vol. 61, no. 5, pp. 2909–2923, 2015.
- [31] E. J. Candès, T. Strohmer, and V. Voroninski, "Phaselift: Exact and stable signal recovery from magnitude measurements via convex programming," *Communications on Pure and Applied Mathematics*, vol. 66, no. 8, pp. 1241–1274, 2013. [Online]. Available: http://onlinelibrary.wiley.com/doi/10.1002/ cpa.21432/abstract
- [32] M. Kabanava, R. Kueng, H. Rauhut, and U. Terstiege, "Stable low-rank matrix recovery via null space properties," *Information and Inference*, vol. 5, no. 4, pp. 405– 441, 2016.
- [33] S. Burer and R. D. C. Monteiro, "A nonlinear programming algorithm for solving semidefinite programs via low-rank factorization," 2003, vol. 95, no. 2, Ser. B, pp. 329–357, computational semidefinite and second order cone programming: the state of the art. [Online]. Available: https://doi-org.clsproxy.library.caltech.edu/10.1007/s10107-002-0352-8
- [34] A. S. Bandeira, N. Boumal, and V. Voroninski, "On the low-rank approach for semidefinite programs arising in synchronization and community detection," in 29th Annual Conference on Learning Theory, ser. Proceedings of Machine Learning Research, V. Feldman, A. Rakhlin, and O. Shamir, Eds., vol. 49. Columbia University, New York, New York, USA: PMLR, 23–26 Jun 2016, pp. 361–382. [Online]. Available: http://proceedings.mlr.press/v49/bandeira16.html
- [35] A. Yurtsever, J. A. Tropp, O. Fercoq, M. Udell, and V. Cevher, "Scalable semidefinite programming," arXiv preprint arXiv:1912.02949, 2019.
- [36] A. Yurtsever, M. Udell, J. A. Tropp, and V. Cevher, "Sketchy decisions: Convex low-rank matrix optimization with optimal storage," in *Proceedings of the 20th International Conference on Artificial Intelligence and Statistics, AISTATS 2017, 20-22 April 2017, Fort Lauderdale, FL, USA*, ser. Proceedings of Machine Learning Research, A. Singh and X. J. Zhu, Eds., vol. 54. PMLR, 2017, pp. 1188–1196. [Online]. Available: http://proceedings.mlr.press/v54/yurtsever17a.html

- [37] R. Kueng, H. Rauhut, and U. Terstiege, "Low rank matrix recovery from rank one measurements," *Applied and Computational Harmonic Analysis*, vol. 42, no. 1, pp. 88 – 116, 2017. [Online]. Available: http://www.sciencedirect. com/science/article/pii/S1063520315001037
- [38] D. Gross, F. Krahmer, and R. Kueng, "A partial derandomization of phaselift using spherical designs," J. Fourier Anal. Appl., vol. 21, 2015.
- [39] R. Kueng and D. Zhu, H. an, "Low rank matrix recovery from Clifford orbits," Oct. 2016.
- [40] E. J. Candès, X. Li, and M. Soltanolkotabi, "Phase retrieval from coded diffraction patterns," *Appl. Comput. Harmon. Anal.*, vol. 39, no. 2, pp. 277 – 299, 2015.
- [41] D. Gross, F. Krahmer, and R. Kueng, "Improved recovery guarantees for phase retrieval from coded diffraction patterns," *Applied and Computational Harmonic Analy*sis, vol. 42, no. 1, pp. 37–64, 2017.
- [42] V. Voroninski, "Quantum tomography from few full-rank observables," Sep. 2013.
- [43] R. Kueng, "Low rank matrix recovery from few orthonormal basis measurements," in *Sampling Theory and Applications (SampTA)*, 2015 International Conference on, May 2015, pp. 402–406.
- [44] T. Heinosaari, L. Mazzarella, and M. M. Wolf, "Quantum tomography under prior information." *Commun. Math. Phys.*, vol. 318, pp. 355–374, 2013.
- [45] E. J. Candes and X. Li, "Solving quadratic equations via PhaseLift when there are about as many equations as unknowns," *Foundations of Computational Mathematics*, 2014.
- [46] J. A. Tropp, "Convex recovery of a structured signal from independent random linear measurements," in *Sampling Theory, a Renaissance.* Springer, 2015, pp. 67–101.
- [47] J. Henriksson, T. J. Seok, J. Luo, K. Kwon, N. Quack, and M. C. Wu, "Digital silicon photonic mems phaseshifter," in 2018 International Conference on Optical MEMS and Nanophotonics (OMN), 2018, pp. 1–2.
- [48] N. Dhingra, J. Song, G. J. Saxena, E. K. Sharma, and B. M. A. Rahman, "Design of a compact low-loss phase shifter based on optical phase change material," *IEEE Photonics Technology Letters*, vol. 31, no. 21, pp. 1757– 1760, 2019.
- [49] J. Carolan, C. Harrold, C. Sparrow, E. Martín-López, N. J. Russell, J. W. Silverstone, P. J. Shadbolt, N. Matsuda, M. Oguma, M. Itoh, G. D. Marshall, M. G. Thompson, J. C. F. Matthews, T. Hashimoto, J. L. O'Brien, and A. Laing, "Universal linear optics," *Science*, vol. 349, no. 6249, pp. 711–716, 2015. [Online]. Available: http://science.sciencemag.org/content/349/6249/711
- [50] M. Reck, A. Zeilinger, H. J. Bernstein, and P. Bertani, "Experimental realization of any discrete unitary operator," *Phys. Rev. Lett.*, vol. 73, pp. 58–61, Jul 1994. [Online]. Available: https://link.aps.org/doi/10. 1103/PhysRevLett.73.58
- [51] C. K. Hong, Z. Y. Ou, and L. Mandel, "Measurement of subpicosecond time intervals between two photons by interference," *Physical Review Letters*, vol. 59, no. 18, pp. 2044–2046, 1987. [Online]. Available: https://link.aps.org/doi/10.1103/PhysRevLett.59.2044
- [52] K. Fan and A. J. Hoffman, "Some metric inequalities in the space of matrices," *Proc. Amer. Math. Soc.*, vol. 6, pp. 111–116, 1955. [Online]. Available: https: //doi.org/10.1090/S0002-9939-1955-0067841-7

- [53] S. v. d. Walt, S. C. Colbert, and G. Varoquaux, "The numpy array: A structure for efficient numerical computation," *Computing in Science Engineering*, vol. 13, no. 2, pp. 22–30, 2011.
- [54] S. Diamond and S. Boyd, "Cvxpy: A python-embedded modeling language for convex optimization," *SciRate*, 2016. [Online]. Available: https://scirate.com/arxiv/ 1603.00943
- [55] F. Perez and B. E. Granger, "Ipython: A system for interactive scientific computing," *Computing in Science Engineering*, vol. 9, no. 3, pp. 21–29, 2007.
- [56] J. D. Hunter, "Matplotlib: A 2d graphics environment," *Computing in Science Engineering*, vol. 9, no. 3, pp. 90– 95, 2007.
- [57] M. Waskom, O. Botvinnik, D. O'Kane, H. Paul, S. Lukauskas, D. C. Gemperline, T. Augspurger, Y. Halchenko, J. B. Cole, J. Warmenhoven, J. de Ruiter, C. Pye, S. Hoyer, J. Vanderplas, S. Villalba, G. Kunter, E. Quintero, P. Bachant, M. Martin, K. Meyer, A. Miles, Y. Ram, T. Yarkoni, M. Lee Williams, C. Evans, C. Fitzgerald, B. Fonnesbeck, A. Lee, and A. Qalieh, "mwaskom/seaborn: v0.8.1 (september 2017)," sep, 2017. [Online]. Available: https://doi.org/ 10.5281/zenodo.883859
- [58] W. McKinney, "Data structures for statistical computing in python," 2010, pp. 51–56. [Online]. Available: http://conference.scipy.org/proceedings/ scipy2010/mckinney.html
- [59] D. Suess, "pypllon: Characterising linear optical networks via phaselift," 2017. [Online]. Available: https://github.com/dseuss/pypllon
- [60] L. Demanet and P. Hand, "Stable optimizationless recovery from phaseless linear measurements," *Journal of Fourier Analysis and Applications*, vol. 20, no. 1, pp. 199– 221, 2014.
- [61] D. Mixon, "Short, fat matrices," blog, 2013. [Online]. Available: https://dustingmixon.wordpress.com/2013/03/19/ saving-phase-injectivity-and-stability-for-phase-retrieval/
- [62] S. Dirksen, G. Lecue, and H. Rauhut, "On the gap between restricted isometry properties and sparse recovery conditions," *IEEE Transactions on Information Theory*, vol. PP, no. 99, pp. 1–1, 2017.
- [63] F. Krahmer and Y. K. Liu, "Phase retrieval without small-ball probability assumptions," *IEEE Transactions* on Information Theory, vol. PP, no. 99, pp. 1–1, 2017.
- [64] R. Vershynin, "Introduction to the non-asymptotic analysis of random matrices," arXiv:1011.3027 [cs, math], 2010. [Online]. Available: http://arxiv.org/abs/ 1011.3027
- [65] Y. Gordon, On Milman's inequality and random subspaces which escape through a mesh in ℝⁿ. Berlin, Heidelberg: Springer Berlin Heidelberg, 1988, pp. 84–106. [Online]. Available: https://doi.org/10.1007/BFb0081737
- [66] S. Mendelson, "Learning without concentration," J. ACM, vol. 62, no. 3, pp. 21:1–21:25, Jun. 2015. [Online]. Available: http://doi.acm.org/10.1145/2699439
- [67] V. Koltchinskii and S. Mendelson, "Bounding the smallest singular value of a random matrix without concentration," *International Mathematics Research Notices*, vol. 2015, no. 23, pp. 12991–13008, 2015.
- [68] R. Horn and C. Johnson, *Topics in matrix analysis*. Cambridge University Press, Cambridge, 1991.

- [69] S. Foucart and H. Rauhut, A Mathematical Introduction to Compressive Sensing, ser. Applied and Numerical Harmonic Analysis. New York, NY: Springer New York, 2013. [Online]. Available: http://link.springer. com/10.1007/978-0-8176-4948-7
- [70] A. Scott, "Tight informationally complete quantum measurements." J. Phys. A-Math. Gen., vol. 39, pp. 13507– 13530, 2006.

Appendix A: Experimental Setup

1. Photon source

We used a Titanium:Sapphire laser (Coherent Chameleon) to generate to generate 140fs long pulses centred at 808nm with a repetition rate of 80MHz. A half-wave plate and a polarising beamsplitter (PBS) are used to attenuate the power. Next, a β -barium borate (BBO) crystal is used to perform second harmonic generation. Dichroic mirrors remove the remaining 808nm light and a 0.5mm thick Bismuth Triborate BiB₃O₆ (BiBO) crystal is used to perform spontaneous parametric down-conversion (SPDC) from the up-converted 404nm pulse. Down-converted photons are emitted in a cone at opening angle $\theta = 6^{\circ}$ and pass through a 3nm interference filter centered at 808nm. Light is collected from opposite points on the SPDC emission cone and coupled into polarisation maintaining fibres (PMF).

When either pair is connected directly to the detectors, the ratio between the coincidence detection rate and the single detection rate is $\sim 12\%$. Taking into account the detector efficiency, this translates to a heralding efficiency of around 24%.

2. Integrated Circuit

The silica-on-silicon integrated photonic chip was fabricated by the Nippon Telegraph and Telephone company (NTT) in Japan. Flame hydrolysis deposition followed by photolithographic and reactive ion etching was used to fabricate germanium doped silica (SiO2-GeO2) waveguides with dimensions $3.5\mu m \times 3.5\mu m$ with a silica cladding onto a silicon substrate. Thin-film Tantalum Nitride (Ta₂N) thermo-optic heaters were then fabricated on top of the circuit with dimensions $1.5mm \times 50\mu m$. The circuit is formed of a cascaded array of 30 directional couplers (each with a length of $500\mu m$) and 30 phase shifters designed to perform a universally reconfigurable transfer matrix on six waveguide modes.

The coupling losses have been estimated as ~ 9% per facet and the directional couplers at < 2.3%. The average loss fibre-to-fibre was measured to be ~ 42%. The device is actively cooled via a Peltier cooling unit.

Thermo-optic modulators are driven by electronic heater driver boards which can deliver up to 20V with 4.9mV resolution and current up to 100mA. These are then interfaced with a computer to set all the heaters to implement a given transfer matrix.

3. Photon Detectors

The detection system uses 6 SPADs (Perkin Elmer SPCM-AQRH-14), each with efficiencies 50 - 60%, a dark count rate of ~ 100Hz, timing jitter of ~ 350ps and a dead time of 32ns. A coincidence counting card time-tagging all simultaneous channels in a time window usually set to be around 2ns is used to register detection events. For each channel it is possible to set a specific time delay that is used by the counting card to compensate for the discrepancy in the signals arrival time introduced in the experiment by optical fibres, detectors, electronics and coaxial cables.

The detector efficiencies were estimated as follows. Light was injected into the top mode of the circuit and counts were collected for 100 Haar-random unitary configurations of the circuit. The set of relative efficiencies that minimised the sum of the total variation distances of the measured distributions to their targets was then used. Experimental counts are adjusted by these estimated relative efficiencies.

Appendix B: Two-photon Reconstruction

Since our goal is to test the PhaseLift characterisation technique, and not the performance of the optical chip, we compare the PhaseLift reconstructions against the reconstruction obtained with a different experimental technique. These reference reconstructions are obtained with a variant of the methods described in [16, 20]. For each matrix, $n \times n$ single photon data is recorded by routing the heralded single photons alternatively into each of the input mode k of the transfer matrix and recording the coincidence between each detector and the heralding signal. These provide us with the information about the modulus squared, $\rho_{jk}^2 = |M_{jk}|^2$, of the matrix elements. In particular, for each input mode, these counts are corrected with the detector efficiency calibration and divided by their cumulative sum to produce a normalised column of the matrix. 2-photon interference data is then collected to determine the phases of these matrix elements.

We estimate the phase of each component by following a similar approach to [16] that is based on the measurement of several HOM-dips [51]. To perform the HOM experiments, MZIs of the amplitude distribution stage, marked red in Fig. 3, are set to perform an identity transformation and both fibres carrying the photon pairs generated by the SPDC source are connected to input ports of the chip. For each pairwise combination of the input modes of our matrices, we record the twofold coincidences among our detectors while changing the time delay of a photon relative to the other via a motorised translation stage. The only exception regards the input combination into modes 4 an 5 that is not available in our setup. For each pair of input modes, prior to the matrix characterisation, we record a reference signal while implementing a balanced beam splitter on the device. As detailed later, this provides us with information about the position in the motorised scan when the two photons are indistinguishable as well as optical properties of the wavepackets.

In each two photon interference measurement, the coincidence counts as a function of delay are fit to the function:

$$f(\tau) = \left(1 - c_1 \exp\left[-((\tau - c_2)/c_3)^2\right] \operatorname{sinc}\left[(\tau - c_2)/c_6\right]\right) (c_4 \tau + c_5 + c_7 \tau^2)$$
(B1)

where τ is the time delay of the photon and $\{c_i\}$ fit parameters. The first term approximates the temporal envelope of a Gaussian photon subject to a top-hat filter and the second term adjusts for the decoupling resulting from the movement of the translation stage. The coefficient c_1 of this fit constitutes a bare visibility of the two photon interference later normalised by knowing the value of the reference dip.

The coefficients c_2 , c_3 , c_6 recorded from the reference dips are used as starting point to fit the signal obtained while characterising the matrices. When the estimated visibility of a signal is comparable with the noise level, we choose to constrain the parameters c_2 , c_3 , c_6 of the fit to those of the reference to prevent overfitting. Initial values for the coefficients c_1 , c_4 , c_5 , c_7 are originated by a few arithmetic combinations of the minimum, maximum and average of the dataset together with the values at the extremes of the scanning interval of the translation stage. Before proceeding to the determination of the matrix elements, the visibilities obtained by fitting Eq. (B1) are divided by the reference visibility to account for the partial-distinguishability of the photons generated by our source that in the different measurements ranged between from 0.965 and 0.98.

Following [16], we first determine the absolute values of the phases of all matrix elements with the following algorithm.

- 1. We assume that all the elements of the first row and of the first column of the matrix are real and positive.
- 2. By using all the input combinations of the form (1, k) with $1 < k \le n$ and all the outputs combinations (1, j) with $1 < j \le n$, we set the absolute values of the phase of the elements M_{jk} to be

$$|\phi_{jk}| = \arccos\left(-\frac{|M_{11}M_{jk}|^2 + |M_{1k}M_{j1}|^2}{2|M_{11}M_{jk}M_{1k}M_{j1}|}V_{1k,1j}\right) \in [0,\pi],$$
(B2)

where $V_{1k,1j}$ is the visibility observed injecting photons into the ports 1 and k and detecting photons at the output ports 1 and j.

The sign of the phases is then attributed with the following routines:

- 1. We impose that the phase of the element M_{22} is between 0 and π : $\phi_{22} = |\phi_{22}|$
- 2. For elements M_{j2} with $2 < j \leq n$, we attribute the following sign to the phase as determined by using the visibilities from the input combination (1, 2) with outputs combinations (2, j). In particular, once defined

$$\eta_{j2} = \arccos\left(-\frac{|M_{21}M_{j2}|^2 + |M_{22}M_{j1}|^2}{2|M_{21}M_{j2}M_{22}M_{j1}|}V_{12,1j}\right),\tag{B3}$$

we use η_{j2} to set the sign of ϕ_{j2} as

$$\operatorname{sign}[\phi_{j2}] = \operatorname{sign}\left[\left|\eta_{j2} - \arccos\left(\cos(\phi_{22} + |\phi_{j2}|)\right)\right| - \left|\eta_{j2} - \arccos\left(\cos(\phi_{22} - |\phi_{j2}|)\right)\right|\right]$$
(B4)

3. We then attribute the sign to each element phase ϕ_{jk} with $1 < j \le n$ and $2 < k \le n$ by using the visibilities from the input combination (2, k) with outputs combinations (1, j). In details, we set

$$\eta_{jk} = \arccos\left(-\frac{|M_{22}M_{jk}|^2 + |M_{2k}M_{j2}|^2}{2|M_{22}M_{jk}M_{2k}M_{j2}|}V_{2k,1j}\right),\tag{B5}$$

and determined ϕ_{jk} as

$$\phi_{jk} = |\phi_{jk}| \cdot \operatorname{sign}\left[\left|\eta_{jk} - \arccos\left(\cos(\phi_{j2} + |\phi_{jk}|)\right)\right| - \left|\eta_{jk} - \arccos\left(\cos(\phi_{j2} - |\phi_{jk}|)\right)\right|\right]$$
(B6)

Dimension n	2	3	5
Gaussian	20	30	40
RECR	6	31	39

The final matrix reconstruction, $M_{2\text{photon}}$, is obtained as the result of an optimisation protocol based on all the available observed data. The starting point of the optimisation is the transfer matrix obtained with the algorithm described so far. The cost function we chose to optimise is

$$F = \sqrt{\sum_{x=(a,b,c,d)} \left| V_x - \frac{\left| M_{ac} M_{bd} + M_{ad} M_{bc} \right|^2}{\left| M_{ac} M_{bd} \right|^2 + \left| M_{ad} M_{bc} \right|^2} \right|^2 w_x + \lambda \sqrt{0.5 \left\| M^{\dagger} . M - \mathbb{I} \right\|_2^2 + 0.5 \left\| M . M^{\dagger} - \mathbb{I} \right\|_2^2}, \tag{B7}$$

where x is an index that runs over all the experimentally measured visibilities V_x , with (a, b) being the input modes and (c, d) being the output modes. w_x are weights proportional to the number of counts contributing to the estimation of the different HOM interference signals; higher count rates, strongly dependent on the $|M_{2,2}M_{j,k}|^2 + |M_{2,k}M_{j,2}|^2$, lead to better resolved HOM fringes. I is the identity matrix of the appropriate size. λ is an empirical factor to weight the term of the cost function that enforces unitarity constraints against the part of the cost function that is based on experimental observation. We note that for the 5-dimensional matrices, x runs over 90 experimental observations while for 2- and 3- dimensional matrices the same number reduces to 1 and 9, respectively.

During the optimisation of F, the matrix elements are decomposed as $M_{jk} = \rho_{jk} \cdot \gamma_j \cdot \delta_k \cdot e^{i\phi_{jk}}$ where ρ_{jk} result from experimental single photon measurements and γ , δ , and ϕ are real valued variables. We performed 20 sequential optimisation steps alternatively optimising the phase degrees of freedom $\phi_{jk} \in (-\pi, \pi)$ or the losses degrees of freedom γ_j and δ_k . We note that some of the degrees of freedom of the matrix are redundant because of the symmetry of the cost function: the list includes the phases of the first row and first column elements and γ_1 .

1. PhaseLift reconstruction

As mentioned in the main text, we estimate the intensity measurements from single photon counting rates. After correcting for detector efficiency, all counting rates are scaled by a constant such that the resulting intensities obey $\sum_{j} I_j(\alpha^{(l)}) = 1$. The number of different input vector we injected into each characterised transfer matrix is reported in Table II. We provide a ready for use implementation of the PhaseLift convex program (6) as well as related algorithms in the open source library PYPLLON [59],

In an ideal experiment, M^{\sharp} would be unitary and, therefore, every row would have unit norm. However, due to loss in the characterised circuit as well as detector inefficiencies, the norm of each row is smaller than one. Since we cannot distinguish the two sources of loss in our current experimental setup, we cannot characterise the absolute photon loss in the circuit, but only the relative losses of the rows.

Raw data as well as the analysis scripts are available at https://github.com/dseuss/phaselift-paper.

Appendix C: Recovery guarantee for phase retrieval via PhaseLift

In this section, we provide the necessary background and convergence proofs for phase retrieval via the PhaseLift algorithm in a self-contained manner. This approach is designed to recover arbitrary vectors $x \in \mathbb{C}^n$ from noisy, phaseless measurements of the form

$$y_k = \left| \left\langle \boldsymbol{\alpha}_k, \boldsymbol{x} \right\rangle \right|^2 + \epsilon_k \tag{C1}$$

via solving the convex optimisation

$$\begin{array}{ll} \underset{\mathbf{Z}\in\mathbb{H}_{n}}{\text{minimize}} & \sum_{l=1}^{m} \left| \operatorname{Tr} \left((|\boldsymbol{\alpha}^{(l)}\rangle \langle \boldsymbol{\alpha}^{(l)} |) \mathbf{Z} \right) - y^{(l)} \right| \\ \text{subject to} & \mathbf{Z} \ge 0. \end{array} \tag{C2}$$

Here, \mathbb{H}_n denotes the set of hermitian $n \times n$ matrices. We focus on measurements $\alpha_1, \ldots, \alpha_m \in \mathbb{C}^n$ chosen independently from a distribution that obeys three conditions:

• Isotropy on \mathbb{C}^n :

$$\mathbb{E}\left[|\langle \boldsymbol{\alpha}, \boldsymbol{z} \rangle|^2\right] = C_I \|\boldsymbol{z}\|_{\ell_2}^2 \quad \forall \boldsymbol{z} \in \mathbb{C}^n.$$
(C3)

• Sub-Isotropy on \mathbb{H}_n :

$$\mathbb{E}\left[\langle \boldsymbol{\alpha} | \boldsymbol{Z} | \boldsymbol{\alpha} \rangle^2\right] \ge C_{SI} \| \boldsymbol{Z} \|_2^2 \quad \forall \boldsymbol{Z} \in \mathbb{H}_n$$
(C4)

• Sub-Gaussian tail behaviour: For every normalized $\boldsymbol{z} \in \mathbb{C}^n$ ($\|\boldsymbol{z}\|_{\ell_2} = 1$), $|\langle \boldsymbol{\alpha}, \boldsymbol{z} \rangle|$ is sub-Gaussian in the sense that its moments obey

$$\mathbb{E}\left[|\langle \boldsymbol{\alpha}, \boldsymbol{z} \rangle|^{2N}\right] \le C_{SG} N! \quad N \in \mathbb{N}.$$
(C5)

Proposition 4. The following measurement ensembles fulfil the three properties above:

1. Gaussian sampling scheme: $\boldsymbol{\alpha} \in \mathbb{C}^n$ is chosen from the standard complex normal distribution $\mathcal{N}(0, \frac{1}{2}\mathbb{I}) + i\mathcal{N}(0, \frac{1}{2}\mathbb{I})$. In this case

$$C_I = C_{SI} = C_{SG} = 1.$$

2. Uniform sampling scheme: $\alpha \in \mathbb{C}^n$ is a vector chosen uniformly from the complex unit sphere with radius \sqrt{n} . In this case

$$C_I = 1, \ C_{SI} = \frac{n}{n+1}, \ C_{SG} = \prod_{k=1}^{N-1} \frac{n}{n+k} \le 1.$$

3. (unnormalised) Randomly Erased Complex Rademacher (RECR) sampling scheme: with respect to a fixed (arbitrary) basis, the coefficients of $\alpha \in \mathbb{C}^n$ are chosen from the following distribution:

$$\alpha_{i} \sim \begin{cases} +1 & \text{with prob. } p/4 \\ +i & \text{with prob. } p/4 \\ 0 & \text{with prob. } 1-p \\ -i & \text{with prob. } p/4 \\ -1 & \text{with prob. } p/4 \end{cases}$$
(C6)

The constants depend on the erasure probability $1 - p \in [0, 1]$:

$$C_I = p, \ C_{SI} = p \min\{p, 1-p\}, \ C_{SG} = e^{\frac{3}{2}}.$$

The proof techniques developed here do not apply to the normalized RECR scheme presented in the main text. We comment on potential extension to this case in Appendix H.

We now turn to the problem of proving recovery guarantees for PhaseLift with inputs sampled from distributions satisfying the conditions stated above. The following statement is a substantial generalisation of existing results regarding phase retrieval from Gaussian and uniform measurements [45, 60]:

Theorem 5 (Theorem 1.3 in [45]). Suppose that m = Cn vectors $\alpha_1, \ldots, \alpha_m \in \mathbb{C}^n$ have been chosen independently at random from an ensemble that obeys the three properties (C3), (C4) and (C5). Then, with probability at least $1 - 3e^{-\gamma m}$, m noisy measurements of the form (C1) suffice to reconstruct any $\mathbf{x} \in \mathbb{C}^n$ via PhaseLift – the convex optimisation problem (C2). This reconstruction is stable in the sense that the minimizer \mathbf{X}^{\sharp} of Eq. (C2) is guaranteed to obey

$$\left\| \boldsymbol{X}^{\sharp} - |\boldsymbol{x}\rangle \langle \boldsymbol{x}| \right\|_{2} \leq \frac{C' \|\boldsymbol{\epsilon}\|_{\ell_{1}}}{m}.$$
 (C7)

Here, $\|\cdot\|_2$ denotes the Hilbert-Schmitt norm $\|\mathbf{Z}\|_2^2 = \operatorname{Tr}(\mathbf{Z}\mathbf{Z}^{\dagger})$, while C, C' and γ represent constants of sufficient size.

The constants C, C', γ implicitly depend on C_I, C_{SI}, C_{SG} in (C3), (C4), (C5) and can in principle be extracted from the proof. No attempt has been made to optimize them. Note that the demand on the number of measurements m in Theorem 5 scales linearly in the problem's dimension n. This is optimal up to the constant multiplicative factor C. Analytical bounds on this constant C are usually too pessimistic to be practical and it is widely believed that m = 4n - 4 such measurements are actually sufficient, that is C = 4 + o(n) [44]. We refer to [61] for further information about this topic.

We postpone the proof of this result to Appendix E in order to derive an error bound for the signal vector from Theorem 5. Recall that we obtain the recovered signal vector x^{\sharp} from the minimizer X^{\sharp} of Eq. (C2) by a eigenvalue decomposition. Let

$$\boldsymbol{X}^{\sharp} = \sum_{i} \lambda_{i} |\boldsymbol{x}_{i}\rangle \langle \boldsymbol{x}_{i}| \tag{C8}$$

with $\lambda_1 \geq \lambda_2 \ldots \geq \lambda_n$. Then, we set

$$\boldsymbol{x}^{\sharp} = \sqrt{\lambda_1} \boldsymbol{x}_1. \tag{C9}$$

In [45] it was shown that Eq. (C7) implies

$$\min_{0 \le \phi \le 2\pi} \| \boldsymbol{x}^{\sharp} - \mathrm{e}^{\mathrm{i}\phi} \boldsymbol{x} \|_{\ell_2} \le C'' \frac{\|\boldsymbol{\epsilon}\|_{\ell_1}}{m \| \boldsymbol{x} \|_{\ell_2}},\tag{C10}$$

where C'' again denotes an absolute constant.

Appendix D: Recovery guarantee for Protocol 2

Now, let us investigate the consequences of Theorem 5 to our problem of characterising linear optical networks. In Eq. (7), we have already underlined the similarity between the intensity measurements in our setup on one hand and the assumed measurements (C1) for the phase retrieval on the other hand. The input vector $\boldsymbol{\alpha}$ acts as a measurement vector and each row of the transfer matrix \boldsymbol{M}_j plays the role of a complex signal vector \boldsymbol{x} to be determined. Theorem 5 now allows for recovering these row vectors individually by means of the PhaseLift algorithm (C2). In order to meet the requirements for recovering the first row of \boldsymbol{M} using Theorem 5, we have to measure the intensities in the first output mode $I_1(\boldsymbol{\alpha}^{(l)})$ for m = Cn random coherent input states $|\boldsymbol{\alpha}^{(1)}\rangle, \ldots |\boldsymbol{\alpha}^{(m)}\rangle$ sampled from a distribution fulfilling the conditions (C3), (C4) and (C5). Said theorem then guarantees recovery of $\boldsymbol{M}_1 \in \mathbb{C}^n$ – the complex conjugate of the first row of \boldsymbol{M} with high probability by means of PhaseLift (C2).

Before we can move on to determine the remaining row vectors M_j $(2 \le j \le n)$ of M, it is important to point out that the recovery guarantee of Theorem 5 is *universal*: one instance of randomly chosen measurement vectors suffices to recover any vector $\boldsymbol{x} \in \mathbb{C}^n$. In our particular setting, this universality assures that a single choice of random coherent states $|\boldsymbol{\alpha}^{(1)}\rangle, \ldots, |\boldsymbol{\alpha}^{(m)}\rangle$ suffices to recover all row vectors M_j simultaneously. Putting everything together yields the following protocol:

Protocol 6 (Reconstruction of the transfer matrix M). Let M be an arbitrary $n \times n$ transfer matrix as defined in (1). In order to approximately recover it, sample m = Cn random coherent input states $|\alpha^{(1)}\rangle, \ldots, |\alpha^{(m)}\rangle$ from a distribution satisfying conditions (C3)–(C5) and measure the mn intensities

$$y_j^{(l)} = \left|\sum_i M_{j,i} \alpha_i^{(l)}\right|^2 + \epsilon_j^{(l)} \quad \forall 1 \le j \le n, \quad 1 \le l \le m,$$

where $\epsilon_j^{(l)}$ denotes the additive noise at detector site j when measuring the intensity resulting from input state $|\alpha^{(l)}\rangle$. For each $1 \leq j \leq n$, solve the semi-definite program

$$Z_{j}^{\sharp} = \underset{Z \in \mathbb{H}_{n}}{\operatorname{argmin}} \quad \sum_{l=1}^{m} \left| \operatorname{Tr} \left((|\boldsymbol{\alpha}^{l}\rangle \langle \boldsymbol{\alpha}^{(l)} |) Z \right) - y_{j}^{(l)} \right|$$

s.t. $Z \ge 0$ (D1)

and let \mathbf{M}_{j}^{\sharp} be the eigenvector of \mathbf{Z}_{j}^{\sharp} corresponding to its largest eigenvalue and rescaled to have length $\left\|\mathbf{M}_{j}^{\sharp}\right\|_{\ell_{2}} = \sqrt{\|\mathbf{Z}_{j}^{\sharp}\|_{\infty}}$. Then, the we estimate \mathbf{M} by

$$\boldsymbol{M}^{\sharp} = \begin{pmatrix} \boldsymbol{M}^{\sharp}_{1}^{\dagger} \\ \vdots \\ \boldsymbol{M}^{\sharp}_{n}^{\dagger} \end{pmatrix}.$$
(D2)

Note that Eq. (D2) simply amounts to stacking the separately recovered row vectors M_j^{\sharp} . The additional complex conjugation by taking the adjoint is due to the definition of M_j below Eq. (7).

Now, a simple extension of Theorem 5 yields a similar performance guarantee for Protocol 6. In order to succinctly state this result, we introduce some additional notation. Define the total noise at detector site j (measured in ℓ_1 -norm) to be

$$\epsilon_j^{\text{tot}} = \sum_{l=1}^m \left| \epsilon_j^{(l)} \right|$$

and the overall noise strength:

$$\epsilon^{\text{tot}} = \sqrt{\sum_{j=1}^{n} \epsilon_j^{\text{tot}^2}}.$$
(D3)

Corollary 7 (Performance guarantee for Protocol 6). The reconstruction M^{\sharp} of any transfer matrix M by means of Protocol 6 satisfies

$$\min_{\boldsymbol{\mu}:|\boldsymbol{\mu}_j|=1} \left\| \boldsymbol{M}^{\sharp} - \boldsymbol{D}(\boldsymbol{\mu}) \boldsymbol{M} \right\|_2 \le C' \frac{n \epsilon^{\text{tot}}}{m \nu}.$$
 (D4)

with high probability (i.e. with probability at least $1 - O(e^{-\gamma m})$). Here, C' is a constant of sufficient size and

$$\nu = \min_{1 \le j \le n} \|\boldsymbol{M}_j\|_{\ell_2}.$$
 (D5)

Recall that $D(\mu) = \text{diag}(\mu_1, \dots, \mu_n)$ with $|\mu_j| = 1$ are the row-phases of M unrecoverable from the measurements (2). Note that $\nu = 1$ for unitary transfer matrices and $\nu < 1$ if there is loss.

Proof. For any fixed row vector M_j ,

$$\min_{0 \le \phi \le 2\pi} \left\| \boldsymbol{M}_{j}^{\sharp} - e^{i\phi} \boldsymbol{M}_{j} \right\|_{\ell_{2}} \le C' n \min\left\{ \| \boldsymbol{M}_{j} \|_{\ell_{2}}, \frac{\epsilon_{j}^{\text{tot}}}{m \| \boldsymbol{M}_{j} \|_{\ell_{2}}} \right\}.$$
(D6)

follows directly from Theorem 5 and (C10), respectively. Universality (one choice of phaseless measurements allows for reconstructing any vector) moreover allows for applying this reconstruction guarantee to all n row vectors M_j simultaneously.

The total noise bound (D4) follows from the entry-wise definition of the Frobenius norm:

$$\begin{split} \min_{\boldsymbol{\mu}} \left\| \boldsymbol{M}^{\sharp} - \boldsymbol{D}(\boldsymbol{\mu}) \boldsymbol{M} \right\|_{2}^{2} &= \min_{0 \le \phi_{1}, \dots, \phi_{n} \le 2\pi} \sum_{j=1}^{n} \left\| \boldsymbol{M}_{j}^{\sharp} - e^{i\phi_{j}} \boldsymbol{M}_{j} \right\|_{\ell_{2}}^{2} \\ &= \sum_{j=1}^{n} \min_{0 \le \phi_{j} \le 2\pi} \left\| \boldsymbol{M}_{j}^{\sharp} - e^{i\phi_{j}} \boldsymbol{M}_{j} \right\|_{\ell_{2}}^{2} \\ &\le (C')^{2} n^{2} \sum_{j=1}^{n} \min \left\{ \| \boldsymbol{M}_{j} \|_{\ell_{2}}^{2}, \frac{\eta_{(j)}^{2}}{m^{2} \| \boldsymbol{M}_{j} \|_{\ell_{2}}^{2}} \right\} \\ &\le (C'n)^{2} \sum_{j=1}^{n} \frac{\eta_{j}^{2}}{m^{2} \| \boldsymbol{M}_{j} \|_{\ell_{2}}^{2}} \\ &\le \frac{(C'n)^{2}}{m^{2} \nu} \sum_{j=1}^{n} \eta_{j}^{2} \\ &= \left(C'n \frac{\eta^{\text{tot}}}{m \nu} \right)^{2}, \end{split}$$

Here, we have used (C10) for each summand in the third line. Taking the square root then yields the desired expression. \Box

Note that this formulation allows to treat the different output modes and their detector noise levels individually. In particular, we do not require a universal type of noise for all detectors, but allow for taking into account detector dependent noise of different quality (i.e. varying noise levels).

Appendix E: Proof of Theorem 5

Our analysis is inspired by Ref. [62] (who derived strong results for sparse vector recovery using similar assumptions) and Ref. [32] in the non-commutative setting. Moreover, Krahmer and Liu considered a real-valued version of the problem addressed here, see Ref. [63].

1. Mathematical preliminaries

Our analysis is based on two strong results about random matrix theory. First, the assumption of subgaussian tails (C5) implies strong bounds on the operator norm of matrices of the form $\sum_{k=1}^{m} |\alpha_k\rangle\langle\alpha_k|$:

Theorem 8 (Variant of Theorem 5.35 in [64]). Suppose that $\alpha_1, \ldots, \alpha_m$ are independent instances of a subgaussian random vector obeying (C5) with constant C_{SG} . Set

$$\tilde{\boldsymbol{H}} = \frac{1}{m} \sum_{k=1}^{m} \left(a_k | \boldsymbol{\alpha}_k \rangle \langle \boldsymbol{\alpha}_k | - \mathbb{E} \left[a_k | \boldsymbol{\alpha}_k \rangle \langle \boldsymbol{\alpha}_k | \right] \right),$$
(E1)

where $a_k \in \mathbb{C}$ and $|a_k| \leq 1$. Then,

$$\Pr\left[\|\tilde{\boldsymbol{H}}\|_{\infty} \ge t\right] \le \begin{cases} 2\exp\left(2\ln(3)n - \frac{mt^2}{8C_{SG}}\right) & 0 \le t \le 2C_{SG}\\ 2\exp\left(2\ln(3)n - \frac{m}{2}(t - C_{SG})\right) & t \ge 2C_{SG}. \end{cases}$$

The second result is a generalisation of "Gordon's escape through a mesh"-Theorem [65] (a random subspace avoids a subset provided the subset is small in some sense) that is due to Mendelson [66, 67], see also see also [46].

Theorem 9 (Mendelson's small ball method). Suppose that the measurement operator $\mathcal{A} : \mathbb{H}_n \to \mathbb{R}^m$ contains m independent copies \mathcal{A}_k of a random matrix $\mathcal{A} \in \mathbb{H}_n$, that is

$$\mathcal{A}(\boldsymbol{Z}) = \sum_{k=1}^{m} \operatorname{Tr}(\boldsymbol{A}_{k}\boldsymbol{Z}) \boldsymbol{e}_{k},$$
(E2)

and let $D \subset \mathbb{H}_n$. For $\xi > 0$ define

$$Q_{\xi}(D, \mathbf{A}) = \inf_{\mathbf{Z} \in D} \Pr\left[|\operatorname{Tr}(\mathbf{A}_{k}\mathbf{Z})| \ge \xi\right] \qquad (marginal \ tail \ function), \tag{E3}$$
$$W_{m}(D, \mathbf{A}) = 2\mathbb{E}\left[\sup_{\mathbf{Z} \in D} \operatorname{Tr}(\mathbf{Z}\mathbf{H})\right] \qquad (mean \ empirical \ width), \tag{E4}$$

where

$$\boldsymbol{H} = \frac{1}{\sqrt{m}} \sum_{k=1}^{m} \eta_k \boldsymbol{A}_k \tag{E5}$$

and the η_1, \ldots, η_m are independent Rademacher random variables. Then for any $\xi > 0$ and t > 0

$$\frac{1}{\sqrt{m}} \inf_{\mathbf{Z} \in D} \|\mathcal{A}(\mathbf{Z})\|_{\ell_1} \ge \xi \sqrt{m} Q_{2\xi}(D, \mathbf{A}) - W_m(D, \mathbf{A}) - \xi t$$
(E6)

with probability at least $1 - e^{-2t^2}$.

Note that the measurement operator introduced in Eq. (E2) is a shorthand notation for the linear measurements $y_k = \text{Tr} \mathbf{A}_k \mathbf{Z}$ with k = 1, ..., m. It maps the signal matrix \mathbf{Z} to the vector of (noiseless) measurement outcomes $\sum_k y_k \mathbf{e}_k$.

2. Convex geometry

This section summarizes several results presented in Ref. [32] and adapts them to the task at hand: phase retrieval. Compared to [32] the analysis presented here is somewhat more direct and exploits the positive semidefinite constraint in a different way.

Proposition 10. Let $S^{n^2-1} = \{ \mathbf{Z} \in \mathbb{H}_n : \|\mathbf{Z}\|_2 = 1 \}$ be the (Frobenius norm) unit sphere in \mathbb{H}_n and $\mathcal{B}_1 = \operatorname{conv} \{ \pm |\mathbf{x}\rangle \langle \mathbf{x}| : \mathbf{x} \in S^{n-1} \}$ denote the trace-norm ball. Define

$$D := \mathcal{S}^{d^2 - 1} \cap 3\mathcal{B}_1,\tag{E7}$$

and let $\mathcal{A}(\mathbf{Z}) = \sum_{k=1}^{m} \operatorname{Tr}(\mathbf{A}_k \mathbf{Z}) \mathbf{e}_k$ be a measurement operator that obeys

$$\frac{\tau}{m} \|\mathcal{A}(\mathbf{Z})\|_{\ell_1} \ge \|\mathbf{Z}\|_2 \quad \forall \mathbf{Z} \in D$$
(E8)

$$\|\frac{1}{\nu m}\sum_{k=1}^{m}\boldsymbol{A}_{k} - \mathbb{I}\|_{\infty} \leq \frac{1}{6}$$
(E9)

for some $\tau, \nu > 0$. Then, the following relation holds for any $\mathbf{Z} \ge 0$ and any $|\mathbf{x}\rangle\langle \mathbf{x}|$:

$$\|\boldsymbol{Z} - |\boldsymbol{x}\rangle \langle \boldsymbol{x}|\|_{2} \leq \frac{1}{m} \max\left\{\tau, \frac{6}{\nu}\right\} \|\mathcal{A}(\boldsymbol{Z} - |\boldsymbol{x}\rangle \langle \boldsymbol{x}|)\|_{\ell_{1}}.$$
(E10)

Proof. In the proof we will frequently use the decomposition $\mathbf{Z} = \mathbf{Z}_1 + \mathbf{Z}_c$ for \mathbf{Z} with eigenvalue decomposition $\mathbf{Z} = \sum_{k=1}^n \lambda_k |\mathbf{z}^{(k)}\rangle \langle \mathbf{z}^{(k)}|$. Then, $\mathbf{Z}_1 = \lambda_1 |\mathbf{z}^{(1)}\rangle \langle \mathbf{z}^{(1)}|$ is the leading rank-one component and $\mathbf{Z}_c = \mathbf{Z} - \mathbf{Z}_1$ is the "tail". Note that, in particular, $\mathbf{Z} = \mathbf{Z}_1$ if and only if \mathbf{Z} has unit rank. Fix $\mathbf{Z} \ge 0$ and $|\mathbf{x}\rangle \langle \mathbf{x}|$. Equation (E10) is invariant under re-scaling, so we may w.l.o.g. assume $\|\mathbf{Z} - |\mathbf{x}\rangle \langle \mathbf{x}\|\|_2 = 1$. We treat the following two cases separately:

$$I.) \quad \|(\boldsymbol{Z} - |\boldsymbol{x}\rangle \langle \boldsymbol{x}|)_1\|_1 \ge \frac{1}{2} \|(\boldsymbol{Z} - |\boldsymbol{x}\rangle \langle \boldsymbol{x}|)_c\|_1, \tag{E11}$$

II.)
$$\|(\boldsymbol{Z} - |\boldsymbol{x}\rangle\langle\boldsymbol{x}|)_1\|_1 < \frac{1}{2}\|(\boldsymbol{Z} - |\boldsymbol{x}\rangle\langle\boldsymbol{x}|)_c\|_1.$$
 (E12)

Note that I.) implies

$$\begin{aligned} \|\boldsymbol{Z} - |\boldsymbol{x}\rangle\!\langle \boldsymbol{x}\|_{1} &\leq \|(\boldsymbol{Z} - |\boldsymbol{x}\rangle\!\langle \boldsymbol{x}|)_{1}\|_{1} + \|(\boldsymbol{Z} - |\boldsymbol{x}\rangle\!\langle \boldsymbol{x}|)_{c}\|_{1} \leq 3\|(\boldsymbol{Z} - |\boldsymbol{x}\rangle\!\langle \boldsymbol{x}|)_{1}\|_{1} \\ &= 3\|(\boldsymbol{Z} - |\boldsymbol{x}\rangle\!\langle \boldsymbol{x}|)_{1}\|_{2} \leq 3\|\boldsymbol{Z} - |\boldsymbol{x}\rangle\!\langle \boldsymbol{x}\|_{2} = 3 \end{aligned}$$

which in turn implies that $Z - |x\rangle\langle x|$ is contained in $3\mathcal{B}_1$. Thus, (E8) is applicable and yields

$$\|oldsymbol{Z}-|oldsymbol{x}
angle\|_2\leqrac{ au}{m}\|oldsymbol{\mathcal{A}}(oldsymbol{Z}-|oldsymbol{x}
angle)\|_{\ell_1}$$

which establishes Eq. (E10) for case I in (E11).

For the second case, we use a consequence of von Neumann's trace inequality, see e.g. [68, Theorem 7.4.9.1]: Let A, B be matrices with singular values $\sigma_k(A), \sigma_k(B)$ arranged in non-increasing order. Then

$$\|oldsymbol{A}-oldsymbol{B}\|_1 \geq \sum_{k=1}^d |\sigma_k(oldsymbol{A})-\sigma_k(oldsymbol{B})|$$

This relation implies

$$\begin{split} \|\boldsymbol{Z}\|_{1} = & \||\boldsymbol{x}\rangle\!\langle \boldsymbol{x}| - (|\boldsymbol{x}\rangle\!\langle \boldsymbol{x}| - \boldsymbol{Z})\|_{1} \geq \sum_{k=1}^{d} |\sigma_{k}(|\boldsymbol{x}\rangle\!\langle \boldsymbol{x}|) - \sigma_{k}(|\boldsymbol{x}\rangle\!\langle \boldsymbol{x}| - \boldsymbol{Z})| \\ \geq & \sigma_{1}(|\boldsymbol{x}\rangle\!\langle \boldsymbol{x}|) - \sigma_{1}(|\boldsymbol{x}\rangle\!\langle \boldsymbol{x}| - \boldsymbol{Z}) + \sum_{k=2}^{d} \sigma_{k}(|\boldsymbol{x}\rangle\!\langle \boldsymbol{x}| - \boldsymbol{Z}) \\ = & \||\boldsymbol{x}\rangle\!\langle \boldsymbol{x}\|\|_{1} - \|(|\boldsymbol{x}\rangle\!\langle \boldsymbol{x}| - \boldsymbol{Z})_{1}\|_{1} + \|(|\boldsymbol{x}\rangle\!\langle \boldsymbol{x}| - \boldsymbol{Z})_{c}\|_{1} \\ > & \||\boldsymbol{x}\rangle\!\langle \boldsymbol{x}\|\|_{1} + \frac{1}{2}\|(|\boldsymbol{x}\rangle\!\langle \boldsymbol{x}| - \boldsymbol{Z})_{c}\|_{1}, \end{split}$$

where the last inequality follows from (E12). Consequently,

$$\begin{aligned} \||\boldsymbol{x}\rangle\langle\boldsymbol{x}| - \boldsymbol{Z}\|_{1} &= \|(|\boldsymbol{x}\rangle\langle\boldsymbol{x}| - \boldsymbol{Z})_{1}\|_{1} + \|(|\boldsymbol{x}\rangle\langle\boldsymbol{x}| - \boldsymbol{Z})_{c}\|_{1} \leq \frac{3}{2}\|(|\boldsymbol{x}\rangle\langle\boldsymbol{x}| - \boldsymbol{Z})_{c}\|_{1} \\ &< 3\left(\|\boldsymbol{Z}\|_{1} - \||\boldsymbol{x}\rangle\langle\boldsymbol{x}|\|_{1}\right). \end{aligned} \tag{E13}$$

Now, positive semidefiniteness of both Z and $|x\rangle\langle x|$ together with assumption (E9) implies

$$\begin{split} \|\boldsymbol{Z}\|_{1} - \||\boldsymbol{x}\rangle\langle\boldsymbol{x}|\|_{1} = \operatorname{Tr}(\boldsymbol{Z} - |\boldsymbol{x}\rangle\langle\boldsymbol{x}|) &= \operatorname{Tr}\left(\mathbb{I}\left(\boldsymbol{Z} - |\boldsymbol{x}\rangle\langle\boldsymbol{x}|\right)\right) \\ &= \operatorname{Tr}\left(\left(\mathbb{I} - \frac{1}{\nu m}\sum_{k=1}^{m}A_{k}\right)\boldsymbol{Z} - |\boldsymbol{x}\rangle\langle\boldsymbol{x}|\right) + \frac{1}{\nu m}\sum_{k=1}^{m}\operatorname{Tr}\left(A_{k}(\boldsymbol{Z} - |\boldsymbol{x}\rangle\langle\boldsymbol{x}|)\right) \\ &\leq \left\|\mathbb{I} - \frac{1}{\nu m}\sum_{k=1}^{m}A_{k}\right\|_{\infty}\|\boldsymbol{Z} - |\boldsymbol{x}\rangle\langle\boldsymbol{x}|\|_{1} + \frac{1}{\nu m}\|\mathcal{A}(|\boldsymbol{x}\rangle\langle\boldsymbol{x}| - \boldsymbol{Z})\|_{\ell_{1}} \\ &\leq \frac{1}{6}\|\boldsymbol{Z} - |\boldsymbol{x}\rangle\langle\boldsymbol{x}|\|_{1} + \frac{1}{\nu m}\|\mathcal{A}(|\boldsymbol{x}\rangle\langle\boldsymbol{x}| - \boldsymbol{Z})\|_{\ell_{1}}. \end{split}$$

Inserting this into (E13) yields

$$\||oldsymbol{x}oldsymbol{x}|-oldsymbol{Z}\|_1 < rac{1}{2}\||oldsymbol{x}oldsymbol{x}|-oldsymbol{Z}\|_1 + rac{3}{
u m}\|\mathcal{A}(|oldsymbol{x}oldsymbol{x}|-oldsymbol{Z})\|_{\ell_1}$$

which implies the claim for case II in (E12).

Proposition 11. Under the assumptions of Theorem 5, the measurement operator

$$\mathcal{A}(\boldsymbol{Z}) = \sum_{k} \operatorname{Tr}\left(|\boldsymbol{a}_{k}\rangle\langle\boldsymbol{a}_{k}|\boldsymbol{Z}\right)\boldsymbol{e}_{k}$$
(E14)

obeys both condition (E8) and (E9) with probability at least $1 - 3e^{-\gamma m}$, provided that C > 1 is sufficiently large.

We postpone the proof of this statement to Appendix F and directly derive Theorem 5 – which constitutes the main theoretical achievement of this work – from this statement.

Proof of Theorem 5. Proposition 11 implies that a measurement operator (E14) containing $m \ge Cn$ measurements sampled from a distribution satisfying (C3), (C4) and (C5) meets the requirements of Proposition 10 with probability at least $1 - 3e^{-\gamma m}$. Conditioned on this event, we have

$$\|\boldsymbol{Z} - |\boldsymbol{x}\rangle\!\langle \boldsymbol{x}\|\|_{2} \le \frac{C'}{2m} \|\mathcal{A}(\boldsymbol{Z} - |\boldsymbol{x}\rangle\!\langle \boldsymbol{x}|)\|_{\ell_{1}} \quad \forall \boldsymbol{Z} \ge 0, \; \forall \boldsymbol{x} \in \mathbb{C}^{n},$$
(E15)

where $C' = 2 \max \{\tau, 6/\nu\}$. Now, suppose that we want to reconstruct a particular \boldsymbol{x} from noisy measurements of the form $\boldsymbol{y} = \mathcal{A}(|\boldsymbol{x}\rangle\langle\boldsymbol{x}|) + \boldsymbol{\epsilon}$. Then Eq. (E15) implies

$$\|\boldsymbol{Z} - |\boldsymbol{x}\rangle \langle \boldsymbol{x}|\|_2 \leq \frac{C'}{2m} \|\mathcal{A}(\boldsymbol{Z}) - \boldsymbol{y} + \boldsymbol{\epsilon}\|_{\ell_1} \leq \frac{C'}{2m} \left(\|\boldsymbol{\epsilon}\|_{\ell_1} + \|\mathcal{A}(\boldsymbol{Z}) - \boldsymbol{y}\|_{\ell_1}\right) \quad \forall \boldsymbol{Z} \geq 0.$$

PhaseLift – the convex optimisation problem (6) – minimizes the right hand side of this bound over all $Z \ge 0$. Since $Z = |x\rangle\langle x|$ is a feasible point of this optimisation, we can conclude that the minimizer Z^{\sharp} obeys

$$\|\mathcal{A}(oldsymbol{Z}^{\sharp})-oldsymbol{y}\|_{\ell_1}\leq \|\mathcal{A}(|oldsymbol{x}
angleoldsymbol{x}|)-oldsymbol{y}\|_{\ell_1}=\|oldsymbol{\epsilon}\|_\ell$$

which yields the bound presented in (C7).

Appendix F: Proof of Proposition 11

Lemma 12 (Bound on the marginal tail function). Let D be the set introduced in (E7) and let $\mathbf{A} = |\mathbf{a}\rangle\langle\mathbf{a}|$, where \mathbf{a} satisfies (C4) and (C5). Then, the marginal tail function (E3) obeys

$$Q_{\xi}(D, \mathbf{A}) \ge C_Q \left(1 - \frac{\xi^2}{C_{SI}}\right)^2 \quad \forall 0 \le \xi \le \sqrt{C_{SI}},$$

where $C_Q > 0$ is a sufficiently small constant.

Proof. Fix $Z \in D$, then $||Z||_2 = 1$ by definition of D. Note that sub-isotropy (C4) and the Paley-Zygmund inequality imply for any $\xi \in [0, 1]$

$$\Pr\left[|\langle \boldsymbol{a} | \boldsymbol{Z} | \boldsymbol{a} \rangle| \geq \xi\right] \geq \Pr\left[\langle \boldsymbol{a} | \boldsymbol{Z} | \boldsymbol{a} \rangle^2 \geq \frac{\xi^2}{C_{SI}} \mathbb{E}\left[\langle \boldsymbol{a} | \boldsymbol{Z} | \boldsymbol{a} \rangle^2\right]\right] \geq \left(1 - \frac{\xi^2}{C_{SI}}\right)^2 \frac{\mathbb{E}\left[\langle \boldsymbol{a} | \boldsymbol{Z} | \boldsymbol{a} \rangle^2\right]^2}{\mathbb{E}\left[\langle \boldsymbol{a} | \boldsymbol{Z} | \boldsymbol{a} \rangle^4\right]}.$$

Sub-isotropy ensures that the numerator is lower bounded by $C_{SI}^2 || \mathbf{Z} ||_2^4 = C_{SI}^2$. In order to derive an upper bound on the denominator, we use the constraint $|| \mathbf{Z} ||_1 \leq 3$ for any $\mathbf{Z} \in D$ together with the subgaussian tail behavior (C5) of \boldsymbol{a} . Insert an eigenvalue decomposition $\mathbf{Z} = \sum_{i=1}^n \lambda_i |\mathbf{z}^{(i)}| \langle \mathbf{z}^{(i)} |$ (with $\lambda_i \in \mathbb{R}$ and $\mathbf{z}^{(i)} \in S^{n-1}$) and note

$$\mathbb{E}\left[\langle \boldsymbol{a}|\boldsymbol{Z}|\boldsymbol{a}\rangle^{4}\right] \leq \sum_{i_{1},i_{2},i_{3},i_{4}=1}^{n} |\lambda_{i_{1}}\lambda_{i_{2}}\lambda_{i_{3}}\lambda_{i_{4}}|\mathbb{E}\left[\prod_{k=1}^{4} |\langle \boldsymbol{a},\boldsymbol{z}^{(i_{k})}\rangle|^{2}\right].$$
(F1)

Now fix $\boldsymbol{z}^{(i_1)}, \ldots, \boldsymbol{z}^{(i_4)}$ and use a combination of the AM-GM inequality and the fundamental relation between ℓ_p -norms $(\|\boldsymbol{v}\|_{\ell_1} \leq k^{1-\frac{1}{k}} \|\boldsymbol{v}\|_{\ell_k}$ for $v \in \mathbb{R}^k)$ to conclude

$$\mathbb{E}\left[\prod_{k=1}^{4} |\langle \boldsymbol{a}, \boldsymbol{z}^{(i_k)} \rangle|^2\right] \leq \frac{1}{4} \sum_{k=1}^{4} \mathbb{E}\left[|\langle \boldsymbol{a}, \boldsymbol{z}^{(i_k)} \rangle|^8\right] \leq C_{SG} 4!,$$

where the last inequality follows from condition (C5). Consequently,

$$\mathbb{E}\left[\langle \boldsymbol{a}|\boldsymbol{Z}|\boldsymbol{a}\rangle^{4}\right] \leq C_{SG}4! \sum_{i_{1},i_{2},i_{3},i_{4}} |\lambda_{i_{1}}\lambda_{i_{2}}\lambda_{i_{3}}\lambda_{i_{4}}| = 24C_{SG}\|\boldsymbol{Z}\|_{1}^{4} \leq 24 * 3^{4}C_{SG},$$

because $Z \in D$ implies $||Z||_1 \leq 3$. In summary,

$$\Pr\left[|\langle \boldsymbol{a}|\boldsymbol{Z}|\boldsymbol{a}\rangle| \geq \xi\right] \geq \left(1 - \frac{\xi^2}{C_{SI}}\right)^2 \frac{\mathbb{E}\left[\langle \boldsymbol{a}|\boldsymbol{Z}|\boldsymbol{a}\rangle^2\right]^2}{\mathbb{E}\left[\langle \boldsymbol{a}|\boldsymbol{Z}|\boldsymbol{a}\rangle^4\right]} \geq \left(1 - \frac{\xi^2}{C_{SI}}\right)^2 \frac{C_{SI}^2}{1944C_{SG}}$$

and the bound on $Q_{\xi}(D, \mathbf{A})$ with $C_Q = \frac{C_{SI}^2}{1944C_{SG}}$ follows from the fact that this lower bound holds for any $\mathbf{Z} \in D$. \Box

Lemma 13 (Bound on the mean empirical width). Let D be the set introduced in (E7) and let $H = \frac{1}{\sqrt{m}} \sum_{k=1}^{m} \eta_k |\alpha_k\rangle \langle \alpha_k |$, where each α_k is subexponential in the sense of (C5) and $m \geq \frac{2 \ln(3)}{C_{SG}} n$. Then there exists a constant $C_W > 0$ such that

$$W_m(D, \mathbf{A}) \le C_W \sqrt{n}$$

Proof. Note that by construction $D \subset 3\mathcal{B}_1$ and consequently

$$W_m(D, \boldsymbol{A}) = 2\mathbb{E}\left[\sup_{\boldsymbol{Z}\in D} \operatorname{Tr}(\boldsymbol{Z}\boldsymbol{H})\right] \le 6\mathbb{E}\left[\sup_{\boldsymbol{Z}\in\mathcal{B}_1} \operatorname{Tr}(\boldsymbol{Z}\boldsymbol{H})\right] = 6\mathbb{E}\left[\|\boldsymbol{H}\|_{\infty}\right],\tag{F2}$$

where the last equality follows from the duality of trace and operator norm. Now note that $\tilde{H} = \sqrt{m}H$ is of the form (E1), where each a_k is an independent Rademacher random variable. Theorem 8 thus implies

$$\Pr\left[\|\boldsymbol{H}\|_{\infty} \ge t\right] \le \begin{cases} 2 \times 9^{n} \exp\left(-\frac{t^{2}}{8C_{SG}}\right) & t \le 2C_{SG}\sqrt{m}, \\ 2 \times 9^{n} \exp\left(-\frac{\sqrt{m}}{2}\left(t - C_{SG}\sqrt{m}\right)\right) & t \ge 2C_{SG}\sqrt{m} \end{cases}$$
(F3)

and we can bound $\mathbb{E}[\|\boldsymbol{H}\|_{\infty}]$ by using the absolute moment formula, see e.g. [69, Propostion 7.1], and bounding the effect of the tails via (F3). To this end, we split the real line into three intervals $[0, c\sqrt{n}], [c\sqrt{n}, 2C_{SG}\sqrt{m}], [2C_{SG}\sqrt{m}, \infty[$, where c is a constant that we fix later:

$$\mathbb{E}\left[\|\boldsymbol{H}\|_{\infty}\right] = \int_{0}^{\infty} \Pr\left[\|\boldsymbol{H}\|_{\infty} \ge t\right] \mathrm{d}t$$

$$\leq \int_{0}^{c\sqrt{n}} 1\mathrm{d}t + 2 \times 9^{n} \left(\int_{c\sqrt{n}}^{2C_{SG}\sqrt{m}} 2\exp\left(-\frac{t^{2}}{8C_{SG}}\right) \mathrm{d}t + \mathrm{e}^{\frac{mC_{SG}}{2}} \int_{2C_{SG}\sqrt{m}}^{\infty} \exp\left(-\frac{\sqrt{m}t}{2}\right) \mathrm{d}t\right)$$

$$\leq c\sqrt{n} + 2 \times 9^{n} \left(\int_{c\sqrt{n}}^{2C_{SG}\sqrt{m}} \exp\left(-\frac{t^{2}}{8C_{SG}}\right) \mathrm{d}t + \frac{2}{\sqrt{m}} \mathrm{e}^{-\frac{C_{SG}m}{2}}\right).$$

For the remaining Gauss integral, we use $\frac{t}{c\sqrt{n}} \ge 1 \ \forall t \ge c\sqrt{n}$ to conclude

$$\int_{c\sqrt{n}}^{2C_{SG}\sqrt{m}} \exp\left(-\frac{t^2}{8C_{SG}}\right) \mathrm{d}t \le \int_{c\sqrt{n}}^{\infty} \frac{t}{c\sqrt{n}} \exp\left(-\frac{t^2}{8C_{SG}}\right) \mathrm{d}t = \frac{8C_{SG}}{c\sqrt{n}} \exp\left(-\frac{c^2n}{8C_{SG}}\right)$$

Now, fixing $c = 4\sqrt{\ln(3)C_{SG}}$ assures $\exp\left(-\frac{c^2n}{8C_{SG}}\right) = 9^{-n}$ and consequently

$$\mathbb{E}\left[\|\boldsymbol{H}\|_{\infty}\right] \leq 4\sqrt{\ln(3)C_{SG}n} + \frac{4\sqrt{C_{SG}}}{\sqrt{\ln(3)n}} + \frac{4}{\sqrt{m}}e^{2\ln(3)n - C_{SG}m}$$
$$\leq 4\sqrt{C_{SG}}\left(\sqrt{\ln(3)n} + \frac{2}{\sqrt{\ln(3)n}}\right) \leq 12\sqrt{\ln(3)C_{SG}n}$$

where the second inequality follows from $m \geq \frac{2 \ln(3)}{C_{SG}}n$. Inserting this bound into (F2) yields the claim with $C_W = 72\sqrt{\ln(3)C_{SG}}$.

Now we are ready to apply Mendelson's small ball method (E6). For *D* defined in (E7) and measurements $A_k = |\alpha_k\rangle\langle\alpha_k|$ with α_k obeying (C4) and (C5) the bounds from the previous Lemmas imply

$$\frac{1}{\sqrt{m}} \inf_{\mathbf{Z} \in D} \|\mathcal{A}(\mathbf{Z})\|_{\ell_1} \ge \xi \sqrt{m} C_Q \left(1 - \frac{4\xi^2}{C_{SI}}\right)^2 - 2C_W \sqrt{n} - \xi t \quad \forall \xi \in (0, 1/\sqrt{C_{SI}}), \forall t \ge 0$$

with probability at least $1 - e^{-2t^2}$. We choose $\xi = \sqrt{C_{SI}}/4$ and $t = \gamma_1 \sqrt{m}$, where $\gamma_1 = \frac{9C_Q}{32}$ and obtain with probability at least $1 - \exp(-2\gamma_1 m)$:

$$\frac{1}{\sqrt{m}} \inf_{\mathbf{Z} \in D} \|\mathcal{A}(\mathbf{Z})\|_{\ell_1} \ge \frac{9C_Q\sqrt{C_{SI}}}{64}\sqrt{m} - C_W\sqrt{n} - \frac{\sqrt{C_{SI}}}{4}\frac{9C_Q}{32}\sqrt{m} \\ = C_W \left(\frac{9C_Q\sqrt{C_{SI}}}{128C_W}\sqrt{m} - \sqrt{n}\right).$$

Setting m = Cn with $C = \left(\frac{256C_W}{9C_Q\sqrt{C_l}}\right)^2$ implies

$$\frac{1}{\sqrt{m}} \inf_{\boldsymbol{Z} \in D} \| \mathcal{A}(\boldsymbol{Z}) \|_{\ell_1} \ge 2C_W \sqrt{n} = \frac{2C_W}{\sqrt{C}} \sqrt{m}$$

with probability at least $1 - e^{-2\gamma_1 m}$. For $\tau = \frac{2C_W}{\sqrt{C}}$, the first claim in Proposition 11 follows from rearranging this expression and using $\|\mathbf{Z}\|_2 = 1$ for all $\mathbf{Z} \in D$.

Let us now move on to establishing the second statement (E9): Isotropy (C3) implies

$$\frac{1}{C_{I}m}\sum_{k=1}^{m}|\boldsymbol{\alpha}_{k}\rangle\langle\boldsymbol{\alpha}_{k}|-\mathbb{I}=\frac{1}{C_{SG}m}\sum_{k=1}^{m}(|\boldsymbol{\alpha}_{k}\rangle\langle\boldsymbol{\alpha}_{k}|-\mathbb{E}\left[|\boldsymbol{\alpha}_{k}\rangle\langle\boldsymbol{\alpha}_{k}|\right])$$

and each α_k has subgaussian tails by assumption (C5). Thus, Theorem 8 is applicable and setting $t = \min\left\{\frac{1}{6}, 2C_{SG}\right\}$ yields

$$\Pr\left[\left\|\frac{1}{C_I m}\sum_{k=1}^m |\boldsymbol{\alpha}_k\rangle\!\langle \boldsymbol{\alpha}_k| - \mathbb{I}\right\|_{\infty} \ge \frac{1}{6}\right] \le 2\exp\left(2\ln(3)n - \frac{C_I m\min\left\{1/6, 2C_{SG}\right\}}{8C_{SG}}\right) \le 2\exp\left(-\gamma_2 m\right),$$

where the second inequality follows from $m \ge Cn$, provided that C is sufficiently large. Finally, we use the union bound for the overall probability of failure and set $\gamma := \min \{2\gamma_1, \gamma_2\}$.

Appendix G: Proof of Proposition 4

We now proof the crucial properties (C3)-(C5) for the different measurement ensembles from Proposition 4.

1. The Gaussian sampling scheme

Let $\boldsymbol{\alpha} \in \mathbb{C}^n$ be a standard (complex) Gaussian vector and fix any $\boldsymbol{z} \in \mathbb{C}^n$. Then, the random variable $\langle \boldsymbol{\alpha}, \boldsymbol{z} \rangle$ is an instance of a standard (complex normal) random variable $a = \frac{\|\boldsymbol{z}\|_{\ell_2}}{\sqrt{2}} (a_R + ia_I)$ with $a_R, a_I \sim \mathcal{N}(0, 1)$. In turn, $|a|^2 = \frac{\|\boldsymbol{z}\|_{\ell_2}^2}{2} (a_R^2 + a_I^2)$ is a re-scaled version of a χ^2 -distributed random variable with two degrees of freeom. The moments of such a random variable are well-known and we obtain

$$\mathbb{E}(|\langle \boldsymbol{\alpha}, \boldsymbol{z} \rangle|^{2N}) = \left(\frac{\|\boldsymbol{z}\|_{\ell_2}}{\sqrt{2}}\right)^N \times 2^N N! = \|\boldsymbol{z}\|_{\ell_2}^N N! .$$
(G1)

From this, we can readily infer $C_{SG} = 1$, and the special case N = 1 yields $C_I = 1$.

For the remaining expression, use an eigenvalue decomposition $\mathbf{Z} = \sum_{k=1}^{d} \zeta_k |\mathbf{z}^{(k)}\rangle \langle \mathbf{z}^{(k)}|$ (with normalized eigenvectors $\mathbf{z}^{(k)} \in \mathbb{C}^n$) and note that the random variables $|\langle \mathbf{a}, \mathbf{z}^{(1)} \rangle|, \ldots, |\langle \mathbf{a}, \mathbf{z}^{(n)} \rangle|$ are independently distributed and obey Eq. (G1). Consequently:

$$\mathbb{E}\left[\operatorname{Tr}\left(\boldsymbol{A}\boldsymbol{Z}\right)^{2}\right] = \mathbb{E}\left[\left(\sum_{k=1}^{d} \zeta_{k} |\langle \boldsymbol{\alpha}, \boldsymbol{z}^{(k)} \rangle|^{2}\right)^{2}\right]$$
$$= \sum_{k \neq l} \zeta_{k} \zeta_{l} \mathbb{E}\left[|\langle \boldsymbol{\alpha}, \boldsymbol{z}^{(k)} \rangle|^{2}\right] \mathbb{E}\left[|\langle \boldsymbol{a}, \boldsymbol{z}^{(l)} \rangle|^{2}\right] + \sum_{k=1}^{d} \zeta_{k}^{2} \mathbb{E}\left[|\langle \boldsymbol{a}, \boldsymbol{z}^{(k)} \rangle|^{4}\right]$$
$$= \sum_{k \neq l} \zeta_{k} \zeta_{l} \|\boldsymbol{z}^{(k)}\|_{\ell_{2}}^{2} \|\boldsymbol{z}^{(l)}\|_{\ell_{2}}^{2} + 2\sum_{k=1}^{d} \zeta_{k}^{2} \|\boldsymbol{z}^{(k)}\|_{\ell_{2}}^{4} = \sum_{k,l=1}^{d} \zeta_{k} \zeta_{l} + 2\sum_{k=1}^{d} \zeta_{k}^{2}$$
$$= \operatorname{Tr}(\boldsymbol{Z})^{2} + \operatorname{Tr}(\boldsymbol{Z}^{2}) \geq \|\boldsymbol{Z}\|_{2}^{2},$$

which implies $C_{SI} = 1$.

2. The uniform sampling scheme

Here, α is chosen uniformly from the complex sphere with radius \sqrt{n} . This in turn implies that the distribution of $\alpha \in \mathbb{C}^n$ is invariant under arbitrary unitary transformations. Techniques from representation theory – more precisely: Schur's Lemma – then imply

$$\mathbb{E}\left[\left(|\boldsymbol{\alpha}\rangle\!\langle\boldsymbol{\alpha}|\right)^{\otimes N}\right] = n^N \binom{n+N-1}{N}^{-1} \boldsymbol{P}_{\vee^N},\tag{G2}$$

see e.g. [70, Lemma 1]. Here, \mathbf{P}_{\vee^N} , denotes the projector onto the totally symmetric subspace $\bigvee^N \subset (\mathbb{C}^n)^{\otimes N}$. Note that $(|\mathbf{z}\rangle\langle \mathbf{z}|)^{\otimes N} \in \bigvee^N$ and, moreover $2\mathrm{tr}(\mathbf{P}_{\vee^2}\mathbf{Z}^2) = \|\mathbf{Z}\|_2^2 + \mathrm{tr}(\mathbf{Z})^2$ for any matrix \mathbf{Z} , see e.g. [39, Lemma 17]. Consequently,

$$\begin{split} \mathbb{E}\left[|\langle \boldsymbol{\alpha}, \boldsymbol{z} \rangle|^2\right] &= \operatorname{tr}\left(|\boldsymbol{z}\rangle\langle \boldsymbol{z}| \mathbb{E}\left[|\boldsymbol{\alpha}\rangle\langle \boldsymbol{\alpha}|\right]\right) = \operatorname{tr}\left(|\boldsymbol{z}\rangle\langle \boldsymbol{z}|\mathbb{I}\right) = \|\boldsymbol{z}\|_{\ell_2}^2,\\ \mathbb{E}\left[\langle \boldsymbol{\alpha}|\boldsymbol{Z}|\boldsymbol{\alpha}\rangle^2\right] &= \operatorname{Tr}\left(\mathbb{E}\left[(|\boldsymbol{\alpha}\rangle\langle \boldsymbol{\alpha}|)^{\otimes 2}\right] \boldsymbol{Z}^{\otimes 2}\right) = \frac{n}{n+1}\left(\|\boldsymbol{Z}\|_2^2 + \operatorname{tr}(\boldsymbol{Z})^2\right) \geq \frac{n}{n+1}\|\boldsymbol{Z}\|_2^2\\ \mathbb{E}\left[|\langle \boldsymbol{\alpha}, \boldsymbol{z} \rangle|^{2N}\right] &= \operatorname{tr}\left(\mathbb{E}\left[(|\boldsymbol{\alpha}\rangle\langle \boldsymbol{\alpha}|)^{\otimes N}\right]\left(|\boldsymbol{z}\rangle\langle \boldsymbol{z}|\right)^{\otimes N}\right) = n^N \binom{n+N-1}{N}^{-1} \|\boldsymbol{z}\|_{\ell_2}^{2N}\\ &= N! \frac{n^N(n-1)!}{(n+N-1)!} \leq N!, \end{split}$$

which implies $C_I = 1$, $C_{SI} = \frac{n}{n+1}$ and $C_{SG} = 1$.

3. The RECR sampling scheme

Lemma 14 (The RECR ensemble is isotropic on \mathbb{C}^n). Suppose that α is chosen from a RECR ensemble with erasure probability 1 - p. Then

$$\mathbb{E}\left[|\langle \boldsymbol{\alpha}, \boldsymbol{z} \rangle|^2\right] = p \|\boldsymbol{z}\|_{\ell_2}^2 \quad \forall \boldsymbol{z} \in \mathbb{C}^n.$$

Proof. Let $\alpha_k = \langle \boldsymbol{e}_k, \boldsymbol{\alpha} \rangle$, where $\boldsymbol{e}_1, \ldots, \boldsymbol{e}_n$ is the orthonormal basis with respect to which the RECR vector is defined. Theses components obey $\mathbb{E}[\alpha_k] = \mathbb{E}[\alpha_k^*] = 0$, as well as $\mathbb{E}[|\alpha_k|^2] = p$. For any $\boldsymbol{z} \in \mathbb{C}^n$ we then have

$$\mathbb{E}\left[|\langle \boldsymbol{\alpha}, \boldsymbol{z} \rangle|^2\right] = \sum_{i,j=1}^n \mathbb{E}\left[\alpha_i^* \alpha_j\right] \langle \boldsymbol{e}_i | \boldsymbol{z} \rangle \langle \boldsymbol{z} | \boldsymbol{e}_j \rangle = p \sum_{i=1}^n |\langle \boldsymbol{e}_i, \boldsymbol{z} \rangle|^2 = p \|\boldsymbol{z}\|_{\ell_2}^2.$$

Lemma 15 (The RECR ensemble is sub-isotropic on \mathbb{H}_n). Suppose that α is chosen from a RECR ensemble with erasure probability 1 - p. Then

$$\mathbb{E}\left[\langle \boldsymbol{\alpha} | \boldsymbol{Z} | \boldsymbol{\alpha} \rangle^2\right] \ge p \min\left\{p, 1-p\right\} \|\boldsymbol{Z}\|_2^2 \quad \forall \boldsymbol{Z} \in \mathbb{H}_n$$

Proof. Fix $\boldsymbol{Z} \in \mathbb{H}_n$ and compute

$$\begin{split} \mathbb{E}\left[\langle \boldsymbol{\alpha} | \boldsymbol{Z} | \boldsymbol{\alpha} \rangle^{2}\right] &= \sum_{i,j,k,l} \mathbb{E}\left[\bar{\alpha}_{i} \alpha_{j} \alpha_{k}^{*} * \alpha_{l}^{\prime}\right] \langle \boldsymbol{e}_{i} | \boldsymbol{Z} | \boldsymbol{e}_{j} \rangle \langle \boldsymbol{e}_{k} | \boldsymbol{Z} | \boldsymbol{e}_{l} \rangle \\ &= \sum_{i} \mathbb{E}\left[|\alpha_{i}|^{4}\right] \langle \boldsymbol{e}_{i} | \boldsymbol{Z} | \boldsymbol{e}_{i} \rangle^{2} + \sum_{i \neq k} \mathbb{E}\left[|\alpha_{i}|^{2} | \alpha_{k} |^{2}\right] \left(\langle \boldsymbol{e}_{i} | \boldsymbol{Z} | \boldsymbol{e}_{i} \rangle \langle \boldsymbol{e}_{k} | \boldsymbol{Z} | \boldsymbol{e}_{k} \rangle + \langle \boldsymbol{e}_{i} | \boldsymbol{Z} | \boldsymbol{e}_{k} \rangle \langle \boldsymbol{e}_{k} | \boldsymbol{Z} | \boldsymbol{e}_{i} \rangle \right) \\ &= p \sum_{i=1}^{n} \langle \boldsymbol{e}_{i} | \boldsymbol{Z} | \boldsymbol{e}_{i} \rangle^{2} + p^{2} \sum_{i \neq k} \left(\langle \boldsymbol{e}_{i} | \boldsymbol{Z} | \boldsymbol{e}_{i} \rangle \langle \boldsymbol{e}_{k} | \boldsymbol{Z} | \boldsymbol{e}_{k} \rangle + \langle \boldsymbol{e}_{i} | \boldsymbol{Z} | \boldsymbol{e}_{k} \rangle \langle \boldsymbol{e}_{k} | \boldsymbol{Z} | \boldsymbol{e}_{i} \rangle \right) \\ &= p^{2} \sum_{i,k=1}^{n} \left(\langle \boldsymbol{e}_{i} | \boldsymbol{Z} | \boldsymbol{e}_{i} \rangle \langle \boldsymbol{e}_{k} | \boldsymbol{Z} | \boldsymbol{e}_{k} \rangle + \langle \boldsymbol{e}_{i} | \boldsymbol{Z} | \boldsymbol{e}_{k} \rangle \langle \boldsymbol{e}_{k} | \boldsymbol{Z} | \boldsymbol{e}_{i} \rangle \right) + p(1 - 2p) \sum_{i=1}^{n} \langle \boldsymbol{e}_{i} | \boldsymbol{Z} | \boldsymbol{e}_{i} \rangle^{2} \\ &= p^{2} \left(\operatorname{Tr}(\boldsymbol{Z})^{2} + \| \boldsymbol{Z} \|_{2}^{2} \right) + p(1 - 2p) \sum_{i=1}^{n} \langle \boldsymbol{e}_{i} | \boldsymbol{Z} | \boldsymbol{e}_{i} \rangle^{2} \\ &\geq p^{2} \| \boldsymbol{Z} \|_{2}^{2} + p(1 - p) \sum_{i=1}^{n} \langle \boldsymbol{e}_{i} | \boldsymbol{Z} | \boldsymbol{e}_{i} \rangle^{2} \end{split}$$

Finally, we make a case distinction:

 $p \leq 1/2$: This implies $p(1-2p) \geq 0$ and consequently

$$\mathbb{E}\left[\langle \boldsymbol{\alpha} | \boldsymbol{Z} | \boldsymbol{\alpha} \rangle^2\right] \ge p^2 \|\boldsymbol{Z}\|_2^2$$

 $p \geq 1/2$: Use $\sum_{i=1}^n \langle i | X | i \rangle^2 \leq \| X \|_2^2$ to conclude

$$\mathbb{E}\left[\langle \boldsymbol{\alpha} | \boldsymbol{Z} | \boldsymbol{\alpha} \rangle^2\right] \ge (p^2 - p|1 - 2p|) \|\boldsymbol{Z}\|_2^2 = p(1 - p) \|\boldsymbol{Z}\|_2^2.$$

Lemma 16 (Subgaussian tails of the RECR distribution). Suppose that α is a vector from the RECR ensemble. Then

$$\mathbb{E}\left[|\langle \boldsymbol{\alpha}, \boldsymbol{z} \rangle|^{2N}
ight] \leq \mathrm{e}^{\frac{3}{2}}N! \quad \forall \boldsymbol{z} \in \mathcal{S}^{n-1}.$$

Proof. Fix $z \in \mathbb{C}^n$ with $||z||_{\ell_2} = 1$ and note that $|\alpha_k| \leq 1$ together with the independence of α_k, α_l for $k \neq l$ implies

$$\mathbb{E}\left[\exp\left(|\langle \boldsymbol{\alpha}, \boldsymbol{z} \rangle|^{2}\right)\right] = \mathbb{E}\left[\prod_{k=1}^{n} \exp\left(|\alpha_{k}|^{2}|z_{k}|^{2}\right) \prod_{k \neq l} \exp\left(\alpha_{k}^{*}\alpha_{l}z_{k}^{*}z_{l}\right)\right]$$
$$\leq \exp\left(\|\boldsymbol{z}\|_{\ell_{2}}^{2}\right) \prod_{k \neq l} \mathbb{E}\left[\exp\left(\alpha_{k}^{*}\alpha_{l}z_{k}^{*}z_{l}\right)\right]. \tag{G3}$$

Now note that for $k \neq l$, $\alpha_k^* \alpha_l$ is again a RECR random variable $\tilde{\alpha}_{k,l}$, but with erasure probability $1 - p^2$. Moreover, every RECR random variable α can be decomposed into the product of two independent random variables: $\alpha = \eta \omega$, where η is a Rademacher random variable and $\omega \in \{0, 1, i\}$ obeys $|\omega| \leq 1$. Consequently

$$\mathbb{E}\left[\exp\left(\bar{\alpha}_{k}\alpha_{l}\bar{z}_{k}z_{l}\right)\right] = \mathbb{E}\left[\exp\left(\tilde{\alpha}_{k,l}\bar{z}_{k}z_{l}\right)\right] = \mathbb{E}_{\omega}\left[\mathbb{E}_{\eta}\left[\eta\omega\bar{z}_{k}z_{l}\right]\right] = \mathbb{E}_{\omega}\left[\cosh\left(\omega\bar{z}_{k}z_{l}\right)\right]$$
$$\leq \mathbb{E}_{\omega}\left[\exp\left(|\omega\bar{z}_{k}z_{l}|^{2}/2\right)\right] \leq \exp\left(\frac{|z_{k}|^{2}|z_{l}|^{2}}{2}\right),$$

where we have used the standard estimate $\cosh(x) \leq \exp(|x|^2/2) \quad \forall x \in \mathbb{C}$, as well as $|\omega| \leq 1$. Inserting this bound into (G3) yields

$$\mathbb{E}\left[\exp\left(|\langle \boldsymbol{\alpha}, \boldsymbol{z} \rangle|^2\right)\right] \le \exp\left(\|\boldsymbol{z}\|_2^2\right) \prod_{k \neq l} \exp\left(\frac{|z_k|^2 |z_l|^2}{2}\right) \le \exp\left(\|\boldsymbol{z}\|_2^2 + \frac{1}{2}\|\boldsymbol{z}\|_{\ell_2}^4\right) = e^{\frac{3}{2}},$$

because $\|\boldsymbol{z}\|_{\ell_2} = 1$. Markov's inequality shows that this exponential bound implies a subexponential tail bound for the random variable $|\langle \boldsymbol{\alpha}, \boldsymbol{z} \rangle|^2$:

$$\Pr\left[|\langle \boldsymbol{\alpha}, \boldsymbol{z} \rangle|^2 \ge t\right] = \Pr\left[\exp\left(|\langle \boldsymbol{\alpha}, \boldsymbol{z} \rangle|^2\right) \ge \exp\left(t\right)\right] \le \frac{\mathbb{E}\left[\exp\left(|\langle \boldsymbol{\alpha}, \boldsymbol{z} \rangle|^2\right)\right]}{\exp(t)} \le e^{\frac{3}{2}-t}.$$

This in turn implies the following bound on the moments:

$$\mathbb{E}\left[|\langle \boldsymbol{\alpha}, \boldsymbol{z} \rangle|^{2N}\right] = N \int_0^\infty \Pr\left[|\langle \boldsymbol{\alpha}, \boldsymbol{z} \rangle|^2 \ge t\right] t^{N-1} \mathrm{d}t \le N \mathrm{e}^{\frac{3}{2}} \int_0^\infty \mathrm{e}^{-t} t^{N-1} \mathrm{d}t = \mathrm{e}^{\frac{3}{2}} N!,$$

where we have used a well-known integration formula for moments, see e.g. [69, Prop. 7.1], as well as integration by parts.

Appendix H: The normalised RECR scheme

We have seen that the unnormalized RECR measurement ensemble obeys all conditions necessary for establishing strong PhaseLift recovery guarantees, most notably Theorem 5. In this section, we shift our attention to the *normalized* RECR ensemble instead. I.e. each measurement $\tilde{A}_k = \frac{n}{\|A_k\|_2} A_k$ with $A_k = |\alpha_k\rangle\langle\alpha_k|$ and $|\alpha_k\rangle \in \{0, \pm 1, \pm i\}^n$ is an outer product of RECR vectors renormalized to length $\|A_k\| = n$. For the unnormalized RECR ensemble, we have seen that w.h.p. any $X = |x\rangle\langle x|$ can be recovered from $m \ge Cn$ measurements of the form

$$y_k = \operatorname{Tr}\left(\boldsymbol{A}_k \boldsymbol{X}\right) + \epsilon_k$$

via solving

$$\underset{\boldsymbol{Z} \ge 0}{\text{minimize}} \quad \|\mathcal{A}(\boldsymbol{Z}) - \boldsymbol{y}\|_{\ell_1}.$$
 (H1)

The solution Z^{\sharp} of this program is guaranteed to obey

$$\|\boldsymbol{Z}^{\sharp} - \boldsymbol{X}\|_{2} \leq \frac{C' \|\boldsymbol{\epsilon}\|_{\ell_{1}}}{m}$$

Now suppose that we have *m* normalized RECR measurements instead: $\tilde{A}_k = \frac{n}{\|A_k\|_2} A_k$. Then the associated measurements correspond to

$$\tilde{y}_k = \operatorname{Tr}\left(\tilde{\boldsymbol{A}}_k X\right) + \epsilon_k = \frac{n}{\|\boldsymbol{A}_k\|_2} \operatorname{Tr}\left(\boldsymbol{A}_k X\right) + \tilde{\epsilon}_k.$$

Multiplying this expression by $\frac{\|\boldsymbol{A}_k\|_2}{n}$ yields

$$\underbrace{\frac{\|\boldsymbol{A}_k\|_2}{n}}_{:=y_k} \widetilde{y}_k = \operatorname{Tr}\left(\boldsymbol{A}_k X\right) + \underbrace{\frac{\|\boldsymbol{A}_k\|_2}{n}}_{:=\epsilon_k} \widetilde{\epsilon}_k$$

and solving (H1) for re-scaled measurement outcomes $y_k = \frac{\|\boldsymbol{A}_k\|_2}{n} \tilde{y}_k$ yields an estimator of \boldsymbol{X} that is guaranteed to obey

$$\|\boldsymbol{Z}^{\sharp} - \boldsymbol{X}\|_{2} \leq \frac{C' \|\boldsymbol{\epsilon}\|_{\ell_{1}}}{m} = \frac{C'}{m} \sum_{k=1}^{m} \frac{\|\boldsymbol{A}_{k}\|_{2}}{n} |\tilde{\boldsymbol{\epsilon}}_{k}| \leq \frac{C'}{m} \sum_{k=1}^{m} |\tilde{\boldsymbol{\epsilon}}_{k}| = \frac{C' \|\tilde{\boldsymbol{\epsilon}}\|_{\ell_{1}}}{m}.$$

Here, the last line is due to $\|\mathbf{A}_k\|_2 = \|\boldsymbol{\alpha}_k\|_{\ell_2}^2 \leq n$. We can conclude that small modifications in the PhaseLift algorithm ensure that normalized RECR measurements perform at least as well as unnormalized RECR measurements. However, we already know that unnormalized RECR measurements are accompanied by strong theoretical convergence guarantees, namely Theorem 5.