# Four Billion Year Stability of the Earth-Mars Belt

# Yukun Huang (黄字坤)<sup>1</sup> and Brett Gladman<sup>1</sup>

<sup>1</sup>Department of Physics and Astronomy, University of British Columbia, 6224 Agricultural Road, Vancouver, BC V6T 1Z1, Canada

Accepted XXX. Received July xx/2020; in original form ZZZ

#### ABSTRACT

Previous work has demonstrated orbital stability for 100 Myr of initially near-circular and coplanar small bodies in a region termed the 'Earth–Mars belt' from 1.08 au < a < 1.28 au. Via numerical integration of 3000 particles, we studied orbits from 1.04–1.30 au for the age of the Solar system. We show that on this time scale, except for a few locations where meanmotion resonances with Earth affect stability, only a narrower 'Earth–Mars belt' covering  $a \sim (1.09, 1.17)$  au, e < 0.04, and  $I < 1^\circ$  has over half of the initial orbits survive for 4.5 Gyr. In addition to mean-motion resonances, we are able to see how the  $v_3$ ,  $v_4$ , and  $v_6$  secular resonances contribute to long-term instability in the outer (1.17–1.30 au) region on Gyr time scales. We show that all of the (rather small) near-Earth objects (NEOs) in or close to the Earth–Mars belt appear to be consistent with recently arrived transient objects by comparing to a NEO steady-state model. Given the < 200 m scale of these NEOs, we estimated the Yarkovsky drift rates in semimajor axis, and use these to estimate that primordial asteroids with a diameter of 100 km or larger in the Earth-Mars belt would likely survive. We conclude that only a few 100-km sized asteroids could have been present in the belt's region at the end of the terrestrial planet formation.

Key words: celestial mechanics – asteroids: general – Solar System: formation

## 1 INTRODUCTION

The Solar System's small bodies are often regarded as more primitive relics dating back to early stages of the Solar System. Their current orbital distribution sheds light on planetesimal/planet formation, if the objects are still located in their primordial location. It is thus necessary to diagnose which dynamical niches have a large-enough phase-space volume to make survival of primordial populations residing at those locations ~4 Gyr ago feasible. Such stability is clearly necessary for primordial retention, but there may be regions of such stability which are not currently populated; such empty niches then demand that early dynamical processes emptied them of large bodies.

The two major minor-body belts in the Solar System are the main asteroid belt and the Kuiper belt. The main part of the asteroid belt (with semimajor axes  $a \simeq 2-3$  au) is sufficiently far from the neighbouring planets that eccentricities must reach e=0.2-0.4 before planet crossing with Mars or Jupiter occurs. After the planets reached their current orbits, many asteroids were still present in this region and subsequent dynamical erosion has not reduced the population by more than a factor of a few (Morbidelli et al. 2015), although mass is moving steadily to smaller mass bins by collisional activity.

The large icy-body reservoir of the Kuiper belt is bounded on the inside by Neptune's ability to rapidly remove objects with perihelia q below about 35 au (except for some resonant objects who can even have q < 30 au due to the dynamical protection provided by the resonance (Gladman et al. 2012)). The outer edge

of the heavily populated belt is *not* set by a planet crossing limit, but rather by poorly understood cosmogonic processes. Low-*e* and low-*i* orbits are stable to great distances.

Although they are not 'belts' covering a large range of semimajor axes, the jovian and neptunian Trojans provide two more abundant populations of small bodies that are stable on Solar System time scales. It should be noted that the Neptune's Trojans consist of a mix of objects which are primordial (with stability time scale  $>\sim 4$  Gyr) and a set which is most likely recent temporary captures out of the scattering/Centaur population (Alexandersen et al. 2016). That is, some unstable small bodies are able to temporarily 'stick' to resonant niches and provide a non-primordial component. Estimated numbers (factor of 2) of absolute magnitude H < 9 objects in the asteroid main belt, jovian Trojan, neptunian Trojan, and main Kuiper belt are 300, 30, 100, and 100,000, respectively (Alexandersen et al. 2016; Petit et al. 2011).

In addition to these stable populations, the planet-crossing near-Earth Object (NEO) and Centaur populations have dynamical lifetimes much shorter than the age of the Solar System, and thus must be resupplied from more stable structures. The NEOs are predominantly replenished by leakage from the main asteroid belt, which provides the known orbital and absolute magnitude distribution (Bottke et al. 2002; Greenstreet et al. 2012; Granvik et al. 2018), while the Centaurs are likely dominantly supplied from the trans-neptunian scattering disk (Volk & Malhotra 2008).

#### 1.1 Hypothetical long-lived regions

In addition to the regions which are dynamically stable for 4.5 Gyr and are known to host small-body populations, there are a few dynamical niches that numerical studies have shown to be stable for the age of the Solar System but which have no known members with demonstrated 4 Gyr stability.

The first such established case is for the 'Uranus-Neptune' belt near 26 au. Gladman & Duncan (1990) demonstrated some stable orbits for their 22.5 Myr maximum integration time, which Holman & Wisdom (1993) pushed to 800 Myr and demonstrated continued survival for this time. Holman (1997) extended the integration time to 4.5 Gyr, and found 0.3% of initially near-circular and near-planar orbits between the orbits of Uranus and Neptune (24-27 au) survive for the age of the Solar System. There are still no known bodies discovered in the stable region (despite great sensitivity to them in trans-neptunian surveys), and Holman (1997) and Brunini & Melita (1998) argue that by the end of giant planet formation, it is likely that no bodies would remain at low *e* and *i* in this region.

Based on numerical integrations of hypothetical Earth Trojan asteroids, Tabachnik & Evans (2000) demonstrated 50 Myr orbital stability of these objects and speculated by extrapolation of the decay rate that some orbits could survive for the age of the Solar system. Earth co-orbitals in horseshoe orbits (that is, not librating around a single Lagrange point like Trojans, but instead encompassing three points) have even longer stability time (~Gyr) than Earth Trojans have (Cuk et al. 2012). It may thus be more likely to find a primordial Earth horseshoe (Zhou et al. 2019), but all known Earth co-orbitals (of any type) have much shorter dynamical lifespans than the Solar System's age (see references listed in Greenstreet et al. (2020)). Recently, Zhou et al. (2019) concluded that the dynamical erosion over 4 Gyr, especially when accounting for Yarkovsky drift, would eliminate a population of sub-km primordial Earth co-orbitals surviving to the present day, but that km-sized could survive. Direct observational searches by Cambioni et al. (2018) and Markwardt et al. (2020) provided no Trojan detections down to sizes of a few hundred meters, leading to the conclusion that it is unlikely that any Earth Trojans still exist. Thus, simply demonstrating that the dynamics permit a portion of phase space to be stable does not imply that a population currently exists; again, the perturbations inherent in planet formation likely resulted in no large stable Earth co-orbitals being present at the end of planet formation. The only temporary Earth Trojan 2011 TK7 (Connors et al. 2011) is dynamically unstable and not consistent with a primordial origin. The known co-orbitals of the Earth are best explained as temporarily trapped near-Earth asteroids (Morais & Morbidelli 2002).

Inside Mercury's orbit, the hypothesized population of small bodies, known as the Vulcanoids, was first proposed by Weidenschilling (1978). Evans & Tabachnik (1999) numerically studied the stability of the intra-mercurial region and found that the dynamical niche where Vulcanoids may exist is from 0.09 au to 0.21 au. However, accounting for Vulcanoid evolution under the Yarkovsky thermal force shows that objects with the diameter <1 km would be removed over the age of the Solar System (Vokrouhlický et al. 2000). Collins (2020) calculated that even 100 km sized Vulcanoids could rotationally fission in less than the Solar System's age. A recent search for Vulcanoids with NASA's STEREO spacecraft (Steffl et al. 2013) returned no detection, and thus the existence of Vulcanoids larger than 5.7 km in diameter was ruled out ( $3\sigma$  upper limit).

#### 1.2 An Earth-Mars Belt?

Evans & Tabachnik (1999) mapped stable orbits in both the Vulcanoid region and a hypothetical belt between Earth and Mars (1.08 au < a < 1.28 au). They investigated the structure of those two belts in greater detail, exploring the role of mean-motion resonances with terrestrial planets, as well as the  $v_6$  and  $v_{16}$  secular resonances, in sculpting the belts (Evans & Tabachnik 2002).

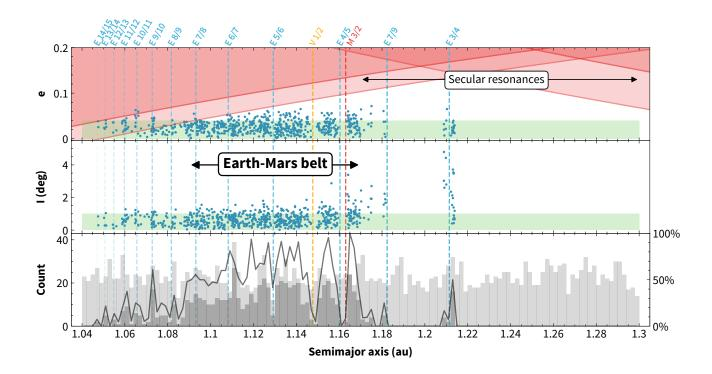
The most obvious limitation of the Evans & Tabachnik (1999, 2002) study is the short integration timescale. Their simulations only ran for 100 Myr (2% of 4.5 Gyr), which posed an interesting question: Could the hypothetical Earth–Mars belt survive for the age of the solar system? To our knowledge, no study has further investigated the orbital stability of this inconspicuous region. If the answer to this question is yes, one would immediately want to determine if there is still a primordial asteroid alive in the Earth–Mars belt? A sample return from such a primordial planetesimal would give unique insights into planetesimal accretion in the inner Solar System.

In contrast, if no primordial asteroid is found in this stable region (despite the fact that the corresponding area of sky has been extensively and consistently covered by various NEO and asteroid surveys), this implies that the belt is sparsely populated at the end of terrestrial planet formation. The survival fraction from the dynamical simulations then provides a required upper limit on the population of large objects that planet-formation simulations can leave in the region once they form the terrestrial planets on their current orbits.

### 2 NUMERICAL RESULTS AND ANALYSIS

We performed a detailed 4.5 Gyr numerical simulation, encompassing the Earth-Mars belt region using the rmvs4 package of SWIFT (Levison & Duncan 1994). The initial orbital elements of 3000 test particles were randomly generated in near-circular and near-coplanar orbits, drawn at random between  $a \sim (1.04, 1.3)$  au,  $e \sim (0, 0.04)$ , J2000 ecliptic inclination  $I \sim (0, 1^{\circ})$ , and with random phase angles. The simulation were run for 4.5 Gyr with a time step of 0.01 yr. The gravitational effects of 7 planets, excluding Mercury, were taken into account. Another parallel simulation, in which Mercury was included, was run for 1 Gyr to verify our results and we found no statistically significant difference between the two simulations; Mercury thus has no significant influence on the stability of the fictitious Earth-Mars belt and was excluded in our main 4.5 Gyr simulation. Test particles were removed from the simulation upon approaching within 0.01 au of a planet (for Earth, this corresponds to its Hill sphere). Although an inner and outer bound (of the solar radius and 5.2 au, respectively) existed, no particles reached this state before a planetary encounter.

Over the entire initial semimajor axis range, 679/3000 (22.6%) of the test particles survive for the age of the Solar System; the final states of the surviving particles are shown in Figure 1. The (a,e) and (a,I) distributions are plotted in the first two panels; the third panel gives histograms of initial and final numbers and their ratio for each semimajor bin. We inspected the integrations and found that semimajor axis changes  $\Delta a$  for surviving particles are very rarely exceed the bin width of 0.002 au, and thus the ratio is very close to the survival fraction for the initial bin. (The number per initial bin is non-uniform because the initial a was chosen randomly). Based on these results, we chose to divide the semimajor range into three different regions: A strongly unstable region (a > 1.17 au), the



**Figure 1.** The vertical dashed lines mark all first-order resonances with Earth (blue) and Venus (orange), as well as the 3:2 with Mars (red) and the second-order 7:9 resonance with Earth. **Top two panels:** (a, e) and (a, I) distributions of all surviving test particles at the end of the 4.5 Gyr integration time. The green rectangles represent the ranges of initial orbital elements, within which the initial (a, e, I) were randomly generated. The top left and the top right corners of the first panel are covered by two red bands, showing the orbital intersecting bands (see text) related to Earth's aphelion and martian perihelion. The a range over which secular resonances result in broad instability is indicated. The span of Earth-Mars belt, that we define in the text, is from 1.09 au to 1.17 au and is shown in the middle panel. **Bottom panel:** The semimajor axis histogram of all test particles at the start (light grey bins) and surviving ones at the end (dark grey bins). The initial to final ratio for each bin is shown with the grey lines.

resonance region (a < 1.09 au), and the main Earth-Mars belt (1.09 au < a < 1.17 au). The final/initial fractions are 36/1476 (2.4%) for the unstable region, 102/587 (17.4%) for the resonance region, and 541/916 (59.1%) for the Earth-Mars belt. We note that nearly 80% of the survivors reside in the belt.

As pointed out by Evans & Tabachnik (1999), the Earth–Mars belt is sculpted by various mean-motion and secular resonances. We carry out the analysis on the role of these resonances in greater detail. A k': k mean motion resonance with a planet occurs when  $kn - k'n' \approx 0$ , where n and n' are the mean motion frequencies of the asteroid and the planet, respectively. |k' - k| is defined as the order of the resonance, and the exact resonant location can be obtained by applying  $a = a' (k/k')^{\frac{2}{3}}$ . First order resonances with the three terrestrial planets, as well as a second order resonance with Earth (7:9), are plotted and colour-coded in Figure 1.

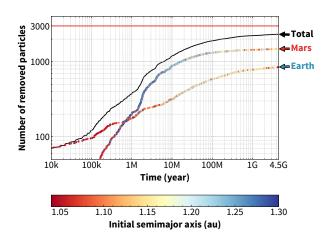
Although the Earth's semimajor axis is almost unchanging during the whole integration, secular perturbations provided by other planets constantly alter its eccentricity. We filtered Earth's orbital eccentricity history, and found that Earth's e spends 90% of the time fluctuating between 0.007 and 0.049. The two red solid curves on the top left panel indicates  $a_{\oplus}(1+e_{\oplus})=a(1-e)$ , where  $e_{\oplus}$  denotes the 90% range of Earth's eccentricity. Likewise, the Martian intersecting band is  $a_{\circlearrowleft}(1-e_{\circlearrowleft})=a(1+e)$ , where the 90% range of its eccentricity is (0.018, 0.089).

In the resonance region (a < 1.09 au), the integration shows that asteroid orbits intersect with Earth's due to proximity, and thus require protection. For a circular orbit for Earth, we first note that for

initial  $a < 1 + 2.4(m_{\oplus}/M_{\odot})^{1/3} = 1.035$  au, test particles that begin with  $e \simeq 0$  will be in the 'crossing zone' and have Earth encounters (Gladman 1993). First-order mean-motion resonance overlap generates dynamical chaos (but not necessarily planet-crossing) out to  $1 + 1.5(m_{\oplus}/M_{\odot})^{2/7} = 1.040$  au (Wisdom 1980; Duncan et al. 1989). Our calculations show that out to 1.09 au, the inner border of the Earth–Mars belt is perpetually swept by the Earth-intersecting band as Earth's eccentricity varies, and only particles trapped in the (now non-overlapping) mean-motion resonances survive. These resonant particles are phase protected from close encounters with the planet, allowing long-term stability near the resonant semimajor axes. As the histogram shows, the resonant locations (vertical lines) with a < 1.09 au coincide with clusters of stable particles. This kind of resonance protection (with particle perihelia smaller than a planet's aphelion) are commonly found in the resonant transneptunian population, which is a major component of the Kuiper Belt in the outer Solar System (e.g., Bannister et al. 2018).

Figure 2 provides the time history of particle removal. Each test particle removal is colour-coded by its initial semimajor axis. The early removal of particles in the vicinity of Earth (the resonance region) occurs before 1 Myr, which indicates a rapid excitation from Earth scattering. Between 10 Myr and 1 Gyr, most of the particles removed by Earth are coming from the Earth–Mars belt; they need only small e increases (Fig. 1) to cross Earth's orbit. By the simulation's end, only sporadic removals are occurring, again mostly from the Earth–Mars belt region but equally shared between the two planets.

## 4 Huang & Gladman



**Figure 2.** The removal history of test particles over 4.5 Gyr. The black solid curve gives the cumulative number of test particles removed as a function of time. The number of particles removed by Earth and Mars are separately shown via coloured dots, linked to their initial semimajor axes. The top red line represents the total number of integrated test particles.

The unstable region beyond 1.17 au, on the other hand, tells another story. The vast majority of test particles from this region are removed by Mars in the period of 1 Myr to 100 Myr, implying secular effects are likely involved in a long-term destabilization process. Evans & Tabachnik (2002) suggested that two secular resonances, the  $\nu_6$  and  $\nu_{16}$ , may lead to instability across the unstable region. Their claim was based on a calculation of the location of linear secular resonances by Michel & Froeschlé (1997), in which those authors show the presence of  $\nu_6$  and  $\nu_{16}$  resonances around 1.2 au for near-planar orbits with e=0.1. However, no analysis of resonant angles was performed to explicitly identify those resonances.

Our main 4.5 Gyr integration used a 10,000 yr output interval which provided insufficient time sampling for a detailed view of resonance arguments. We thus examined the secular behaviour by carrying out another numerical simulation of 131 initially nearcircular and planar orbits covering the unstable region from 1.17-1.30 au. These orbits were integrated for 10 Myr with a denser output interval of 200 yr, enabling us to check both the short-term and the long-term dynamical effects that could contribute to the instability. Upon carefully examining the orbital history of these test particles, we find that not only  $v_6$ , but also  $v_3$  and  $v_4$  help drive up particle eccentricities, causing orbital intersection and then encounters with either Earth or Mars. The  $v_3$  and  $v_4$  resonances were located semianalytically by Michel & Froeschlé (1997) at these semimajor axes, but at inclinations of  $\approx 8^{\circ}$ ; our test particles rarely became inclined to the Earth by more than 4 degrees. Note that the third and the fourth Solar System eigenfrequencies  $(g_3 \text{ and } g_4)$  are nearly equal and thus the  $v_3$  and the  $v_4$  locations are always close in orbital

Inspection of the resonant angles  $(e.g., \varpi - g_3t)$  showed non-circulation at time intervals where eccentricities were rising. This occurred at inclinations of only a few degrees in the unstable zone, thus indicating that the semi-analytical method slightly miscalculates the resonant locations. This method assumed circular, coplanar planetary orbits and that particle e and i do not change over a secular cycle; both these approximations are not strictly true and thus one expects the resonance locations to not be perfectly predicted. This

explains why we uncover the role of  $v_3$  and  $v_4$ , which were not identified by Evans & Tabachnik (2002).

In a more detailed examination, we noticed that the eccentricity rise for particles at the inner edge of the unstable zone (closer to 1.17 au) have faster precession driven by Earth's proximity which produces a match to the faster  $g_6$  frequency. We observed that particles with semimajor axes closer to 1.3 au were those whose eccentricity rise was related to the slower  $v_3$  and  $v_4$ . This is reasonable, as a minor body further from a gravitational perturber tends to precess slower. The dominance of  $v_6$  near 1.2 au and  $v_3/v_4$  further out is clear in our integrations, although the orbital evolutions are 'messy' with many dynamical effects operating simultaneously; for this reason we have simply labeled Figure 1's upper panel as being affected by 'secular resonances' in this unstable region.

Two clusters of surviving particles in the unstable region are seen in Figure 1, at the locations of the 7:9 and 3:4 mean-motion resonances with Earth. However, upon careful examination of the relevant resonant arguments, we find that these test particles are not currently inside (librating in) these two mean motion resonances; the clusters are actually just beyond resonance's borders. The orbital histories reveal these particles that are near mean-motion resonance are precessing at (an expected) faster perihelion precession rate, resulting in them staying safely away from the highest eigenfrequency,  $g_6$ . On the other hand, particles initially librating in these resonances are found to become unstable over 4.5 Gyr.

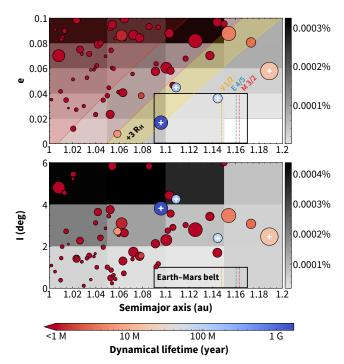
Let us now focus on the main structure of the Earth–Mars belt (1.09 au < a < 1.17 au). Statistically speaking, near 60% of test particles in this region survive for 4.5 Gyr, leaving a metastable belt just exterior to the 'resonant region'. The two biggest features in the Earth-Mars belt are related to major first-order mean-motion resonances (the venusian 1:2, the Earth's 4:5, and the martian 3:2) which, as Evans & Tabachnik (2002) previously pointed out, correspond to semimajor axes with unstable orbits. The locations of the latter two are coincidentally close to each other, likely leading to overlap. Resonance overlap is unlikely an important factor in the venusian 1:2 case; this powerful resonance need only increase e to  $\approx 0.1$  to cause instability because the venusian resonance provides no phase protection against Earth encounters.

The other first-order resonances in the belt (the 5:6, 6:7, and 7:8 with Earth), on the other hand, do not appear to strongly destabilize those semimajor axes in the Earth–Mars belt. Although a dip corresponding to the location of the 5:6 resonance is shown on the plot, we think it is likely a statistical fluke, with only  $\sim$ 10 test particles initially present in that bin. Hence, we conclude that these three resonances are not a major influence on the belt.

### 3 THE NEARBY NEO POPULATION

We have demonstrated that, considering only gravitational forces, a primordial Earth–Mars belt from a = 1.09-1.17 au will retain  $\approx 60\%$  of its population until the present day. Thus, should any asteroids be identified in this a range with e < 0.04 and  $i < 1^{\circ}$ , they could in principle be primordial. We examined the current JPL Small-Body Database<sup>1</sup>, and as of the time of writing, no minor planets exist with orbits in this region. However, there are minor planets close to this region, and in this section we discuss the context of NEOs near the Earth–Mars belt, establishing that these NEOs are

<sup>&</sup>lt;sup>1</sup> JPL Small-Body Database (https://ssd.jpl.nasa.gov/sbdb\_query.cgi), retrieved in November, 2019.



**Figure 3.** The (a, e) and (a, I) distributions of all NEOs surrounding our interested Earth-Mars belt. Each object is colour-coded by its dynamical lifetime and plotted with the diameter roughly estimated by its H magnitude; the largest circle represents a ~150 m asteroid and the smallest a ~2 m one. White crosses mark four NEOs whose stability lifetime exceeds 10 Myr. Our boundaries of the stable belt are shown with rectangular outlines. Dashed vertical lines mark three important mean-motion resonances that affect belt stability (Fig. 1). The two upper-left red bands (same as in Fig. 1) denote Earth orbit intersection over Earth's e variation, and the expected additional reach over  $+3 R_H$  (yellow highlight) is where longer-lived metastable behavior is confirmed. The grayscale heatmap in the background shows projections of the residence time probability distribution from Greenstreet et al. (2012) for where NEOs are expected; the greyscale represents the percentage of steady-state NEOs in each cell, with the white cell corresponding to zero (that is, there are no objects in this (a, e) cell at any I).

simply members of the continuously-renewing Apollo and Amor population in steady state. Recall that in NEO orbital classification, Apollos have a>1 au but q<1.017 au, while the Amors have 1.017 au < q<1.3 au.

We retrieved all objects with  $a \sim (1, 1.2)$ , e < 0.1,  $I < 6^{\circ}$ , and condition code  $\leq 5$ , from JPL Small-body Database<sup>2</sup>, producing 66 asteroids. Fig. 3 shows each NEO in (a, e) and (a, I) phase space, using circles the radius of which corresponds to a roughly estimated diameter from its H magnitude. The boundaries of the Earth–Mars belt on each panel are outlined with black rectangles. Despite two objects falling into the rectangle in the (a, e) space, they are above the inclination range, and thus all known NEOs are outside the stable Earth-Mars belt region that our integrations demonstrate. (Note that our initial condition range was not chosen

based on the NEO distribution, which was only examined after our integration.)

We directly integrated all these NEOs; our results indicate that almost all have a very short stability lifetime<sup>3</sup>, far less than 1 Myr. In Figure 3, short-lived NEOs are colour-coded in red and almost all of them are unsurprisingly located inside the Earth-intersecting zone (red bands in a, e space). Beyond this, one expects a metastable zone extending another 3 Hill spheres ( $3R_H \approx 0.03$  au) where Earth's gravity is expected to be able to eventually pull particles into close encounters. The orbital stability of known NEOs from their forward integration well matches these simple considerations.

Only four NEOs have dynamical lifetimes longer than 10 Myr and are marked by white crosses. The asteroid 2011 AA<sub>37</sub> (dark blue circle) has the longest lifetime, of  $\approx 1.7$  Gyr in our pure-gravity integration, and sits at the outer boundary of Earth's  $+3R_H$  zone with a very low current  $e \simeq 0.02$  but  $I \simeq 4^{\circ}$ . If there is any candidate for a primordial object it would be this object, but with diameter of order 100 m, this asteroid's past and future dynamics are subject to Yarkovsky drift (see next section). The light blue circle in Fig. 3 near the venusian 1:2 resonance marks the location of 2019 AP<sub>8</sub>. Upon closer inspection of our integration, we find that it is this resonance that causes the eccentricity to increase and eventually leads to Earth crossing. This corroborates the causality between the instability earlier detected at this semimajor axis (Fig. 1) and this resonance. Lastly, the rightmost cross is (225312) 1996 XB<sub>27</sub> and is also the largest NEO known in this region. Although currently far from Earth-crossing, it is situated outside the Earth-Mars belt and is located in the 'unstable region' where our main integrations showed that secular resonances destabilize orbits within tens of million years. Nothing in this analysis of real NEOs is thus in conflict with our early conclusions in Section 2.

Instead of looking at the future evolution of known NEOs, a complementary viewpoint is provided by considering where the locations in (a, e, I) space NEOs are expected to reach after exiting the main asteroid belt. The steady NEO flux is caused by the continuous removal of asteroids from the main belt via resonances, delivering them to planet-crossing orbits, some of which reach semimajor axes near the Earth–Mars belt. Previous studies (Bottke et al. 2002; Greenstreet et al. 2012; Granvik et al. 2018) have computed which portions of orbital parameter space are visited by the NEOs during this dynamical evolution.

To illustrate where these models (which are not based on integration of known real objects) predict NEOs would reach, we used the NEOs orbital distribution model published by Greenstreet et al. (2012), which compiled the fraction of the NEO steady state population in a, e, i cells of size 0.05 au  $\times$  0.02  $\times$  2°. Figure 3's background grayscale indicates the summed percentage of the time steady-state NEOs spend in that portion of phase space (projecting all I values onto the a, e plane and all e values into the a, Iplane). The known NEOs obviously all inhabit regions where the orbital model shows have dynamics can deliver them to, making it completely plausible that all these NEOs are recently delivered small main-belt asteroids, the vast majority of which will remain only briefly (< 1 Myr) near their current orbit. Unsurprisingly, the Earth-intersecting orbital element space is more heavily occupied by this continuously moving population. But NEOs can only reach the high-a and low-e portion of the parameter space if resonances assist in reducing e, which is the inverse of the process discussed

<sup>&</sup>lt;sup>2</sup> The eight objects with a=1.2-1.3 au that satisfy the same e and i restrictions are, in our view, NEOs temporarily dropped to small e and i by the secular resonances

<sup>&</sup>lt;sup>3</sup> Here, we define the stability lifetime as the time until the object has a first close encounter with a planet.

## 6 Huang & Gladman

above for the already low-e real NEOs and likely how these objects reached their current orbits.

This analysis supports the idea that the small Earth–Mars belt region is not effectively reached during NEO evolution. In fact, in Fig. 3, the two cells that have a = 1.10-1.15 au and e < 0.04 are only grey due to steady-state contributions with  $I > 1^{\circ}$ . If we restrict to  $I < 1^{\circ}$  there are no steady-state NEOs in this a, e range (like the bottom right cell which also has an estimated fraction of zero). Thus, the Earth–Mars belt is essentially unreachable by main-belt visitors.

Because the known NEOs do not have a long dynamical lifetime, and because these NEO orbits are reachable from the main belt, we think the 66 objects discussed here are very unlikely to be primordial.

#### 4 YARKOVSKY DRIFT

Given the extensiveness and depth of NEO surveys that would be extremely sensitive to asteroids in the a=1.09-1.17 au, e<0.04 and  $I<1^\circ$  Earth–Mars belt region, there is no chance there is a substantial undiscovered population of >100 m bodies. In any case, even km-sized bodies would have their semimajor axes drift substantially on Gyr time scales due to radiation pressure effects. How large would a primordial object need to be to prevent it from moving the width of the belt over the age of the Solar System?

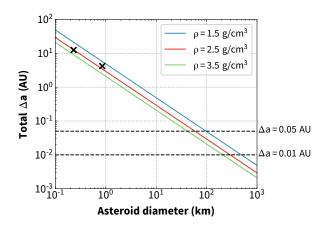
The Yarkovsky effect is a force exerted on a rotating minor body caused by the anisotropic emission of thermal photons. It significantly alters the orbits of objects in the meter to ten-kilometer size range, moving them either inward or outward depending on the sense of rotation. The significant role that Yarkovsky plays in meteoroid and NEO delivery has been reviewed by Bottke et al. (2006). Slow Yarkovsky drift of semimajor axis delivers main-belt asteroids to unstable resonance zones, which then deliver them to Earth-crossing orbits. In a similar way, the Yarkovsky drift of primordial Earth–Mars belt asteroids could have pushed them either into the unstable gaps opened by mean-motion resonances or beyond the belt's boundaries. Therefore, the question we pose is: What is the smallest asteroid size that will retain its stability for 4.5 Gyr under the Yarkovsky effect at the Earth-Mars belt's location?

Greenberg et al. (2020) reports detections of Yarkovsky drift for 247 NEOs, which is the largest collection to date. Their study covered a range of NEOs with various orbits, several of which are near the Earth–Mars belt and can thus serve as references for our estimation. In the assumption that the drift rate is unchanged during the entire evolution, we extrapolate their Yarkovsky drift rate measurements, in the unit of  $\langle da/dt \rangle \sim 10^{-4}$  au/Myr, to give total drift  $\Delta a$  over the age of the Solar System.

Re-scaling the Yarkovsky drift rate expression in Greenberg et al. (2020) results in the following equation for the 4.5 Gyr accumulated  $\Delta a$  drift:

$$\Delta a \bigg|_{4.5} = \pm 0.065 \text{ au} \left( \frac{\xi}{0.1} \right) \frac{1}{\sqrt{a_{\text{au}}}} \frac{1}{1 - e^2} \left( \frac{100 \text{ km}}{D} \right) \left( \frac{1 \text{ g/cc}}{\rho} \right)$$
 (1)

where  $\xi$  is the Yarkovsky efficiency, D and  $\rho$  are the diameter and density of the object, respectively. Figure 4 shows the magnitude of the  $\Delta a$  drift as a function of asteroid diameter, where lines in different colour indicate different asteroid density. The calculation assumes a=1.13 au, e=0, and  $\xi=0.12$ , where the latter is the median value of all NEOs studied in the report. For reference, the measured Yarkovsky drift for two NEOs are converted to the total expected drift, and are shown in the figure as black crosses.



**Figure 4.** The total semimajor axis drift  $\Delta a$  over 4.5 Gyr estimated for Earth–Mars belt asteroids of different sizes under the assumption  $\xi=0.12$ . Three straight lines represent different asteroid densities and two black crosses mark the estimated extrapolated drift of the NEOs (474163) 1999 SO<sub>5</sub> and (452389) 2002 NW<sub>16</sub>, studied in Greenberg et al. (2020) and near the belt region. Two horizontal dashed lines show total drifts of 0.05 au and 0.01 au. Above  $\Delta a=0.05$  au, almost all asteroids would eventually get removed by the drift, whereas below  $\Delta a=0.01$  au, most asteroids would remain stable throughout the age of the Solar System.

It should be noted that this is an over-simplification, as the long-term Yarkovsky drift for small-sized bodies cannot be modeled by a constant drift rate, because obliquity, spin-rate, and *a* changes all alter the migration rate.

Unlike the main asteroid belt, which covers a broad orbital zone between Mars and Jupiter, the region occupied by the hypothetical Earth-Mars belt is comparatively narrow, with a width of merely 0.08 au (from 1.09 au to 1.17 au). Moreover, two unstable gaps are present (Fig. 1), reducing the maximum distance over which an asteroid could migrate while staying in the belt down to 0.05 au (between 1.09 au to 1.14 au). For this best-case scenario, Fig. 4 shows that D > 40 km is required (for a 3.5 g/cc object) for an asteroid to remain in the belt over the age of the Solar System. Slightly smaller asteroids with slower spin rates, particular obliquities, or spin-pole reorientations due to collisions, could also survive. Altogether, we confidently conclude that a lower size limit for a long-lived Earth-Mars belt asteroid is ~ 10 km. It is virtually certain that any object with  $a \simeq 1.1$  au of this scale would already have been discovered by NEO surveys, and thus we conclude that there are no primordial Earth-Mars belt objects.

## 5 SUMMARY AND COSMOGONIC IMPLICATIONS

In summary, our work has shown that the previously identified (Evans & Tabachnik 2002) Earth–Mars belt is only stable over 4.5 Gyr time scale over a restricted region: except for a small region from 1.04–1.09 au where mean-motion resonances provide protection for a few objects, the region (which we thus now re-define as the Earth–Mars belt) with e < 0.04,  $I < 1^{\circ}$  and a = 1.09 - 1.17 au where about two thirds of the particles in the simulations survive. This region could thus hold on to large primordial objects over the age of the Solar System, and is nearly unreachable by the continuous flux of NEOs from the main belt. We thus conclude that there is another stable belt in our Solar System, but this stable belt is

unoccupied today. For context, the roughly 10% fractional width in semimajor axis of the stable part of the Earth–Mars belt is comparable to the 4.5 au extent of the main Kuiper Belt at 45 au.

The fact that the stable Earth–Mars belt is devoid of large asteroids provides some constraint on the end stage of terrestrial planet formation. Our result indicates that by the time terrestrial planets reached their current orbits and masses, at most a few D > 100 km planetesimals could exist in the belt region<sup>4</sup>, or one should find one today (smaller objects can be removed by the Yarkovsky effect).

Because they focus on the final orbit distribution of fully formed planets, studies that report on terrestrial planet simulations rarely publish the (a, e, i) distribution of the objects left over after planet formation is largely complete. What is clear from published models is that small bodies on circular coplanar orbits with a = 1.1– 1.2 au are efficiently incorporated into the forming planets, and that the rare survivors tend to have e > 0.1 and thus also almost certainly  $I > 1^\circ$ . Thus, while current modeling makes it not surprising that no large objects were in the Earth–Mars belt  $\simeq 4$  Gyr ago, we suggest this can be used as an additional constraint on the end states of such models. In a broader perspective, this dearth of dynamically cold primordial asteroids in the Earth–Mars belt connects well with the nearby lack of stable Earth Trojan asteroids previously discussed, whose primordial environment was similarly disruptive.

Lastly, we point out that it would be possible to place a manmade object at 1.1 au which would be dynamically stable for millions of years with no need for station keeping. This is the closest such highly-stable dynamical niche that would allow repeated returns (at 0.1 au distance) to Earth, with a synodic period of only a decade.

#### ACKNOWLEDGEMENTS

We thank P. Wiegert and S. Greenstreet for valuable discusions, and an anonymous referee for helpful improvements. The authors acknowledge Canadian funding support from NSERC and China Scholarship Council grant number 201906210046.

#### DATA AVAILABILITY

Data available on request. The data underlying this article will be shared on reasonable request to the corresponding author.

#### REFERENCES

Alexandersen M., Gladman B., Kavelaars J. J., Petit J.-M., Gwyn S. D. J., Shankman C. J., Pike R. E., 2016, AJ, 152, 111

Bannister M. T., et al., 2018, ApJS, 236, 18

Bottke W. F., Morbidelli A., Jedicke R., Petit J.-M., Levison H. F., Michel P., Metcalfe T. S., 2002, Icarus, 156, 399

Bottke W. F. J., Vokrouhlický D., Rubincam D. P., Nesvorný D., 2006, Annu. Rev. Earth Planet. Sci., 34, 157

Brunini A., Melita M. D., 1998, Icarus, 135, 408

Cambioni S., et al., 2018, in Lunar and Planetary Science Conference. Lunar and Planetary Science Conference. p. 1149

Collins M. D., 2020, in American Astronomical Society Meeting Abstracts. American Astronomical Society Meeting Abstracts. p. 277.01

```
Connors M., Wiegert P., Veillet C., 2011, Nature, 475, 481
Ćuk M., Hamilton D. P., Holman M. J., 2012, MNRAS, 426, 3051
Duncan M., Quinn T., Tremaine S., 1989, Icarus, 82, 402
Evans N. W., Tabachnik S., 1999, Nature, 399, 41
Evans N. W., Tabachnik S. A., 2002, MNRAS, 333, L1
Gladman B., 1993, Icarus, 106, 247
Gladman B., Duncan M., 1990, AJ, 100, 1680
Gladman B., et al., 2012, AJ, 144, 23
Granvik M., et al., 2018, Icarus, 312, 181
Greenberg A. H., Margot J.-L., Verma A. K., Taylor P. A., Hodge S. E.,
    2020, AJ, 159, 92
Greenstreet S., Ngo H., Gladman B., 2012, Icarus, 217, 355
Greenstreet S., Gladman B., Ngo H., 2020, AJ, 160, 0
Holman M. J., 1997, Nature, 387, 785
Holman M. J., Wisdom J., 1993, AJ, 105, 1987
Levison H. F., Duncan M. J., 1994, Icarus, 108, 18
Markwardt L., Gerdes D. W., Malhotra R., Becker J. C., Hamilton S. J.,
    Adams F. C., 2020, MNRAS, 492, 6105
Michel P., Froeschlé C., 1997, Icarus, 128, 230
Morais M., Morbidelli A., 2002, Icarus, 160, 1
Morbidelli A., Walsh K. J., O'Brien D. P., Minton D. A., Bottke W. F., 2015,
    The Dynamical Evolution of the Asteroid Belt. University of Arizona
    Press, pp 493–507, doi:10.2458/azu_uapress_9780816532131-ch026
Petit J. M., et al., 2011, AJ, 142, 131
Steffl A. J., Cunningham N. J., Shinn A. B., Durda D., 2013, Icarus, 223, 48
Tabachnik S. A., Evans N. W., 2000, MNRAS, 319, 63
Vokrouhlický D., Farinella P., Bottke W. F., 2000, Icarus, 148, 147
```

This paper has been typeset from a  $T_EX/I_AT_EX$  file prepared by the author.

Zhou L., Xu Y.-B., Zhou L.-Y., Dvorak R., Li J., 2019, A&A, 622, A97

Volk K., Malhotra R., 2008, ApJ, 687, 714

Weidenschilling S. J., 1978, Icarus, 35, 99

Wisdom J., 1980, AJ, 85, 1122

 $<sup>^4</sup>$  More rigorously, < 5 at 95% confidence, for then if 60% survive we would expect 3 and the Poisson probability of zero objects when the expected number is three is 5%.