Charge radii of exotic potassium isotopes challenge nuclear theory and the magic character of N = 32

Á. Koszorús^{1*†} X. F. Yang^{2,1*} W. G. Jiang^{3,4,5} S. J. Novario^{3,4} S. W. Bai² J. Billowes⁶ C. L. Binnersley⁶ M. L. Bissell⁶ T. E. Cocolios¹ B. S. Cooper⁶ R. P. de Groote^{7,8} A. Ekström⁵ K. T. Flanagan^{6,9} C. Forssén⁵ S. Franchoo¹⁰ R. F. Garcia Ruiz^{11,12} F. P. Gustafsson¹ G. Hagen^{4,3} G. R. Jansen⁴ A. Kanellakopoulos¹ M. Kortelainen^{7,8} W. Nazarewicz¹³ G. Neyens^{1,11} T. Papenbrock^{3,4} P.-G. Reinhard¹⁴ B. K. Sahoo¹⁵ C. M. Ricketts⁶ A. R. Vernon^{1,6} S. G. Wilkins¹⁶

¹KU Leuven, Instituut voor Kern- en Stralingsfysica, B-3001 Leuven, Belgium. ²School of Physics and State Key Laboratory of Nuclear Physics and Technology, Peking University, Beijing 100871, China. ³Department of Physics and Astronomy, University of Tennessee, Knoxville, Tennessee 37996, USA. ⁴Physics Division, Oak Ridge National Laboratory, Oak Ridge, TN 37831, USA. ⁵Department of Physics, Chalmers University of Technology, SE-412 96 Göteborg, Sweden. ⁶School of Physics and Astronomy, The University of Manchester, Manchester M13 9PL, United Kingdom. ⁷Department of Physics, University of Jyväskylä, PB 35(YFL) FIN-40351 Jyväskylä, Finland. ⁸Helsinki Institute of Physics, University of Helsinki, P.O. Box 64, FI-00014 Helsinki, Finland. ⁹Photon Science Institute Alan Turing Building, University of Manchester, Manchester M13 9PY, United Kingdom. ¹⁰Institut de Physique Nucléaire Orsay, IN2P3/CNRS, 91405 Orsay Cedex, France. ¹¹Experimental Physics Department, CERN, CH-1211 Geneva 23, Switzerland. ¹²Massachusetts Institute of Technology, Cambridge, MA 02139, USA. ¹³Department of Physics and Astronomy and FRIB Laboratory. Michigan State University, East Lansing, Michigan 48824, USA. ¹⁴Institut für Theoretische Physik, Universität Erlangen, Germany. ¹⁵Atomic, Molecular and Optical Physics Division, Physical Research Laboratory, Navrangpura, Ahmedabad 380009, India. ¹⁶Engineering Department, CERN, CH-1211 Geneva 23, Switzerland. * Corresponding authors: Xiaofei Yang (xiaofei.yang@pku.edu.cn), Á. Koszorús (A.Koszorus@liverpool.ac.uk) [†] Present address: Oliver Lodge Laboratory, University of Liverpool, Liverpool, UK.

Nuclear charge radii are sensitive probes of different aspects of the nucleon-nucleon interaction and the bulk properties of nuclear matter; thus, they provide a stringent test and challenge for nuclear theory. The calcium region has been of particular interest, as experimental evidence has suggested a new 'magic' number at N = 32 [1–3], while the unexpectedly large increases in the charge radii [4, 5] open new questions about the evolution of nuclear size in neutron-rich systems. By combining the collinear resonance ionization spectroscopy method with β -decay detection, we were able to extend the charge radii measurement of potassium (Z = 19)isotopes up to the exotic ⁵²K ($t_{1/2} = 110$ ms), produced in minute quantities. Our work provides the first charge radii measurement beyond N = 32 in the region, revealing no signature of the magic character at this neutron number. The results are interpreted with two state-of-the-art nuclear theories. For the first time, a long sequence of isotopes could be calculated with coupled-cluster calculations based on newly developed nuclear interactions. The strong increase in the charge radii beyond N = 28is not well captured by these calculations, but is well reproduced by Fayans nuclear density functional theory, which, however, overestimates the odd-even staggering effect. These findings highlight our limited understanding on the nuclear size of neutron-rich systems, and expose pressing problems that are present in some of the best current models of nuclear theory.

The charge radius is a fundamental property of the atomic nucleus. Though it globally scales with the nuclear mass as $A^{1/3}$, the nuclear charge radius additionally exhibits appreciable isotopic variations that are the result of complex interactions between protons and neutrons. Indeed, charge radii reflect various nuclear structure phenomena such as halo structures [6, 7], shape staggering [8] and shape coexistence [9], pairing correlations [10, 11], neutron skins[12] and the occurrence of nuclear magic numbers [5, 13, 14]. The term 'magic number' refers to the number of protons or neutrons corresponding to completely filled shells, thus resulting in an enhanced stability and a relatively small charge radius.

In the nuclear mass region near potassium, the isotopes with neutron number N = 32 are proposed to be 'magic', based on an observed sudden decrease in binding energy beyond N = 32 [2, 3] and high excitation energy of the first excited state in 52 Ca [1]. The nuclear charge radius is also a sensitive indicator of 'magicity': a sudden increase in the charge radii of isotopes is observed after crossing the classical neutron magic numbers N = 28, 50, 82 and 126 [5, 13–15]. Therefore, the experimentally observed strong increase in the charge radii between N = 28 and N = 32 of calcium [4] and potassium chains [5], and in particular the large radius of 51 K and 52 Ca (both having 32 neutrons) have attracted significant attention.

One aim of the present study is therefore to shed light on several open questions in this region: how does the nuclear size of very neutron-rich nuclei evolve, and is there any evidence for the 'magicity' of N = 32 from nuclear size measurement? We furthermore provide new data to test several newly developed nuclear models, which aim at understanding the evolution of nuclear charge radii of exotic isotopes with large neutron-toproton imbalance. So far, all *ab initio* nuclear methods, allowing for systematically improvable calculations based

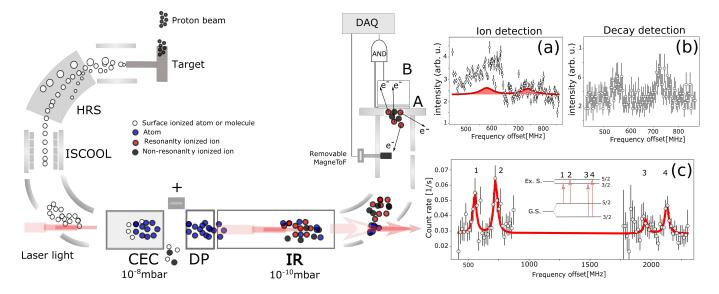


Figure 1. Left: The CRIS setup at ISOLDE, CERN. The nuclei of interest were produced via various nuclear reactions after a 1.4-GeV proton beam impinged onto a UCx target. These diffused out of the target, into an ion source, and underwent surface ionization. The ion beam was then mass separated using a High Resolution Separator (HRS), and subsequently cooled and bunched in a linear Paul trap (ISCOOL). The bunched ion beam was guided towards the CRIS beamline, where the ions were first neutralized in a charge-exchange cell filled with potassium vapor. The neutral atoms were then delivered to the interaction region. Here the bunched beam of atoms was collinearly overlapped with the laser pulses to achieve resonance laser ionization. The ionized radioactive potassium ions could then be detected using either a MagneToF ion detector shown in (a), or plastic scintillator detectors (b). (c) The hfs of 52 K measured with the scintillator detectors. Figures (a), (b) and (c) show the detected events as a function of the laser frequency detuning.

on realistic Hamiltonians with nucleon-nucleon and three-nucleon potentials, have failed to explain the enhanced nuclear sizes beyond N = 28 in the calcium isotopes [4, 16]. Meanwhile, nuclear Density Functional Theory (DFT) using Fayans functionals has been successful in predicting the increase in the charge radii of isotopes in the proton-magic calcium chain [11], as well as the kinks in the proton-magic tin and lead [13]. These state-of-the-art theoretical approaches have been predominantly used to study the charge radii of even-Z isotopes, and only very recently could charge radii of odd-Z Cu (Z = 29) isotopes be investigated with Abody in-medium similarity renormalization group (IM-SRG) method and Fayans-DFT [10].

Laser spectroscopy techniques yield the most accurate and precise measurements of the charge radius for radioactive nuclei. These highly efficient and sensitive experiments at radioactive ion beam facilities have expanded our knowledge of nuclear charge radii distributed throughout the nuclear landscape [17]. Laser spectroscopy achieves this in a nuclear-modelindependent way by measuring the small perturbations of the atomic hyperfine energy levels due to the electromagnetic properties of the nucleus. Although these hyperfine structure (hfs) effects are as small as one part in a million compared to the total transition frequency, they can nowadays be measured with remarkable precision and efficiency, even for shortlived, weakly-produced, exotic isotopes [10].

To enhance the sensitivity of the high-resolution,

optically detected collinear laser spectroscopy method that was previously used to measure the mean-square charge radii of the potassium isotopes [5, 18, 19], we used the Collinear Resonance Ionization Spectroscopy (CRIS) experimental setup at the ISOLDE facility of CERN. This allows very exotic isotopes to be studied with the same resolution as the optically detected method [10, 20]. Relevant details of the ISOLDE radioactive beam facility and the CRIS setup are depicted in Fig. 1 (see Methods for details). The CRIS method relies on the step-wise resonant laser excitation and ionization of atoms. For this experiment, a narrowband laser was used to excite potassium atoms from one of the hfs components of the atomic ground state into a hyperfine energy level of an excited state. From there, another excitation and subsequent laser ionization were induced by broadband high-power laser beams, as discussed in Ref. [21]. The resulting ions were deflected from the remaining (neutral) particles in the beam, and were detected with an ion detector. This method allows nearly background-free ion detection, and thus has very high sensitivity, provided that the contaminating beam particles are not ionized (through e.g. collisional ionisation or due to the highpower non-resonant laser beams). By counting the ions as a function of the laser frequency, the energy differences between the atomic hyperfine transitions were measured. If measurements are performed on more than one isotope, the difference in mean-square charge radius of these isotopes can be obtained from the difference in the hfs centroid frequency of two isotopes (the isotope shift) with

mass numbers A and A': $\delta \nu^{A,A'} = \nu^A - \nu^{A'}$.

In order to apply the CRIS method to study a light element such as potassium, where the optical transition exhibits a lower sensitivity to the nuclear properties, the long-term stability and accurate measurement of the laser frequency had to be investigated. The details of the relevant developments are presented in Ref. [22], where the method was validated by measuring the mean-square charge radii of ${}^{38-47}$ K isotopes with high precision. For the most exotic isotope, there was an additional challenge: a large isobaric contamination at mass A = 52, measured to be 2×10^4 times more intense than the 52 K beam of interest. The resulting detected background rate was found to be an order of magnitude higher than that of the resonantly ionized 52 K ions. In addition, this background rate was found to strongly fluctuate in time, making a measurement with ion detection impossible (see the hfs spectrum in Fig. 1(a)). Taking advantage of the short half-life of 52 K ($t_{1/2} = 110$ ms) and the fact that the isobaric contamination is largely due to the stable isotope ${}^{52}Cr$, an alternative detection setup was developed, which can distinguish the stable contamination from the radioactive ⁵²K. A thin and a thick scintillator detector were installed behind the CRIS setup (Fig. 1). These detectors were used to count the β -particles emitted though the decay of ⁵²K. With this setup, the fluctuations in the background rate and signal-to-background ratio were significantly improved, as seen in Fig. 1(b). The obtained hfs spectrum of 52 K is presented in Fig. 1(c). Note that the hfs spectra of ${}^{47-51}$ K were re-measured with the standard CRIS method, and 50,51 K were measured with both ion- and β detection. This allows a consistent calculation of isotope shifts of ${}^{47-52}$ K (See Tab II in Methods for details).

The changes in the mean-square charge radii $\delta \langle r^2 \rangle$ are calculated from the isotope shift $\nu^{AA'}$ via

$$\delta \langle r^2 \rangle = \frac{1}{F} \Big[\nu^{AA'} - (K_{\rm NMS} + K_{\rm SMS}) \frac{m_A - m_{A'}}{(m_A + m_e)m_{A'}} \Big].$$
(1)

Here F, $K_{\rm NMS}$ and $K_{\rm SMS}$ are the atomic field shift, specific mass shift and normal mass shift factors, respectively (see Methods for details). Previously published charge radii of potassium isotopes [5, 18, 19, 21, 23] have been extracted from the isotope shifts using an F-value calculated with a non-relativistic coupled-cluster method and an empirically determined $K_{\rm SMS}$ value, as reported in Ref. [24].

We employ the recently developed analytic response relativistic coupled-cluster (ARRCC) theory [25], an advanced atomic many-body method (see Methods for details), to calculate both the F and $K_{\rm SMS}$ constants. The newly calculated atomic field shift factor, F =-107.2(5) MHz fm² is in good agreement with the literature value F = -110(3) MHz fm², and is more precise. More importantly, the specific mass shift, a highly correlated atomic parameter, could be calculated from microscopic atomic theory for the first time. The calculated value, $K_{\rm SMS} = -14.0(22)$ GHz u,

Table I. Evaluated experimental isotope shifts $\delta \nu^{39,A}$, differences in mean-square charge radii $\delta \langle r^2 \rangle$, and charge radii $R_{\rm ch}$ of nuclei ${}^{36-52}$ K. Systematic errors are reported in square brackets. The procedure for the evaluation is discussed in the Methods.

1.100					
A	Ν	I^{π}	$\delta \nu^{39,A}$ (MHz)	$\delta \langle r^2 \rangle^{39,A} \ (\mathrm{fm}^2)$	$R_{\rm ch}~({\rm fm})$
36	17	2^{+}	-403(9)	-0.20(8)[4]	3.405(12)[6]
37	18	$3/2^{+}$	-264(6)	-0.11(6)[3]	3.419(8)[4]
38	19	3^{+}	-126.1(19)	-0.075(18)[14]	3.4241(26)[20]
39	20	$3/2^+$	0	0	3.435(0)[0]
40	21	4^{-}	125.63(9)	0.025(1)[13]	3.4386(1)[19]
41	22	$3/2^+$	235.47(9)	0.135(1)[26]	3.4546(1)[37]
42	23	2^{-}	352.4(10)	0.128(10)[38]	3.4536(15)[55]
43	24	$3/2^+$	459.0(12)	0.165(11)[49]	3.4590(16)[71]
44	25	2^{-}	565.1(8)	0.163(7)[60]	3.4586(11)[87]
45	26	$3/2^+$	661.7(16)	0.203(15)[70]	3.4644(22)[102]
46	27	2^{-}	764.1(14)	0.150(13)[80]	3.4568(19)[116]
47	28	$1/2^{+}$	858.4(9)	0.133(8)[90]	3.4543(12)[130]
48	29	1^{-}	926.4(9)	0.328(8)[99]	3.4825(12)[142]
49	30	$1/2^{+}$	994.2(11)	0.491(10)[108]	3.5057(15)[154]
50	31	0^{-}	1065.3(10)	0.592(9)[116]	3.5201(13)[165]
51	32	$3/2^+$	1130.6(14)	0.716(13)[124]	3.5377(18)[176]
52	33	(2^-)	1198(5)	0.79(5)[132]	3.549(7)[19]
52	33	(1^{-})	1118(5)	1.54(5)[132]	3.652(6)[18]
52	33	(3^{-})	1237(5)	0.43(5)[132]	3.497(7)[19]

is more precise than the empirical value, $K_{\rm SMS}$ = -15.4(38) GHz u from Ref. [24], and shows good agreement. Table I presents the isotope shifts, changes in mean-square charge radii, and absolute charge radii of ${}^{36-52}$ K which were extracted using these new atomic constants. The isotope shifts and charge radii have been re-evaluated using all available data, as described in the Methods section. In Fig. 2(a) these charge radii are compared with values obtained using the atomic factors taken from Ref. [24]. Good agreement is obtained, while the systematic error due to the uncertainty on the atomic factors is clearly reduced. A future measurement of the absolute radii of radioactive potassium isotopes through non-optical means (e.g. electron scattering at the SCRIT facility [26]), would help reduce the systematic uncertainties.

Previously, the nuclear spin and parity of 52 K was tentatively assigned to be $I^{\pi} = (2^{-})$, based on the very weak feeding into the 52 Ca ground state [27]. Here, we have analysed our data assuming two other alternative spin options. Given that the I = 1 and I =3 assumptions produce unrealistically small and large charge radii (see Fig. 2(a)), our study further supports an I = 2 assignment.

The inset in Fig. 2(a) compares the changes in meansquare charge radii (relative to the radius of isotope with neutron number N = 28) of several isotopic chains in this mass region, up to Z = 26. A remarkable observation is that the charge radii beyond N = 28 follow the same steep increasing trend, irrespective of the number of protons in the nucleus. Beyond N = 32, data are

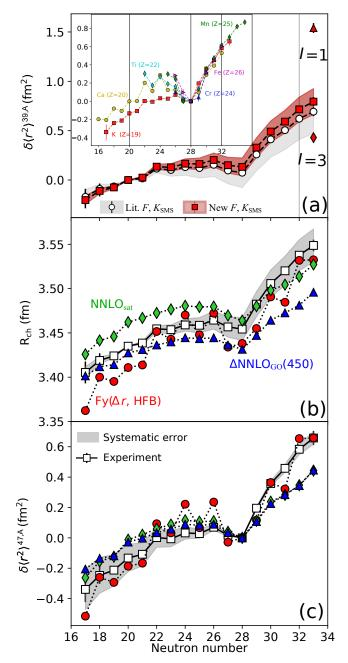


Figure 2. (a) Changes in the mean-square charge radii of potassium isotopes using the newly calculated atomic field shift (F) and specific mass shift $(K_{\rm SMS})$ factors, as well as the values from Ref. [24]. The red and gray bands indicate the uncertainties originating from these atomic constants, respectively. The inset shows the changes in the mean-square charge radii of neighbouring elements. The agreement of the data for different isotopic chains above N = 28 is striking. (b) Comparison of the measured charge radii of potassium isotopes with nuclear coupled-cluster calculations using two interactions (NNLO_{sat} and Δ NNLO_{GO}(450)) derived from the chiral effective field theory, and with the Fayans-DFT calculations with the Fy(Δr , HFB) energy density functional. (c) Changes in the mean-square charge radii of potassium relative to ⁴⁷K, in which the systematic uncertainties near N = 28 are largely cancelled.

only available for potassium (this work) and manganese (Z = 25) [28]. Both charge radius trends are very similar, with no signature of a characteristic kink that would indicate 'magicity' at N = 32.

Previously, ab initio coupled cluster (CC) calculations based on the NNLO_{sat} interaction [29] were used to describe the nuclear charge radii in calcium isotopes [4, At that time, calculations in this framework 12|.could only be performed for spherical isotopes near 'doubly-magic' nuclei. While these calculations predicted the absolute charge radii near ^{40,48}Ca very well, they failed to reproduce the observed large charge radii around neutron number N = 32. In Fig. 2(b)we compare the experimental data to CC calculations that start from a symmetry-breaking reference state, which allows us to compute charge radii of all potassium isotopes (see Methods for details). Results obtained with the NNLO_{sat} interaction significantly overestimate the experimental data near stability, where the experimental uncertainties on the total radii are the smallest. This interaction was fitted to experimental binding energies and charge radii of selected nuclei up to mass number A = 25 [29]. Therefore, a newly constructed $\Delta NNLO_{GO}(450)$ interaction was developed, which includes pion-physics and effects of the $\Delta(1232)$ isobar. This interaction is constrained by properties of only light nuclei with mass numbers $A \leq 4$ and by nuclear matter at the saturation point (i.e. its saturation energy and density, and its symmetry energy, see Methods for details). By virtue of including saturation properties, CC calculations using the $\Delta NNLO_{GO}(450)$ interaction yield an improvement in the accuracy of the description of potassium charge radii near stability, as shown in Fig. 2(b). However, both NNLO_{sat} and $\Delta NNLO_{GO}(450)$ interactions still underestimate the steep increase observed beyond N = 28. This is better visualised by plotting the differences in meansquare charge radii relative to ${}^{47}\mathrm{K}$ (with neutron number N = 28), $\delta \langle r^2 \rangle^{47,A}$, shown in Fig. 2(c). The systematic uncertainties near N = 28 are strongly reduced by choosing this reference. It is also worth noting that, for $\delta \langle r^2 \rangle^{47,A}$ below N = 28, both interactions show a good agreement with experimental results within the systematic uncertainty.

What can be the reason for the underestimation of charge radii for N > 28? The reference state in CC calculations is the axial Hartree-Fock state. For nearly spherical nuclei, a general (triaxial) cranked HFB state that breaks time-reversal and gauge symmetries could perhaps provide a better reference. Also, since the angular momentum was not restored, the associated correlations are missing as well in CC results.

The DFT is the method of choice for heavy systems. Nuclei with $Z \approx 20$ cover the region where both methods, DFT and CC, can be successfully applied. Our DFT calculations use in particular the Fayans functional Fy(Δ r,HFB) [30] (see Methods for details) which was developed with a focus on charge radii. This method closely reproduces the absolute charge radii of calcium isotopes, including the steep increase beyond N = 28[11]. Furthermore, $Fy(\Delta r, HFB)$ reproduces the absolute radii of the magic tin [13], cadmium [31] as well as the odd-Z copper isotopes [10]. It is to be noted however, that the potassium isotopes are a lighter system in which the polarization effects are expected to be stronger than in the heavier copper isotopes. To account for that, we extended the Favans-DFT framework to allow for deformed HFB solutions. The isotopic chain contains odd-odd nuclei and the present DFT and CC treatment does not allow a clean spin selection for these. Consequently, the HFB calculations provide an averaged description for the odd-odd isotopes. As seen in Fig. 2(b), except for the neutron-poor side, $Fy(\Delta r, HFB)$ calculations reproduce the average global trend rather well, in particular the steep increase above N = 28. However, this model grossly overestimates the odd-even staggering. The odd-even staggering in the potassium isotopes is significantly reduced with respect to calcium isotopes. This is very well captured by the CC calculations, due to the fact that these describe in detail the many-body correlations (see Methods for details). In nuclear DFT, local many-body correlations are treated less precisely.

In summary, this work presents the first measurement of nuclear charge radii beyond the proposed 'magic' number N = 32 in the calcium region. This was achieved by combining collinear resonance ionization spectroscopy with β -decay detection, enabling the exotic isotope 52 K to be studied, despite its short half-life, low production rate and poor purity. Taking advantage of recent developments in atomic calculations, precise charge radii of the potassium chain were extracted. No sudden change in the ⁵²K charge radius is observed, thus no signature for 'magicity' at N = 32 is found. The comparison with nuclear theory predictions for the demanding case of potassium isotopes helps to uncover more about the strengths and open problems in current state-of-the-art nuclear models. CC calculations based on the new nucleon-nucleon potentials derived from chiral effective field theory, optimized with few-body nuclei properties as well as nuclear saturation properties. describe very well the absolute nuclear charge radii of the potassium isotopes near stability, and also the small odd-even staggering. However, the steep rise in charge radii above N = 28 remains underestimated. The similarity in the performance of $\Delta NNLO_{GO}(450)$ and $NNLO_{sat}$ interactions suggests that the charge radii beyond N = 28 are insensitive to the details of chiral interactions at next-to-next-to-leading-order, and some crucial ingredient is lacking in these many-body methods. The Fayans-DFT model captures the general trend across the measured isotopes and reproduces the absolute radii rather well, including the steep increase up to N =33. However, this model overestimates the odd-even staggering significantly. These findings highlight our limited understanding on the size of neutron-rich nuclei,

and will undoubtedly trigger further developments in nuclear theory as demanding nuclear data on charge radii keeps uncovering problems with the best current models.

Acknowledgments We acknowledge the support of the ISOLDE collaboration and technical teams. This work was supported in part by the National Key R&D Program of China (Contract No: 2018YFA0404403); the National Natural Science Foundation of China (No:11875073); the BriX Research Program No. P7/12, FWO-Vlaanderen (Belgium), GOA 15/010 from KU Leuven; ERC Consolidator Grant no. 648381 (FNPMLS); the STFC consolidated grants ST/L005794/1 and ST/L005786/1 and Ernest Rutherford Grant No. ST/L002868/1;the EU Horizon2020 research and innovation programme through ENSAR2 (no. 654002); the U.S. Department of Energy, Office of Science, Office of Nuclear Physics under grants DE-00249237, DE-FG02-96ER40963 and DE-SC0018223 (SciDAC-4 NUCLEI collaboration). This work received funding from the European Research Council (ERC) under the European Union's Horizon 2020 research and innovation programme (Grant agreement No. 758027), the Swedish Research Council grant 2017-04234, and the Swedish Foundation for International Cooperation in Research and Higher Education (STINT) grant IG2012-5158. BKS acknowledges use of Vikram-100 HPC cluster of Physical Research Laboratory, Ahmedabad for atomic Computer time was provided by the calculations. Innovative and Novel Computational Impact on Theory and Experiment (INCITE) program. This research used resources of the Oak Ridge Leadership Computing Facility and of the Compute and Data Environment for Science (CADES) located at Oak Ridge National Laboratory, which is supported by the Office of Science of the Department of Energy under Contract No. DE-AC05-00OR22725.

Author contribution A.K., X.F.Y., S.W.B. J.B., C.L.B., M.L.B., T.E.C., B.S.C., R.P.d.G., K.T.F., S.F., R.F.G.R., F.P.G., A.K., G.N., C.M.R, A.R.V., and S.G.W. performed the experiment. A.K., X.Y. led the experiment and A.K., X.Y., R.F.G.R. and S.W.B. designed, simulated and installed the β -detection system. A.K., X.F.Y. performed the data analysis. W.G.J., G.H., T.P., A.E., G.R.J, S.N. C.F. developed the $\Delta NNLO_{GO}$ interactions and performed the CC calculation. W.N., P.-G.R., M.K. performed the DFT calculation. B.K.S. performed the atomic physics calculations. A.K., X.F.Y., G.N., W.N., P-G.R., G.H. and T.P. prepared the manuscript. A.K., X.F.Y., G.N., W.N., P.-G.R. and G.H. prepared the figures. All authors discussed the results and contributed to the manuscript at all stages. A.K., X.F.Y contributed equally to this work.

Ethics declarations

The authors declare no competing interests.

Data Availability Statement

The data that support the findings of this study are

request.

- Huck, A. et al. Beta decay of the new isotopes ⁵²K, ⁵²Ca, and ⁵²Sc; a test of the shell model far from stability. *Phys. Rev. C* **31**, 2226–2237 (1985). URL https://link.aps. org/doi/10.1103/PhysRevC.31.2226.
- Wienholtz, F. et al. Masses of exotic calcium isotopes pin down nuclear forces. Nature 498, 346-349 (2013). URL http://www.nature.com/articles/nature12226.
- [3] Rosenbusch, M. et al. Probing the N = 32 shell closure below the magic proton number Z = 20: Mass measurements of the exotic isotopes ^{52,53}K. Phys. Rev. Lett. **114**, 202501 (2015). URL https://link.aps.org/ doi/10.1103/PhysRevLett.114.202501.
- [4] Garcia Ruiz, R. F. et al. Unexpectedly large charge radii of neutron-rich calcium isotopes. Nat. Phys. 12, 594-598 (2016). URL http://www.nature.com/articles/ nphys3645.
- [5] Kreim, K. et al. Nuclear charge radii of potassium isotopes beyond N = 28. Phys. Lett. B 731, 97 - 102 (2014). URL http://www.sciencedirect.com/science/ article/pii/S0370269314001038.
- [6] Nörtershäuser, W. et al. Nuclear Charge Radii of ^{7,9,10}Be and the One-Neutron Halo Nucleus ¹¹Be. Phys. Rev. Lett. **102**, 062503 (2009). URL https://link.aps.org/doi/ 10.1103/PhysRevLett.102.062503.
- Mueller, P. et al. Nuclear charge radius of ⁸He. Phys. Rev. Lett. 99, 252501 (2007). URL https://link.aps. org/doi/10.1103/PhysRevLett.99.252501.
- [8] Marsh, B. A. et al. Characterization of the shapestaggering effect in mercury nuclei. Nat. Phys. 14, 1163-1167 (2018). URL http://www.nature.com/articles/ s41567-018-0292-8.
- Yang, X. F. et al. Isomer shift and magnetic moment of the long-lived 1/2⁺ isomer in ⁷⁹₃₀Zn₄₉: Signature of shape coexistence near ⁷⁸Ni. Phys. Rev. Lett. 116, 182502 (2016). URL https://link.aps.org/doi/10. 1103/PhysRevLett.116.182502.
- [10] de Groote, R. et al. Measurement and microscopic description of odd-even staggering of charge radii of exotic copper isotopes. Nat. Phys. 16, 620-624 (2020). URL https://doi.org/10.1038/s41567-020-0868-y.
- Miller, A. J. et al. Proton superfluidity and charge radii in proton-rich calcium isotopes. Nat. Phys. 15, 432– 436 (2019). URL http://www.nature.com/articles/ s41567-019-0416-9.
- [12] Hagen, G. et al. Neutron and weak-charge distributions of the ⁴⁸Ca nucleus. Nat. Phys. 12, 186-190 (2016). URL http://www.nature.com/articles/nphys3529.
- [13] Gorges, C. et al. Laser Spectroscopy of Neutron-Rich Tin Isotopes: A Discontinuity in Charge Radii across the N = 82 Shell Closure. Phys. Rev. Lett. 122, 192502 (2019). URL https://link.aps.org/doi/10. 1103/PhysRevLett.122.192502.
- [14] Goddard, P. M., Stevenson, P. D. & Rios, A. Charge radius isotope shift across the N = 126 shell gap. Phys. Rev. Lett. 110, 032503 (2013). URL https://link.aps. org/doi/10.1103/PhysRevLett.110.032503.
- [15] Procter, T. J. *et al.* Nuclear mean-square charge radii of ${}^{63,64,66,68}Ga$ nuclei: No anomalous behavior at N = 32.

Phys. Rev. C 86, 034329 (2012). URL https://link.aps.org/doi/10.1103/PhysRevC.86.034329.

- [16] Somà, V., Navrátil, P., Raimondi, F., Barbieri, C. & Duguet, T. Novel chiral hamiltonian and observables in light and medium-mass nuclei. *Phys. Rev. C* 101, 014318 (2020). URL https://link.aps.org/doi/10. 1103/PhysRevC.101.014318.
- [17] Campbell, P., Moore, I. & Pearson, M. Laser spectroscopy for nuclear structure physics. Prog. Part. Nucl. Phys. 86, 127-180 (2016). URL http://www.sciencedirect.com/science/article/ pii/S0146641015000915.
- [18] Touchard, F. et al. Isotope shifts and hyperfine structure of ³⁸⁻⁴⁷K by laser spectroscopy. Phys. Lett. B 108, 169
 171 (1982). URL http://www.sciencedirect.com/ science/article/pii/0370269382911674.
- [19] Rossi, D. M. et al. Charge radii of neutron-deficient ³⁶K and ³⁷K. Phys. Rev. C 92, 014305 (2015). URL https: //link.aps.org/doi/10.1103/PhysRevC.92.014305.
- [20] de Groote, R. P. et al. Use of a Continuous Wave Laser and Pockels Cell for Sensitive High-Resolution Collinear Resonance Ionization Spectroscopy. Phys. Rev. Lett. 115, 132501 (2015). URL https://link.aps.org/doi/10. 1103/PhysRevLett.115.132501.
- [21] Koszorús, A. et al. Precision measurements of the charge radii of potassium isotopes. *Phys. Rev. C* 100, 034304 (2019). URL https://link.aps.org/doi/10. 1103/PhysRevC.100.034304.
- [22] Koszorús, A. et al. Resonance ionization schemes for high resolution and high efficiency studies of exotic nuclei at the cris experiment. Nucl. Instrum. Methods Phys. Res., Sect. B (2019). URL http://www.sciencedirect.com/ science/article/pii/S0168583X19302277.
- [23] Behr, J. A. et al. Magneto-optic Trapping of β-Decaying ³⁸K^m, ³⁷K from an on-line Isotope Separator. Phys. Rev. Lett. **79**, 375–378 (1997). URL https://link.aps.org/ doi/10.1103/PhysRevLett.**79**.375.
- [24] Martensson-Pendrill, A. M., Pendrill, L., Salomonson, A., Ynnerman, A. & Warston, H. Reanalysis of the isotope shift and nuclear charge radii in radioactive potassium isotopes. J. Phys. B: At. Mol. Opt. Phys 23, 1749–1761 (1990). URL https://iopscience.iop.org/ article/10.1088/0953-4075/23/11/012/meta.
- [25] Sahoo, B. K. et al. Analytic response relativistic coupledcluster theory: the first application to indium isotope shifts. New J. Phys. 22, 012001 (2020). URL https: //doi.org/10.1088%2F1367-2630%2Fab66dd.
- [26] Ohnishi, T. et al. The SCRIT electron scattering facility project at RIKEN RI beam factory. *Physica Scripta* **T166**, 014071 (2015). URL https://doi.org/10.1088% 2F0031-8949%2F2015%2Ft166%2F014071.
- [27] Perrot, F. et al. β-decay studies of neutron-rich K isotopes. Phys. Rev. C 74, 014313 (2006). URL https: //link.aps.org/doi/10.1103/PhysRevC.74.014313.
- [28] Heylen, H. et al. Changes in nuclear structure along the Mn isotopic chain studied via charge radii. Phys. Rev. C 94, 054321 (2016). URL https://link.aps.org/doi/ 10.1103/PhysRevC.94.054321.

- [29] Ekström, A. et al. Accurate nuclear radii and binding energies from a chiral interaction. Phys. Rev. C 91, 051301 (2015). URL https://link.aps.org/doi/10. 1103/PhysRevC.91.051301.
- [30] Reinhard, P.-G. & Nazarewicz, W. Toward a global description of nuclear charge radii: Exploring the Fayans energy density functional. *Phys. Rev. C* 95, 064328 (2017). URL https://link.aps.org/doi/10. 1103/PhysRevC.95.064328.
- [31] Hammen, M. et al. From calcium to cadmium: Testing the pairing functional through charge radii measurements of ¹⁰⁰⁻¹³⁰Cd. Phys. Rev. Lett. **121**, 102501 (2018). URL https://link.aps.org/doi/10. 1103/PhysRevLett.121.102501.
- [32] Gins, W. et al. Analysis of counting data: Development of the satlas python package. Comput. Phys. Commun. 222, 286 - 294 (2018). URL http://www.sciencedirect.com/science/article/ pii/S0010465517302990.
- [33] Wang, M. et al. The AME2016 atomic mass evaluation (II). tables, graphs and references. Chin. Phys. C 41, 030003 (2017). URL https://iopscience.iop.org/ article/10.1088/1674-1137/41/3/030003/meta.
- [34] Fricke, G. & Heilig, K. Nuclear charge radii in "elementary particles, nuclei and atoms". URL https://materials.springer.com/lb/docs/sm_ lbs_978-3-540-45555-4_21. Springer-Verlag Berlin Heidelberg.
- [35] Bendali, N., Duong, H. T. & Vialle, J. L. High-resolution laser spectroscopy on the D1 and D2 lines of ^{39,40,41}K using RF modulated laser light. J. Phys. B: At. Mol. Opt. Phys. 14, 4231-4240 (1981). URL https://iopscience.iop.org/article/10.1088/0022-3700/14/22/009/meta.
- [36] Falke, S., Tiemann, E., Lisdat, C., Schnatz, H. & Grosche, G. Transition frequencies of the *D* lines of ³⁹K, ⁴⁰K, and ⁴¹K measured with a femtosecond laser frequency comb. *Phys. Rev. A* 74, 032503 (2006). URL https://link.aps.org/doi/10.1103/ PhysRevA.74.032503.
- [37] Petersen, P. et al. Models for combining random and systematic errors. assumptions and consequences for different models. Clin. Chem. Lab. Med. 39, 589–595 (2001).
- [38] Tichai, A., Müller, J., Vobig, K. & Roth, R. Natural orbitals for ab initio no-core shell model calculations. *Phys. Rev. C* 99, 034321 (2019). URL https://link. aps.org/doi/10.1103/PhysRevC.99.034321.
- [39] Bartlett, R. J. & Musiał, M. Coupled-cluster theory in quantum chemistry. *Rev. Mod. Phys.* 79, 291-352 (2007). URL http://link.aps.org/doi/10.1103/RevModPhys. 79.291.
- [40] Ekström, A., Hagen, G., Morris, T. D., Papenbrock, T. & Schwartz, P. D. Δ isobars and nuclear saturation. *Phys. Rev. C* 97, 024332 (2018). URL https://link. aps.org/doi/10.1103/PhysRevC.97.024332.
- [41] Siemens, D. et al. Reconciling threshold and subthreshold expansions for pion-nucleon scattering. *Phys. Lett. B* 770, 27 - 34 (2017). URL http://www.sciencedirect. com/science/article/pii/S0370269317303131.
- [42] Hebeler, K., Bogner, S. K., Furnstahl, R. J., Nogga, A. & Schwenk, A. Improved nuclear matter calculations from chiral low-momentum interactions. *Phys. Rev. C* 83, 031301 (2011). URL https://link.aps.org/doi/

10.1103/PhysRevC.83.031301.

- [43] Fayans, S. A. Towards a universal nuclear density functional. JETP Lett. 68, 169 (1998). URL http: //dx.doi.org/10.1134/1.567841.
- [44] Minamisono, K. et al. Charge radii of neutron deficient ^{52,53}Fe produced by projectile fragmentation. Phys. Rev. Lett. **117**, 252501 (2016). URL http://link.aps.org/ doi/10.1103/PhysRevLett.117.252501.
- [45] Stoitsov, M. et al. Axially deformed solution of the skyrme-hartree-fock-bogoliubov equations using the transformed harmonic oscillator basis (ii) hfbtho v2.00d: A new version of the program. Comput. Phys. Comm. 184, 1592 - 1604 (2013). URL http://www.sciencedirect.com/science/article/ pii/S0010465513000301.

METHODS

The CRIS technique: The schematic layout of the CRIS setup is presented in Fig. 1. The mass selected ions were cooled and bunched in the ISCOOL device which operated at 100 Hz, the duty cycle of the CRIS experiment. The ion bunches typically have a 6 μs temporal width corresponding to a spatial length of around 1 m length. First, the bunched ion beam was neutralized in the CRIS beamline through collisions with potassium atoms in the charge-exchange cell (CEC). The remaining ions were deflected just after the CEC with an electrostatic deflector plate. In addition, atoms that were produced in highly excited states through the charge exchange process were field ionized and deflected out of the beam. The beam of neutral atoms passed through the differential pumping region and arrived in the 1.2-m interaction region (IR) maintained at a pressure of 10^{-10} mbar. Here the atom bunch was collinearly overlapped with 3 laser pulses, which were used to stepwise excite and ionize the potassium atoms. A detailed study of this particular resonance ionization scheme can be found in Ref. [21]. In the IR, ions can also be produced in non-resonant processes, introducing higher background rates [22]. Normally, the ions created in the IR are guided towards an ion detector (MagneToF). This technique was used for the measurement of ${}^{47-51}K$. The 51 K isotope was produced at a rate of less than 2000 particles per second and its hfs spectrum was measured in less than 2 hours. The study of ⁵²K, however, required a still more selective detection method. This isotope, produced at about 360 particles per second rate, is an isobar of the most abundant stable chromium isotope, which is the main contaminating species in the A = 52beam, with an intensity of 6×10^6 particles per second. In order to avoid the detection of the non-resonantly ionized ⁵²Cr, the CRIS setup was equipped with a decay detection station, placed behind the end flange of the beamline. The MagneToF detector was removed from the path of the ion beam, and the ionized bunches were implanted into a thin aluminium window with 1 mm thickness allowing the transmission of β particles with

energies larger than 0.6 MeV. The decay station behind this window consisted of a thin and thick scintillator detector (A and B in Fig. 1) for a coincidence detection of β -particles. The dimensions of the detectors were $1 \text{ mm} \times 6 \text{ cm} \times 6 \text{ cm}$ and $6 \text{ cm} \times 6 \text{ cm} \times 6 \text{ cm}$. The β counts detected in coincidence were recorded by the data acquisition system (DAQ) together with the laser frequency detuning. The DAQ recorded the number of events in the detectors with a timestamp. The timestamp of the proton bunches impinging into the target of ISOLDE was also recorded and used to define the time gates in the data analysis.

Laser system: A three-step resonance ionization scheme was used in this experiment. The laser light for the first excitation step was produced by a continuous wave (cw) titanium-sapphire (Ti:Sa) laser (M-Squared SolsTiS) pumped by an 18-W laser at 532 nm (Lighthouse Photonics). In order to avoid optical pumping to dark states due to long interaction times, this cw light was "chopped" into 50-ns pulses at a repetition rate of 100 Hz by using a Pockels cell [20]. The wavelength of this narrowband laser was tuned to probe the hfs of the 4s ${}^{2}S_{1/2} \rightarrow 4p {}^{2}P_{1/2}$ transition at 769 nm. Atoms in the excited 4p ${}^{2}P_{1/2}$ state were subsequently further excited to the $6s^{2}S_{1/2}$ atomic state by a pulsed dye laser (Spectron PDL SL4000) with a spectral bandwidth of 10 GHz. This dye laser was pumped by a 532 nm Nd:YAG laser (Litron TRLi 250-100) at a 100-Hz repetition rate. The fundamental output of the same Nd:YAG laser (1064 nm) was used for the final nonresonant ionization. The arrival of ion bunches and laser pulses in the interaction region were synchronized and controlled using a multi-channel pulse generator (Quantum Composers 9520 Series).

Charge radii extraction: The perturbation of the atomic states caused by the different nuclear charge distribution in isotopes leads to small differences in the atomic transition frequency, $\delta \nu^{AA'}$, between centroids $(\nu^A, \nu^{A'})$ of the hfs of two isotopes with mass number A and A'. The isotope shifts of ${}^{48-52}$ K were extracted from the hfs spectra of ${}^{47-52}$ K analyzed using the SATLAS [32] Python package, as displayed in third column of Table II, along with all available results from literature. More details on the analysis process can be found in Ref.[21]. The changes in the nuclear mean-square charge radii of ${}^{36-52}$ K can then be extracted from the isotope shifts using:

$$\delta\nu^{AA'} = K_{\rm MS} \frac{m_A - m_{A'}}{m_{A'}(m_A + m_e)} + F \delta \langle r^2 \rangle^{AA'},$$
 (2)

where $K_{\rm MS}$ and F are the atomic mass shift and field shift, m stands for the nuclear mass of isotopes A, A', and an electron. The nuclear mass was obtained by subtracting the mass of the electrons from the experimentally measured atomic mass reported in Ref.[33]. The atomic constants, $K_{\rm MS}$ and F, were calculated using the atomic ARRCC method as described below. The root-mean-square charge radii of these isotopes are:

$$R = \sqrt{\delta \langle r^2 \rangle + R_{39}^2},\tag{3}$$

where R_{39} is the charge radius of ³⁹K taken from Ref. [34].

Evaluation of the isotope shifts and charge radii: The isotope shifts of potassium isotopes were measured using several different techniques over many years, ranging from magneto-optical trap experiments [23] to laser spectroscopy of thermal [18, 35, 36] and accelerated beams [5, 19, 21], relying on photon and ion detection. The available results in Refs. [18, 19, 23, 35, 36] are referenced to the stable 39 K isotope, and are presented in the second column of Table II. The isotope shifts in Refs. [5, 21] and this work, shown in the third column of Table II, were extracted with respect to ⁴⁷K. The systematic error from the experiments is given in curly brackets. Note that the systematic uncertainties in collinear laser spectroscopy experiments are mostly related to the inaccuracy of the acceleration voltage. In this work, the systematic uncertainty was negligible by using the laser scanning approach [21] and a well-calibrated high-precision voltage divider (with a relative uncertainty of 5×10^{-5}) from PTB. In order to compile a consistent data set with reliable evaluation of uncertainties, the following steps were taken:

- 1) The isotope shifts obtained with respect to ${}^{47}\text{K}$ were recalculated relative to ${}^{39}\text{K}$, in order to link all data to the same reference. For this, the weighted average of all available $\delta\nu^{47,39}$ isotope shifts from Refs. [5, 21] is used as a reference. These rereferenced values are listed in the fifth column of Table II and their uncertainty is increased due to the additional error associated with $\overline{\delta\nu}^{39,47}$ (bold value in column six). Note that the systematic errors are always taken into account using the linear model [37], $\sigma = \sigma_{\text{sys}} + \sigma_{\text{stat}}$.
- 2) Next, the final isotope shift of each potassium isotope, $\overline{\delta\nu}^{39,A}$ (shown in the sixth column of Table II), was calculated as the weighted average (\hat{x}) of the available results (x_i) using:

$$\hat{x} = \frac{\sum_{i=1}^{n} (x_i \sigma_i^{-2})}{\sum_{i=1}^{n} \sigma_i^{-2}},$$
(4)

where σ_i is the total uncertainty of i^{th} measurement. The error of the weighted mean was obtained using:

$$\sigma_{\hat{x}} = \sqrt{\frac{1}{\sum_{i=1}^{n} \sigma_i^{-2}}},\tag{5}$$

Table II. Experimental re-evaluated isotope shifts, changes in mean-square charge radii and the absolute charge radii of $^{36-52}$ K. Experimental and theoretical systematic errors are reported in curly and square brackets, respectively. The statistical uncertainties are presented in brackets. The reference value for the charge radius of 39 K is taken from Ref. [34], where it is given without uncertainties.

А	$\delta \nu^{39,A}$ (MHz)	$\delta \nu^{47,A}$ (MHz)	Reference	$\delta \nu_{\rm re}^{39,A}$ (MHz)	$\overline{\delta\nu}^{39,A}$	$\delta \langle r^2 \rangle^{39,A} \ (\text{fm}^2)$	$R_{\rm ch}~({\rm fm})$
36	-403(5){4}	()	Ref. [19]	16 ()	-403(9)	-0.20(8)[4]	3.405(12)[6]
37	-264(3){3}		Ref. [19]		-264(6)	-0.11(6)[3]	3.419(8)[4]
38	-127.0(53)		Ref. [18]				
38		$-985.9(4){34}$	Ref. [5]	-127.5(39)	-126.1(19)	-0.075(18)[14]	3.4241(26)[20]
38		$-983.8(4)\{18\}$	Ref. [21]	-125.4(24)			
39		-862.5(9){30}	Ref. [5]		0	0	9.495
39		$-858.4(6){5}$	Ref. [21]		0	0	3.435
40	125.58(26)		Ref. [35]		195 62(0)	0.095(1)[19]	2.4996(1)[10]
40	125.64(10)		Ref. [36]		125.63(9)	0.025(1)[13]	3.4386(1)[19]
41	235.25(75)		Ref. [18]				
41	235.27(33)		Ref. [35]		235.47(9)	0.135(1)[26]	3.4546(1)[37]
41	235.49(9)		Ref. [36]				
42	351.7(19)		Ref. [18]				
42		$-506.7(7){17}$	Ref. [5]	351.7(26)	352.4(10)	0.128(10)[38]	3.4536(15)[55]
42		$-505.5(6){3}$	Ref. [21]	352.9(13)			
43	459.0(12)		Ref. [18]		459.0(12)	0.165(11)[49]	3.4590(16)[71]
44	564.3(14)		Ref. [18]				
44		$-292.1(5){10}$	Ref. [5]	566.3(17)	565.1(8)	0.163(7)[60]	3.4586(11)[87]
44		$-293.19(56){23}$	Ref. [21]	565.2(12)			
45	661.7(16)		Ref. [18]		661.7(16)	0.203(15)[70]	3.4644(22)[102]
46	762.8(15)		Ref. [18]				
46		$-91.6(5){3}$	Ref. [5]	766.8(12)	764.1(14)	0.150(13)[80]	3.4568(19)[116]
46		$-95.81(55)\{6\}$	Ref. [21]	762.6(11)			
47	857.5(17)		Ref. [18]		858.4(9)	0.133(8)[90]	3.4543(12)[130]
48		$67.9(4){3}$	Ref. [5]	926.3(11)	926.4(9)	0.328(8)[99]	3.4825(12)[142]
48		68.2(11)	This work	926.6(15)	920.4(9)	0.020(0)[99]	0.4020(12)[142]
49		$135.3(5)\{6\}$	Ref. [5]	993.7(14)	994.2(11)	0.491(10)[108]	3.5057(15)[154]
49		136.4(13)	This work	994.8(16)	994.2(11)	0.491(10)[100]	5.5057(15)[154]
50		$206.5(9){9}$	Ref. [5]	1064.9(20)	1065.3(10)	0.592(9)[116]	3.5201(13)[165]
50		207.1(8)	This work	1065.5(12)	1000.0(10)	0.092(9)[110]	0.0201(10)[100]
51		$273.2(14)\{11\}$	Ref. [5]	1131.6(27)	1130.6(14)	0.716(13)[124]	3.5377(18)[176]
51		271.9(13)	This work	1130.3(16)	1130.0(14)	0.710(13)[124]	
52		340(5)	This work	1198(5)	1198(5)	0.79(5)[132]	3.549(7)[19]

accounting for possible over-, or under-dispersion using:

$$\hat{\sigma}_{\overline{x}}^2 = \sigma_{\overline{x}}^2 \chi^2,\tag{6}$$

where χ^2 is the reduced chi-squared.

3) These evaluated isotope shifts were used to extract the changes in mean-square charge radii (column 7 of Table II) using the new theoretical values for the atomic field and mass shifts, obtained in this work. The absolute charge radii of all potassium isotopes (last column of Table II) were then calculated by using the above mentioned Eq.3, relative to the absolute radius of the stable ³⁹K [34]. Atomic coupled-cluster calculations: The wave function of an atomic state with a closed-shell and a valence orbital electronic configuration can be expressed using the CC theory *ansatz* as

1

$$\Psi_v \rangle = e^S |\Phi_v\rangle = e^T \{1 + S_v\} |\Phi_v\rangle, \tag{7}$$

where $|\Phi_v\rangle$ is the mean-field wave function and \tilde{S} is the CC excitation operator. We further divide as $\tilde{S} = T + S_v$ to distinguish electron correlations without involving the valence electron (T) and involving the valence electron (S_v) . In the analytic response procedure, the first-order energy of the atomic state is obtained by solving the

equation

$$(H_{\rm at} - E_v^{(0)}) |\Psi_v^{(0)}\rangle = (E_v^{(1)} - H_{\rm int}) |\Psi_v^{(1)}\rangle, \qquad (8)$$

where $H_{\rm at}$ is the atomic Hamiltonian, $H_{\rm int}$ is the interaction Hamiltonian, $|\Psi_v^{(0)}\rangle$ is the unperturbed wave function with energy $E_v^{(0)}$, and $|\Psi_v^{(1)}\rangle$ is the first-order perturbed wave function with the first-order energy $E_v^{(1)}$. Here, $H_{\rm at}$ involves the Dirac terms, the nuclear potential, the lower-order quantum electrodynamics corrections, and the electron-electron interactions due to the longitudinal and transverse photon exchanges, while $H_{\rm int}$ is either the FS operator due to the Fermi nuclear charge distribution in the evaluation of F or the relativistic form of the SMS operator for the determination of $K_{\rm SMS}$. In the ARRCC theory, the unperturbed and the perturbed wave functions are obtained by expanding

$$T \simeq T^{(0)} + \lambda T^{(1)}$$
 and $S_v \simeq S_v^{(0)} + \lambda S_v^{(1)}$ (9)

with λ representing the perturbation parameter. After solving the amplitudes of both the unperturbed and perturbed CC operators, as described in Ref. [25], we evaluate the first-order energy as

$$E_v^{(1)} = \langle \Phi_v | (H_{\rm at} e^{T^{(0)}})_c \{ S_v^{(1)} + T^{(1)} \} | \Phi_v \rangle + \langle \Phi_v | (H_{\rm int} e^{T^{(0)}})_c \{ 1 + S_v^{(0)} \} | \Phi_v \rangle, \qquad (10)$$

in which the subscript c means the connected terms. We have considered all possible single, double and triple electronic excitation configurations in our ARRCC method for performing the atomic calculations.

Nuclear coupled cluster calculations: The nuclear CC calculations start from the intrinsic Hamiltonian including two- and three-nucleon forces,

$$\hat{H} = \sum_{i < j} \left(\frac{(\mathbf{p}_i - \mathbf{p}_j)^2}{2mA} + \hat{V}_{NN}^{(i,j)} \right) + \sum_{i < j < k} \hat{V}_{3N}^{(i,j,k)}.$$
 (11)

The nuclear CC wave function is written as $|\Psi\rangle =$ $e^{T}|\Phi_{0}\rangle$, where the cluster operator T is a linear combination of *n*-particle-*n*-hole excitations truncated at the two-particle-two-hole level, commonly known as the CC with singles-and-double excitations (CCSD). The reference state $|\Phi_0\rangle$ is restricted to axial symmetry and is constructed in the following way. We start by solving the self-consistent Hartree-Fock equations by assuming that the most energetically favorable configuration is obtained by filling the states with the lowest angular momentum projection along the z-axis (prolate deformation). Subsequently we construct a natural orbital basis by diagonalizing the density matrix obtained from second-order perturbation theory [38]. Finally, we normal-order the Hamiltonian (11) with respect to the natural orbital mean-field solution keeping up to two-body normal-ordered contributions. The model-space used in our calculations is given by 13

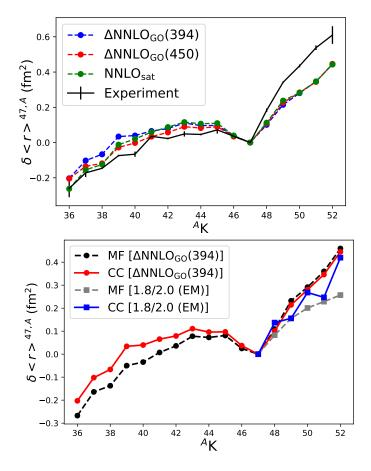


Figure 3. Changes in mean-square charge radii of potassium isotopes calculated based on newly developed interactions and $\rm NNLO_{sat}$ are compared with (a) experimental data and (b) that from deformed mean-field (MF) calculations with CCSD computations for two different interactions.

major harmonic oscillator shells $(N_{\text{max}} = 12)$ with the oscillator frequency $\hbar\Omega = 16$ MeV. The three-body interaction has the additional cutoff on allowed threeparticle configurations $E_{3\max} = N_1 + N_2 + N_3 \leq 16$, with $N_i = 2n_i + l_i$. This model-space is sufficient to converge the radii of all the potassium isotopes considered in this work to within ${\sim}1\%$. In this work we calculate the expectation value of the squared intrinsic point proton radius, i.e. $\langle O \rangle = \langle 1/Z \sum_{i < j} (\mathbf{r}_i - \mathbf{r}_j)^2 \delta_{t_z, -1} \rangle$. The coupled-cluster expectation value of the operator O is given by, $\langle \Phi_0 | (1 + \Lambda) e^{-T} O e^T | \Phi_0 \rangle = \langle \Phi_0 | (1 + \Lambda) \overline{O} | \Phi_0 \rangle$, here $\langle \Phi_0 | (1 + \Lambda) e^{-T}$ is the left ground-state, and Λ is the linear combination of one-hole-one-particle and two-holetwo-particle de-excitation operators, see e.g. Ref. [39] for details. To obtain the charge radii we add finite proton/neutron, the relativistic Darwin-Foldy, and spinorbit corrections to the point proton radii. We note that the spin-orbit corrections are computed consistently as an expectation value within the CC approach, see Ref. [12].

The chiral interactions we used are NNLO_{sat}

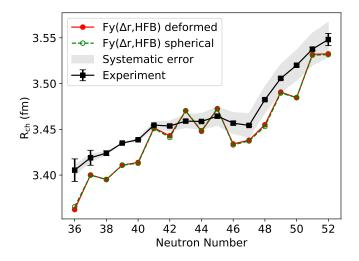


Figure 4. Charge radii along the chain of potassium isotopes from spherical as well as deformed calculations with the functional $Fy(\Delta r, HFB)$ and compared with experimental data.

[29], which has been constrained by nucleon-nucleon properties, and binding energies and charge radii of nuclei up to oxygen. It includes terms up to next-to-nextto leading order in the Weinberg power counting. The newly constructed Δ NNLO_{GO}(450) interaction includes Δ isobar degrees of freedom, exhibits a cutoff of 450 MeV, and is also limited to next-to-next-to-leading order contributions. Its construction starts from the interaction of Ref. [40] and its low-energy constants are constrained by the saturation density, energy and symmetry energy of nuclear matter, by pion-nucleon scattering [41], nucleon-nucleon scattering, and by the $A \leq 4$ nuclei. A second interaction, Δ NNLO_{GO}(394), was similarly constructed but with a cutoff of 394 MeV.

To look at the sensitivities in the changes in the meansquare change radii, Fig. 3a compares results from the newly developed interactions with NNLO_{sat}. While there are differences below N = 28, all interactions yield essentially identical results beyond N = 28. This suggests that charge radii beyond N = 28 are insensitive to details of chiral interactions at next-tonext-to-leading-order.

To shed more light onto this finding, Fig. 3b compares results from deformed mean-field (MF) calculations with CCSD computations for two different interactions. The 1.8/2.0(EM) interaction [42] contains contributions at next-to-next-to-leading order and thereby differs from the interactions used in this work. First, for the $\Delta \text{NNLO}_{\text{GO}}(394)$ interaction, MF and CC yield essentially the same results for N > 28, though CC includes many more wave-function correlations. Second, for the 1.8/2.0(EM) interaction, MF and CC results differ significantly by the strong odd-even staggering, which is a correlation effect. None of the interactions explain the dramatic increase of the charge radii beyond N = 28.

DFT calculations: For the DFT part of this work, we use the non-relativistic Fayans functional in the form of Ref.[43]. This functional is distinguished from other commonly used nuclear DFT in that it has additional gradient terms at two places, namely in the pairing functional and in the surface energy. The gradient terms allow, among other features, a better reproduction of the isotopic trends of charge radii [44]. This motivated a refit of the Fayans functional to a broad basis of nuclear ground state data with additional information on changes in mean-square charge radii in the calcium chain [4, 30]. We use here $Fy(\Delta r, HFB)$ from Refs. [4, 30] which employed the latest data on calcium radii. It is only with rather strong gradient terms that one is able to reproduce the trends of radii in calcium at all, in particular its pronounced odd-even staggering, however, with a slight tendency to exaggerate the staggering. It was found later that $Fy(\Delta r, HFB)$ performs very well in describing the trends of radii in cadmium and tin isotopes [13, 31]. Here we test it again for the potassium chain next to calcium. For all practical details pertaining to our Fayans-DFT calculations, we refer the reader to Ref. [30].

All above mentioned calculations with $Fv(\Delta r.HFB)$ were done in spherical representation. That can be questioned for nuclei far off shell closures, the more so for odd nuclei where the odd nucleon induces a certain quadrupole moment. The new feature in the present calculations is that we use a code in axial representation which allows for deformations if the systems wants any. Fig. 2 shows the result from the deformed code[45], adapted for the Fayans functional. Here in Fig. 4 we illustrate the effect of deformation by comparison with spherical calculations. The effects are small, but show there is no uncertainty due to symmetry restrictions. The lack of angular-momentum projection in DFT calculations induces a systematic error on charge radii. We have estimated it from the angular-momentum spread to be below 0.005 fm on the average, thus having no consequences for the predicted trends.