Intrinsic nature of chiral charge order in the kagome superconductor RbV₃Sb₅

Authors: Nana Shumiya^{1*}, Md Shafayat Hossain^{1*}, Jia-Xin Yin^{1*}†, Yu-Xiao Jiang^{1*}, Brenden R. Ortiz², Hongxiong Liu^{3,4}, Youguo Shi^{3,4}, Qiangwei Yin⁵, Hechang Lei⁵, Songtian S. Zhang¹, Guoqing Chang⁶, Qi Zhang¹, Tyler A. Cochran¹, Daniel Multer¹, Maksim Litskevich¹, Zi-Jia Cheng¹, Xian P. Yang¹, Zurab Guguchia⁷, Stephen D. Wilson², M. Zahid Hasan^{1,8,9,10}†

Affiliations:

¹Laboratory for Topological Quantum Matter and Advanced Spectroscopy (B7), Department of Physics, Princeton University, Princeton, New Jersey, USA.

²Materials Department and California Nanosystems Institute, University of California Santa Barbara, Santa Barbara, California 93106, USA.

³Beijing National Laboratory for Condensed Matter Physics and Institute of Physics, Chinese Academy of Sciences, Beijing 100190, China.

⁴University of Chinese Academy of Sciences, Beijing 100049, China.

⁵Department of Physics and Beijing Key Laboratory of Opto-electronic Functional Materials & Micro-nano Devices, Renmin University of China, Beijing 100872, China.

⁶Division of Physics and Applied Physics, School of Physical and Mathematical Sciences, Nanyang Technological University, Singapore 637371, Singapore.

⁷Laboratory for Muon Spin Spectroscopy, Paul Scherrer Institute, CH-5232 Villigen PSI, Switzerland.

⁸Princeton Institute for the Science and Technology of Materials, Princeton University, Princeton, New Jersey 08544, USA.

⁹Materials Science Division, Lawrence Berkeley National Laboratory, Berkeley, California 94720, USA.

¹⁰Quantum Science Center, Oak Ridge, Tennessee 37831, USA.

†Corresponding authors, E-mail: jiaxiny@princeton.edu; mzhasan@princeton.edu

*These authors contributed equally to this work.

Superconductors with kagome lattices have been identified for over 40 years, with a superconducting transition temperature $T_{\rm C}$ up to 7K. Recently, certain kagome superconductors have been found to exhibit an exotic charge order, which intertwines with superconductivity and persists to a temperature being one order of magnitude higher than $T_{\rm C}$. In this work, we use scanning tunneling microscopy (STM) to study the charge order in kagome superconductor RbV₃Sb₅. We observe both a 2×2 chiral charge order and nematic surface superlattices (predominantly 1×4). We find that the 2×2 charge order exhibits intrinsic chirality with magnetic field tunability. Defects can scatter electrons to introduce standing waves, which couple with the charge order to cause extrinsic effects. While the chiral charge order resembles that discovered in KV₃Sb₅, it further interacts with the nematic surface superlattices that are absent in KV₃Sb₅ but exist in CsV₃Sb₅.

Kagome lattices [1], made of corner sharing triangles, are tantalizing quantum platforms for studying the interplay between geometry, topology, and correlation. For instance, insulating kagome magnets have been investigated for decades in the hopes of realizing quantum spin liquids [2]. Recently, focused STM research on correlated kagome magnets has revealed many topological and many-body phenomena [3], including Chern gapped phases [4][5], tunable electronic nematicity [4], orbital magnetism [6,7,8], and many-body interplay [9][10]. These observations are all closely related to the emergent physics arising from the fundamental kagome band structure, which includes Dirac cones, flat bands, and van Hove singularities. Notably, the many-body fermion-boson interplay [10] observed in certain kagome paramagnets leads us to conjecture from the spectroscopic point of view that there can be superconductivity instability that competes with magnetism. Then, we realize that kagome superconductors with competing magnetism have been identified for at least over 40 years [11], such as LaRu₃Si₂ with T_C of 7K and a fundamental kagome band structure [12]. Recently, another layered kagome superconductor AV₃Sb₅ (A = K, Rb, Cs) was discovered [13,14,15], providing new research opportunities, particularly for STM studies [16,17,18,19,20,21]. While RbV₃Sb₅ has been studied by several experimental techniques [15,22,23], it has not yet been studied with STM. In our earlier studies [16], we have reported the chiral 2×2 charge order in KV₃Sb₅, which displays robust chirality with magnetic field tunability on the defect-free region. Now, we find that RbV₃Sb₅ also features 2×2 charge order with additional nematic superlattices. It is crucial to reconfirm the chiral charge order in this new material and test its robustness against the surface superlattices.

RbV₃Sb₅ has a layered structure with the stacking of Rb₁ hexagonal lattice, Sb₂ honeycomb lattice, V₃Sb₁ kagome lattice, and Sb₂ honeycomb lattice shown in Fig. 1(a)-(c). Owing to the bonding length and geometry, the V and Sb layers have a stronger chemical bonding, and the material tends to cleave between Rb and Sb layers. The Sb surface is most interesting, as it is strongly bonded to the V kagome lattice. Previous STM studies have unambiguously resolved Sb honeycomb surfaces in KV₃Sb₅ and CsV₃Sb₅ [16,17,18,19,20,21], and studied the charge order and surface superlattices. We study RbV₃Sb₅ with STM at 4.2K. Through cryogenic cleaving, we have also obtained large clean Sb surfaces in RbV₃Sb₅ as shown in Fig. 1(d). The Fourier transform of the topography reveals a 2×2 charge order as marked by the shaded red region in Fig. 1(e). Such 2×2 charge order has been consistently observed in KV₃Sb₅ and CsV₃Sb₅ by both STM [15,16,17,18,19,21] and bulk [13,16] X-ray measurements. In addition, there are also nematic superlattice modulations (predominantly 1×4) along the Q₁ direction, and other weaker superlattice signals along this direction. A similar superlattice signal is also observed in the Sb surface in CsV₃Sb₅ [17,18,19,21]. However, such a signal has not been detected in K/Cs/Rb surfaces (or in the bulk X-ray data), while a bulk modulation will project and appear on all surfaces. Therefore, while the nematicity may be a bulk phenomenon, the specific 1×4 modulation is more likely to be a surface phenomenon. KV₃Sb₅ does not exhibit a 1×4 superlattice for Sb surface [16], and because CsV₃Sb₅ has a factor of three higher T_C than that of KV₃Sb₅, previous STM observations in CsV₃Sb₅ conjectured a close relationship between the 1×4 superlattices and higher T_C[19]. Our new observation in RbV₃Sb₅, which has a T_C similar to KV₃Sb₅, makes such a scenario unlikely.

Now we focus on the intrinsic anisotropy of the 2×2 charge order on a large defect-free region in Fig. 2. We perform spectroscopic dI/dV maps at the same region with a magnetic field perpendicular to the surface. The maps taken at 30meV with B = 0T, -3T, +3T are displayed in Figs. 2(a)-(c), respectively. We find that the +3T map is different from the others. To better visualize the difference, we perform Fourier transform analysis of these maps. Particularly, we extract the six 2×2 vector peaks as shown in Figs. 2(d)-(f), which reveals pronounced intensity anisotropy along with different directions for all cases. This corresponds to

the fact that the amplitudes of the 2×2 modulation in real-space along three directions are different with each other. The observed anisotropy can be due to a chiral charge order as initially discussed in certain transition-metal dichalcogenides and high-temperature superconductors [24,25]. The chirality can be defined as the counting direction (clockwise or anticlockwise) from the lowest to highest vector peaks. We find the chirality at the same atomic area can be switched by the magnetic field applied along the c-axis for opposite directions. A real space elaboration of the chirality switch is further shown in Fig. 3, demonstrating that the strength of 2×2 modulation is switched by the magnetic field. Figure 4 further shows the energy-resolved vector peak intensity for different magnetic fields. The vector peaks have weak intensity for negative energies, hindering the identification of chirality. For higher positive energies where the intensities are strong, we observe strong anisotropy. The intensity of Q_1 is always the strongest, and we note that this direction is the same as that of the nematic superlattices. Moreover, the intensities between Q_2 and Q_3 are different, from which we can determine chirality. The reversal of their intensities between -3T and +3T then demonstrates a chirality switch.

As a comparison, we also perform experiments around the defect-rich region in Fig. 5. Defects can backscatter electrons to induce standing waves. Figure. 4(a) shows rich standing waves in the dI/dV map of this region. The Fourier transform of this map shows clear ring-like signals just within the 2×2 charge order vector peaks. A detailed plot of the energy-resolved vector peak intensity at B=0T, -3T, +3T is displayed in Fig. 4(b). Different from the defect-free case in Figs. 2-4, Q_2 and Q_3 basically have similar intensities over all measured energies, suggesting a diminishing of chirality. Moreover, there is no strong magnetic field response. All these observations are again consistent with our reports for KV_3Sb_5 [16]. We believe, because the standing wave signals in the q-space are close to the 2×2 charge order peaks, there exists a defect-pinning effect [26], which is an extrinsic property of the charge order. The interplay between the charge order and defects can be studied by Bogoliubov-de Gennes method in future.

Now we discuss the implications of our experiments. The new observations not only reconfirm the ubiquitous chiral charge order in AV₃Sb₅, but also suggest that the chirality and field switching are both robust against nematic superlattices. The 2×2 charge order has been proposed by pioneering theories of kagome lattices [27,28,29] at van Hove singularity filling. Recently, several theoretical works focused on AV₃Sb₅ [16,30,31,32,33,34,35,36] have confirmed 2×2 charge order with unconventional features, including time-reversal symmetry breaking, chirality, nematicity, and topology. The unconventional features arise from the interferences of three kagome sublattices with extended Coulomb interactions, and they can further interact with the topologically nontrivial band structure in these materials. While the nematicity of the charge order observed here can be consistent with the surface manifestation of the 2×2×2 charge order [37], the chirality ubiquitously observed in KV₃Sb₅ [16], RbV₃Sb₅ (this work) and CsV₃Sb₅ [38] cannot be explained by the conventional 2×2×2 charge order. As the chirality can be switched by a magnetic field that explicitly breaks time-reversal symmetry, it implies a complex set of order parameters of the charge order, which contain relative phase differences. The phase difference of three sets of the 2×2 order parameter, if not 0 or π , breaks time-reversal symmetry. Recently, more direct evidence of the timereversal symmetry breaking comes from muon spin spectroscopy by observation of a concurrent emergence of an internal magnetic field with the charge order phase transition [39]. Theoretically, a broken timereversal symmetry charge order is also suggested to be energetically favorable in the kagome lattice at van Hove filling and with extended Coulomb interactions [16,30,32,33,36], which features orbital currents running in the kagome lattice. Originally, charge order with broken time-reversal symmetry was proposed as the Haldane model for achieving quantum anomalous Hall effect [40] and orbital currents [41,42] for

modeling pseudogap phase of cuprates. Its tantalizing visualization in kagome superconductors comes as an experimental surprise. Since there has not yet been anomalous Hall measurements for RbV₃Sb₅, whether our observed intrinsic and extrinsic behavior of the chiral charge order can be related with the intrinsic and extrinsic anomalous Hall effects [43,44] deserves future attention. It is also crucial to probe the magnetic field switching effect more systematically in future by varying the magnetic field strength, which can help to determine the critical switching field and to further compare with anomalous Hall measurements.

References:

- [1] M. Mekata, Kagome: the story of the basketweave lattice, Phys. Today 56, 12 (2003).
- [2] Y. Zhou, K. Kanoda, and T.-K. Ng, Quantum spin liquid states. Rev. Mod. Phys. 89, 025003 (2017).
- [3] J.-X. Yin, S. H. Pan, and M. Z. Hasan, Probing topological quantum matter with scanning tunnelling microscopy. Nature Review Physics **3**, 249 (2021).
- [4] J.-X. Yin, Songtian S. Zhang, Hang Li, Kun Jiang, Guoqing Chang, Bingjing Zhang, Biao Lian, Cheng Xiang, Ilya Belopolski, Hao Zheng, Tyler A. Cochran, Su-Yang Xu, Guang Bian, Kai Liu, Tay-Rong Chang, Hsin Lin, Zhong-Yi Lu, Ziqiang Wang, Shuang Jia, Wenhong Wang, and M. Zahid Hasan, Giant and anisotropic spin—orbit tunability in a strongly correlated kagome magnet, Nature **562**, 91 (2018).
- [5] J.-X. Yin, Wenlong Ma, Tyler A. Cochran, Xitong Xu, Songtian S. Zhang, Hung-Ju Tien, Nana Shumiya, Guangming Cheng, Kun Jiang, Biao Lian, Zhida Song, Guoqing Chang, Ilya Belopolski, Daniel Multer, Maksim Litskevich, Zi-Jia Cheng, Xian P. Yang, Bianca Swidler, Huibin Zhou, Hsin Lin, Titus Neupert, Ziqiang Wang, Nan Yao, Tay-Rong Chang, Shuang Jia, and M. Zahid Hasan, Quantum-limit Chern topological magnetism in TbMn₆Sn₆, Nature **583**, 533 (2020).
- [6] J.-X. Yin, Songtian S. Zhang, Guoqing Chang, Qi Wang, Stepan Tsirkin, Zurab Guguchia, Biao Lian, Huibin Zhou, Kun Jiang, Ilya Belopolski, Nana Shumiya, Daniel Multer, Maksim Litskevich, Tyler A. Cochran, Hsin Lin, Ziqiang Wang, Titus Neupert, Shuang Jia, Hechang Lei, and M. Zahid Hasan, Negative flat band magnetism in a spin–orbit-coupled correlated kagome magnet, Nat. Phys. **15**, 443 (2019).
- [7] J.-X. Yin, Nana Shumiya, Yuxiao Jiang, Huibin Zhou, Gennevieve Macam, Hano Omar Mohammad Sura, Songtian S. Zhang, Zijia Cheng, Zurab Guguchia, Yangmu Li, Qi Wang, Maksim Litskevich, Ilya Belopolski, Xian Yang, Tyler A. Cochran, Guoqing Chang, Qi Zhang, Zhi-Quan Huang, Feng-Chuan Chuang, Hsin Lin, Hechang Lei, Brian M. Andersen, Ziqiang Wang, Shuang Jia, M. Zahid Hasan, Spinorbit quantum impurity in a topological magnet, Nat Commun 11, 4415 (2020).
- [8] Y. Xing, Jianlei Shen, Hui Chen, Li Huang, Yuxiang Gao, Qi Zheng, Yu-Yang Zhang, Geng Li, Bin Hu, Guojian Qian, Lu Cao, Xianli Zhang, Peng Fan, Ruisong Ma, Qi Wang, Qiangwei Yin, Hechang Lei, Wei Ji, Shixuan Du, Haitao Yang, Wenhong Wang, Chengmin Shen, Xiao Lin, Enke Liu, Baogen Shen, Ziqiang Wang, and Hong-Jun Gao, Localized spin-orbit polaron in magnetic Weyl semimetal Co₃Sn₂S₂, Nat Commun. **11**, 5613 (2020).
- [9] S. S. Zhang, Jia-Xin Yin, Muhammad Ikhlas, Hung-Ju Tien, Rui Wang, Nana Shumiya, Guoqing Chang, Stepan S. Tsirkin, Youguo Shi, Changjiang Yi, Zurab Guguchia, Hang Li, Wenhong Wang, Tay-Rong Chang, Ziqiang Wang, Yi-Feng Yang, Titus Neupert, Satoru Nakatsuji, and M. Zahid Hasan, Many-body resonance in a correlated topological kagome antiferromagnet, Phys. Rev. Lett. **125**, 046501 (2020).

- [10] J.-X. Yin, Nana Shumiya, Sougata Mardanya, Qi Wang, S. S. Zhang, Hung-Ju Tien, Daniel Multer, Yuxiao Jiang, Guangming Cheng, Nan Yao, Shangfei Wu, Desheng Wu, Liangzi Deng, Zhipeng Ye, Rui He, Guoqing Chang, Zhonghao Liu, Kun Jiang, Ziqiang Wang, Titus Neupert, Amit Agarwal, Tay-Rong Chang, Ching-Wu Chu, Hechang Lei, and M. Zahid Hasan, Fermion—boson many-body interplay in a frustrated kagome paramagnet, Nat Commun 11, 4003 (2020).
- [11] H.C. Ku, G.P. Meisner, F. Acker, D.C. Johnston, Superconducting and magnetic properties of new ternary borides with the CeCo₃B₂-type structure, Solid State Comm. **35**, 91 (1980).
- [12] C. Mielke III, Y. Qin, J.-X. Yin, H. Nakamura, D. Das, K. Guo, R. Khasanov, J. Chang, Z. Q. Wang, S. Jia, S. Nakatsuji, A. Amato, H. Luetkens, G. Xu, M. Z. Hasan, and Z. Guguchia, Nodeless kagome superconductivity in LaRu₃Si₂, Phys. Rev. Materials **5**, 034803 (2021).
- [13] Brenden R. Ortiz, Samuel M. L. Teicher, Yong Hu, Julia L. Zuo, Paul M. Sarte, Emily C. Schueller, A. M. Milinda Abeykoon, Matthew J. Krogstad, Stephan Rosenkranz, Raymond Osborn, Ram Seshadri, Leon Balents, Junfeng He, and Stephen D. Wilson, CsV₃Sb₅: A Z2 Topological Kagome Metal with a Superconducting Ground State, Phys. Rev. Lett. **125**, 247002 (2020).
- [14] Brenden R. Ortiz, Paul M. Sarte, Eric M. Kenney, Michael J. Graf, Samuel M. L. Teicher, Ram Seshadri, and Stephen D. Wilson, Superconductivity in the Z2 kagome metal KV₃Sb₅, Phys. Rev. Materials **5**, 034801 (2021).
- [15] Qiangwei Yin, Zhijun Tu, Chunsheng Gong, Yang Fu, Shaohua Yan, and Hechang Lei, Superconductivity and Normal-State Properties of Kagome Metal RbV₃Sb₅ Single Crystals, Chinese Phys. Lett. 38 037403 (2021).
- [16] Yu-Xiao Jiang, Jia-Xin Yin, M. Michael Denner, Nana Shumiya, Brenden R. Ortiz, Gang Xu, Zurab Guguchia, Junyi He, Md Shafayat Hossain, Xiaoxiong Liu, Jacob Ruff, Linus Kautzsch, Songtian S. Zhang, Guoqing Chang, Ilya Belopolski, Qi Zhang, Tyler A. Cochran, Daniel Multer, Maksim Litskevich, Zi-Jia Cheng, Xian P. Yang, Ziqiang Wang, Ronny Thomale, Titus Neupert, Stephen D. Wilson, and M. Zahid Hasan, Unconventional charge order in kagome superconductor KV₃Sb₅, Nature Materials (2021). https://doi.org/10.1038/s41563-021-01034-y
- [17] He Zhao, Hong Li, Brenden R. Ortiz, Samuel M. L. Teicher, Taka Park, Mengxing Ye, Ziqiang Wang, Leon Balents, Stephen D. Wilson, and Ilija Zeljkovic, Cascade of correlated electron states in a kagome superconductor CsV₃Sb₅, arXiv:2103.03118 (2021).
- [18] Zuowei Liang, Xingyuan Hou, Fan Zhang, Wanru Ma, Ping Wu, Zongyuan Zhang, Fanghang Yu, J. J. Ying, Kun Jiang, Lei Shan, Zhenyu Wang, and X. -H. Chen, Three-dimensional charge density wave and robust zero-bias conductance peak inside the superconducting vortex core of a kagome superconductor CsV₃Sb₅, arXiv:2103.04760 (2021).
- [19] Hui Chen et al., Roton pair density wave and unconventional strong-coupling superconductivity in a topological kagome metal, arXiv:2103.09188 (2021).
- [20] H. Li, H. Zhao, B. R. Ortiz, T. Park, M. Ye, L. Balents, Z. Wang, S. D. Wilson, and I. Zeljkovic, Rotation symmetry breaking in the normal state of a kagome superconductor KV₃Sb₅, arXiv:2104.08209 (2021).
- [21] Han-Shu Xu, Ya-Jun Yan, Ruotong Yin, Wei Xia, Shijie Fang, Ziyuan Chen, Yuanji Li, Wenqi Yang, Yanfeng Guo, and Dong-Lai Feng, Multiband superconductivity with sign-preserving order parameter in kagome superconductor CsV₃Sb₅, arXiv preprint arXiv:2104.08810 (2021).

- [22] Zhonghao Liu, Ningning Zhao, Qiangwei Yin, Chunsheng Gong, Zhijun Tu, Man Li, Wenhua Song, Zhengtai Liu, Dawei Shen, Yaobo Huang, Kai Liu, Hechang Lei, and Shancai Wang, Temperature-induced band renormalization and Lifshitz transition in a kagome superconductor RbV₃Sb₅, arXiv:2104.01125 (2021).
- [23] H. X. Li, T. T. Zhang, Y.-Y. Pai, C. Marvinney, A. Said, T. Yilmaz, Q. Yin, C. Gong, Z. Tu, E. Vescovo, R. G. Moore, S. Murakami, H. C. Lei, H. N. Lee, B. Lawrie, and H. Miao, Observation of Unconventional Charge Density Wave without Acoustic Phonon Anomaly in Kagome Superconductors AV₃Sb₅ (A=Rb,Cs), arXiv:2103.09769 (2021).
- [24] J. Ishioka, Y. H. Liu, K. Shimatake, T. Kurosawa, K. Ichimura, Y. Toda, M. Oda, and S. Tanda, Chiral Charge-Density Waves, Phys. Rev. Lett. **105**, 176401 (2010).
- [25] Jing Xia, Elizabeth Schemm, G Deutscher, S A Kivelson, D A Bonn, W N Hardy, R Liang, W Siemons, G Koster, M M Fejer, and A Kapitulnik, Polar Kerr-effect measurements of the high-temperature YBa₂Cu₃O_{6+x} superconductor: evidence for broken symmetry near the pseudogap temperature, Phys. Rev. Lett. **100**, 127002 (2008).
- [26] H. Fukuyama and P. A. Lee, Dynamics of the charge-density wave. I. Impurity pinning in a single chain, Phys. Rev. B 17, 535 (1978).
- [27] Shun-Li Yu and Jian-Xin Li, Chiral superconducting phase and chiral spin-density-wave phase in a Hubbard model on the kagome lattice, Phys. Rev. B **85**, 144402 (2012).
- [28] W. -S. Wang, Z. -Z. Li, Y. -Y. Xiang, and Q. -H. Wang, Competing electronic orders on kagome lattices at van Hove filling. Phys. Rev. B 87, 115135 (2013).
- [29] M. L. Kiesel, C. Platt, and R. Thomale, Unconventional Fermi surface instabilities in the kagome Hubbard model, Phys. Rev. Lett. **110**, 126405 (2013).
- [30] Xilin Feng, Kun Jiang, Ziqiang Wang, and Jiangping Hu, Chiral flux phase in the Kagome superconductor AV₃Sb₅, arXiv:2103.07097 (2021).
- [31] H. Tan, Y. Liu, Z. Wang, and B. Yan, Charge density waves and electronic properties of superconducting kagome metals, arXiv:2103.06325 (2021).
- [32] M. M. Denner, R. Thomale, and T. Neupert, Analysis of charge order in the kagome metal AV₃Sb₅ (A=K,Rb,Cs), arXiv:2103.14045 (2021).
- [33] Yu-Ping Lin, Rahul M Nandkishore, Complex charge density waves at Van Hove singularity on hexagonal lattices: Haldane-model phase diagram and potential realization in kagome metals AV₃Sb₅. arXiv:2104.02725 (2021).
- [34] Xianxin Wu, Tilman Schwemmer, Tobias Müller, Armando Consiglio, Giorgio Sangiovanni, Domenico Di Sante, Yasir Iqbal, Werner Hanke, Andreas P. Schnyder, M. Michael Denner, Mark H. Fischer, Titus Neupert, and Ronny Thomale, Nature of unconventional pairing in the kagome superconductors AV₃Sb₅, arXiv:2104.05671 (2021).
- [35] Takamori Park, Mengxing Ye, and Leon Balents, Electronic instabilities of kagome metals: saddle points and Landau theory, arXiv:2104.08425 (2021).
- [36] Chandan Setty, Haoyu Hu, Lei Chen, and Qimiao Si, Electron correlations and T-breaking density wave order in a Z₂ kagome metal, arxiv:2105.15204 (2021).

- [37] H. Miao, H. X. Li, H. N. Lee, A. Said, H. C. Lei, J. X. Yin, M. Z. Hasan, Ziqiang Wang, Hengxin Tan, and Binghai Yan, Geometry of the charge density wave in kagomé metal AV₃Sb₅, arXiv:2106.10150 (2021).
- [38] Zhiwei Wang, Yu-Xiao Jiang, Jia-Xin Yin, Yongkai Li, Guan-Yong Wang, Hai-Li Huang, Shen Shao, Jinjin Liu, Peng Zhu, Nana Shumiya, Md Shafayat Hossain, Hongxiong Liu, Youguo Shi, Junxi Duan, Xiang Li, Guoqing Chang, Pengcheng Dai, Zijin Ye, Gang Xu, Yanchao Wang, Hao Zheng, Jinfeng Jia, M. Zahid Hasan, and Yugui Yao, Electronic nature of chiral charge order in kagome superconductor CsV₃Sb₅, arXiv:2105.04542 (2021).
- [39] C. Mielke III, D. Das, J.-X. Yin, H. Liu, R. Gupta, C.N. Wang, Y.-X. Jiang, M. Medarde, X. Wu, H.C. Lei, J.J. Chang, P. Dai, Q. Si, H. Miao, R. Thomale, T. Neupert, Y. Shi, R. Khasanov, M.Z. Hasan, H. Luetkens, and Z. Guguchia, Time-reversal symmetry-breaking charge order in a correlated kagome superconductor, arXiv:2106.13443 (2021).
- [40] F. D. M. Haldane, Model for a quantum Hall effect without Landau levels: condensed-matter realization of the "parity anomaly", Phys. Rev. Lett. **61**, 2015–2018 (1988).
- [41] C. M. Varma, Non-Fermi-liquid states and pairing instability of a general model of copper oxide metals. Phys. Rev. B **55**, 14554–14580 (1997).
- [42] S. Chakravarty, R. B. Laughlin, D. K. Morr, C. Nayak, Hidden order in the cuprates, Phys. Rev. B 63, 094503 (2001).
- [43] Shuo-Ying Yang, Yaojia Wang, Brenden R. Ortiz, Defa Liu, Jacob Gayles, Elena Derunova, Rafael Gonzalez-Hernandez, Libor Šmejkal, Yulin Chen, Stuart S. P. Parkin, Stephen D. Wilson, Eric S. Toberer, Tyrel Mcqueen, and Mazhar N. Ali, Giant, unconventional anomalous Hall effect in the metallic frustrated magnet candidate KV₃Sb₅. Sci. Adv. 6, eabb6003 (2020).
- [44] F. H. Yu, T. Wu, Z. Y. Wang, B. Lei, W. Z. Zhuo, J. J. Ying, and X. H. Chen, Concurrence of anomalous Hall effect and charge density wave in a superconducting topological kagome metal, arXiv:2102.10987 (2021).

Figures

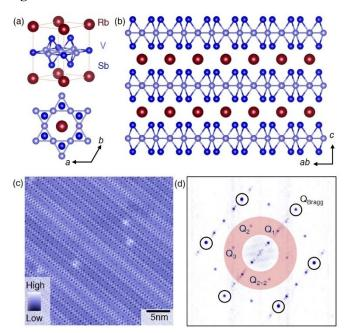


Fig. 1. (a)-(c) Crystal structure of kagome superconductor RbV₃Sb₅ from 3D view, top view, and side view, respectively. (d) Topographic image of a clean Sb surface (V = -100 mV, I = 0.5 nA). (e) Fourier transform of the topography showing Bragg peaks and charge ordering vector peaks. The 2×2 charge order vector peaks are highlighted by the shaded red ring, which includes pairs of Q_1 , Q_2 , and Q_3 .

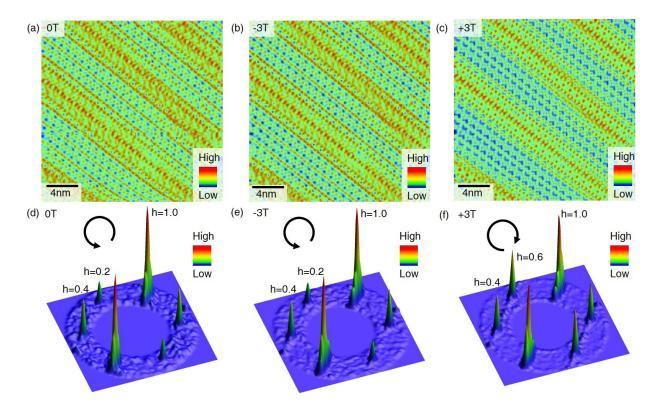


Fig. 2. (a)-(c) dI/dV maps taken at the same clean Sb surface with B = 0T, -3T, +3T, respectively. The magnetic field is applied along the c-axis. The maps are all taken at E = 30meV with V = -100mV and I = 0.5nA. (d)-(f) Spectroscopic 2×2 vector peaks taken at B = 0T, -3T, +3T, respectively. The images are Fourier transforms of spectroscopic maps. A circular region of the full Fourier-transformed image is shown for clarity, highlighting the six 2×2 vector peaks. The height of the three pairs of vector peaks is marked with arbitrary units for each data. The chirality can be defined as the counting direction (clockwise or anticlockwise) from the lowest to highest pair vector peaks as marked by the rotating arrows.

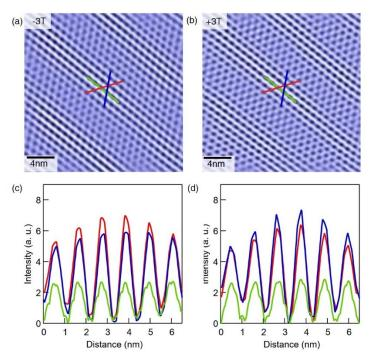


Fig. 3. (a)(b) Real space image of the 2×2 chiral charge order taken at B=-3T and B=+3T, respectively. The data is produced by the inverse Fourier transform of the 2×2 vector peaks in Fig. 2(e) and (f), respectively. (c)(d) Line-cut profile for along three directions marked in (a) and (b), respectively. The modulations along the three directions are different in both cases, defining a chirality. Magnetic field switch induces a switch of the strengths of two stronger modulations.

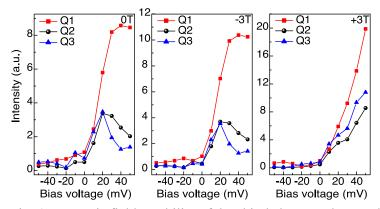


Fig. 4. Magnetic field tunability of the chiral charge order at a defect-free region. Comparison of intensities of three 2×2 vector peaks as a function of energy for the same defect-free region for B=0T, -3T, +3T, respectively. The vector peaks have weak intensities at negative energies, and the magnetic field induced chirality switching effects are primarily observed at higher positive energies.

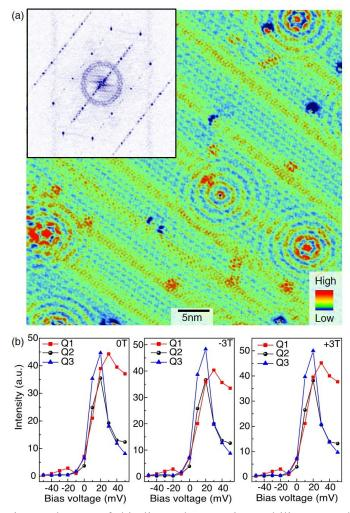


Fig. 5. Absence of chirality and magnetic tunability at standing-waves-rich region. (a) dI/dV map data taken at a defect-rich Sb surface. The maps are all taken at E = 0meV with V = -100mV and I = 0.5nA. This region hosts numerous defect-induced standing waves. The inset shows the Fourier transform of the map data, which exhibits additional ring-like signals within the 2×2 vector peaks. (b) Comparison of intensities of three 2×2 vector peaks for this defect-rich region as a function of energy for B = 0T, -3T, respectively. In this region, there is no apparent chirality of the charge order, and we do not observe a strong magnetic field response of the vector peaks.

Acknowledgments. Experimental and theoretical work at Princeton University was supported by the Gordon and Betty Moore Foundation (GBMF4547 and GBMF9461; M.Z.H.). The material characterization is supported by the United States Department of Energy (US DOE) under the Basic Energy Sciences programme (grant number DOE/BES DE-FG-02-05ER46200). S.D.W. and B.R.O. acknowledge support from the University of California Santa Barbara Quantum Foundry, funded by the National Science Foundation (NSF DMR-1906325). Research reported here also made use of shared facilities of the UCSB MRSEC (NSF DMR-1720256). B.R.O. also acknowledges support from the California NanoSystems Institute through the Elings fellowship program. T.A.C. was supported by the National Science Foundation Graduate Research Fellowship Program under Grant No. DGE-1656466. H.C.L. was supported by National Natural Science Foundation of China (Grant No. 11822412 and 11774423), Ministry of Science and Technology of China (Grant No. 2018YFE0202600 and 2016YFA0300504) and Beijing Natural Science Foundation (Grant No. Z200005). Y.S. was supported by the National Natural Science Foundation of China (U2032204), and the K. C. Wong Education Foundation (GJTD-2018-01). G.C. would like to acknowledge the support of the National Research Foundation, Singapore under its NRF Fellowship Award (NRF-NRFF13-2021-0010) and the Nanyang Assistant Professorship grant from Nanyang Technological University.