Anatomy of inertial magnons in ferromagnetic nanostructures

Alexey M. Lomonosov¹,* Vasily V. Temnov^{2,3},[†] and Jean-Eric Wegrowe^{3‡}

¹Prokhorov General Physics Institute of the Russian Academy of Sciences, 119991, Moscow, Russia

²Institut des Molécules et Matériaux du Mans, UMR CNRS 6283,

Le Mans Université, 72085 Le Mans, France and

³LSI, Ecole Polytechnique, CEA/DRF/IRAMIS, CNRS,

Institut Polytechnique de Paris, F-91128, Palaiseau, France

(Dated: February 18, 2022)

We analyze dispersion relations of magnons in ferromagnetic nanostructures with uniaxial anisotropy taking into account inertial terms, i.e. magnetic nutation. Inertial effects are parametrized by damping-independent parameter β , which allows for an unambiguous discrimination of inertial effects from Gilbert damping parameter α . The analysis of magnon dispersion relation shows its two branches are modified by the inertial effect, albeit in different ways. The upper nutation branch starts at $\omega = 1/\beta$, the lower branch coincides with FMR in the long-wavelength limit and deviates from the zero-inertia parabolic dependence $\simeq \omega_{FMR} + Dk^2$ of the exchange magnon. Taking a realistic experimental geometry of magnetic thin films, nanowires and nanodiscs, magnon eigenfrequencies, eigenvectors and Q-factors are found to depend on the shape anisotropy. The possibility of phase-matched magneto-elastic excitation of nutation magnons is discussed and the condition was found to depend on β , exchange stiffness D and the acoustic velocity.

PACS numbers: Valid PACS appear here

I. INTRODUCTION

After the first description of the dynamics of the magnetization by Landau and Lifshitz [1], Gilbert proposed an equation that contains a correction due to the precessional damping [2, 3]. Since then, the so-called Landau-Lifshitz-Gilbert (LLG) equation is known to give an excellent description of the dynamics of the magnetization, including ferromagnetic resonance (FMR) and magnetostatic waves [4, 5], as well as the magnetization reversal [6, 7]. Ferromagnetic resonance and time-resolved magnetization measurements allow its spatially homogeneous precession (k = 0) but also non-uniform modes of the magnetization precession $(k \neq 0)$, where k is the wave vector of spin waves) to be measured [8–10]. During the last decades, these techniques have been advanced in the context of ultrafast demagnetization dynamics [11, 12] that paved the way for the description of new physics at the sub-picosecond regime. High-frequency resonant modes of exchange magnons have been measured with ultrafast time-resolved optical techniques [8, 10, 13]. Therefore, the validity of the LLG equations has been confirmed down to the picosecond time scale and below.

However, limitations of LLG equations has been established in the stochastic derivation performed by W. F. Brown in a famous paper published in 1963 [14]. This limit is due to the hypothesis that the typical time scales of magnetization dynamics are much longer than those of other degrees of freedom forming the dissipative environment. In analogy to the common description of the diffusion process of a Brownian particle, the inertial (momentum) degrees of freedom are supposed to relax much

faster than its spatial coordinate. This means that the degrees of freedom related to the linear momentum (in the case of the usual diffusion equation), or to the angular momentum (in the case of the magnetization) are included into the heat bath. As a consequence, the inertial terms do not explicitly appear in the equations, but are considered to be part of the damping term [15].

The possibility of measuring the contribution to inertial degrees of freedom led to a generalization of the LLG equation with an additional term, incorporating the second time-derivative of magnetization:

$$\dot{\mathbf{m}} = -\gamma \mathbf{m} \times \mathbf{H}_{\text{eff}} + \alpha \mathbf{m} \times \dot{\mathbf{m}} + \beta \mathbf{m} \times \ddot{\mathbf{m}}, \qquad (1)$$

where $\mathbf{m} = \mathbf{M}/M_s$ is the unit magnetization vector that gives the direction of the magnetization at each point (and M_s is the modulus of the magnetization, which is constant), $\gamma = \gamma_0 \mu_0$ is the gyromagnetic ratio, α stands for the Gilbert damping. Inertial effects are characterized by the parameter β , which is introduced in a phenomenological way, i.e. independent on α and γ [16]. This generalized LLG equation has been derived in the framework of different and independent theoretical contexts [15, 17–32]; its solutions have been studied in a series of publications [33–36]. The main consequence of inertia for the uniform magnetization (magnon with the wavevector k=0) is the existence of nutation oscillations that are superimposed to the precession. This leads to an appearance of the second resonance peak at a higher frequency in FMR spectra. The direct measurement of nutation has been reported recently [37, 38].

The goal of the present report is to study the consequences of these inertial effects on the exchange magnons (i.e. $k \neq 0$ modes), in the perspective of experimental studies. Magnons are defined as linear magnetic excitations propagating in ferromagnets at the micromagnetic limit. This work completes the first description

^{*} lom@kapella.gpi.ru

 $^{^{\}dagger}\ vasily.temnov@univ-lemans.fr$

[‡] jean-eric.wegrowe@polytechnique.edu

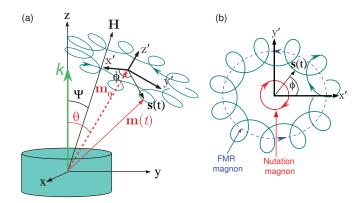


FIG. 1. (a) Inertial magnons propagating in ferromagnetic nanostructures with wavevector k along the z direction under an external magnetic field \mathbf{H} result in complex magnetization dynamics. (b) They can be decomposed in FMR magnon and nutation magnon precessing in opposite directions on elliptical trajectories at different frequencies, giving rise to a characteristic flower-shaped trajectory.

published in 2015, Section IV of the remarkable work of Toru Kikuchi and Gen Tatara [22], and independently reconsidered by Makhfudz et al. in 2020 [39].

The paper is organized as follows. Section II presents the derivation of the linear magnetic excitations deduced from (1). Section III describes the dispersion relation in a simple case of zero dipolar field (spherical symmetry). The first consequence of the inertia is that the dispersion relation splits in two branches: the lower one $s_1 \exp(ikz - i\omega_1 t)$ (FMR magnons) and the upper one for $s_2 \exp(ikz - i\omega_2 t)$ (nutation magnons). The second consequence is that the quality factor Q increases with the k-vector. Section IV generalizes the description to the case of a uniaxial anisotropy quantified by the dimensionless (shape) anisotropy parameter ξ . In the anisotropic case the trajectories of both FMR magnons and nutation magnons become elliptical and rotating in opposite directions at each point in space. For a given k-vector the magnetization vector corresponding to a superposition of both magnons draws a typical trochoidal trajec-1). Section V discusses the conditions tory (see Fig. for phase-matched excitation the nutation magnons by co-propagating longitudinal acoustic phonons, illustrated by the material parameters for Gd-doped Permallov thin films [13].

II. EXCHANGE MAGNONS IN FERROMAGNETIC THIN FILMS WITH MAGNETIC INERTIA

We start with the LLG equation for unit magnetization vector \mathbf{m} with an effective field \mathbf{H}_{eff} , which includes exchange interactions with stiffness D, an external field $\mathbf{H} = (H_x, 0, H_z)$ and a demagnetizing field induced by the shape anisotropy $\mathbf{H_d} = -M_S \hat{N} \mathbf{m}$. The demagnetization tensor \hat{N} depends on the specific shape of the ferromagnetic sample. Hereafter we assume the diagonal form of \hat{N} with diagonal elements N_x , N_y and N_z . Damp-

ing of the magnetization dynamics is described by the conventional Gilbert term with parameter α . In addition to the conventional LLG equation we take into account the inertial effect characterized by the independent parameter β . Then the inertial LLG equation (ILLG) takes the form of Eq.(1) with $\mathbf{H}_{\mathbf{eff}} = \mathbf{H} + D\Delta \mathbf{m} + \mathbf{H}_{\mathbf{d}}$.

The coordinate system was chosen such that the external field lies in the y=0 plane, as is shown in Fig. 1. The material is assumed to be magnetically isotropic, so that the unperturbed magnetization vector also lies in the y=0 plane. We seek for time- and space-dependent solutions in the form $\mathbf{m}=\mathbf{m_0}+\mathbf{s}\left(\mathbf{z},\mathbf{t}\right)$ with spin-wave solutions

$$\mathbf{s}(z,t) = (s_x, s_y, s_z) \exp(ikz - i\omega t) \tag{2}$$

propagating as plane waves with a real wave vector k along the z-axis, see Fig. 1. Substitution $\mathbf{m}(\mathbf{z}, \mathbf{t})$ into equation (1) and its linearization with respect to small perturbations s_x, s_y, s_z results in a homogeneous system of three linear equations:

$$\widehat{A} \begin{pmatrix} s_x \\ s_y \\ s_z \end{pmatrix} = 0 \tag{3}$$

where the matrix A is given by

$$\begin{pmatrix}
-i\omega & A_{12}(\omega, k) & 0 \\
A_{21}(\omega, k) & -i\omega & A_{23}(\omega, k) \\
0 & A_{32}(\omega, k) & -i\omega
\end{pmatrix}$$
(4)

with coefficients $A_{ij}(\omega, k)$ defined as:

$$A_{12} = m_z (\gamma Dk^2 + \gamma M_S \xi_{yz} - i\alpha\omega - \beta\omega^2) + \gamma H_z$$

$$A_{21} = -m_z (\gamma Dk^2 + \gamma M_S \xi_{xz} - i\alpha\omega - \beta\omega^2) + \gamma H_z$$

$$A_{23} = m_x (\gamma Dk^2 + \gamma M_S \xi_{zx} - i\alpha\omega - \beta\omega^2) + \gamma H_x \quad (5)$$

$$A_{32} = -m_x (\gamma Dk^2 + \gamma M_S \xi_{yx} - i\alpha\omega - \beta\omega^2) - \gamma H_x$$

where coefficients $\xi_{ij} = N_i - N_j$ characterize the shape anisotropy. The condition for the nontrivial solution of the homogeneous system (3) to exist, i.e. det A = 0, gives rise to the secular equation

$$\omega^2 + A_{12}(\omega, k)A_{21}(\omega, k) + A_{23}(\omega, k)A_{32}(\omega, k) = 0 \quad (6)$$

which is used to calculate the spin wave dispersion relation $\omega(k)$ for different shapes/symmetries, *i.e.* characterized by different types of the \hat{N} tensor.

III. INERTIAL EXCHANGE MAGNONS IN SAMPLES WITH SPHERICAL SYMMETRY

Examples of such symmetry are infinite homogeneous isotropic ferromagnetic media, or any spherical body. In

these cases the demagnetization tensor \hat{N} is diagonal with all nonzero elements equal 1/3, so that its contribution to the magnetization dynamics (1) and correspondingly to the wave matrix components (5) vanishes. The secular equation (6) takes a concise form:

$$(\gamma H + \gamma Dk^2 - \beta\omega^2 - i\alpha\omega + \omega) \times$$

$$\times (\gamma H + \gamma Dk^2 - \beta\omega^2 - i\alpha\omega - \omega) = 0.$$
(7)

Due to the symmetry of \widehat{N} , equation (7), and hence all its roots, remains independent on the direction of \mathbf{H} and the equilibrium magnetization \mathbf{m}_0 with respect to the wave propagation direction along the z-axis. For each positive wavenumber k, the determinant (7) is solved for ω . Given that the presumed solution has a form $\sim \exp{(ikz - i\omega t)}$, positive ω designates the waves travelling in the positive direction. The two positive roots corresponding to the first parenthesis in (7) have the following forms:

$$\omega_1 = \frac{1}{2\beta} \left(-1 - i\alpha + \sqrt{4\gamma\beta(Dk^2 + H) + (1 + i\alpha)^2} \right)$$
(8)

$$\omega_2 = \frac{1}{2\beta} \left(1 - i\alpha + \sqrt{4\gamma\beta(Dk^2 + H) + (1 - i\alpha)^2} \right) \tag{9}$$

The first root is the lower magnon branch or precession, slightly modified by the inertial term and the second one exhibits the inertial magnon branch or nutation. It is convenient to split these roots into real and imaginary parts: $\omega_{1,2} = \omega'_{1,2} + i\omega''_{1,2}$. Taylor series approximation of those roots assuming the smallness of $\gamma\beta Dk^2$, $\gamma\beta H$, $\alpha\ll 1$ results in the following expressions for their real parts:

$$\omega_1' \approx \gamma [Dk^2 + H - 2\beta\gamma H Dk^2 + \dots] \tag{10}$$

$$\omega_2' \approx \frac{1}{\beta} + \omega_1' \tag{11}$$

In this approximation the nutation magnon branch is simply shifted by $1/\beta$ with respect to FMR magnon branch. The validity of this approximation is illustrated in Fig. 2, where the exact roots given by (8) and (9) are depicted with solid lines, whereas dashed lines represent the power series approximation of (10) and (11).

Lower branch emerges from the Larmor's frequency γH and grows parabolically with k. Effect of inertia reduces the coefficient at the term quadratic in k. Upper branch is simply displaced by $+1/\beta$ and has the similar shape. Imaginary parts of the roots $\omega_{1,2}''$ represent attenuation of the corresponding magnetization dynamics in time as $\propto \exp\left(\omega_{1,2}''t\right)$, and therefore they must be negative. In the frequency domain they characterize the width $\Delta f = |\omega''|/\pi$ (FWHM) of the Lorentzian spectral line.

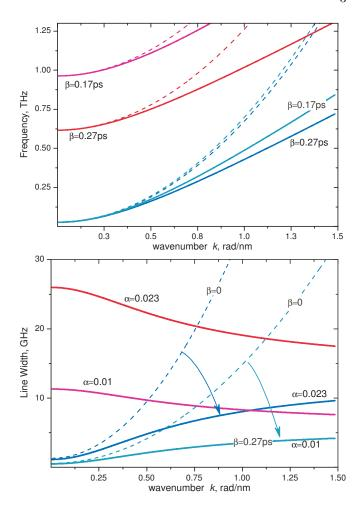


FIG. 2. (a) Dispersion of the inertial magnon (red, magenta) and conventional magnon (blue,green). Dashed curves shows the approximations by (10) and (11). (b) corresponding line widths. In order to indicate the effect of inertia on the precession, dashed curves show the line width without inertia $\beta = 0$.

$$\omega_1'' \approx -\alpha\gamma \left[Dk^2 + H - 6\beta\gamma^2 H Dk^2 + \dots \right] \qquad (12)$$

$$\omega_2^{\prime\prime} \approx -\frac{\alpha}{\beta} - \omega_1^{\prime\prime} \tag{13}$$

Note that in the limiting case of (12), (13) field and exchange stiffness have opposite effects on the attenuation of the two magnon branches: they increase the attenuation in the lower branch ω_1 and decrease it for the inertial branch ω_1 . In the other limiting case of large field and large k attenuation of both branches tends to $\exp\left(-\frac{\alpha}{2\beta}t\right)$. The damping for both branches appears to be naturally proportional to the Gilbert damping parameter α . A conspicuous decrease of nutation linewidth $\omega_2''(k=0)$ with growing α reported by Cherkasski et al. [36] roots back to the parametrization of the nutation phenomenon in terms of a product $\alpha\tau$, where τ denotes the characteristic nutation lifetime. Within this parametrization, a variation of α , while keeping τ constant, leads to the simultaneous decrease of the nutation

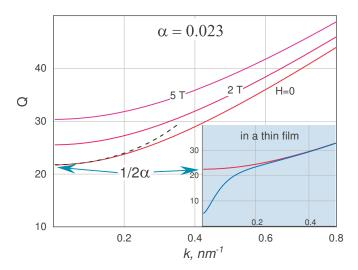


FIG. 3. Q-factor dependencies on k for different values of the external field. Dashed line shows the quadratic in k approximation for H=0. Inset shows Q-factors for the ordinary magnon (blue curve) and inertial magnon (red curve) in a thin film, H=0

frequency $1/\beta = 1/(\alpha\tau)$ rendering the analysis of damping extremely difficult. An alternative notation in terms of α and β , introduced in this paper, resolves this problem and allows for an independent investigation of inertial and damping effects.

Another parameter, which characterizes the resonant spectral line centered at frequency f_0 , is its quality factor defined as $Q = f_0/\Delta f = \omega'/(2\omega'')$. As can be seen from equations (8) and (9), Q-factors for both branches coincide within the accuracy of $\sim (\omega \alpha)^2$. Dependence of the Q-factor on the wavenumber k looks counterintuitive in that it essentially grows with k. Assuming for simplicity H=0, for small k the Q-factor can be approximated by expansion of ω' and ω'' in the power series in k, which results in:

$$Q(k) \sim \frac{1}{2\alpha} \frac{1 + \gamma \beta D k^2}{1 - \gamma \beta D k^2} + \dots \sim \frac{1}{2\alpha} \left(1 + 2\gamma \beta D k^2 \right) \quad (14)$$

Exact values for the Q-factor in comparison to the estimate of (14) are shown in Fig. 3 for the external field ranging from 0 to 5 T.

Field effect for small k can be approximated as $Q \sim 1/(2\alpha)(1+2\gamma\beta H)$.

IV. INERTIAL EXCHANGE MAGNONS IN SAMPLES WITH CYLINDRICAL SYMMETRY

Examples of such bodies are disks, wires, infinite plates and films. Axial symmetry about the z-axis retains the diagonal form of \hat{N} with the diagonal elements satisfying the following conditions: $N_x = N_y$ and $N_x + N_y + N_z = 1$. As a result, components of the matrix \hat{A} given by (5)

acquire terms proportional to γM_S . Lack of symmetry makes the magnon propagation dependent on the orientation of vectors \mathbf{m}_0 and \mathbf{H} with respect to the z-axis. We consider two limiting cases: collinear arrangement with \mathbf{m}_0 parallel to the axis of symmetry ($\Theta = \Psi = 0$ in Fig. 1); and orthogonal arrangement with \mathbf{m}_0 parallel to the x-axis and $\Theta = \Psi = \pi/2$. In the collinear case the demagnetizing field acts simply against the external field, hence the secular equation remains similar to (7), but with field H substituted with the reduced field $H' = H - \xi M_S$:

$$(\gamma H' + \gamma Dk^2 - \beta\omega^2 - i\alpha\omega + \omega) \times$$

$$\times (\gamma H' + \gamma Dk^2 - \beta\omega^2 - i\alpha\omega - \omega) = 0$$
(15)

where $\xi = N_z - N_x = N_z - N_y$ characterizes the shape effect on demagnetizing, so that in an infinite wire $\xi = -1/2$, in the spherical symmetric (or unbounded) body $\xi = 0$ and in the infinite film $\xi = 1$. Correspondingly the roots to (15) are similar to ones given in (8) and (9) with modified field:

$$\omega_1 = \frac{1}{2\beta} \left(-1 - i\alpha + \sqrt{4\gamma\beta(Dk^2 + H') + (1 + i\alpha)^2} \right)$$
(16)

$$\omega_2 = \frac{1}{2\beta} \left(1 - i\alpha + \sqrt{4\gamma\beta(Dk^2 + H') + (1 - i\alpha)^2} \right)$$
(17)

At the low-k limit the lower branch roughly tends to the Larmor's frequency $\gamma(H-\xi M_S)$ and the upper branch limit is $1/\beta+\gamma(H-\xi M_S)$, which is similar to the case of spherical symmetry, but with modified field. In the orthogonal configuration with \mathbf{m}_0 and \mathbf{H} perpendicular to the axis of symmetry and to the magnon propagation direction, roots of the determinant (4) generally cannot be found in an analytical form. Therefore we first consider an approximate solutions, and then describe briefly the numeric algorithm for obtaining the dispersion curves. By neglecting the Gilbert attenuation ($\alpha=0$), the approximate solutions to (4) for the in-plane magnetization and field can be found in a concise analytical form:

$$\omega_{1,2} = \frac{1}{\beta\sqrt{2}} \{2\gamma\beta(Dk^2 + H) + \gamma\beta\xi M_s + 1 + \sqrt{4\gamma\beta(Dk^2 + H) + (\gamma\beta\xi M_s + 1)^2}\}^{1/2}$$
 (18)

Here indices 1 and 2 denote the frequencies of the conventional and inertial magnons respectively, sign '- 'prior to the square root in (18) corresponds to the lower branch ω_1 ; sign '+' denotes the inertial branch ω_2 . Numerical procedure for building the dispersion relations of the magnonic modes for nonzero α or arbitrary orientation of the external field H starts with calculation of the stationary equilibrium magnetization

 $\mathbf{m}_0 = (m_x, m_y, m_z)$. This can be done by solving (1) in its stationary form, i.e. with all time derivatives set zero. In a thin film, for example, quantities H_i and m_j are related by $M_S m_x m_z + H_x m_z - H_z m_x = 0$. Thus obtained stationary magnetization components are then substituted into (5) and (4). At some fixed small k the determinant (4) as a function of complex-valued ω possesses two minima, which correspond to the FMR and nutational branches. Their exact locations can be evaluated by a numerical routine which minimizes the absolute value of the determinant (4) in the vicinity of the guess values for those branches, for example given by equations (19) and (20). Then we give k a small increment and repeat the extremum search using the ω s obtained at the previous step as guess values, and so on. As a result, calculated values for ω_1 and ω_2 follow the dispersion curves of both branches. Note that for nonzero α roots $\omega_{1,2}$ possess imaginary parts, which determine the line width and Q-factor for each mode. Let us consider the magnetization behavior in a thin film in more detail. For this geometry \hat{N} possesses the only nonzero component $N_z = 1$, and correspondingly $\xi = 1$. In the small-k limit, the lower branch approaches the Kittel's frequency $\omega_{FMR} = \gamma \sqrt{H(H + M_S)}$ from below as $\beta, k \to 0$:

$$\omega_1 \approx \omega_{FMR} - \frac{1}{2} \gamma \omega_{FMR} (2H + M_S) \beta + \dots$$
 (19)

Effect of the demagnetizing field on the inertial branch is exhibited by an upward shift by $\frac{1}{2}\gamma M_S$; whereas effect of inertia is opposite:

$$\omega_2 \approx \frac{1}{\beta} + \gamma H + \frac{1}{2} \gamma M_S - \left(\omega_{FMR}^2 + \frac{1}{8} \gamma^2 M_S^2\right) \beta + \dots (20)$$

For the orthogonal configuration, when both \mathbf{m}_0 and \mathbf{H} lie in the film plane, we can estimate the trajectories of the magnetization dynamics of both modes for small k and small α . For each root given by (18) we solve the homogeneous equation for perturbations s (3). Normalization of the solutions can be chosen in an arbitrary way,here for simplicity we define $s_z=1$. In orthogonal geometry s_x component is obviously negligible or equals zero, so the system reduces to two equations in s_y and s_z . Results shown as a power series expansion for small inertia $\beta\omega\ll 1$ for the precession:

$$s_p = \left(-i\sqrt{1 + \frac{\xi M_S}{Dk^2 + H}} \left(1 + \frac{\beta \gamma \xi M_S}{2}\right)\right) \exp(-i\omega_1 t)$$
(21)

and nutation:

$$s_n = \begin{pmatrix} 0 \\ i\left(1 - \beta\gamma\xi M_S/2\right) \\ 1 \end{pmatrix} \exp(-i\omega_2 t)$$
 (22)

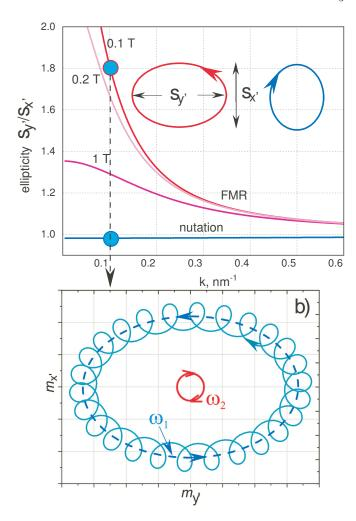


FIG. 4. Ratio of the polarization axes for the external field of 0.1T, 0.2T, and 1T. \mathbf{H} and \mathbf{m}_0 are parallel to the inward normal to the figure plane.

with the parameter of anisotropy $\xi = 1$ for a thin film normal to the z- axis and $\xi = 1/2$ for a thin wire spread along the z- axis. Both perturbations exhibit elliptical polarization within the (x', y') plane. Precession trajectory is deformed by the demagnetizing effect so that the y-axis of the ellipse is stretched with the $\sqrt{1+M_S/H}$ factor due to demagnetizing effect, and in addition on account of inertial effect. On the contrary, the nutation ellipse is squeezed along the y-axis proportionally to the inertial parameter β . Ellipticity of the lower branch depends on the external field (21), whereas that of the upper branch in this approximation shows no dependence on the field. Signs of s_y components are opposite for nutation and precession, this indicates that they are rotating in the opposite directions. Exact polarizations can be found numerically for a reasonable set of material parameters and fields, as is shown in Fig. 4.

V. EXCITATION MECHANISMS OF INERTIAL EXCHANGE MAGNONS

The only experimental evidence of inertial effects in ferromagnets has been reported for k=0 nutation mangons in Py-thin films resonantly excited with a magnetic field of an intense quasi-monochromatic THz pulse [37]. In order to excite $k \neq 0$ exchange magnon modes one would need to have either spatially localized and instantaneous stimuli [10] or any other source of effective magnetic field characterized by spectral and spatial overlap with investigated magnon modes. The letter can be provided through ultrashort large-amplitude acoustic pulses [40, 41] producing effective magneto-elastic fields rapidly varying in time and space [42]. Acoustic pulses propagating through a thin ferromagnetic sample at an acoustic velocity v are quantified by a linearized dispersion relation $\omega_{ac} = vk$. Crossing between acoustic and magnon brunches, i.e. satisfying the phonon-magnon phase-matching condition, usually facilitates the acoustic excitation of magnetization dynamics [43, 44]. A question arises under which conditions the crossing between dispersion curves for longitudinal phonons and inertial magnons can occur. Whereas for realistic magnetic fields the acoustic dispersion always intersects the lower FMRbranch at a frequency close to FMR frequency [42], the crossing of the upper nutation brunch is less obvious.

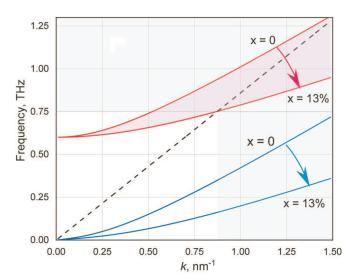


FIG. 5. The magneto-acoustic phase matching condition for nutation magnons can be tuned vie the reduction of exchange stiffness in Gd-doped Py samples. Gd concentration x varies from 0 to 13%. The dashed line displays the acoustic dispersion relation $\omega_{ac}/(2\pi)$. Magneto-elastic coupling with inertial mangon is efficient when the dashed line lies within the pink tinted area. Material parameters are taken from Ref. [13] and β =0.276 ps.

It is possible to quantify the criterion for magnetoelastic crossing with nutation magnons analytically. To do that we note that for larger wavenumbers k satisfying $Dk^2 \gg H, M_S$ the exchange term plays the dominant role and the asymptotic behaviour for both branches becomes linear in k:

$$\omega_{1,2} \approx \mp \frac{1}{2\beta} + k\sqrt{\frac{\gamma D}{\beta}}$$
 (23)

It follows from (23) that the condition for the nutation magnon branch to intersect the acoustical dispersion relation $\omega_{ac}(k)$, requires the asymptotic slope of $\omega_2(k)$ to be smaller than the acoustic velocity v:

$$\sqrt{\frac{\gamma D}{\beta}} < v \,. \tag{24}$$

This expression shows that for a given β the magnetoelastic crossing is facilitated by small exchange stiffness D and small acoustic velocity. This approximate analysis breaks down for acoustic frequencies in above-THz spectral range, where the acoustic dispersion starts deviating from its linear approximation.

Figure 5 highlights the remarkable role of exchange stiffness to achieve the dispersion crossing between nutation magnons and longitudinal acoustic phonons. Doping Py thin films with Gadolinium has been shown to gradually reduce the exchange stiffness upon Gd-concentration from 300 to 100 [meV·Å²] [13]. For a fixed value of inertial parameter β =0.276 ps, nutation magnons for pure Py samples do not display any crossing with acoustic phonons within the displayed range of k-vectors but the Gd-doped Py with 13% Gd concentration does. The nutation magnon-phonon crossing point occurs at 0.75 THz frequency and k=0.85 nm⁻¹ (magnon wavelength of approximately 5 nm), i.e. magnon parameters readily accessible in ultrafast magneto-optical experiments [10].

VI. CONCLUSIONS

In this paper we have theoretically studied exchange inertial magnons in ferromagnetic samples of different shapes under the action of an external magnetic field. The parametrization of magnetization dynamics in terms of two independent parameters, the Gilbert damping α and the inertial time β , allows for unambiguous discrimination between the inertial and damping effects as well as their impact on both branches of magnon dispersion. Inertial effects are found to strongly effect not only the frequencies (magnon eigenvalues) of both branches but also result in a monotonous increase of the Q-factor as a function of the external magnetic field and magnon kvector. The two magnon branches are found to precess in opposite directions along the elliptical trajectories with perpendicularly oriented long axis of the ellipses (magnon eigenvectors). Their ellipticity is found to depend on the components of the demagnetizing tensor. An analytical criterion for the existence of phase-matched magnetoelastic excitation of nutation magnons has been derived and illustrated for Gd-doped permalloy samples with tunable exchange stiffness.

ACKNOWLEDGMENTS

Financial support by Russian Basic Research Foundation (Grant No. 19-02-00682) is gratefully acknowledged.

- L. D. Landau and L. M. Lifshitz, Physik. Zeits. Sowjetunion 8, 153 (1935).
- [2] T. L. Gilbert, Ph. D. Thesis (1956).
- [3] T. L. Gilbert, IEEE transactions on magnetics 40, 3443 (2004).
- [4] R. W. Damon and J. R. Eshbach, Journal of Physics and Chemistry of Solids 19, 308 (1961).
- [5] M. Farle, Reports on progress in physics 61, 755 (1998).
- [6] L. Thevenard, J.-Y. Duquesne, E. Peronne, H. J. Von Bardeleben, H. Jaffres, S. Ruttala, J.-M. George, A. Lemaitre, and C. Gourdon, Physical Review B 87, 144402 (2013).
- [7] V. S. Vlasov, A. M. Lomonosov, A. V. Golov, L. N. Kotov, V. Besse, A. Alekhin, D. A. Kuzmin, I. V. Bychkov, and V. V. Temnov, Phys. Rev. B 101, 024425 (2020).
- [8] M. Van Kampen, C. Jozsa, J. Kohlhepp, P. LeClair, L. Lagae, W. deJonge, and B. Koopmans, Physical review letters 88, 227201 (2002).
- [9] V. Kruglyak, S. Demokritov, and D. Grundler, Journal of Physics D: Applied Physics 43, 264001 (2010).
- [10] I. Razdolski, A. Alekhin, N. Ilin, J. P. Meyburg, V. Roddatis, D. Diesing, U. Bovensiepen, and A. Melnikov, Nature communications 8, 1 (2017).
- [11] E. Beaurepaire, J.-C. Merle, A. Daunois, and J.-Y Bigot, Physical review letters 76, 4250 (1996).
- [12] A. Kirilyuk, A. V. Kimel, and T. Rasing, Reviews of Modern Physics 82, 2731 (2010).
- [13] R. Salikhov, A. Alekhin, T. Parpiiev, T. Pezeril, D. Makarov, R. Abrudan, R. Meckenstock, F. Radu, M. Farle, H. Zabel, et al., Physical Review B 99, 104412 (2019).
- [14] W. F. Brown Jr, Physical review 130, 1677 (1963).
- [15] J.-E. Wegrowe and M.-C. Ciornei, American Journal of Physics 80, 607 (2012).
- [16] In a majority of the published reports on the magnetic inertia, the coefficient used is the relaxation time τ of the inertial degrees of freedom $\tau = \beta/\alpha$, which has a clear physical meaning. However, only the parameter β is intrinsic, i.e. proper to the material. Indeed, in the framework of the mechanical analogy, β is defined by the first and second inertial moment $I_1 = I_2$ see Ref. [15].
- [17] J.-E. Wegrowe, Physical Review B **62**, 1067 (2000).
- [18] M. Fähnle, D. Steiauf, and C. Illg, Physical Review B 84, 172403 (2011).
- [19] M. Fähnle, D. Steiauf, and C. Illg, Physical Review B 88, 219905 (2013).
- [20] M.-C. Ciornei, J. Rubí, and J.-E. Wegrowe, Physical Review B 83, 020410(R) (2011).
- [21] S. Bhattacharjee, L. Nordström, and J. Fransson, Physical Review Letters 108, 057204 (2012).
- [22] T. Kikuchi and G. Tatara, Physical Review B 92, 184410 (2015).
- [23] J.-E. Wegrowe and E. Olive, Journal of Physics: Condensed Matter 28, 106001 (2016).

- [24] M. Sayad, R. Rausch, and M. Potthoff, EPL (Europhysics Letters) 116, 17001 (2016).
- [25] D. Thonig, O. Eriksson, and M. Pereiro, Scientific reports 7, 1 (2017).
- [26] R. Mondal, M. Berritta, A. K. Nandy, and P. M. Oppeneer, Physical Review B 96, 024425 (2017).
- [27] U. Bajpai and B. K. Nikolić, Physical Review B 99, 134409 (2019).
- [28] M. Fähnle, Journal of Magnetism and Magnetic Materials 469, 28 (2019).
- [29] R. Mondal and P. M. Oppeneer, Journal of Physics: Condensed Matter 32, 455802 (2020).
- [30] S. Giordano and P.-M. Déjardin, Physical Review B 102, 214406 (2020).
- [31] R. Mondal, S. Großenbach, L. Rózsa, and U. Nowak, Physical Review B 103, 104404 (2021).
- [32] S. Titov, W. Coffey, Y. P. Kalmykov, M. Zarifakis, and A. Titov, Physical Review B 103, 144433 (2021).
- [33] E. Olive, Y. Lansac, and J.-E. Wegrowe, Applied Physics Letters 100, 192407 (2012).
- [34] E. Olive, Y. Lansac, M. Meyer, M. Hayoun, and J.-E. Wegrowe, Journal of Applied Physics 117, 213904 (2015).
- [35] D. Bottcher and J. Henk, Physical Review B 86, 020404(R) (2012).
- [36] M. Cherkasskii, M. Farle, and A. Semisalova, Physical Review B 102, 184432 (2020).
- [37] K. Neeraj, N. Awari, S. Kovalev, D. Polley, N. Z. Hagström, S. S. P. K. Arekapudi, A. Semisalova, K. Lenz, B. Green, J.-C. Deinert, et al., Nature Physics 17, 245 (2021).
- [38] Y. Li, A.-L. Barra, S. Auffret, U. Ebels, and W. E. Bailey, Physical Review B 92, 140413(R) (2015).
- [39] I. Makhfudz, E. Olive, and S. Nicolis, Applied Physics Letters 117, 132403 (2020).
- [40] V. V. Temnov, С. Klieber, Κ. A. Nelson, Τ. Thomay, V. Knittel, Α. Leitenstorfer, D. Makarov, M. Albrecht, and R. Bratschitsch, Nature Communications 4, 1468 (2013).
- [41] V. V. Temnov, I. Razdolski, T. Pezeril, D. Makarov, D. Seletskiy, A. Melnikov, and K. A. Nelson, Journal of Optics 18, 93002 (2016).
- [42] V. Besse, A. V. Golov, V. S. Vlasov, A. Alekhin, D. Kuzmin, I. V. Bychkov, L. N. Kotov, and V. V. Temnov, J. Magn. Magn. Mater. 502, 166320 (2020).
- [43] J. Janušonis, C. L. Chang, T. Jansma, A. Gatilova, V. S. Vlasov, A. M. Lomonosov, V. V. Temnov, and R. I. Tobey, Phys. Rev. B 94, 024415 (2016).
- [44] C. L. Chang, A. M. Lomonosov, J. Janusonis, V. S. Vlasov, V. V. Temnov, and R. I. Tobey, Phys. Rev. B 95, 060409(R) (2017).