Off-Policy Evaluation via Adaptive Weighting with Data from Contextual Bandits *

Ruohan Zhan[†] Vitor Hadad[‡] David A. Hirshberg[‡] Susan Athey[‡]

November 9, 2021

Abstract

It has become increasingly common for data to be collected adaptively, for example using contextual bandits. Historical data of this type can be used to evaluate other treatment assignment policies to guide future innovation or experiments. However, policy evaluation is challenging if the target policy differs from the one used to collect data, and popular estimators, including doubly robust (DR) estimators, can be plagued by bias, excessive variance, or both. In particular, when the pattern of treatment assignment in the collected data looks little like the pattern generated by the policy to be evaluated, the importance weights used in DR estimators explode, leading to excessive variance.

In this paper, we improve the DR estimator by adaptively weighting observations to control its variance. We show that a *t*-statistic based on our improved estimator is asymptotically normal under certain conditions, allowing us to form confidence intervals and test hypotheses. Using synthetic data and public benchmarks, we provide empirical evidence for our estimator's improved accuracy and inferential properties relative to existing alternatives.

1 Introduction

Off-policy evaluation is the problem of estimating the benefits of one treatment assignment policy using historical data that was collected using another. For example, in personalized healthcare we may wish to use historical data to evaluate how particular groups of patients will respond to a given treatment regime for the design of future clinical trials (Murphy, 2003); in targeted advertising one may want to understand how alternative advertisements perform for different consumer segments (Li et al., 2011). The estimation challenge arises since an individual's outcome is observed only for the assigned treatments, so counterfactual outcomes for alternative treatments are not observed. There is a large literature on this problem in the cases where historical observations, which are collected by one or multiple policies, are independent from one another (Dudík et al., 2011; Imbens and Rubin, 2015; Agarwal et al., 2017; Kallus et al., 2020). However, it has been increasingly common for data to be collected in adaptive experiments, for example using *contextual bandit* algorithms (e.g., Agrawal and Goyal, 2013; Lattimore and Szepesvári, 2018; Russo et al., 2017). Contextual bandits trade off exploration and exploitation in an attempt to learn the policy that best targets the treatment assignment to an observation's context (e.g., a patient's characteristics). In these experiments, assignment probabilities depend on the context in a way that is updated over time as the algorithm learns from past data. In this paper, we focus on off-policy evaluation using data collected by contextual bandits.

^{*}This paper has been accepted in the Proceedings of the 27th ACM SIGKDD Conference on Knowledge Discovery and Data Mining (KDD '21) on May 17, 2021. The published version includes a short appendix with sketches of the proofs, while the appendix in this version includes complete proofs.

[†]Institute for Computational and Mathematical Engineering, Stanford University.

[‡]Graduate School of Business, Stanford University.

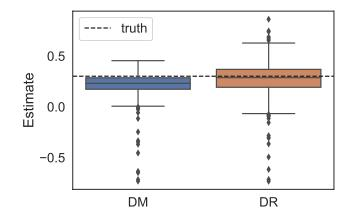


Figure 1: Distribution of DM and DR policy value estimates in Example 1 over 1000 simulations. The interquartile range (IQR) box represents the middle 50% of the data, and the whiskers are extended by 1.5 of the IQR past the low and high quartiles. DM is highly skewed and has large downward bias due to adaptive data collection, while DR has high variance and heavy tails due to large importance weights from the poor overlap between the data-collection mechanism and the target policy.

One common approach to off-policy evaluation, often called the *direct method* (DM), is to use the historical data to estimate a regression model that predicts outcomes for each treatment/context pair, then averages this model's predictions for treatments assigned by the target policy. However, regression models fit to adaptively collected data tend to be biased (Villar et al., 2015; Nie et al., 2017; Shin et al., 2019, 2020), and this bias is inherited by DM estimators. In particular, downward bias tends to arise when fitting data generated by a bandit, as treatments for which we observe random downward fluctuations early on tend to be sampled less afterward than those for which we observe upward ones. Therefore, downward fluctuations get corrected less than upward ones when more data arrives. Consider the following example.

EXAMPLE 1. We run a contextual bandit experiment with a Thompson sampling agent (Thompson, 1933), collecting 1000 observations for one simulation. At each time t, a context X_t is sampled from the context space $\{x_0, x_1, x_2, x_3, x_4\}$ with probability [0.6, 0.1, 0.1, 0.1, 0.1]. The agent chooses one $W_t = w_j$ out of five treatments $\{w_0, w_1, w_2, w_3, w_4\}$ based on assignment probabilities that are computed using previous observations, and observes the outcome $\mathbb{I}\{i = j\} + \varepsilon_t$, where ε_t is standard normal. The target policy always assigns treatment $W_t = w_0$.

A natural implementation of the direct method estimates the target policy value by $T^{-1} \sum_{t=1}^{T} \hat{\mu}_0(X_t)$, where $\hat{\mu}_0(x)$ is the sample mean calculated from observed outcomes under treatment w_0 on context x. Figure 1 shows that it has substantial bias.

An unbiased alternative, *inverse propensity weighting* (IPW) (Horvitz and Thompson, 1952), weights observations from the collected data to look like treatment were assigned using the target policy. However, when the assignments made during data collection differ substantially from those made by the target policy, called *low overlap* between policies, this requires the weights, and therefore the variance, to be large (Imbens, 2004). The doubly robust (DR) estimator (Dudík et al., 2011), also

unbiased, reduces variance by combining DM and IPW. It uses a weighted average of regression residuals to correct the bias of the DM estimator, reducing variance to a degree determined by the accuracy of the regression model's predictions. This estimator is optimal in large samples when historical observations are independent and identically distributed (Bickel et al., 1993). With observations from adaptive experiments, while what is optimal is not well understood, there is strong evidence that DR estimator is outperformed by other estimators in terms of mean squared error (Hadad et al., 2021).

This difference in behavior is caused by *drifting overlap* in adaptive experiments. As the experimenter shifts the data-collection policy in response to what they observe, overlap with the target policy can deteriorate. As a result, the variance of both the IPW and DR estimators can be unacceptably large. This is exacerbated in contextual settings, as importance weights can grow without bound even when there exists a relatively small set of contexts for which overlap is low. In Example 1, the set of contexts for which overlap worsens has total probability 0.4, but, as shown in Figure 1, this is enough to inflate the variance of the DR estimator.

Recently, shrinking importance weights toward one has been explored as a variance reduction strategy for the DR estimator (Charles et al., 2013; Wang et al., 2017; Su et al., 2019, 2020). This can substantially reduce variance by introducing a potentially small bias if the amount of shrinkage is chosen well, but choosing this is a challenging tuning problem. An alternative approach focuses on local stabilization. For example, when data is collected in batches, Zhang et al. (2020) proposes the use of a hypothesis test for the policy value based on the average of batch-specific studentized statistics. Zhang et al. shows that the variance is stabilized within each batch using this hypothesis test. Luedtke and van der Laan (2016) propose a locally studentized version of the DR estimator that does not require batched collection, using a rolling-window estimate of a term in the DR estimator's standard deviation. Hadad et al. (2021) refine this approach, observing that the optimal way to aggregate observations with different variances is not an inverse standard deviation weighted (standardized/studentized) average but an inverse variance weighted one. Focusing on the case of multi-armed bandits, they show that locally inverse variance weighted averages can reduce asymptotic variance while retaining its desirable inferential properties if a particular approximate rolling-window variance estimate is used. We view our method as an extension of Hadad et al. (2021) to contextual bandits, where the story of local stabilization is more complex because the relevant notion of local variance depends on context as well as treatment.

2 Setting

We begin by formalizing the problem of off-policy evaluation in contextual bandits and introducing some notation. We use potential outcome notation (Imbens and Rubin, 2015), denoting by $Y_t(w)$ a random variable representing the outcome that would be observed if at time t an individual were assigned to a treatment w from a finite set of options $\{1 \dots K\}$. In any given experiment, this individual can be assigned only one treatment W_t , so we observe only one realized outcome $Y_t = Y_t(W_t)$. Associated to each individual is a context X_t ; a policy π assigns individuals with context x to a treatment w with probability $\pi(x, w)$.

We focus on the "stationary" environment where individuals, represented by a context $X_t \in \mathcal{X}$ and a vector of potential outcomes $(Y_t(1), \ldots, Y_t(K))$, are independent and identically distributed. However, our observations (X_t, W_t, Y_t) are neither independent nor identically distributed because the assignment W_t depends on the observations before it. We assume that an individual's treatment assignment is randomized, with nonzero probability of receiving each treatment,¹ as a function of their context and previous observations. We write $H_t = \{(X_s, W_s, Y_s) : s \leq t\}$ for the history of observations up to time t; $e_t(x, w) = \mathbb{P}(W_t = w \mid X_t = x, H_{t-1})$ for the conditional randomization probability, also known as the propensity score; and $\mu_t(x, w) = \mathbb{E}[Y_t(w) \mid X_t = x]$ for the regression of the outcome on context. We summarize these assumptions as follows.

Assumption 1. For all periods t,

- (a) $(X_t, Y_t(1) \dots Y_t(K))$ are independent and identically distributed;
- (b) $(Y_t(1)\ldots Y_t(K)) \perp W_t \mid X_t, H_{t-1}$
- (c) $e_t(x, w) > 0$ for all (x, w).

Our goal is to estimate the quantity

$$Q(\pi) := \sum_{w=1}^{K} \mathbb{E}[\pi(X_t, w) Y_t(w)],$$
(1)

which is the average outcome attained when individuals are assigned treatment in accordance with the policy π , typically called the *average policy value*.

Because Assumption 1(a) implies $\mu_t(x, w)$ is constant in t, we will write $\mu(x, w)$ in its place from here on. To simplify notation, we will also write $\sum_w f(\cdot, w)$ for $\sum_{w=1}^K f(\cdot, w)$, write $||f(z)||_{\infty}$ for the sup-norm $\sup_{z \in \mathcal{Z}} |f(z)|$ of a function $f: \mathcal{Z} \to \mathbb{R}$, and let $Q(x, \pi) := \sum_w \mathbb{E} [\pi(X_t, w)Y_t(w)|X_t = x]$.

3 Doubly robust estimator

The doubly robust (DR) estimator considered here takes the form

$$\widehat{Q}_T^{DR}(\pi) := \frac{1}{T} \sum_{t=1}^T \widehat{\Gamma}_t(X_t, \pi),$$
(2)

where the objects being averaged are *doubly-robust scores*,

$$\widehat{\Gamma}_t(X_t,\pi) := \sum_w \pi(X_t,w) \Big(\widehat{\mu}_t(X_t,w) + \frac{\mathbb{I}\{W_t = w\}}{e_t(X_t,w)} (Y_t - \widehat{\mu}_t(X_t,w)) \Big).$$

Above, $\hat{\mu}_t(x, w)$ is an estimate of the outcome regression $\mu(x, w)$ based only on the history H_{t-1} . Similar estimators are widely used, including in bandit settings (Dudík et al., 2011; Howard et al., 2018; Laan and Mark, 2008; Hadad et al., 2021).

Recalling that the assignment probabilities $e_t(X_t, w)$ and the estimated regression $\hat{\mu}_t(X_t, w)$ are functions of the history, it is straightforward to show that the DR scores $\hat{\Gamma}_t(\pi)$ are unbiased estimators of the policy value $Q(\pi)$ conditional on past history and, by the tower property, their average $\hat{Q}_T^{DR}(\pi)$ is unbiased.

¹We do, however, permit the assignment probability $e_t(x, w)$ to decay to zero as t grows. This is typically what happens in bandit experiments when treatment w is, on average, suboptimal for individuals with context x.

Proposition 1 (Unbiasedness). For any $\pi \in \Pi$, we have

$$\mathbb{E}\left[\widehat{\Gamma}_t(X_t,\pi)|H_{t-1},X_t\right] = \sum_w \pi(X_t,w)\mu(X_t,w) \quad and \quad \mathbb{E}\left[\widehat{Q}_T^{DR}(\pi)\right] = \mathbb{E}\left[\frac{1}{T}\sum_{t=1}^T \mathbb{E}\left[\widehat{\Gamma}_t(X_t,\pi)|H_{t-1}\right]\right] = Q(\pi)$$

We refer readers to Appendix A.1 for proof details. The variance of the DR estimator is largely governed by the similarity between the policy being evaluated and the assignment probabilities. This phenomenon is expected since we should be better able to evaluate policies that assign treatments in a similar manner as that used when collecting data. The next proposition, which quantifies this intuition, is convenient when considering variance-minimizing schemes in the next section.

Proposition 2 (Dominant Term of Variance). Under Assumption 1, suppose there are positive, finite constants C_0 , C_1 such that for all w and t, $Var(Y_t(w) | X_t) \in [C_0, C_1]$. Suppose there is a finite constant C_2 such that $\|\mu\|_{\infty} < C_2$ and $\|\hat{\mu}_t\|_{\infty} < C_2$ for all t. Then, there exist positive, finite constants L, U depending only on C_0, C_1, C_2 such that for any $\pi \in \Pi$ and all t,

$$L \leq \operatorname{Var}\left(\widehat{\Gamma}_{t}(X_{t},\pi)|H_{t-1},X_{t}\right) / \mathbb{E}\left[\sum_{w} \frac{\pi^{2}(X_{t},w)}{e_{t}(X_{t},w)} \Big| H_{t-1},X_{t}\right] \leq U.$$
(3)

The proof is deferred to Appendix A.2. Averaging over the contexts in (3), we derive a variant for the context-free conditional variance.

$$L \leq \operatorname{Var}\left(\widehat{\Gamma}_{t}(X_{t},\pi)|H_{t-1}\right) / \mathbb{E}\left[\sum_{w} \frac{\pi^{2}(X_{t},w)}{e_{t}(X_{t},w)} | H_{t-1}\right] \leq U.$$

$$\tag{4}$$

4 Adaptive weighting

When overlap between the evaluation policy and the assignment mechanism deteriorates as t grows (in the sense that $\sum_w \pi^2(X_t, w)/e_t(X_t, w)$ increases), the DR estimator (2) can have high variance and heavy tails with large samples. This phenomenon is demonstrated in Figure 1. In light of Proposition 2, the problem is that the DR estimator is a uniformly-weighted average of scores $\widehat{\Gamma}_t$ with variances that can differ dramatically. We can improve on the DR estimator by averaging those scores with non-uniform weights h_t that stabilize variance $\operatorname{Var}(\widehat{\Gamma}_t(X_t, \pi) \mid H_{t-1})$ term-by-term.

$$\widehat{Q}_T^{NC}(\pi) := \sum_{t=1}^T \frac{h_t}{\sum_{s=1}^T h_s} \widehat{\Gamma}_t(X_t, \pi),$$
(5)

As stabilizing weights, we consider both weights that approximately standardize the terms $\widehat{\Gamma}_t$ and approximate inverse variance weights. Both rely on the variance proxy from (4):

$$h_t := \phi \Big(\mathbb{E} \Big[\sum_{w} \frac{\pi^2(X_t; w)}{e_t(X_t; w)} \Big| H_{t-1} \Big] \Big), \tag{6}$$

where different functions ϕ yields weights that have different properties:

- (i) StableVar: $\phi(v) = \sqrt{1/v}$ yields weights h_t that approximately standardize the terms of \widehat{Q}_T^{NC} .
- (ii) MinVar: $\phi(v) = 1/v$ yields weights h_t that approximately minimize the variance of \widehat{Q}_T^{NC} .

We refer to both weights in (6) as non-contextual weights, since the realized context X_t is integrated out. In practice, one may not compute oracle weights (6) exactly. We thus use a feasible approximation in our simulation,

$$\widetilde{h}_t := \phi \Big(\frac{1}{t-1} \sum_{s=1}^{t-1} \sum_w \frac{\pi^2(X_s; w)}{e_t(X_s; w)} \Big).$$
(7)

The idea of MinVar weighting scheme is similar to the weighted IPW estimator proposed in Agarwal et al. (2017), where the authors use the (context-independent) inverse variance to weight samples from multiple logging policies. The essential difference is that, in the adaptive setting we consider, each observation is from a new logging policy, so we must estimate inverse variance weights for each observation instead of for a relatively small number of logging policies.

The StableVar weights are less effective at reducing variance than MinVar, but would allow us to construct asymptotically valid confidence intervals if we had access to an oracle that would allow us to compute the conditional expectation in (6). To start, we introduce additional assumptions on the data generating process and the nuisance estimator $\hat{\mu}_t$.

Assumption 2. Suppose that the following conditions are satisfied:

- (a) $\operatorname{Var}(Y_t(w)|X_t = x) \ge C_0$ and $\mathbb{E}[Y_t^4(w)|X_t = x] \le C_1$ for all w, x and some positive constants C_0, C_1 .
- (b) $e_t(x,w) \ge Ct^{-\alpha}$ for all w, x and some constants C and $\alpha \in [0, \frac{1}{2})$.
- (c) $\sup_{w,x} |\mu(x,w)|$ and $\sup_{t,w,x} |\hat{\mu}_t(x,w)|$ are uniformly bounded and $\hat{\mu}_t$ is convergent in the sense that, for some function μ_{∞} , $\sup_{w,x} |\hat{\mu}_t(x,w) \mu_{\infty}(x,w)| \to 0$ almost surely.

Assumption 2(a) is satisfied for various types of non-constant random variables including, for example, bounded rewards. Assumption 2(b) requires that exploration in the adaptive experiments should not be reduced faster than some polynomial decay rate, and is also enforced when analyzing the asymptotics of adaptive weighting for multi-armed bandits in Hadad et al. (2021). Assumption 2(c) is standard in the literature on DR estimators (Imbens, 2004; Chernozhukov et al., 2016). We state a limit theorem, proven in Appendix C, for for \hat{Q}_T^{NC} using StableVar weighting.

Theorem 1. Under Assumptions 1 and 2, estimator $\widehat{Q}_T^{NC}(\pi)$ with **StableVar** weights is consistent for true policy value $Q(\pi)$. Furthermore, suppose that assignment probabilities e_t satisfy

$$\sup_{x,w} \left| \frac{e_t^{-1}(x,w)}{\mathbb{E}[e_t^{-1}(x,w)]} - 1 \right| \to 0, \quad a.s.$$
(8)

Then non-contextual StableVar weighting yields an asymptotically normal studentized statistic

$$\frac{\widehat{Q}_{T}^{NC}(\pi) - Q(\pi)}{\left(\widehat{V}_{T}^{NC}(\pi)\right)^{1/2}} \xrightarrow{d} \mathcal{N}(0,1), \quad where \quad \widehat{V}_{T}^{NC}(\pi) := \frac{\sum_{t=1}^{T} h_{t}^{2} \left(\widehat{\Gamma}_{t}(X_{t},\pi) - \widehat{Q}_{T}^{NC}(\pi)\right)^{2}}{\left(\sum_{t=1}^{T} h_{t}\right)^{2}}.$$
(9)

Condition (8) says that the inverse of assignment probabilities, which essentially represents the variance of estimating the value of each arm, is asymptotically equivalent to its expectation. To understand it, consider the thought experiment of running multiple simulations of a bandit setting

in which arms are identical. If the bandit algorithm is "too greedy", spurious fluctuations in arm value estimates at the beginning can decide the algorithm's long-run behavior. In some of these simulations, $e_t(x, w)$ may increase to one while in others it may decay to zero. Condition (8) requires that the long-run behavior of the assignment algorithm is stable. For many bandit algorithms, it will hold if, for every point of the context space, the signal from the best arm is strong enough to have it discovered eventually. For some tractable contextual bandit algorithms, for example Krishnamurthy et al. (2020), it holds without qualification.

5 Adaptive contextual weighting

We can control variance better by using context-dependent weights $h_t(x)$. Thinking of the DR estimator $\widehat{Q}_T^{DR}(\pi)$ as a double sum $T^{-1} \sum_{t=1}^T \sum_{x \in \mathcal{X}} \mathbb{I}\{X_t = x\} \widehat{\Gamma}_t(x, \pi)$, it is natural to stabilize terms in the inner sum rather than the outer, as proposed in Section 4.

Figure 2 demonstrates how, in Example 1, the contextual variance proxy from (3) varies with context. Recall that the target policy always assigns treatment w_0 : $\pi(\cdot, w_0) = 1$. For context x_0 , treatment w_0 is optimal, so $e_t(x_0, w_0)$ increases over time as the experimenter learns to assign it. Thus, the variance proxy $\sum_w \pi^2(x_0, w)/e_t(x_0, w)$ decreases. For other contexts, w_0 is suboptimal and the variance proxy increases, which drives the increase in the non-contextual variance proxy (dashed black line in Figure 2) used in (6).

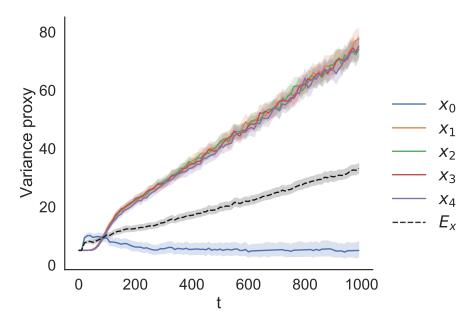


Figure 2: In Example 1, the contextual variance proxy $\sum_{w} \pi^2(X_t, w)/e_t(X_t, w)$ from Proposition 2 varies significantly by context. We plot the median and bands indicating 2.5th and 97.5th percentiles over 1000 simulations.

We thus propose *contextual* weighting to observe such variation of score variance in context:

$$\widehat{Q}_{T}^{C}(\pi) = \sum_{t=1}^{T} \frac{h_{t}(X_{t})}{\sum_{s=1}^{T} h_{s}(X_{t})} \widehat{\Gamma}_{t}(X_{t}, \pi).$$
(10)

Here, adaptive weight $h_t(\cdot)$ is a function of context $x \in \mathcal{X}$. The normalized term $h_t(X_t) / \sum_{s=1}^T h_s(X_t)$ weights the score $\widehat{\Gamma}_t$. We define the contextual adaptive weight $h_t(x)$ as a function of the context-specific variance proxy from (3),

$$h_t(x) = \phi \Big(\sum_w \frac{\pi^2(x,w)}{e_t(x,w)} \Big), \quad x \in \mathcal{X},$$
(11)

where, as in Section 4, $\phi(v) = \sqrt{1/v}$ for StableVar weights and $\phi(v) = 1/v$ for MinVar weights. Like its counterpart with non-contextual weights, the estimator (10) admits a central limit theorem when contextual StableVar weights are used. However, our result requires more fragile assumptions on the data generating process and assignment mechanism. Again, we focus on evaluating a fixed-arm policy that always assigns a pre-specified treatment w.

Theorem 2. Suppose Assumptions 1 and 2 hold and the context space \mathcal{X} is discrete, estimator $\widehat{Q}_T^C(\pi)$ with **StableVar** weights is consistent for the true policy value $Q(\pi)$. Further, suppose that assignment probabilities e_t satisfy that,

$$\sup_{x,w} \left| \frac{\mathbb{E}[e_t^{-1}(x,w)]}{e_t^{-1}(x,w)} - 1 \right| \to 0, \text{ and } \sup_{x,x',w,w'} \left| \frac{\mathbb{E}[e_t^{-1}(x,w)e_t^{-1}(x',w')]}{e_t^{-1}(x,w)e_t^{-1}(x',w')} - 1 \right| \to 0, \text{ a.s. and in } L_1.$$

$$(12)$$

Then contextual StableVar weighting (11) yields an asymptotically normal studentized statistic:

$$\frac{\widehat{Q}_{T}^{C}(\pi) - Q(\pi)}{\left(\widehat{V}_{T}^{C}(\pi)\right)^{1/2}} \xrightarrow{d} \mathcal{N}(0, 1), \text{ where}$$

$$\widehat{V}_{T}^{C}(\pi) = \sum_{t=1}^{T} \left(\frac{h_{t}(X_{t})}{\sum_{s=1}^{T} h_{s}(X_{t})} \widehat{\Gamma}_{t}(X_{t}, \pi) - \sum_{s=1}^{T} \frac{h_{t}(X_{s})h_{s}(X_{s})}{\left(\sum_{s'=1}^{T} h_{s'}(X_{s})\right)^{2}} \widehat{\Gamma}_{s}(X_{s}, \pi)\right)^{2}.$$
(13)

We defer the proof to Appendix D. Condition (12) requires the similar stability from assignment probabilities as Condition (8), while this time it in addition requires a more strict assumption—a pair of inverse of e_t needs to be asymptotically equivalent to its expectation.

6 Experimental results

This section provides an empirical investigation of different estimators for off-policy evaluation in contextual bandits.² We consider four estimators: (i) the DM estimator

$$\widehat{Q}_T^{DM}(\pi) = T^{-1} \sum_{t=1}^T \sum_w \widehat{\mu}_T(X_t, w) \pi(X_t, w),$$
(14)

²Reproduction code can be found at https://github.com/gsbDBI/contextual_bandits_evaluation.

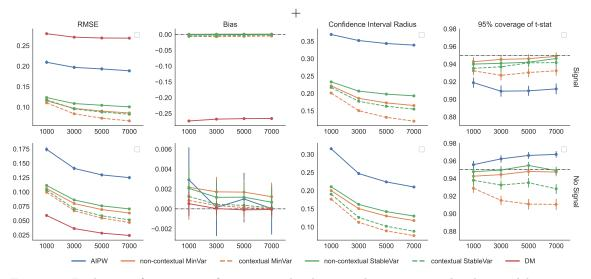


Figure 3: Evolution of estimates of contrast value between best contextual policy and best noncontextual policy with synthetic data in Section 6.1. X-axis is the sample size. Error bars indicate 95% confidence intervals based on averaging over 10^5 replications of the simulation.

(ii) the DR estimator $T^{-1} \sum_{t=1}^{T} \widehat{\Gamma}_t(X_t, \pi)$, (iii) the adaptively-weighted estimator with non-contextual MinVar and StableVar weights as in Section 4, and (iv) the adaptively-weighted estimator with contextual MinVar and StableVar weights as in Section 5. In all estimators, $\hat{\mu}_t(\cdot, w)$ is a linear model fit via least squares on the observations $\{(X_s, Y_s) : W_s = w, s < t\}$.

We consider two setups. In Section 6.1, we have a synthetic data-generating process (DGP). In Section 6.2, the DGP is adapted from multi-class classification datasets on OpenML (Vanschoren et al., 2013). In both cases, we show that adaptive weighting reduces variance and MSE significantly and that contextual weighting outperforms non-contextual weighting.

Target policies. We estimate the contrast $\Delta = Q(\pi_1) - Q(\pi_2)$ between the best contextual policy π_1 and the best non-contextual policy π_2 . The former assigns individuals with context x to the treatment $w^*(x) = \arg \max_w \mathbb{E}[Y_t(w) \mid X = x]$; the latter assigns all individuals to $w^* = \arg \max_w \mathbb{E}[Y_t(w)]$. To construct this estimator $\widehat{\Delta}_T$ and corresponding estimated variance \widehat{V}_T , we re-visit the discussion starting from Section 3, defining the doubly robust score for the contrast as the difference in doubly robust scores for the two policies. We use variants of the adaptive weights discussed in Sections 4 & 5 with the variance proxy $\sum_w (\pi_1(x,w) - \pi_2(x,w))^2/e_t(x,w)$.

Metrics. In Section 6.1, we evaluate the performance of each estimator in terms of its root mean squared error (RMSE), bias, and the radius and coverage of 95% confidence intervals based on the approximate normality of studentized estimates, as in Theorems 1 and 2. In Section 6.2, we focus on RMSE, bias, and standard errors.

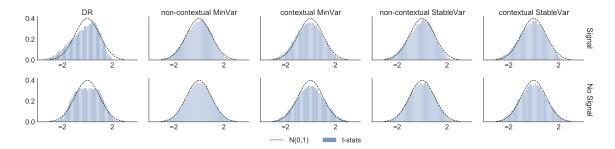


Figure 4: Histogram of studentized statistics of the form $(\widehat{\Delta}_T - \Delta)/\widehat{V}_T^{1/2}$ for estimating the contrast value between best contextual policy and best non-contextual policy at T = 7000 with synthetic data in Section 6.1. Numbers aggregated over 10⁵ replications.

6.1 Synthetic datasets

Data-generating process We consider a four-arm contextual bandit setting. Each time step, the algorithm observes a vector of context $X_t \sim \mathcal{N}(0, I_3)$ drawn independently. We consider two outcome models. In the *no-signal* setting, $\mu(x, w) = 0$ for all contexts and treatments. In the *signal* setting, we divide the context space into four regions, depending on whether the first two coordinates $X_{t,1}$ and $X_{t,2}$ are above or below 0.5. In each region, one of the treatments has $\mu(x, w) = 0.7$, where all others have $\mu(x, w) = 0$, so each region is associated with a distinct treatment with positive mean outcome. In both settings, we observe $Y_t = \mu(X_t, W_t) + \varepsilon_t$ where $\varepsilon_t \sim \mathcal{N}(0, 1)$.

Assignment probabilities A modified Thompson sampling algorithm interacts with the environment, collecting data in batches of size 100. During the first batch, the agent assigns arms uniformly at random. For each subsequent batch, the agent first discretizes context space using PolicyTree (Sverdrup et al., 2020) based on previous observations. Next, for each subspace, the algorithm computes tentative Thompson sampling assignment probabilities. Finally, a lower bound is imposed on these probabilities, so that final assignment probabilities are guaranteed to satisfy $e_t \geq t^{-0.8}/4$.

- **RMSE.** Figure 3 shows that in both scenarios, adaptive weighting reduces RMSE significantly as compared to DR, and contextual weighting has a larger improvement than non-contextual weighting. When there is signal, DM is outperformed by all other methods as a result of substantial bias. When there is no signal, it performs best, as the systematic biases in evaluating each of the two policies—which generate identical rewards in the case of no signal—cancel out.
- Inference. Figures 3 shows that in the signal scenario, adaptive weighting has nominal coverage with improved power relative to DR; in the no-signal scenario, only non-contextual weighting has nominal coverage. Such inferential properties are also verified by the t-statistics shown in Figure 4. This is in line with our theorems—Theorem 2 for contextual weighting requires higher-order stability of assignment probabilities as compared to Theorem 1. DM tends to be much more biased than variable, so confidence intervals based on the assumption of asymptotic normality with negligible bias and variance of approximately $\hat{V}_T^{DM}(\pi) =$

Classes	Count	Features	Count	Observations	Count
2	66	≤ 10	46	$\leq 1 k$	44
$>2, \le 8$	16	$> 10, \le 50$	36	$> 1k, \le 10k$	32
> 8	4	> 50	4	> 10k	10

Table 1: Characteristics of 86 public datasets used for sequential classification in Section 6.2.

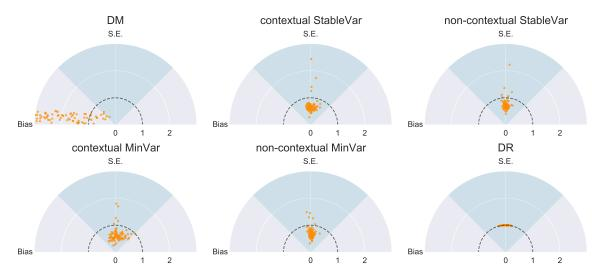


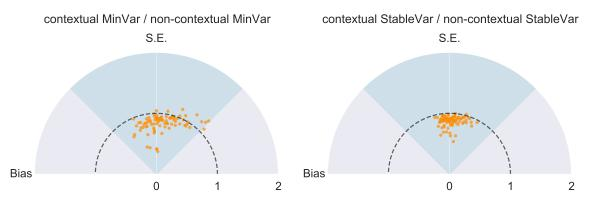
Figure 5: Comparison among different estimators when evaluating the contrast between optimal contextual policy and best fixed-arm policy across 86 datasets. Each point corresponds to one dataset, and its cartesian coordinates are bias and standard error normalized by RMSE of DR estimate for the same dataset. Note that the distance of each point from zero is its relative RMSE.

 $T^{-2}\sum_{t=1}^{T} \left(\widehat{Q}_T^{DM}(\pi) - \sum_w \widehat{\mu}_T(X_t, w) \pi(X_t, w)\right)^2$ do not yield much coverage in our simulations; thus, we omit it in our coverage plots.

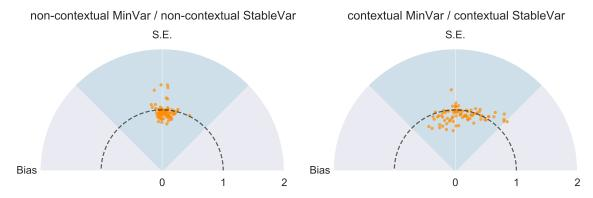
6.2 Sequential classification with bandit feedback

Data generating process In this section we follow prior work (Dudík et al., 2011; Dimakopoulou et al., 2017; Su et al., 2020; Wang et al., 2017) and use multi-class classification datasets to generate bandit problems. The idea is to transform a sequential classification problem into a bandit problem, by taking features as contexts and classes as arms. At each time step, the bandit algorithm is shown a vector of features sampled uniformly from the dataset and must choose a corresponding class. If it manages to label the observation correctly, the bandit algorithm receives reward $Y_t = 1 + \varepsilon_t$ for $\varepsilon_t \sim \mathcal{N}(0, 1)$; otherwise, $Y_t = \varepsilon_t$. Here, we consider 86 public datasets from OpenML (Vanschoren et al., 2013) (see Appendix E for the list of datasets), which vary in number of classes, number of features, and number of observations, as summarized in Table 1.

Data collection A linear Thompson sampling agent (Agrawal and Goyal, 2013) is used to collect data with assignment probability floor $t^{-0.5}/K$, where K is number of arms/classes.



(a) Contextual weighting v.s. non-contextual weighting. Each point corresponds to one dataset, and its cartesian coordinates are bias and S.E. of the contextual weighting normalized by the RMSE of its non-contextual counterpart.



(b) MinVar v.s. StableVar. Each point corresponds to one dataset, and its cartesian coordinates are bias and standard error of the MinVar weighting normalized by the RMSE of the StableVar counterpart.

Figure 6: Pairwise comparison when evaluating the contrast between best contextual policy and best non-contextual policy across 86 datasets.

Performance For each dataset, we calculate bias and standard error (S.E.) of all estimators based on 100 simulations.

- Adaptive weighting v.s. DR. Figure 5 uses DR as a baseline and shows its comparison with adaptive weighting and DM on various datasets. Each subplot corresponds to an estimation method, wherein each point denotes a dataset, and its (x, y) coordinates are bias and standard error normalized by RMSE of DR estimate on the same dataset. It can be seen that all adaptive weighting schemes reduce RMSE as compared to DR in most datasets. In many, RMSE is reduced by half. We also note that across various datasets, standard error accounts for most of the RMSE with adaptive weighting and DR estimates, while bias is the main factor for DM.
- Non-contextual v.s. contextual. Figure 6a proceeds to investigate within adaptive weighting, how contextual weighting performs as compared to its non-contextual counterpart. In the left panel, each point denotes a dataset, and its (x, y) coordinates are bias and standard error of contextual MinVar normalized by RMSE of non-contextual MinVar on the same dataset. The same visualization approach is applied to contextual and non-contextual StableVar in the right panel. We see a clear improvement in RMSE of contextual weighting over the non-contextual.
- MinVar v.s. StableVar. We compare the two adaptive weighting choices MinVar and StableVar in Figure 6b. As before, each point corresponds to a dataset. The (x, y) coordinates are bias and standard error of MinVar normalized by its StableVar counterpart in forms of both non-contextual weighting (left panel) and contextual weighting (right panel). We can see that MinVar typically reduces RMSE relative to StableVar.

7 Discussion

Off-policy evaluation on adaptive data can be challenging, as observations are dependent and overlap between the target policy and data-collection policy often deteriorates over the course of data collection. Many estimators suffer from bias or high variance. In this paper, we propose a set of heuristics that address the issue by modifying the DR estimator through averaging doubly robust scores using adaptive, non-uniform weights. When chosen appropriately, these weights are able to reduce variance, at the cost of a small finite-sample bias. We prove that our estimators have consistency and asymptotic normality under certain conditions. Empirically, our estimators outperform existing alternatives with lower RMSE and expected coverage.

A number of important research directions remain. For example, it would be of interest to know if some of our more stringent sufficient conditions for asymptotic normality can be weakened, allowing for inference based on approximate normality in more general settings. Another interesting avenue of research would be to consider whether adaptive weights as presented here could be beneficial for learning optimal policies using logged data from bandit algorithms.

Acknowledgements

The authors would like to thank Stefan Wager, Sanath Kumar Krishnamurthy, and Kristine Koutout for helpful discussions. The authors are also grateful for the generous support provided by Golub Capital Social Impact Lab. S.A. acknowledges support from the Office of Naval Research grant N00014-19-1-2468 and Schmidt Futures. R.Z. acknowledges support from the Total Graduate Fellowship and PayPal Graduate Fellowship. D.A.H. acknowledges support from the Stanford Institute for Human-Centered Artificial Intelligence.

References

- Agarwal, A., Basu, S., Schnabel, T., and Joachims, T. (2017). Effective evaluation using logged bandit feedback from multiple loggers. In Proceedings of the 23rd ACM SIGKDD International Conference on Knowledge Discovery and Data Mining, pages 687–696.
- Agrawal, S. and Goyal, N. (2013). Thompson sampling for contextual bandits with linear payoffs. In International Conference on Machine Learning, pages 127–135. PMLR.
- Bickel, P. J., Klaassen, C. A., Bickel, P. J., Ritov, Y., Klaassen, J., Wellner, J. A., and Ritov, Y. (1993). Efficient and adaptive estimation for semiparametric models, volume 4. Johns Hopkins University Press Baltimore.
- Charles, D., Chickering, M., and Simard, P. (2013). Counterfactual reasoning and learning systems: The example of computational advertising. *Journal of Machine Learning Research*, 14.
- Chernozhukov, V., Chetverikov, D., Demirer, M., Duflo, E., Hansen, C., Newey, W., and Robins, J. (2016). Double/debiased machine learning for treatment and causal parameters. arXiv preprint arXiv:1608.00060.
- Dimakopoulou, M., Zhou, Z., Athey, S., and Imbens, G. (2017). Estimation considerations in contextual bandits. arXiv preprint arXiv:1711.07077.
- Dudík, M., Langford, J., and Li, L. (2011). Doubly robust policy evaluation and learning. arXiv preprint arXiv:1103.4601.
- Hadad, V., Hirshberg, D. A., Zhan, R., Wager, S., and Athey, S. (2021). Confidence intervals for policy evaluation in adaptive experiments. *Proceedings of the National Academy of Sciences*, 118(15).
- Hall, P. and Heyde, C. C. (2014). Martingale limit theory and its application. Academic press.
- Horvitz, D. G. and Thompson, D. J. (1952). A generalization of sampling without replacement from a finite universe. *Journal of the American statistical Association*, 47(260):663–685.
- Howard, S. R., Ramdas, A., McAuliffe, J., and Sekhon, J. (2018). Uniform, nonparametric, nonasymptotic confidence sequences. arXiv preprint arXiv:1810.08240.
- Imbens, G. W. (2004). Nonparametric estimation of average treatment effects under exogeneity: A review. Review of Economics and statistics, 86(1):4–29.
- Imbens, G. W. and Rubin, D. B. (2015). Causal inference in statistics, social, and biomedical sciences. Cambridge University Press.
- Kallus, N., Saito, Y., and Uehara, M. (2020). Optimal off-policy evaluation from multiple logging policies. arXiv preprint arXiv:2010.11002.

- Krishnamurthy, S. K., Hadad, V., and Athey, S. (2020). Tractable contextual bandits beyond realizability. arXiv preprint arXiv:2010.13013.
- Laan, V. and Mark, J. (2008). The construction and analysis of adaptive group sequential designs. In U.C. Berkeley Division of Biostatistics Working Paper Series. Working Paper 232.https://biostats.bepress.com/ucbbiostat/paper232.
- Lattimore, T. and Szepesvári, C. (2018). Bandit algorithms. preprint, page 28.
- Li, L., Chu, W., Langford, J., and Wang, X. (2011). Unbiased offline evaluation of contextualbandit-based news article recommendation algorithms. In Proceedings of the fourth ACM international conference on Web search and data mining, pages 297–306.
- Luedtke, A. R. and van der Laan, M. J. (2016). Statistical inference for the mean outcome under a possibly non-unique optimal treatment strategy. *Annals of statistics*, 44(2):713.
- Murphy, S. A. (2003). Optimal dynamic treatment regimes. Journal of the Royal Statistical Society: Series B (Statistical Methodology), 65(2):331–355.
- Nie, X., Tian, X., Taylor, J., and Zou, J. (2017). Why adaptively collected data have negative bias and how to correct for it. arXiv preprint arXiv:1708.01977.
- Russo, D., Van Roy, B., Kazerouni, A., Osband, I., and Wen, Z. (2017). A tutorial on thompson sampling. arXiv preprint arXiv:1707.02038.
- Shin, J., Ramdas, A., and Rinaldo, A. (2019). Are sample means in multi-armed bandits positively or negatively biased? In Advances in Neural Information Processing Systems, pages 7100–7109.
- Shin, J., Ramdas, A., and Rinaldo, A. (2020). On conditional versus marginal bias in multi-armed bandits. arXiv preprint arXiv:2002.08422.
- Su, Y., Dimakopoulou, M., Krishnamurthy, A., and Dudík, M. (2020). Doubly robust off-policy evaluation with shrinkage. In *International Conference on Machine Learning*, pages 9167–9176. PMLR.
- Su, Y., Wang, L., Santacatterina, M., and Joachims, T. (2019). Cab: Continuous adaptive blending for policy evaluation and learning. In *International Conference on Machine Learning*, pages 6005– 6014. PMLR.
- Sverdrup, E., Kanodia, A., Zhou, Z., Athey, S., and Wager, S. (2020). policytree: Policy learning via doubly robust empirical welfare maximization over trees. *Journal of Open Source Software*, 5(50):2232.
- Thompson, W. R. (1933). On the likelihood that one unknown probability exceeds another in view of the evidence of two samples. *Biometrika*, 25(3/4):285–294.
- Vanschoren, J., van Rijn, J. N., Bischl, B., and Torgo, L. (2013). Openml: Networked science in machine learning. SIGKDD Explorations, 15(2):49–60.
- Villar, S. S., Bowden, J., and Wason, J. (2015). Multi-armed bandit models for the optimal design of clinical trials: benefits and challenges. *Statistical science: a review journal of the Institute of Mathematical Statistics*, 30(2):199.

- Wang, Y.-X., Agarwal, A., and Dudık, M. (2017). Optimal and adaptive off-policy evaluation in contextual bandits. In *International Conference on Machine Learning*, pages 3589–3597. PMLR.
- Zhang, K. W., Janson, L., and Murphy, S. A. (2020). Inference for batched bandits. arXiv preprint arXiv:2002.03217.

A Additional proofs

With some abuse of notation, starting from this section, we will write

$$\widehat{\Gamma}_t(X_t, w) := \widehat{\mu}_t(X_t, w) + \frac{\mathbb{I}\{W_t = w\}}{e_t(X_t, w)} (Y_t - \widehat{\mu}_t(X_t, w)),$$
(15)

so that $\widehat{\Gamma}_t(X_t, \pi) \equiv \sum_w \pi(X_t, w) \widehat{\Gamma}_t(X_t, w).$

A.1 Proof of Proposition 1

Recall that $\hat{\mu}(X_t, w)$ and $e_t(X_t, w)$ are functions of past data H_{t-1} and the current context X_t . Therefore, the rightmost term of (15) has conditional expectation

$$\begin{split} & \mathbb{E}\left[\frac{\mathbb{I}\{W_{t} = w\}}{e_{t}(X_{t}, w)}(Y_{t} - \widehat{\mu}_{t}(X_{t}, w))\Big|H_{t-1}, X_{t}\right] \\ & \stackrel{(\mathbf{i})}{=} \mathbb{E}\left[\frac{(Y_{t}(w) - \widehat{\mu}_{t}(X_{t}, w))}{e_{t}(X_{t}, w)}\Big|H_{t-1}, X_{t}, W_{t} = w\right]e_{t}(X_{t}, w) \\ & = \mathbb{E}\left[Y_{t}(w)|H_{t-1}, X_{t}, W_{t} = w\right] - \widehat{\mu}_{t}(X_{t}, w) \\ & \stackrel{(\mathbf{ii})}{=} \mathbb{E}\left[Y_{t}(w)|X_{t}\right] - \widehat{\mu}_{t}(X_{t}, w) \\ & = \mu(X_{t}, w) - \widehat{\mu}_{t}(X_{t}, w), \end{split}$$

where in (i) we used the definition of $e_t(X_t, w)$ and in (ii) we used Assumption 1 to drop the conditioning on H_{t-1} and W_t . This implies that

$$\mathbb{E}\left[\widehat{\Gamma}_t(X_t,\pi)\big|H_{t-1},X_t\right] = \sum_w \pi(X_t,w)\mathbb{E}\left[\widehat{\Gamma}_t(X_t,w)\big|H_{t-1},X_t\right] = \sum_w \pi(X_t,w)\mu(X_t,w).$$

Take expectation with respect to context, we have

$$\mathbb{E}\left[\widehat{\Gamma}_t(X_t,\pi)\big|H_{t-1}\right] = \mathbb{E}\left[\sum_w \pi(X_t,w)\mu(X_t,w)\right] = Q(\pi).$$

A.2 Proof of Proposition 2

We first prove the lower bound of the conditional variances in (3). Expanding the definition of $\widehat{\Gamma}_t$ from (3) and substituting (15), we have that

$$\operatorname{Var}\left(\widehat{\Gamma}_{t}(X_{t},\pi)|H_{t-1},X_{t}\right) = \sum_{w} \pi^{2}(X_{t},w)\operatorname{Var}\left(\widehat{\Gamma}_{t}(X_{t},w)|H_{t-1},X_{t}\right) + \sum_{w_{1}\neq w_{2}} \pi(X_{t},w_{1})\pi(X_{t},w_{2})\operatorname{Cov}\left(\widehat{\Gamma}_{t}(w_{1}),\widehat{\Gamma}_{t}(w_{2})|H_{t-1},X_{t}\right)$$

$$(16)$$

Let us analyze these sums. A routine calculation reveals that the conditional variances decompose as

$$\operatorname{Var}\left(\widehat{\Gamma}_{t}(X_{t},w)|H_{t-1},X_{t}\right) = \frac{\operatorname{Var}\left(Y_{t}(w)|X_{t}\right)}{e_{t}(X_{t},w)} + \left(\frac{1}{e_{t}(X_{t},w)} - 1\right)\left(\widehat{\mu}_{t}(X_{t},w) - \mu(X_{t},w)\right)^{2}, \quad (17)$$

while the conditional covariances reduce to

$$\operatorname{Cov}\left(\widehat{\Gamma}_{t}(w_{1}), \widehat{\Gamma}_{t}(w_{2}) | H_{t-1}, X_{t}\right) = \widehat{\mu}_{t}(X_{t}, w_{1}) \mu_{t}(X_{t}, w_{2}) + \mu_{t}(X_{t}, w_{1}) \widehat{\mu}_{t}(X_{t}, w_{2}) - \mu_{t}(X_{t}, w_{1}) \mu_{t}(X_{t}, w_{2})$$
(18)

Substituting (17) and (18) in (16),

$$\operatorname{Var}\left(\widehat{\Gamma}_{t}(X_{t},\pi)|H_{t-1},X_{t}\right) = \sum_{w} \frac{\pi^{2}(X_{t},w)\operatorname{Var}\left(Y_{t}(w)|X_{t}\right)}{e_{t}(X_{t},w)} + A,$$
(19)

where A collects all the terms involving $\hat{\mu}$ and μ , and after some algebra can be shown to be

$$A := \sum_{w} \frac{\pi^2 (X_t, w) (\hat{\mu}_t(X_t, w) - \mu(X_t, w))^2}{e_t(X_t, w)} - \Big(\sum_{w} \pi(X_t, w) (\hat{\mu}_t(X_t, w) - \mu(X_t, w))\Big)^2.$$

Note that $A \ge 0$, since by the Cauchy-Schwartz inequality and recalling that $\sum_{w} e_t(X_t, w) = 1$,

$$\left(\sum_{w} \frac{\pi^{2}(X_{t}, w)(\hat{\mu}_{t}(X_{t}, w) - \mu(X_{t}, w))^{2}}{e_{t}(X_{t}, w)}\right) \times \left(\sum_{w} e_{t}(X_{t}, w)\right) \geq \left(\sum_{w} \pi(X_{t}, w)\left(\hat{\mu}_{t}(X_{t}, w) - \mu(X_{t}, w)\right)\right)^{2}$$

Thus from (19) and the fact that $A \ge 0$, we have

$$\operatorname{Var}\left(\widehat{\Gamma}_{t}(X_{t},\pi)|H_{t-1},X_{t}\right) \geq \sum_{w} \frac{\pi^{2}(X_{t},w)\operatorname{Var}\left(Y_{t}(w)|X_{t}\right)}{e_{t}(X_{t},w)} \geq C_{0}\sum_{w} \frac{\pi^{2}(X_{t},w)}{e_{t}(X_{t},w)}$$

wherein the last inequality is due to the assumption that $\operatorname{Var}(Y_t(w)|X_t)$ is uniformly bounded below by $C_0 > 0$.

To prove the upper bound on conditional variances in (3),

$$\begin{aligned} \operatorname{Var}\left(\widehat{\Gamma}_{t}(X_{t},\pi)|H_{t-1},X_{t}\right) &\leq \sum_{w} \frac{\pi^{2}(X_{t},w)\operatorname{Var}\left(Y_{t}(w)|X_{t}\right)}{e_{t}(X_{t},w)} + \sum_{w} \frac{\pi^{2}(X_{t},w)(\widehat{\mu}_{t}(X_{t},w) - \mu(X_{t},w))^{2}}{e_{t}(X_{t},w)} \\ &\leq \sum_{w} \frac{C_{1}\pi^{2}(X_{t},w)}{e_{t}(X_{t},w)} + \sum_{w} \frac{4C_{2}^{2}\pi^{2}(X_{t},w)}{e_{t}(X_{t},w)}, \end{aligned}$$

where for the last inequality, we use the assumption that $\operatorname{Var}(Y_t(w)|X_t)$ is uniformly bounded above by some constant C_1 and that $\hat{\mu}_t, \mu$ are uniformly bounded above by C_2 . This justifies the result (3).

B Auxiliary theorems

Our proof is established on martingale central limit theorems. Particularly, we invoke the following result multiple times throughout the proof.

Proposition 3 (Martingale CLT Hall and Heyde (2014)). Let $\{\xi_t, \mathcal{F}_{T,t}\}_{t=1}^T$ be a martingale difference sequence (MDS) with bounded 4th moments. Suppose that the following two conditions are satisfied,

• variance convergence: $\sum_{t=1}^{T} \mathbb{E} \left[\xi_{T,t}^2 | H_{t-1} \right] \xrightarrow{p} 1;$

• moment decay: $\sum_{t=1}^{T} \mathbb{E} \left[\xi_{T,t}^4 \middle| H_{t-1} \right] \xrightarrow{p} 0.$

Then, $\sum_{t=1}^{T} \xi_{T,t} \xrightarrow{d} \mathcal{N}(0,1).$

The following proposition is also useful in our proof.

Proposition 4 (Convergence of weighted arrays of random variables, Lemma 10, Hadad et al. (2021)). Let $a_{T,t}$ be a triangular sequence of nonnegative weight vectors satisfying $\lim_{T\to\infty} \max_{1\leq t\leq T} a_{T,t} = 0$ and $\lim_{T\to\infty} \sum_{t=1}^{T} a_{T,t} \leq C$ for some constant C. Also, let x_t be a sequence of random variables satisfying $x_t \xrightarrow[t\to\infty]{a.s.} 0$. Then $\sum_{t=1}^{T} a_{T,t} x_t \xrightarrow[p]{T\to\infty} 0$.

A similar proposition will also be used.

Proposition 5 (Convergence of weighted arrays of deterministic numbers). Let $a_{T,t}$ be a triangular sequence of nonnegative weight vectors satisfying $\lim_{T\to\infty} \max_{1\leq t\leq T} a_{T,t} = 0$ and $\lim_{T\to\infty} \sum_{t=1}^{T} a_{T,t} \leq C$ for some constant C. Also, let x_t be a sequence of numbers satisfying $x_t \xrightarrow{t\to\infty} 0$. Then $\sum_{t=1}^{T} a_{T,t} x_t \xrightarrow{T\to\infty} 0$.

Proof. For any given $\epsilon > 0$, since $x_t \to 0$, there exists a T_0 such that when $t > T_0$, $|x_t| < \epsilon$.

$$\left|\sum_{t=1}^{T} a_{T,t} x_{t}\right| = \left|\sum_{t=1}^{T_{0}} a_{T,t} x_{t} + \sum_{t=T_{0}+1}^{T} a_{T,t} x_{t}\right|$$

$$\leq \left|\sum_{t=1}^{T_{0}} a_{T,t} x_{t}\right| + \left|\sum_{t=T_{0}+1}^{T} a_{T,t} x_{t}\right|$$

$$\leq T_{0} \max_{1 \le t \le T_{0}} |a_{T,t}| \max_{1 \le t \le T_{0}} |x_{t}| + \epsilon \sum_{t=1}^{T} a_{T,t}$$

$$\leq T_{0} \max_{1 \le t \le T_{0}} |x_{t}| \max_{1 \le t \le T} |a_{T,t}| + \epsilon \sum_{t=1}^{T} a_{T,t},$$
(20)

where $\max_{1 \le t \le T} |a_{T,t}|$ vanishes as $T \to \infty$, and $\sum_{t=1}^{T} a_{T,t}$ bounded, we thus have $\left|\sum_{t=1}^{T} a_{T,t} x_t\right| = O(\epsilon)$ for large T, concluding the proof.

C Limit theorems of non-contextual weighting

In this section, we establish Theorem 1. At a high level, Theorem 1 is an extension of limiting theorems for adaptive weighting in multi-armed bandits from Hadad et al. (2021). Note that the non-contextual adaptive weight h_t proposed in (6) is independent of the realized context X_t ; when proving its asymptotics, we can view context as exogenous randomness and follow a similar martingale analysis framework as that in Hadad et al. (2021).

Recall that our goal is to evaluate a policy π , whose policy value is $Q(\pi) = \mathbb{E}[\sum_{w} \mu(x, w)]$. Our policy value estimate and the associated variance estimate are

$$\widehat{Q}_T^{NC}(\pi) = \frac{\sum_{t=1}^T h_t \widehat{\Gamma}_t(X_t, \pi)}{\sum_{t=1}^T h_t} \quad \text{and} \quad \widehat{V}_T^{NC}(\pi) = \frac{\sum_{t=1}^T h_t^2 (\widehat{\Gamma}_t(X_t, \pi) - \widehat{Q}_T^{NC}(\pi))^2}{(\sum_{t=1}^T h_t)^2},$$

with StableVar weights $h_t = \sqrt{1/\mathbb{E}[\sum_w \pi^2(X_t, w)/e_t(X_t, w)|H_{t-1}]}$. To start, we define an auxiliary martingale difference sequence (MDS) $\{\xi_{T,t}\}_{t=1}^T$ for estimator \widehat{Q}_T^{NC} ,

$$\xi_{T,t} = \frac{h_t \left(\widehat{\Gamma}_t(X_t, \pi) - Q(\pi)\right)}{\sqrt{\sum_{t=1}^T \mathbb{E}\left[h_t^2 \left(\widehat{\Gamma}_t(X_t, \pi) - Q(\pi)\right)^2\right]}},$$
(21)

which martingale difference property is justified since $\mathbb{E}[\xi_{T,t}|H_{t-1}] = 0$ by Proposition 1, which immediately yields $\mathbb{E}[(\sum_{t=1}^{T} \xi_{T,t})^2] = 1$:

$$\mathbb{E}[(\sum_{t=1}^{T} \xi_{T,t})^2] = \mathbb{E}[\sum_{t=1}^{T} \xi_{T,t}^2] = \frac{\sum_{t=1}^{T} \mathbb{E}\left[h_t^2 \left(\widehat{\Gamma}_t(X_t, \pi) - Q(\pi)\right)^2\right]}{\sum_{t=1}^{T} \mathbb{E}\left[h_t^2 \left(\widehat{\Gamma}_t(X_t, \pi) - Q(\pi)\right)^2\right]} = 1.$$
(22)

We proceed to show the following steps in details.

- Step I: consistency of $\widehat{Q}_T^{NC}(\pi)$, that is, $\widehat{Q}_T^{NC}(\pi) \xrightarrow{p} Q(\pi)$.
- Step II: CLT of MDS $\{\xi_{T,t}\}_{t=1}^T$, that is, $\sum_{t=1}^T \xi_{T,t} \xrightarrow{d} \mathcal{N}(0,1)$.
- Step III: CLT of $\widehat{Q}_T^{NC}(\pi)$, that is, $(\widehat{Q}_T^{NC}(\pi) Q(\pi))/(\widehat{V}_T^{NC}(\pi))^{1/2} \xrightarrow{d} \mathcal{N}(0,1).$

C.1 Consistency of \hat{Q}_T^{NC}

We now show that $\widehat{Q}_T^{NC}(\pi)$ converges to true policy value $Q(\pi)$. We have

$$\begin{split} \left| \widehat{Q}_{T}^{NC}(\pi) - Q(\pi) \right| &= \left| \frac{\sum_{t=1}^{T} h_{t}(\widehat{\Gamma}_{t}(X_{t},\pi) - Q(\pi))}{\sum_{t=1}^{T} h_{t}} \right| \\ &= \left| \frac{\sum_{t=1}^{T} h_{t}(\widehat{\Gamma}_{t}(X_{t},\pi) - Q(\pi))^{2}}{\sqrt{\sum_{t=1}^{T} \mathbb{E}\left[h_{t}^{2}(\widehat{\Gamma}_{t}(X_{t},\pi) - Q(\pi))^{2}\right]}}{\sum_{t=1}^{T} h_{t}} \right| \\ &= \left| \sum_{t=1}^{T} \xi_{T,t} \right| \cdot \frac{\sqrt{\sum_{t=1}^{T} \mathbb{E}\left[h_{t}^{2}(\widehat{\Gamma}_{t}(X_{t},\pi) - Q(\pi))^{2}\right]}}{\sum_{t=1}^{T} h_{t}} \right| \\ &= \left| \sum_{t=1}^{T} \xi_{T,t} \right| \cdot \frac{\sqrt{\sum_{t=1}^{T} \mathbb{E}\left[h_{t}^{2}(\widehat{\Gamma}_{t}(X_{t},\pi) - Q(\pi))^{2}\right]}}{\sum_{t=1}^{T} h_{t}} \\ &= \left| \sum_{t=1}^{T} \xi_{T,t} \right| \cdot \frac{\sqrt{\sum_{t=1}^{T} \mathbb{E}\left[h_{t}^{2}(\widehat{\Gamma}_{t}(X_{t},\pi) - Q(\pi))^{2} + H_{t-1}\right]}}{\sum_{t=1}^{T} h_{t}} \\ &\leq \left| \sum_{t=1}^{T} \xi_{T,t} \right| \cdot \frac{\sqrt{\sum_{t=1}^{T} \mathbb{E}\left[h_{t}^{2} \mathbb{E}\left[(\widehat{\Gamma}_{t}(X_{t},\pi) - Q(\pi))^{2} + H_{t-1}\right]\right]}}{\sum_{t=1}^{T} h_{t}} \\ &= \left| \sum_{t=1}^{T} \xi_{T,t} \right| \cdot \frac{\sqrt{\sum_{t=1}^{T} \mathbb{E}\left[h_{t}^{2} \mathbb{E}\left[(\mathbb{E}[\sum_{w} \pi(X_{t},w) / e_{t}(X_{t},w) + H_{t-1}]\right]^{-1} \cdot U \mathbb{E}\left[\sum_{w} \pi(X_{t},w) / e_{t}(X_{t},w) + H_{t-1}\right]\right)^{-1/2}} \\ &= \left| \sum_{t=1}^{T} \xi_{T,t} \right| \cdot \frac{\sqrt{\sum_{t=1}^{T} \mathbb{E}\left[\sum_{w} \pi(X_{t},w) / e_{t}(X_{t},w) + H_{t-1}\right]^{-1/2}}}{\sum_{t=1}^{T} \xi_{T,t} \left| \cdot \frac{\sqrt{T}}{\sum_{t=1}^{T} t^{-\alpha/2}} \right| = \left| \sum_{t=1}^{T} \xi_{T,t} \right| \cdot O(T^{(\alpha-1)/2}), \end{aligned}$$
(23)

where in (i), we use (4) and the definition of StableVar weights; in (ii), we use Assumption 2b that $e_t \geq Ct^{-\alpha}$. Therefore, for any $\epsilon > 0$,

$$\mathbb{P}\left(\left|\widehat{Q}_{T}^{NC}(\pi) - Q(\pi)\right| > \epsilon\right) \le \epsilon^{-2} \mathbb{E}\left[\left|\widehat{Q}_{T}^{NC}(\pi) - Q(\pi)\right|^{2}\right]$$
$$\le \epsilon^{-2} \mathbb{E}\left[\left(\sum_{t=1}^{T} \xi_{T,t}\right)^{2}\right] O(T^{\alpha-1}) = \epsilon^{-2} O(T^{\alpha-1}) \to 0.$$

where we use the fact that $\mathbb{E}\left[\left(\sum_{t=1}^{T}\xi_{T,t}\right)^{2}\right] = \mathbb{E}\left[\sum_{t=1}^{T}\xi_{T,t}^{2}\right] = 1$ by (22).

C.2 CLT of martingale difference sequence $\{\xi_{T,t}\}_{t=1}^{T}$

We show the convergence of $\sum_{t=1}^{T} \xi_{T,t}$ by verifying two martingale CLT conditions stated in Proposition 3.

C.2.1 Variance convergence.

We want to show that the following ratio converges in probability to 1.

$$\sum_{t=1}^{T} \mathbb{E}\left[\xi_{T,t}^{2} \middle| H_{t-1}\right] = \frac{\sum_{t=1}^{T} h_{t}^{2} \mathbb{E}\left[\left(\widehat{\Gamma}_{t}(X_{t},\pi) - Q(\pi)\right)^{2} \middle| H_{t-1}\right]}{\sum_{t=1}^{T} \mathbb{E}\left[h_{t}^{2}\left(\widehat{\Gamma}_{t}(X_{t},\pi) - Q(\pi)\right)^{2}\right]}.$$
(24)

We will later show that (24) can be rewritten as $Z_T/\mathbb{E}[Z_T]$, where

$$Z_T = \sum_{t=1}^T \mathbb{E} \Big[h_t^2 \sum_w \frac{C_1(X_t, w) \pi^2(X_t, w)}{e_t(X_t, w)} | H_{t-1} \Big] + C_2 \sum_{t=1}^T h_t^2 + o_p \left(\sum_{t=1}^T \mathbb{E} \Big[h_t^2 \Big\{ \sum_w \frac{C_1(X_t, w) \pi^2(X_t, w)}{e_t(X_t, w)} + C_2 \Big\} | H_{t-1} \Big] \right)$$
(25)

and

$$\mathbb{E}[Z_T] = \sum_{t=1}^T \mathbb{E}\Big[h_t^2 \sum_w \frac{C_1(X_t, w) \pi^2(X_t, w)}{e_t(X_t, w)}\Big] + C_2 \sum_{t=1}^T \mathbb{E}[h_t^2] + o\left(\sum_{t=1}^T \mathbb{E}\Big[h_t^2\Big\{\sum_w \frac{C_1(X_t, w) \pi^2(X_t, w)}{e_t(X_t, w)} + C_2\Big\}\Big]\right)$$
(26)

Above, C_1 is a function of X_t and w but not the history, bounded above and away from zero; C_2 is a finite constant. This characterization implies that that (24) is asymptotically equivalent to the following ratio of dominant terms in (25) and (26), which we denote as

$$\frac{A_T}{\mathbb{E}A_T} := \frac{\sum_{t=1}^T \mathbb{E}\left[h_t^2 \sum_w C_1(X_t, w) \frac{\pi^2(X_t, w)}{e_t(X_t, w)} | H_{t-1}\right] + C_2 \sum_{t=1}^T h_t^2}{\sum_{t=1}^T \mathbb{E}\left[h_t^2 \sum_w C_1(X_t, w) \frac{\pi^2(X_t, w)}{e_t(X_t, w)}\right] + C_2 \sum_{t=1}^T \mathbb{E}[h_t^2]}.$$
(27)

For now, let's assume that we have characterized (24) as $Z_T/\mathbb{E}Z_T$ and show that (27) converges in probability to one. We will show that both the numerator and the denominator of (27) are equivalent to M_T asymptotically, where

$$M_T := \sum_{t=1}^T \mathbb{E} \left[\sum_{w} \frac{C_1(X_t, w) \pi^2(X_t, w)}{e_t(X_t, w)} \right] / \mathbb{E} \left[\sum_{w} \frac{\pi^2(X_t, w)}{e_t(X_t, w)} \right] + \sum_{t=1}^T C_2 / \mathbb{E} \left[\sum_{w} \frac{\pi^2(X_t, w)}{e_t(X_t, w)} \right].$$
(28)

It will be useful to note that the sequence M_T is $\Omega(T)$. This is shown later in (43).

Let's begin by showing that $A_T/M_T \to 1$ almost surely as $T \to \infty$ or, equivalently, that $A_T/M_T - 1 \to 0$ almost surely. This ratio decomposes as follows,

$$\frac{A_T}{M_T} - 1 = \frac{\sum_{t=1}^T \mathbb{E} \left[h_t^2 \sum_w \frac{C_1(X_t, w) \pi^2(X_t, w)}{e_t(X_t, w)} | H_{t-1} \right] + C_2 \sum_{t=1}^T h_t^2}{M_T} - 1 = \frac{\sum_{t=1}^T a_t m_t + C_2 b_t n_t}{M_T} \quad (29)$$
where $a_t := \frac{\mathbb{E} \left[h_t^2 \sum_w \frac{C_1(X_t, w) \pi^2(X_t, w)}{e_t(X_t, w)} | H_{t-1} \right]}{\mathbb{E} \left[\sum_w \frac{C_1(X_t, w) \pi^2(X_t, w)}{e_t(X_t, w)} \right] / \mathbb{E} \left[\sum_w \frac{\pi^2(X_t, w)}{e_t(X_t, w)} \right] - 1, \quad b_t := \frac{h_t^2}{\mathbb{E} \left[\sum_w \frac{\pi^2(X_t, w)}{e_t(X_t, w)} \right]^{-1} - 1}$
 $m_t := \mathbb{E} \left[\sum_w \frac{C_1(X_t, w) \pi^2(X_t, w)}{e_t(X_t, w)} \right] / \mathbb{E} \left[\sum_w \frac{\pi^2(X_t, w)}{e_t(X_t, w)} \right], \quad n_t := \mathbb{E} \left[\sum_w \frac{\pi^2(X_t, w)}{e_t(X_t, w)} \right]^{-1}.$

Below, we will show that $a_t \xrightarrow{a.s.} 0$ and $b_t \xrightarrow{a.s.} 0$. Consequently, for any $\epsilon > 0$, there exists T_0 such that $|a_t| < \epsilon$ and $|b_t| < \epsilon$ for $t \ge T_0$ on an event of probability one. We work on this event. Note that m_t is bounded because C_1 is bounded; $n_t \in (0,1]$ because $e_t \le 1$ and $\sum_w \pi(x,w)^2 \le \sum_w \pi(x,w) = 1$ for all x; and below, in (43), we show that $M_T = \Omega(T)$. It follows that $\sum_{t=T_0}^T a_t m_t + C_2 b_t n_t \le \epsilon \sum_{t=T_0}^T (m_t + C_2 n_t) \le \epsilon M_T$. Furthermore, because a_t and b_t are convergent, they are bounded, and it follows that $\sum_{t=1}^{T_0} a_t m_t + C_2 b_t n_t$ is bounded, and therefore

less than $\epsilon M_T = \Omega(T)$ for large T. We have decomposed the numerator of the right side of (29) into two terms, and shown both are arbitrarily small relative to the denominator; it follows that $A_T/M_T - 1$ converges to 0 on the aforementioned event, i.e., almost surely.

Because the ratio A_T/M_T is bounded, $\mathbb{E}[A_T/M_T]$ also converges to one as consequence of the above and dominated convergence. To see that it is bounded, recall that $M_T = \Omega(T)$ and observe that $A_T = O(T)$, as each summand in A_T is O(1). In particular, the summands satisfy

$$h_{t}^{2} \{ \mathbb{E} [\sum_{w} \frac{C_{1}(X_{t}, w) \pi^{2}(X_{t}, w)}{e_{t}(X_{t}, w)} | H_{t-1}] + C_{2} \}$$

$$\leq h_{t}^{2} (\sup_{x, w} |C_{1}(x, w)| + |C_{2}|) \mathbb{E} [\sum_{w} \frac{\pi^{2}(X_{t}, w)}{e_{t}(X_{t}, w)} | H_{t-1}]$$

$$= (\sup_{x, w} |C_{1}(x, w)| + |C_{2}|) < \infty,$$
(30)

as h_t^2 is the inverse of the conditional expectation in the second line above.

Note that M_T is not random, so this implies that $\mathbb{E}[A_T]/M_T \to 1$. Thus, as $A_T/M_T \xrightarrow{a.s.} 1$, it follows that $A_T/EA_T = (A_T/M_T)/(\mathbb{E}[A_T]/M_T) \xrightarrow{a.s.} 1$.

Next, let's show that b_t defined in (29) converges to 0 almost surely. We'll show that the equivalent

is true:

$$\begin{aligned} & \left| \frac{\mathbb{E}\left[\sum_{w} \frac{\pi^{2}(X_{t,w})}{e_{t}(X_{t,w})} | H_{t-1}\right]}{\mathbb{E}\left[\sum_{w} \frac{\pi^{2}(X_{t,w})}{e_{t}(X_{t,w})}\right]} - 1 \right| \\ & \left(\underbrace{ii}_{w} \right) \left[\frac{\int_{x} \sum_{w} \frac{\pi^{2}(X_{v,w})}{e_{t}(X_{v,w})} \mathbb{E}\left[\sum_{w} \frac{\pi^{2}(X_{v,w})}{e_{t}(X_{v,w})}\right] - 1 \right| \\ & \left(\underbrace{ii}_{w} \right) \left[\frac{\int_{x} \sum_{w} \frac{\pi^{2}(X_{v,w})}{e_{t}(X_{v,w})} - \mathbb{E}\left[\sum_{w} \frac{\pi^{2}(X_{v,w})}{e_{t}(X_{v,w})}\right] d\mathbb{P}_{x}}{\mathbb{E}\left[\sum_{w} \frac{\pi^{2}(X_{v,w})}{e_{t}(X_{v,w})}\right] - 1 \right| \mathbb{E}\left[\sum_{w} \frac{\pi^{2}(X_{v,w})}{e_{t}(X_{v,w})}\right] d\mathbb{P}_{x} \\ & \leq \frac{\int_{x} |\sum_{w} \frac{\pi^{2}(x,w)}{e_{t}(x,w)} - \mathbb{E}\left[\sum_{w} \frac{\pi^{2}(X_{v,w})}{e_{t}(X_{v,w})}\right] | d\mathbb{P}_{x}}{\mathbb{E}\left[\sum_{w} \frac{\pi^{2}(x,w)}{e_{t}(X_{v,w})}\right] - 1 \right| \int_{x} \mathbb{E}\left[\sum_{w} \frac{\pi^{2}(x,w)}{e_{t}(X_{v,w})}\right] d\mathbb{P}_{x} \\ & \leq \frac{\sup_{x} \left| \frac{\sum_{w} \frac{\pi^{2}(x,w)}{e_{t}(X_{v,w})} - 1 \right| \int_{x} \mathbb{E}\left[\sum_{w} \frac{\pi^{2}(x,w)}{e_{t}(X_{v,w})}\right] d\mathbb{P}_{x}}{\mathbb{E}\left[\sum_{w} \frac{\pi^{2}(x,w)}{e_{t}(X_{v,w})}\right] - 1 \right| \int_{x} \mathbb{E}\left[\sum_{w} \frac{\pi^{2}(x,w)}{e_{t}(X_{v,w})}\right] d\mathbb{P}_{x} \\ & \leq \frac{\sup_{x} \left| \frac{\sum_{w} \frac{\pi^{2}(x,w)}{e_{t}(x,w)} - 1 \right| + \mathbb{E}\left[\sum_{w} \frac{\pi^{2}(x,w)}{e_{t}(X_{v,w})}\right]}{\mathbb{E}\left[\sum_{w} \frac{\pi^{2}(x,w)}{e_{t}(X_{v,w})}\right] - 1 \right| \\ & \leq \frac{\sup_{x} \left| \sum_{w} \frac{\pi^{2}(x,w)}{e_{t}(x,w)} - 1 \right| + \mathbb{E}\left[\sum_{w} \frac{\pi^{2}(x,w)}{e_{t}(X_{v,w})}\right] \\ & = \frac{\sup_{x} \left| \sum_{w} \frac{\pi^{2}(x,w)}{e_{t}(x,w)} - 1 \right| \\ & \leq \sup_{x} \sum_{w} \left| \frac{\pi^{2}(x,w)}{\mathbb{E}\left[\frac{\pi^{2}(x,w)}{e_{t}(x,w)}\right]} - 1 \right| \\ & \leq \sup_{x} \sum_{w} \left| \frac{\pi^{2}(x,w)}{\mathbb{E}\left[\frac{\pi^{2}(x,w)}{e_{t}(x,w)}\right]} - 1 \right| \\ & \leq \sup_{x} \sum_{w} \left| \frac{e_{t}^{-1}(x,w)}{\mathbb{E}\left[e_{t}^{-1}(x,w)\right]} - 1 \right| \\ & \leq \sup_{x} \sum_{w} \left| \frac{e_{t}^{-1}(x,w)}{\mathbb{E}\left[e_{t}^{-1}(x,w)\right]} - 1 \right| \\ & \leq \sup_{x} \sum_{w} \left| \frac{e_{t}^{-1}(x,w)}{\mathbb{E}\left[e_{t}^{-1}(x,w)\right]} - 1 \right| \\ & \leq \sup_{x} \sum_{w} \left| \frac{e_{t}^{-1}(x,w)}{\mathbb{E}\left[e_{t}^{-1}(x,w)\right]} - 1 \right| \\ & \leq \sup_{x} \sum_{w} \left| \frac{e_{t}^{-1}(x,w)}{\mathbb{E}\left[e_{t}^{-1}(x,w)\right]} - 1 \right| \\ & \leq \sup_{x} \sum_{w} \left| \frac{e_{t}^{-1}(x,w)}{\mathbb{E}\left[e_{t}^{-1}(x,w)\right]} - 1 \right| \\ & \leq \sup_{x} \sum_{w} \left| \frac{e_{t}^{-1}(x,w)}{\mathbb{E}\left[e_{t}^{-1}(x,w)\right]} - 1 \right| \\ & \leq \sup_{x} \sum_{w} \left| \frac{e_{t}^{-1}(x,w)}{\mathbb{E}\left[e_{t}^{-1}(x,w)\right]} - 1 \right| \\ & \leq \sup_{x} \sum_{w} \left| \frac{e_{t}^{-1}(x,w)}{\mathbb{E}\left[e_{t$$

where in (i), we rewrite $\mathbb{E}[\sum_{w} \frac{\pi^{2}(X_{t},w)}{e_{t}(X_{t},w)}|H_{t-1}]$ as $\int_{x} \sum_{w} \frac{\pi^{2}(x,w)}{e_{t}(x,w)} d\mathbb{P}_{x}$ since $\mathbb{E}[\sum_{w} \frac{\pi^{2}(X_{t},w)}{e_{t}(X_{t},w)}|H_{t-1}]$ is an expectation over $X_{t} = x$ conditioning on history H_{t-1} ; in (ii), we rewrite $\mathbb{E}[\sum_{w} \frac{\pi^{2}(X_{t},w)}{e_{t}(X_{t},w)}]$ as $\int_{x} \mathbb{E}[\sum_{w} \frac{\pi^{2}(x,w)}{e_{t}(x,w)}] d\mathbb{P}_{x}$, since $\mathbb{E}[\sum_{w} \frac{\pi^{2}(X_{t},w)}{e_{t}(X_{t},w)}]$ is an expectation over (X_{t}, H_{t-1}) , and here, we use law of iterated expectations to integrate out H_{t-1} first; in (iii), we substitute a smaller denominator for each term in the numerator then use the triangle inequality; (iv), the equation is true since we can pull the $\pi^{2}(x, w)$ out of the expectation with fixed (x, w). This concludes that $b_{t} \xrightarrow{a.s.} 0$.

Next we are proving $a_t \xrightarrow{a.s.} 0$. Note that $(a_t + 1) = (b_t + 1) \cdot \frac{\mathbb{E}\left[\sum_w \frac{C_1(X_t,w)\pi^2(X_t,w)}{e_t(X_t,w)}|H_{t-1}\right]}{\mathbb{E}\left[\sum_w \frac{C_1(X_t,w)\pi^2(X_t,w)}{e_t(X_t,w)}\right]}$. We already have $b_t \xrightarrow{a.s.} 0$, to show $a_t \xrightarrow{a.s.} 0$, we only need to show that the latter factor converges to

one. We use an argument similar to the one above.

$$\begin{split} & \left| \frac{\mathbb{E}\left[\sum_{w} \frac{C_{1}(x,w)\pi^{2}(x,w)}{e_{t}(x,w)} | H_{t-1} \right]}{\mathbb{E}\left[\sum_{w} \frac{C_{1}(x,w)\pi^{2}(x,w)}{e_{t}(x,w)} d\mathbb{P}_{x} - 1 \right] \\ &= \left| \frac{\int_{x} \sum_{w} \frac{C_{1}(x,w)\pi^{2}(x,w)}{e_{t}(x,w)} d\mathbb{P}_{x}}{\mathbb{E}\left[\sum_{w} \frac{C_{1}(x,w)\pi^{2}(x,w)}{e_{t}(x,w)} - \mathbb{E}\left[\sum_{w} \frac{C_{1}(x,w)\pi^{2}(x,w)}{e_{t}(x,w)} \right] d\mathbb{P}_{x} \right] \\ &= \left| \frac{\int_{x} \sum_{w} \frac{C_{1}(x,w)\pi^{2}(x,w)}{e_{t}(x,w)} - \mathbb{E}\left[\sum_{w} \frac{C_{1}(x,w)\pi^{2}(x,w)}{e_{t}(x,w)} \right] d\mathbb{P}_{x} \right] \\ &\leq \frac{\int_{x} \left| \frac{\sum_{w} \frac{C_{1}(x,w)\pi^{2}(x,w)}{e_{t}(x,w)} - 1 \right| \mathbb{E}\left[\sum_{w} \frac{C_{1}(x,w)\pi^{2}(x,w)}{e_{t}(x,w)} \right] d\mathbb{P}_{x} \\ &= \frac{\int_{x} \left| \sum_{w} \frac{C_{1}(x,w)\pi^{2}(x,w)}{e_{t}(x,w)} - 1 \right| \mathbb{E}\left[\sum_{w} \frac{C_{1}(x,w)\pi^{2}(x,w)}{e_{t}(x,w)} \right] d\mathbb{P}_{x} \\ &\leq \frac{\sup_{x} \left| \sum_{w} \frac{\sum_{v} \frac{C_{1}(x,w)\pi^{2}(x,w)}{e_{t}(x,w)} - 1 \right| \int_{x} \mathbb{E}\left[\sum_{w} \frac{C_{1}(x,w)\pi^{2}(x,w)}{e_{t}(x,w)} \right] d\mathbb{P}_{x} \\ &= \sup_{x} \left| \sum_{w} \frac{\sum_{v} \frac{C_{1}(x,w)\pi^{2}(x,w)}{e_{t}(x,w)} - 1 \right| \int_{x} \mathbb{E}\left[\sum_{w} \frac{C_{1}(x,w)\pi^{2}(x,w)}{e_{t}(x,w)} \right] \\ &= \sup_{x} \left| \sum_{w} \frac{\sum_{v} \frac{C_{1}(x,w)\pi^{2}(x,w)}{e_{t}(x,w)}} - 1 \right| \leq \sup_{x} \sum_{w} \left| \frac{C_{1}(x,w)\pi^{2}(x,w)}{e_{t}(x,w)} - 1 \right| \\ &= \sup_{x} \sum_{w} \left| \frac{e_{t}^{-1}(x,w)}{\mathbb{E}\left[C_{1}(x,w)\pi^{2}(x,w)} \right] - 1 \right| \leq K \sup_{x,w} \left| \frac{e_{t}^{-1}(x,w)}{\mathbb{E}\left[c_{1}(x,w)\pi^{2}(x,w)} \right] - 1 \right| \\ &= \sup_{x} \sum_{w} \left| \frac{e_{t}^{-1}(x,w)}{\mathbb{E}\left[e_{t}^{-1}(x,w) \right] - 1 \right| \leq K \sup_{x,w} \left| \frac{e_{t}^{-1}(x,w)}{\mathbb{E}\left[e_{t}^{-1}(x,w) \right] - 1 \right| \\ &= \sup_{x} \sum_{w} \left| \frac{e_{t}^{-1}(x,w)}{\mathbb{E}\left[e_{t}^{-1}(x,w) \right] - 1 \right| \leq K \sup_{x,w} \left| \frac{e_{t}^{-1}(x,w)}{\mathbb{E}\left[e_{t}^{-1}(x,w) \right] - 1 \right| \\ &= \sup_{x} \sum_{w} \left| \frac{e_{t}^{-1}(x,w)}{\mathbb{E}\left[e_{t}^{-1}(x,w) \right] - 1 \right| \leq K \sup_{x,w} \left| \frac{e_{t}^{-1}(x,w)}{\mathbb{E}\left[e_{t}^{-1}(x,w) \right] - 1 \right| \\ &= \sup_{x} \sum_{w} \left| \frac{e_{t}^{-1}(x,w)}{\mathbb{E}\left[e_{t}^{-1}(x,w) \right] - 1 \right| \leq K \sup_{x,w} \left| \frac{e_{t}^{-1}(x,w)}{\mathbb{E}\left[e_{t}^{-1}(x,w) \right] - 1 \right| \\ &= \lim_{x \in x} \sum_{w} \left| \frac{e_{t}^{-1}(x,w)}{\mathbb{E}\left[e_{t}^{-1}(x,w) \right] - 1 \right| \\ &= \lim_{x \in x} \sum_{w} \left| \frac{e_{t}^{-1}(x,w)}{\mathbb{E}\left[e_{t}^{-1}(x,w) \right] - 1 \right| \\ &\leq \lim_{x \in x} \left| \frac{e_{t}^{-1}(x,w)}{\mathbb{E}\left[e_{t}^{-1}(x,w) \right] - 1 \right| \\ &\leq \lim_{x$$

This completes the proof that a_t converges to one almost surely.

Next we'll show (24) can be rewritten as $Z_T / \mathbb{E}[Z_T]$. Let's start by understanding the behavior the quantity in the numerator of (24).

$$\mathbb{E}[(\widehat{\Gamma}_t(X_t,\pi) - Q(\pi))^2 | H_{t-1}, X_t] = \mathbb{E}[(\widehat{\Gamma}_t(X_t,\pi) - \sum_w \pi(X_t,w)\mu(X_t,w))^2 | H_{t-1}, X_t] + (\sum_w \pi(X_t,w)\mu(X_t,w) - Q(\pi))^2 | H_{t-1}, X_t] = \mathbb{E}[(\widehat{\Gamma}_t(X_t,\pi) - \sum_w \pi(X_t,w)\mu(X_t,w))^2 | H_{t-1}, X_t] + (\sum_w \pi(X_t,w)\mu(X_t,w) - Q(\pi))^2 | H_{t-1}, X_t] = \mathbb{E}[(\widehat{\Gamma}_t(X_t,\pi) - \sum_w \pi(X_t,w)\mu(X_t,w))^2 | H_{t-1}, X_t] + (\sum_w \pi(X_t,w)\mu(X_t,w) - Q(\pi))^2 | H_{t-1}, X_t] = \mathbb{E}[(\widehat{\Gamma}_t(X_t,\pi) - \sum_w \pi(X_t,w)\mu(X_t,w))^2 | H_{t-1}, X_t] + (\sum_w \pi(X_t,w)\mu(X_t,w) - Q(\pi))^2 | H_{t-1}, X_t] + (\sum_w \pi(X_t,w)\mu(X_t,w) - Q(\pi))^2 | H_{t-1}, X_t] = \mathbb{E}[(\widehat{\Gamma}_t(X_t,\pi) - \sum_w \pi(X_t,w)\mu(X_t,w))^2 | H_{t-1}, X_t] + (\sum_w \pi(X_t,w)\mu(X_t,w) - Q(\pi))^2 | H_{t-1}, X_t] + (\sum_w \pi(X_t,w)\mu(X_t,w)\mu(X_t,w) - Q(\pi))^2 | H_{t-1}, X_t] + (\sum_w \pi(X_t,w)\mu(X_t$$

By derivation in Appendix A.2 (see Equation 19), we have

$$\mathbb{E}[(\widehat{\Gamma}_{t}(X_{t},\pi) - \sum_{w} \pi(X_{t},w)\mu(X_{t},w))^{2}|H_{t-1},X_{t}] = \operatorname{Var}\left(\widehat{\Gamma}_{t}(X_{t},\pi)|H_{t-1},X_{t}\right)$$

$$= \sum_{w} \frac{\pi^{2}(X_{t},w)\operatorname{Var}\left(Y_{t}(w)|X_{t}\right)}{e_{t}(X_{t},w)} + \sum_{w} \frac{\pi^{2}(X_{t},w)(\widehat{\mu}_{t}(X_{t},w) - \mu(X_{t},w))^{2}}{e_{t}(X_{t},w)} - \left(\sum_{w} \pi(X_{t},w)(\widehat{\mu}_{t}(X_{t},w) - \mu(X_{t},w))\right)^{2}$$
(34)

Combing (33) and (34), we have

$$\mathbb{E}[(\widehat{\Gamma}_{t}(X_{t},\pi) - Q(\pi))^{2}|H_{t-1}] = \mathbb{E}[\mathbb{E}[(\widehat{\Gamma}_{t}(X_{t},\pi) - Q(\pi))^{2}|X_{t},H_{t-1}]|H_{t-1}]$$

$$= \mathbb{E}\left[\sum_{w} \frac{\pi^{2}(X_{t},w)[\operatorname{Var}\left(Y_{t}(w)|X_{t}\right) + (\hat{\mu}_{t}(X_{t},w) - \mu(X_{t},w))^{2}]}{e_{t}(X_{t},w)}|H_{t-1}\right] + \mathbb{E}[\left(\sum_{w} \pi(X_{t},w)(\hat{\mu}_{t}(X_{t},w) - \mu(X_{t},w))\right)^{2}|H_{t-1}] + \mathbb{E}[\left(\sum_{w} \pi(X_{t},w)\mu(X_{t},w) - Q(\pi)\right)^{2}]$$

$$= \mathbb{E}\left[\sum_{w} C_{1}(X_{t},w)\frac{\pi^{2}(X_{t},w)}{e_{t}(X_{t},w)}|H_{t-1}\right] + C_{2} + \mathbb{E}[m_{t}(X_{t})|H_{t-1}]$$
(35)

where $C_1(X_t, w) = \operatorname{Var}(Y_t(w)|X_t) + (\mu_{\infty}(X_t, w) - \mu(X_t, w))^2$, $C_2 = \mathbb{E}[(\sum_w \pi(X_t, w)\mu(X_t, w) - Q(\pi))^2] - \mathbb{E}[(\sum_w \pi(X_t, w)(\mu_{\infty}(X_t, w) - \mu(X_t, w)))^2]$. Note neither C_1 or C_2 depend on the history H_{t-1} . The variable m_t collects the following terms:

$$m_{t}(X_{t}) = \sum_{w} \frac{\pi^{2}(X_{t}, w)}{e_{t}(X_{t}, w)} (\hat{\mu}_{t}(X_{t}, w) - \mu_{\infty}(X_{t}, w))^{2} - (\sum_{w} \pi(X_{t}, w)(\hat{\mu}_{t}(X_{t}, w) - \mu_{\infty}(X_{t}, w)))^{2} + 2\sum_{w} \frac{\pi^{2}(X_{t}, w)}{e_{t}(X_{t}, w)} (\hat{\mu}_{t}(X_{t}, w) - \mu_{\infty}(X_{t}, w)) (\mu_{\infty}(X_{t}, w) - \mu(X_{t}, w)) - 2(\sum_{w} \pi(X_{t}, w)(\hat{\mu}_{t}(X_{t}, w) - \mu_{\infty}(X_{t}, w))) (\sum_{w} \pi(X_{t}, w)(\mu_{\infty}(X_{t}, w) - \mu(X_{t}, w))).$$
(36)

Below in (44) we will prove that m_t is upper bounded as

$$|m_t(X_t)| \lesssim \sup_{x,w} |\hat{\mu}_t(x,w) - \mu_{\infty}(x,w)| \sum_w \frac{\pi^2(X_t,w)}{e_t(X_t,w)}.$$
(37)

For now, let's take this as fact and show that Z_T and $\mathbb{E}Z_T$ decompose as claimed in (25) and (26). To show that the negligible terms in (25) are indeed negligible, we consider the ratio between these terms and the dominant term in Z_T ,

$$\frac{\sum_{t=1}^{T} \mathbb{E}[h_t^2 m_t(X_t) | H_{t-1}]}{\sum_{t=1}^{T} \mathbb{E}\left[h_t^2 \left\{ \sum_{w} \frac{C_1(X_t, w) \pi^2(X_t, w)}{e_t(X_t, w)} + C_2 \right\} | H_{t-1} \right]} \\
\lesssim \frac{\sum_{t=1}^{T} \sup_{x, w} | \hat{\mu}_t(x, w) - \mu_{\infty}(x, w) | \mathbb{E}[h_t^2 \sum_{w} \frac{\pi^2(X_t, w)}{e_t(X_t, w)} | H_{t-1}]}{\sum_{t=1}^{T} \inf_{x, w} \operatorname{Var}(Y_t(w) | x) \mathbb{E}[h_t^2 \sum_{w} \frac{\pi^2(X_t, w)}{e_t(X_t, w)} | H_{t-1}]} \\
= \frac{\sum_{t=1}^{T} \sup_{x, w} | \hat{\mu}_t(x, w) - \mu_{\infty}(x, w) |}{\inf_{x, w} \operatorname{Var}(Y_t(w) | x) T} \xrightarrow{a.s} 0,$$
(38)

where in the first inequality we substituted m_t by its upper bound (37) in the numerator, and in the denominator we used a lower bound shown below in (41). In the equality we used the definition of h_t . The limit is due to the fact that $\sup_{x,w} |\hat{\mu}_t(x,w) - \mu_{\infty}(x,w)|$ converges to zero almost surely, and therefore so does $(1/T) \sum_t \sup_{x,w} |\hat{\mu}_t(x,w) - \mu_{\infty}(x,w)|$.

Similarly, to show that the negligible terms in (26) are indeed negligible, we consider the following ratio,

$$\frac{\sum_{t=1}^{T} \mathbb{E}[h_t^2 m_t(X_t)]}{\sum_{t=1}^{T} \mathbb{E}\Big[h_t^2 \Big\{\sum_w \frac{C_1(X_t, w)\pi^2(X_t, w)}{e_t(X_t, w)} + C_2\Big\}\Big]} \lesssim \frac{\sum_{t=1}^{T} \mathbb{E}\Big[\sup_{x,w} |\hat{\mu}_t(x, w) - \mu_{\infty}(x, w)| h_t^2 \mathbb{E}[\sum_w \frac{\pi^2(X_t, w)}{e_t(X_t, w)}| H_{t-1}]\Big]}{\sum_{t=1}^{T} \inf_{x,w} \operatorname{Var}(Y_t(w)|x) \mathbb{E}[h_t^2 \sum_w \frac{\pi^2(X_t, w)}{e_t(X_t, w)}]}$$
$$= \frac{\sum_{t=1}^{T} \mathbb{E}\left[\sup_{x,w} |\hat{\mu}_t(x, w) - \mu_{\infty}(x, w)|\right]}{\inf_{x,w} \operatorname{Var}(Y_t(w)|x)T}$$
(39)

Since $\hat{\mu}_t, \mu_\infty$ is bounded and $\sup_{x,w} |\hat{\mu}_t(x,w) - \mu_\infty(x,w)| \xrightarrow{a.s} 0$ by Assumption 2, we have $\sup_{x,w} |\hat{\mu}_t(x,w) - \mu_\infty(x,w)| \xrightarrow{L_1} 0$ and thus $\mathbb{E}[\sup_{x,w} |\hat{\mu}_t(x,w) - \mu_\infty(x,w)|] \to 0$; this yields

$$\frac{\sum_{t=1}^{T} \mathbb{E}[h_t^2 m_t(X_t)]}{\sum_{t=1}^{T} \mathbb{E}\left[h_t^2 \sum_w C_1(X_t, w) \frac{\pi^2(X_t, w)}{e_t(X_t, w)}\right]} \to 0.$$
(40)

Finally, to conclude the proof, let's establish some auxiliary results used above. First, a lower bound on the dominant terms in Z_T . By expanding the definition of C_1 and C_2 from the discussion following (35),

$$\mathbb{E}\left[\sum_{w} \frac{C_{1}(X_{t}, w)\pi^{2}(X_{t}, w)}{e_{t}(X_{t}, w)}\right] + C_{2} = \mathbb{E}\left[\sum_{w} \frac{\left[\operatorname{Var}\left(Y_{t}(w)|X_{t}\right)\pi^{2}(X_{t}, w)\right]}{e_{t}(X_{t}, w)}\right] \\ + \mathbb{E}\left[(\mu_{\infty}(X_{t}, w) - \mu(X_{t}, w))^{2} \frac{\pi^{2}(X_{t}, w)}{e_{t}(X_{t}, w)}\right] \\ + \mathbb{E}\left[(\sum_{w} \pi(X_{t}, w)\mu(X_{t}, w) - Q(\pi))^{2}\right] \\ - \mathbb{E}\left[(\sum_{w} \pi(X_{t}, w)(\mu_{\infty}(X_{t}, w) - \mu(X_{t}, w)))^{2}\right]$$
(41)

The third term of this decomposition is non-negative. The second term is larger than the fourth in magnitude, since by Cauchy-Schwartz inequality,

$$\mathbb{E}[(\sum_{w} \pi(X_{t}, w)(\mu_{\infty}(X_{t}, w) - \mu(X_{t}, w)))^{2}] = \mathbb{E}[(\sum_{w} \frac{\sqrt{e_{t}(X_{t}, w)\pi(X_{t}, w)}}{\sqrt{e_{t}(X_{t}, w)}}(\mu_{\infty}(X_{t}, w) - \mu(X_{t}, w)))^{2}]$$

$$\leq \mathbb{E}\left[\sum_{w} \frac{\pi^{2}(X_{t}, w)}{e_{t}(X_{t}, w)}(\mu_{\infty}(X_{t}, w) - \mu(X_{t}, w))^{2}\left(\sum_{w} e_{t}(X_{t}, w)\right)\right]$$

$$= \mathbb{E}\left[\sum_{w} \frac{\pi^{2}(X_{t}, w)}{e_{t}(X_{t}, w)}(\mu_{\infty}(X_{t}, w) - \mu(X_{t}, w))^{2}\right].$$

This implies the last three terms sum to a non-negative number, and hence we have the following lower bound:

$$\mathbb{E}\left[\sum_{w} \frac{C_1(X_t, w)\pi^2(X_t, w)}{e_t(X_t, w)}\right] + C_2 \ge \mathbb{E}\left[\sum_{w} \frac{\left[\operatorname{Var}\left(Y_t(w)|X_t\right)\pi^2(X_t, w)}{e_t(X_t, w)}\right] \gtrsim \inf_{x, w} \operatorname{Var}\left(Y_t(w)|x\right).$$
(42)

The result above implies that that the sequence $M_T = \Omega(T)$ since

$$M_T = \sum_{t=1}^T \mathbb{E} \left[\sum_w \frac{C_1(X_t, w) \pi^2(X_t, w)}{e_t(X_t, w)} + C_2 \right] / \mathbb{E} \left[\sum_w \frac{\pi^2(X_t, w)}{e_t(X_t, w)} \right]$$

$$\geq \sum_{t=1}^T \mathbb{E} \left[\sum_w \frac{\operatorname{Var}(Y_t(w)|X_t) \pi^2(X_t, w)}{e_t(X_t, w)} \right] / \mathbb{E} \left[\sum_w \frac{\pi^2(X_t, w)}{e_t(X_t, w)} \right]$$

$$\geq \inf_{x, w} \operatorname{Var}(Y_t(w)|x) T.$$
(43)

The upper bound on m_t referred to in (37) can be derived as follows,

$$\begin{split} |m_{t}(X_{t})| &= \left| \sum_{w} \frac{\pi^{2}(X_{t},w)}{e_{t}(X_{t},w)} (\hat{\mu}_{t}(X_{t},w) - \mu_{\infty}(X_{t},w))^{2} - (\sum_{w} \pi(X_{t},w)(\hat{\mu}_{t}(X_{t},w) - \mu_{\infty}(X_{t},w)))^{2} \\ &+ 2\sum_{w} \frac{\pi^{2}(X_{t},w)}{e_{t}(X_{t},w)} (\hat{\mu}_{t}(X_{t},w) - \mu_{\infty}(X_{t},w)) (\mu_{\infty}(X_{t},w) - \mu(X_{t},w)) \\ &- 2(\sum_{w} \pi(X_{t},w)(\hat{\mu}_{t}(X_{t},w) - \mu_{\infty}(X_{t},w))) (\sum_{w} \pi(X_{t},w)(\mu_{\infty}(X_{t},w) - \mu(X_{t},w)))) \right| \\ &\leq \left| \sum_{w} \frac{\pi^{2}(X_{t},w)}{e_{t}(X_{t},w)} (\hat{\mu}_{t}(X_{t},w) - \mu_{\infty}(X_{t},w))^{2} \right| + \left| (\sum_{w} \pi(X_{t},w)(\hat{\mu}_{t}(X_{t},w) - \mu_{\infty}(X_{t},w)))^{2} \right| \\ &+ 2\left| \sum_{w} \frac{\pi^{2}(X_{t},w)}{e_{t}(X_{t},w)} (\hat{\mu}_{t}(X_{t},w) - \mu_{\infty}(X_{t},w)) (\mu_{\infty}(X_{t},w) - \mu(X_{t},w)) \right| \\ &+ 2\left| (\sum_{w} \pi(X_{t},w)(\hat{\mu}_{t}(X_{t},w) - \mu_{\infty}(X_{t},w))) (\sum_{w} \pi(X_{t},w)(\mu_{\infty}(X_{t},w) - \mu(X_{t},w))) \right| \\ &\leq 2\left| \sum_{w} \frac{\pi^{2}(X_{t},w)}{e_{t}(X_{t},w)} (\hat{\mu}_{t}(X_{t},w) - \mu_{\infty}(X_{t},w))^{2} \right| \\ &+ 2\sup_{x,w} |\mu_{\infty}(x,w) - \mu(x,w)| \cdot \sup_{x,w} |\hat{\mu}_{t}(x,w) - \mu_{\infty}(x,w)| \sum_{w} \frac{\pi^{2}(X_{t},w)}{e_{t}(X_{t},w)} \\ &+ 2\sup_{x,w} |\mu_{\infty}(x,w) - \mu(x,w)| \cdot \sum_{w} \frac{\pi^{2}(X_{t},w)}{e_{t}(X_{t},w)} \cdot \left\{ 2 + 4\sup_{x,w} |\mu_{\infty}(x,w) - \mu(x,w)| \right\} \\ &\leq \sup_{x,w} |\hat{\mu}_{t}(x,w) - \mu_{\infty}(x,w)| \sum_{w} \frac{\pi^{2}(X_{t},w)}{e_{t}(X_{t},w)} . \end{split}$$
(44)

REMARK 1. By Proposition 2, $\sum_{t=1}^{T} \mathbb{E}\left[\xi_{T,t}^{2} \mid H_{t-1}\right] \leq \frac{U}{L}$, we thus have $\sum_{t=1}^{T} \mathbb{E}\left[\xi_{T,t}^{2} \mid H_{t-1}\right] \xrightarrow{L^{p}} 1$ for any $p \geq 1$.

C.2.2 Moment decay.

Now consider the conditional fourth moment of $\xi_{T,t},$ we have

$$\mathbb{E}\left[\left(\widehat{\Gamma}_{t}(X_{t},\pi) - Q(\pi)\right)^{4} | H_{t-1}, X_{t}\right] \\
= \mathbb{E}\left[\left(\widehat{\Gamma}_{t}(X_{t},\pi) - \sum_{w} \pi(X_{t},w)\mu(X_{t},w) + \sum_{w} \pi(X_{t},w)\mu(X_{t},w) - Q(\pi)\right)^{4} | H_{t-1}, X_{t}\right] \\
= \mathbb{E}\left[\left(\widehat{\Gamma}_{t}(X_{t},\pi) - \sum_{w} \pi(X_{t},w)\mu(X_{t},w)\right)^{4} | H_{t-1}, X_{t}\right]$$
(45)

$$+4\big(\sum_{w}\pi(X_{t},w)\mu(X_{t},w)-Q(\pi)\big)\mathbb{E}\left[\big(\widehat{\Gamma}_{t}(X_{t},\pi)-\sum_{w}\pi(X_{t},w)\mu(X_{t},w)\big)^{3}|H_{t-1},X_{t}\right]$$
(46)

$$+ 6 \left(\sum_{w} \pi(X_{t}, w) \mu(X_{t}, w) - Q(\pi)\right)^{2} \mathbb{E} \left[\left(\widehat{\Gamma}_{t}(X_{t}, \pi) - \sum_{w} \pi(X_{t}, w) \mu(X_{t}, w) \right)^{2} | H_{t-1}, X_{t} \right]$$
(47)

+
$$4\left(\sum_{w}\pi(X_{t},w)\mu(X_{t},w) - Q(\pi)\right)^{3}\mathbb{E}\left[\left(\widehat{\Gamma}_{t}(X_{t},\pi) - \sum_{w}\pi(X_{t},w)\mu(X_{t},w)\right)|H_{t-1},X_{t}\right]$$
 (48)

+
$$\left(\sum_{w} \pi(X_t, w) \mu(X_t, w) - Q(\pi)\right)^4$$
 (49)

We analyze each term respectively.

(i) For term (45), we have

$$(45) = \sum_{w} e_t(X_t, w) \Big(\frac{\pi(X_t, w)}{e_t(X_t, w)} (Y_t(w) - \hat{\mu}_t(X_t, w)) + \sum_{w'} \pi(X_t, w') (\hat{\mu}_t(X_t, w') - \mu(X_t, w')) \Big)^4 \\ \leq c_1 \Big(1 + \sum_{w} \frac{\pi^2(X_t, w)}{e_t(X_t, w)} + \sum_{w} \frac{\pi^3(X_t, w)}{e_t^2(X_t, w)} + \sum_{w} \frac{\pi^4(X_t, w)}{e_t^3(X_t, w)} \Big),$$

for some constant c_1 .

(ii) Similarly, for term (46), there exists a constant c_2 such that

$$(46) \leq c_2 \Big(1 + 1 + \sum_{w} \frac{\pi^2(X_t, w)}{e_t(X_t, w)} + \sum_{w} \frac{\pi^3(X_t, w)}{e_t^2(X_t, w)} \Big).$$

(iii) For term (47), by Proposition 2, there exists U > 0 such that

$$\mathbb{E}\left[\left(\widehat{\Gamma}_{t}(X_{t},\pi) - \sum_{w} \pi(X_{t},w)\mu(X_{t},w)\right)^{2} | H_{t-1}, X_{t}\right] = \operatorname{Var}(\widehat{\Gamma}_{t}|H_{t-1}, X_{t}) \leq U \sum_{w} \frac{\pi^{2}(X_{t},w)}{e_{t}(X_{t},w)}.$$

- (iv) By Proposition 1, term (48) = 0.
- (v) Term (49) is bounded by a constant by Assumption 2.

Thus we have

where in (i), we use Lemma 1; in (ii), we use the definition of non-contextual StableVar weights that $h_t = \left(\mathbb{E}\left[\sum_w \frac{\pi^2(X_t,w)}{e_t(X_t,w)}|H_{t-1}\right]\right)^{-1/2}$; in (iii), we use the condition that $1 \ge e_t \ge Ct^{-\alpha}$.

Lemma 1. For any x, w, t, we have

$$1 \le \sum_{w} \frac{\pi^2(X_t, w)}{e_t(X_t, w)} \le \sum_{w} \frac{\pi^3(X_t, w)}{e_t^2(X_t, w)} \le \sum_{w} \frac{\pi^4(X_t, w)}{e_t^3(X_t, w)}.$$
(50)

Proof. We have

$$\sum_{w} \frac{\pi^{2}(X_{t}, w)}{e_{t}(X_{t}, w)} = \sum_{w} \frac{\pi^{2}(X_{t}, w)}{e_{t}(X_{t}, w)} \cdot \sum_{w} e_{t}(X_{t}, w) \ge 1$$

by Cauchy-Schwartz inequality. Similarly,

$$\sum_{w} \frac{\pi^{3}(X_{t}, w)}{e_{t}^{2}(X_{t}, w)} = \sum_{w} \frac{\pi^{3}(X_{t}, w)}{e_{t}^{2}(X_{t}, w)} \cdot \sum_{w} \pi_{t}(X_{t}, w) \ge \sum_{w} \left(\frac{\pi^{2}(X_{t}, w)}{e_{t}(X_{t}, w)}\right)^{2} \ge \frac{\pi^{2}(X_{t}, w)}{e_{t}(X_{t}, w)}.$$

Also,

$$\sum_{w} \frac{\pi^4(X_t, w)}{e_t^3(X_t, w)} = \sum_{w} \frac{\pi^4(X_t, w)}{e_t^3(X_t, w)} \cdot \sum_{w} e_t(X_t, w) \ge \left(\sum_{w} \frac{\pi^2(X_t, w)}{e_t(X_t, w)}\right)^2 \ge \sum_{w} \frac{\pi^2(X_t, w)}{e_t(X_t, w)}.$$

Lastly,

$$\left(\sum_{w} \frac{\pi^{4}(X_{t}, w)}{e_{t}^{3}(X_{t}, w)}\right)^{2} \ge \left(\sum_{w} \frac{\pi^{4}(X_{t}, w)}{e_{t}^{3}(X_{t}, w)}\right) \left(\sum_{w} \frac{\pi^{2}(X_{t}, w)}{e_{t}(X_{t}, w)}\right) \ge \left(\sum_{w} \frac{\pi^{3}(X_{t}, w)}{e_{t}^{2}(X_{t}, w)}\right)^{2}.$$
(51)

Collectively, $\xi_{T,t}$ satisfies the two conditions for martingale central limit theorem in Proposition 3, and thus we have $\sum_{t=1}^{T} \xi_{T,t} \xrightarrow{d} \mathcal{N}(0,1)$.

C.3 CLT of \widehat{Q}_T^{NC}

We now establish Theorem 1. We have

$$\frac{\widehat{Q}_{T}^{NC}(\pi) - Q(\pi)}{\sqrt{\widehat{V}_{T}^{NC}(\pi)}} = \frac{\sum_{t=1}^{T} h_t(\widehat{\Gamma}_t(X_t, \pi) - Q(\pi))}{\sqrt{\sum_{t=1}^{T} h_t^2(\widehat{\Gamma}_t(X_t, \pi) - \widehat{Q}_T^{NC}(\pi))^2}} = \sum_{t=1}^{T} \xi_{T,t} \cdot \frac{\sqrt{\mathbb{E}[\sum_{t=1}^{T} h_t^2(\widehat{\Gamma}_t(X_t, \pi) - Q(\pi))^2]}}{\sqrt{\sum_{t=1}^{T} h_t^2(\widehat{\Gamma}_t(X_t, \pi) - \widehat{Q}_T^{NC}(\pi))^2}}$$
(52)

We have shown that $\sum_{t=1}^{T} \xi_{T,t}$ is asymptotically standard normal, so by Slutsky's theorem it suffices to show that the rightmost factor in (52) converges to 1 in probability. We have

$$\frac{\sum_{t=1}^{T} h_t^2 (\widehat{\Gamma}_t(X_t, \pi) - \widehat{Q}_T^{NC}(\pi))^2}{\mathbb{E}[\sum_{t=1}^{T} h_t^2 (\widehat{\Gamma}_t(X_t, \pi) - Q(\pi))^2]} = \frac{\sum_{t=1}^{T} h_t^2 (\widehat{\Gamma}_t(X_t, \pi) - Q(\pi))^2}{\mathbb{E}[\sum_{t=1}^{T} h_t^2 (\widehat{\Gamma}_t(X_t, \pi) - Q(\pi))^2]} + \frac{\sum_{t=1}^{T} h_t^2 (Q(\pi) - \widehat{Q}_T^{NC}(\pi))^2}{\mathbb{E}[\sum_{t=1}^{T} h_t^2 (\widehat{\Gamma}_t(X_t, \pi) - Q(\pi))^2]} + \frac{2\sum_{t=1}^{T} h_t^2 (\widehat{\Gamma}_t(X_t, \pi) - Q(\pi))^2}{\mathbb{E}[\sum_{t=1}^{T} h_t^2 (\widehat{\Gamma}_t(X_t, \pi) - Q(\pi))(Q(\pi) - \widehat{Q}_T^{NC}(\pi))]}{\mathbb{E}[\sum_{t=1}^{T} h_t^2 (\widehat{\Gamma}_t(X_t, \pi) - Q(\pi))^2]}.$$

We shall show that $\operatorname{term}(a) \xrightarrow{p} 1$, $\operatorname{term}(b) \xrightarrow{p} 0$, and $\operatorname{term}(c) \xrightarrow{p} 0$, which concludes the proof.

• Term (a). We have

$$\frac{\sum_{t=1}^{T} h_t^2 (\widehat{\Gamma}_t(X_t, \pi) - Q(\pi))^2}{\mathbb{E}[\sum_{t=1}^{T} h_t^2 (\widehat{\Gamma}_t(X_t, \pi) - Q(\pi))^2]} = \frac{\sum_{t=1}^{T} h_t^2 ((\widehat{\Gamma}_t(X_t, \pi) - Q(\pi))^2 - \mathbb{E}[h_t^2 (\widehat{\Gamma}_t(X_t, \pi) - Q(\pi))^2] H_{t-1}])}{\mathbb{E}[\sum_{t=1}^{T} h_t^2 (\widehat{\Gamma}_t(X_t, \pi) - Q(\pi))^2]} + \frac{\sum_{t=1}^{T} h_t^2 (\widehat{\Gamma}_t(X_t, \pi) - Q(\pi))^2 |H_{t-1}]}{\mathbb{E}[\sum_{t=1}^{T} h_t^2 (\widehat{\Gamma}_t(X_t, \pi) - Q(\pi))^2] H_{t-1}]}$$

The first term converges to 0 (to be shown shortly), and the second term is $\sum_{t=1}^{T} \mathbb{E}[\xi_{T,t}^2|H_{t-1}] \xrightarrow{p}$ 1. The first term is the sum of a martingale difference sequence, and we have

$$\mathbb{E}\left[\left|\frac{\sum_{t=1}^{T} h_{t}^{2} \left(\left(\widehat{\Gamma}_{t}(X_{t},\pi)-Q(\pi)\right)^{2}-\mathbb{E}[h_{t}^{2} \left(\widehat{\Gamma}_{t}(X_{t},\pi)-Q(\pi)\right)^{2}|H_{t-1}]\right)}{\mathbb{E}[\sum_{t=1}^{T} h_{t}^{2} \left(\widehat{\Gamma}_{t}(X_{t},\pi)-Q(\pi)\right)^{2}]}\right|^{2}\right] \\
= \mathbb{E}\left[\sum_{t=1}^{T} \mathbb{E}\left[\frac{h_{t}^{4} \left(\left(\widehat{\Gamma}_{t}(X_{t},\pi)-Q(\pi)\right)^{4}-\mathbb{E}[h_{t}^{2} \left(\widehat{\Gamma}_{t}(X_{t},\pi)-Q(\pi)\right)^{2}|H_{t-1}]\right)\right]}{\mathbb{E}[\sum_{t=1}^{T} h_{t}^{2} \left(\widehat{\Gamma}_{t}(X_{t},\pi)-Q(\pi)\right)^{2}]^{2}}\right|H_{t-1}\right]\right] \\
\leq \mathbb{E}\left[\sum_{t=1}^{T} \mathbb{E}\left[\frac{h_{t}^{4} \left(\widehat{\Gamma}_{t}(X_{t},\pi)-Q(\pi)\right)^{4}}{\mathbb{E}[\sum_{t=1}^{T} h_{t}^{2} \left(\widehat{\Gamma}_{t}(X_{t},\pi)-Q(\pi)\right)^{2}]^{2}}\right|H_{t-1}\right]\right] = \mathbb{E}\left[\sum_{t=1}^{T} \mathbb{E}\left[\xi_{T,t}^{4}|H_{t-1}\right]\right] = O(T^{2\alpha-1}) \to 0.$$

In the last step, we've used a fourth moment bound from Section C.2.2.

• Term (b). This term vanishes because $\widehat{Q}_T^{NC} \xrightarrow{p} Q$. The ratio

$$\frac{(Q(\pi) - \widehat{Q}_T^{NC}(\pi))^2 \sum_{t=1}^T h_t^2}{\mathbb{E}[\sum_{t=1}^T h_t^2 (\widehat{\Gamma}_t(X_t, \pi) - Q(\pi))^2]}$$

goes to zero because (i) the squared StableVar weights $h_t^2 = 1/\mathbb{E}\left[\sum_w \frac{\pi^2(X_t,w)}{e_t(X_t,w)}|H_{t-1}\right]$ are each less than one and their sum, therefore, is less than T and (ii) each term in the denominator is bounded away from zero, as (4) implies that the inverse of h_t^2 is on the order of $\mathbb{E}[(\widehat{\Gamma}_t(X_t,\pi) - Q(\pi))^2|H_{t-1}]$, so the denominator itself is $\Omega(T)$.

• Term (c). This term also vanishes by Cauchy-Schwartz inequality. We have

$$\left(\frac{\sum_{t=1}^{T} h_{t}^{2}(\widehat{\Gamma}_{t}(X_{t},\pi) - Q(\pi))(Q(\pi) - \widehat{Q}_{T}^{NC}(\pi))}{\mathbb{E}[\sum_{t=1}^{T} h_{t}^{2}(\widehat{\Gamma}_{t}(X_{t},\pi) - Q(\pi))^{2}]} \right)^{2} \\ \leq \frac{\sum_{t=1}^{T} h_{t}^{2}(\widehat{\Gamma}_{t}(X_{t},\pi) - Q(\pi))^{2}}{\mathbb{E}[\sum_{t=1}^{T} h_{t}^{2}(\widehat{\Gamma}_{t}(X_{t},\pi) - Q(\pi))^{2}]} \times \frac{\sum_{t=1}^{T} h_{t}^{2}(Q(\pi) - \widehat{Q}_{T}^{NC}(\pi))^{2}}{\mathbb{E}[\sum_{t=1}^{T} h_{t}^{2}(\widehat{\Gamma}_{t}(X_{t},\pi) - Q(\pi))^{2}]} \xrightarrow{p} 0.$$

D Limit theorems of contextual weighting

In this section, we establish Theorem 2. For a target policy π , the policy value is $Q(\pi) = \mathbb{E}[\sum_{w} \pi(x, w)\mu(x, w)]$. Our goal is to show that, with contextual StableVar weights $h_t(x) = 1/\sqrt{\sum_{w} \frac{\pi^2(x,w)}{e_t(x,w)}}$, the estimate \widehat{Q}_T^C is consistent and asymptotically normal. In what follows, we shall use $P_x = \mathbb{P}(X = x)$ and $Q_x = Q(x, \pi) = \sum_{w} \pi(x, w)\mu(x, w)$ for notational convenience.

The following lemma characterizes the convergence of **StableVar** weights for each context and each pair of contexts, which be will invoked multiple times throughout the proof.

Lemma 2. Suppose that for any x, w, almost surely and in L_1 ,

$$\frac{\mathbb{E}[e_t^{-1}(x,w)]}{e_t^{-1}(x,w)} \to 1 \quad and \quad \frac{\mathbb{E}[e_t^{-1}(x,w)e_t^{-1}(x',w')]}{e_t^{-1}(x,w)e_t^{-1}(x',w')} \to 1$$
(53)

Given a policy π , for any context x, its StableVar weights $h_t(x) = 1/\sqrt{\sum_w \frac{\pi^2(x,w)}{e_t(x,w)}}$ satisfies

$$\frac{\sum_{t=1}^{T} h_t(x)}{\mathbb{E}\left[\sum_{t=1}^{T} h_t(x)\right]} \xrightarrow{p} 1$$
(54)

and

$$\frac{\sum_{t=1}^{T} h_t(x) h_t(x')}{\mathbb{E}\left[\sum_{t=1}^{T} h_t(x) h_t(x')\right]} \xrightarrow{p} 1.$$
(55)

Proof. Fix a context x, we want to show that (54). This holds if the numerator can be written as

$$\sum_{t=1}^{T} h_t(x) = o_p \left(\sum_{t=1}^{T} \mathbb{E} \left[\sum_{w} \frac{\pi^2(x,w)}{e_t(x,w)} \right]^{-1/2} \right) + \sum_{t=1}^{T} \mathbb{E} \left[\sum_{w} \frac{\pi^2(x,w)}{e_t(x,w)} \right]^{-1/2},$$
(56)

and the denominator can be written as

$$\sum_{t=1}^{T} \mathbb{E}[h_t(x)] = o\Big(\sum_{t=1}^{T} \mathbb{E}\left[\sum_{w} \frac{\pi^2(x,w)}{e_t(x,w)}\right]^{-1/2}\Big) + \sum_{t=1}^{T} \mathbb{E}\left[\sum_{w} \frac{\pi^2(x,w)}{e_t(x,w)}\right]^{-1/2}.$$
(57)

We will show this is the case. To show (56), we have

$$\sum_{t=1}^{T} h_t(x) - \sum_{t=1}^{T} \mathbb{E} \left[\sum_w \frac{\pi^2(x,w)}{e_t(x,w)} \right]^{-1/2} = \sum_{t=1}^{T} \left\{ \left(\sum_w \frac{\pi^2(x,w)}{e_t(x,w)} \right)^{-1/2} - \mathbb{E} \left[\sum_w \frac{\pi^2(x,w)}{e_t(x,w)} \right]^{-1/2} \right\} \\ = \sum_{t=1}^{T} \left(\sqrt{\frac{\mathbb{E} \left[\sum_w \frac{\pi^2(x,w)}{e_t(x,w)} \right]}{\sum_w \frac{\pi^2(x,w)}{e_t(x,w)}}} - 1 \right) \mathbb{E} \left[\sum_w \frac{\pi^2(x,w)}{e_t(x,w)} \right]^{-1/2}.$$
(58)

This parenthesized expression converges to zero. This follows, via the continuous mapping theorem, from the almost-sure convergence of $\mathbb{E}[e_t^{-1}(x,w)]/e_t^{-1}(x,w)$ to one:

$$\left|\frac{\mathbb{E}[\sum_{w} \frac{\pi^{2}(x,w)}{e_{t}(x,w)}]}{\sum_{w} \frac{\pi^{2}(x,w)}{e_{t}(x,w)}} - 1\right| \le \left|\sum_{w} \frac{\mathbb{E}[\frac{\pi^{2}(x,w)}{e_{t}(x,w)}] - \frac{\pi^{2}(x,w)}{e_{t}(x,w)}}{\frac{\pi^{2}(x,w)}{e_{t}(x,w)}}\right| \le \sum_{w} \left|\frac{\mathbb{E}[\frac{\pi^{2}(x,w)}{e_{t}(x,w)}] - \frac{\pi^{2}(x,w)}{e_{t}(x,w)}}{\frac{\pi^{2}(x,w)}{e_{t}(x,w)}}\right| = \sum_{w} \left|\frac{\mathbb{E}[e_{t}^{-1}(x,w)]}{e_{t}^{-1}(x,w)} - 1\right| \xrightarrow{a.s.} 0$$
(59)

We have

$$\frac{\sum_{t=1}^{T} h_t(x) - \sum_{t=1}^{T} \mathbb{E}[\sum_{w} \frac{\pi^2(x,w)}{e_t(x,w)}]^{-1/2}}{\sum_{t=1}^{T} \mathbb{E}[\sum_{w} \frac{\pi^2(x,w)}{e_t(x,w)}]^{-1/2}} \\
= \frac{\sum_{t=1}^{T} \left(\sqrt{\frac{\mathbb{E}[\sum_{w} \frac{\pi^2(x,w)}{e_t(x,w)}]}{\sum_{w} \frac{\pi^2(x,w)}{e_t(x,w)}}} - 1\right) \mathbb{E}\left[\sum_{w} \frac{\pi^2(x,w)}{e_t(x,w)}\right]^{-1/2}}{\sum_{t=1}^{T} \mathbb{E}[\sum_{w} \frac{\pi^2(x,w)}{e_t(x,w)}]^{-1/2}},$$
(60)

where in the numerator, $\left|\frac{\mathbb{E}[\sum_{w} \frac{\pi^{2}(x,w)}{e_{t}(x,w)}]}{\sum_{w} \frac{\pi^{2}(x,w)}{e_{t}(x,w)}} - 1\right|$ goes to zero almost surely; and in the denominator, $\sum_{t=1}^{T} \mathbb{E}[\sum_{w} \frac{\pi^{2}(x,w)}{e_{t}(x,w)}]^{-1/2} \ge \sum_{t=1}^{T} \mathbb{E}[\sum_{w} \pi^{2}(x,w)]^{-1/2}t^{-\frac{\alpha}{2}}$ goes to infinity and thus $\max_{1 \le t \le T} \mathbb{E}[\sum_{w} \frac{\pi^{2}(x,w)}{e_{t}(x,w)}]^{-1/2} / \sum_{t=1}^{T} \mathbb{E}[\sum_{w} \frac{\pi^{2}(x,w)}{e_{t}(x,w)}]^{-1/2} \to 0$. By Proposition 4, we have (60) goes to zero in probability, proving (56).

To show (57), condition $\frac{\mathbb{E}[e_t^{-1}(x,w)]}{e_t^{-1}(x,w)} \xrightarrow{L_1} 1$ yields $\sqrt{\frac{\mathbb{E}[\sum_w \frac{\pi^2(x,w)}{e_t(x,w)}]}{\sum_w \frac{\pi^2(x,w)}{e_t(x,w)}}} - 1 \xrightarrow{L_1} 0$, which follows from the below argument,

$$\mathbb{E}\left[\left|\sqrt{\frac{\mathbb{E}\left[\sum_{w}\frac{\pi^{2}(x,w)}{e_{t}(x,w)}\right]}{\sum_{w}\frac{\pi^{2}(x,w)}{e_{t}(x,w)}}-1}\right|\right] = \mathbb{E}\left[\left|\left(\frac{\mathbb{E}\left[\sum_{w}\frac{\pi^{2}(x,w)}{e_{t}(x,w)}\right]}{\sum_{w}\frac{\pi^{2}(x,w)}{e_{t}(x,w)}}-1\right)\right/\sqrt{\frac{\mathbb{E}\left[\sum_{w}\frac{\pi^{2}(x,w)}{e_{t}(x,w)}\right]}{\sum_{w}\frac{\pi^{2}(x,w)}{e_{t}(x,w)}}-1}\right|\right] \le \mathbb{E}\left[\left|\sum_{w}\frac{\mathbb{E}\left[\frac{\pi^{2}(x,w)}{e_{t}(x,w)}\right]}{\frac{\pi^{2}(x,w)}{e_{t}(x,w)}}-1\right|\right]\right] = \mathbb{E}\left[\left|\sum_{w}\frac{\mathbb{E}\left[\frac{\pi^{2}(x,w)}{e_{t}(x,w)}\right]}{\frac{\pi^{2}(x,w)}{e_{t}(x,w)}}-1\right|\right]\right] \to 0$$
(61)
$$\leq \sum_{w}\mathbb{E}\left[\left|\frac{\mathbb{E}\left[\frac{\pi^{2}(x,w)}{e_{t}(x,w)}\right]}{\frac{\pi^{2}(x,w)}{e_{t}(x,w)}}-1\right|\right] = \sum_{w}\mathbb{E}\left[\left|\frac{\mathbb{E}\left[e_{t}^{-1}(x,w)\right]}{e_{t}^{-1}(x,w)}-1\right|\right] \to 0$$

Therefore,

$$\frac{\left|\mathbb{E}\left[\sum_{t=1}^{T}h_{t}(x)-\sum_{t=1}^{T}\mathbb{E}\left[\sum_{w}\frac{\pi^{2}(x,w)}{e_{t}(x,w)}\right]^{-1/2}\right]\right|}{\sum_{t=1}^{T}\mathbb{E}\left[\sum_{w}\frac{\pi^{2}(x,w)}{e_{t}(x,w)}\right]^{-1/2}} \leq \frac{\mathbb{E}\left[\left|\sum_{t=1}^{T}h_{t}(x)-\sum_{t=1}^{T}\mathbb{E}\left[\sum_{w}\frac{\pi^{2}(x,w)}{e_{t}(x,w)}\right]^{-1/2}\right|\right]}{\sum_{t=1}^{T}\mathbb{E}\left[\sum_{w}\frac{\pi^{2}(x,w)}{e_{t}(x,w)}\right]^{-1/2}} \leq \frac{\sum_{t=1}^{T}\mathbb{E}\left[\left|\sqrt{\frac{\mathbb{E}\left[\sum_{w}\frac{\pi^{2}(x,w)}{e_{t}(x,w)}\right]}{\sum_{w}\frac{\pi^{2}(x,w)}{e_{t}(x,w)}}}-1\right|\right]\mathbb{E}\left[\sum_{w}\frac{\pi^{2}(x,w)}{e_{t}(x,w)}\right]^{-1/2}}{\sum_{t=1}^{T}\mathbb{E}\left[\sum_{w}\frac{\pi^{2}(x,w)}{e_{t}(x,w)}\right]^{-1/2}},$$

$$\leq \frac{\sum_{t=1}^{T}\mathbb{E}\left[\sum_{w}\frac{\pi^{2}(x,w)}{e_{t}(x,w)}\right]^{-1/2}}{\sum_{t=1}^{T}\mathbb{E}\left[\sum_{w}\frac{\pi^{2}(x,w)}{e_{t}(x,w)}\right]^{-1/2}},$$

$$\leq \frac{\sum_{t=1}^{T}\mathbb{E}\left[\sum_{w}\frac{\pi^{2}(x,w)}{e_{t}(x,w)}\right]^{-1/2}}{\sum_{t=1}^{T}\mathbb{E}\left[\sum_{w}\frac{\pi^{2}(x,w)}{e_{t}(x,w)}\right]^{-1/2}},$$

$$\leq \frac{\sum_{v=1}^{T}\mathbb{E}\left[\sum_{w}\frac{\pi^{2}(x,w)}{e_{t}(x,w)}\right]^{-1/2}}{\sum_{t=1}^{T}\mathbb{E}\left[\sum_{w}\frac{\pi^{2}(x,w)}{e_{t}(x,w)}\right]^{-1/2}},$$

$$\leq \frac{\sum_{v=1}^{T}\mathbb{E}\left[\sum_{w}\frac{\pi^{2}(x,w)}{e_{t}(x,w)}\right]^{-1/2}}{\sum_{w}\mathbb{E}\left[\sum_{w}\frac{\pi^{2}(x,w)}{e_{t}(x,w)}\right]^{-1/2}},$$

where in the numerator, $\mathbb{E}\left[\left|\frac{\mathbb{E}\left[\sum_{w} \frac{\pi^{2}(x,w)}{e_{t}(x,w)}\right]}{\sum_{w} \frac{\pi^{2}(x,w)}{e_{t}(x,w)}}-1\right|\right]$ goes to zero almost surely; and in the denominator, $\sum_{t=1}^{T} \mathbb{E}\left[\sum_{w} \frac{\pi^{2}(x,w)}{e_{t}(x,w)}\right]^{-1/2} \ge \sum_{t=1}^{T} \mathbb{E}\left[\sum_{w} \pi^{2}(x,w)\right]^{-1/2} t^{-\frac{\alpha}{2}}$ goes to infinity and thus $\max_{1\le t\le T} \mathbb{E}\left[\sum_{w} \frac{\pi^{2}(x,w)}{e_{t}(x,w)}\right]^{-1/2} / \sum_{t=1}^{T} \mathbb{E}\left[\sum_{w} \frac{\pi^{2}(x,w)}{e_{t}(x,w)}\right]^{-1/2} \to 0$. By Proposition 5, we have (62) goes to zero. Together with (60) converges to zero in probability, we conclude the proof for (54).

Similarly, for fixed contexts x, x', we want to show that (55), which can be showed by a similar argument as we did for showing (54). We shall show that the numerator can be written as

$$\sum_{t=1}^{T} h_t(x) h_t(x') = o_p(\sum_{t=1}^{T} \mathbb{E}[\sum_w \frac{\pi^2(x,w)}{e_t(x,w)} \sum_w \frac{\pi^2(x',w)}{e_t(x',w)}]^{-1/2}) + \sum_{t=1}^{T} \mathbb{E}[\sum_w \frac{\pi^2(x,w)}{e_t(x,w)} \sum_w \frac{\pi^2(x',w)}{e_t(x',w)}]^{-1/2},$$
(63)

and the denominator can be written as

$$\sum_{t=1}^{T} \mathbb{E}[h_t(x)h_t(x')] = o(\sum_{t=1}^{T} \mathbb{E}[\sum_{w} \frac{\pi^2(x,w)}{e_t(x,w)} \sum_{w} \frac{\pi^2(x',w)}{e_t(x',w)}]^{-1/2}) + \sum_{t=1}^{T} \mathbb{E}[\sum_{w} \frac{\pi^2(x,w)}{e_t(x,w)} \sum_{w} \frac{\pi^2(x',w)}{e_t(x',w)}]^{-1/2}]^{-1/2}$$
(64)

Once we have (63) and (64), we have the term $\sum_{t=1}^{I} h_t(x)h_t(x') / \mathbb{E}[\sum_{t=1}^{I} h_t(x)h_t(x')] \xrightarrow{P} 1.$

To show (63), we first have $\sqrt{\frac{\mathbb{E}\left[\sum_{w} \frac{\pi^{2}(x,w)}{e_{t}(x,w)} \cdot \sum_{w} \frac{\pi^{2}(x',w)}{e_{t}(x',w)}\right]}{\sum_{w} \frac{\pi^{2}(x,w)}{e_{t}(x,w)} \cdot \sum_{w} \frac{\pi^{2}(x',w)}{e_{t}(x',w)}}} - 1 \xrightarrow{a.s.} 0$ by a similar argument as (59). Therefore,

$$\sum_{t=1}^{T} h_t(x)h_t(x') - \sum_{t=1}^{T} \mathbb{E}\left[\sum_{w} \frac{\pi^2(x,w)}{e_t(x,w)} \cdot \sum_{w} \frac{\pi^2(x',w)}{e_t(x',w)}\right]^{-1/2}$$

$$= \sum_{t=1}^{T} \left(\sqrt{\frac{\mathbb{E}\left[\sum_{w} \frac{\pi^2(x,w)}{e_t(x,w)} \cdot \sum_{w} \frac{\pi^2(x',w)}{e_t(x',w)}\right]}{\sum_{w} \frac{\pi^2(x,w)}{e_t(x,w)} \cdot \sum_{w} \frac{\pi^2(x',w)}{e_t(x',w)}}} - 1\right) \mathbb{E}\left[\sum_{w} \frac{\pi^2(x,w)}{e_t(x,w)} \cdot \sum_{w} \frac{\pi^2(x',w)}{e_t(x',w)}\right]^{-1/2}$$

$$= o_p \left(\sum_{t=1}^{T} \mathbb{E}\left[\sum_{w} \frac{\pi^2(x,w)}{e_t(x,w)} \cdot \sum_{w} \frac{\pi^2(x',w)}{e_t(x',w)}\right]^{-1/2}\right),$$
(65)

by a similar argument as we show (60) is $o_p(1)$. Thus we have (63) holds.

To show (64), from condition $\frac{\mathbb{E}[e_t^{-1}(x,w)e_t^{-1}(x',w')]}{e_t^{-1}(x,w)e_t^{-1}(x',w')} \xrightarrow{L_1} 1$, we have $\sqrt{\frac{\mathbb{E}[\sum_w \frac{\pi^2(x,w)}{e_t(x,w)} \cdot \sum_w \frac{\pi^2(x',w)}{e_t(x',w)}]}{\sum_w \frac{\pi^2(x',w)}{e_t(x',w)} \cdot \sum_w \frac{\pi^2(x',w)}{e_t(x',w)}}} - 1 \xrightarrow{L_1} 0$. By (65), we have

$$\mathbb{E}\left[\left|\sum_{t=1}^{T}h_{t}(x)h_{t}(x')-\sum_{t=1}^{T}\mathbb{E}\left[\sum_{w}\frac{\pi^{2}(x,w)}{e_{t}(x,w)}\cdot\sum_{w}\frac{\pi^{2}(x',w)}{e_{t}(x',w)}\right]^{-1/2}\right]=o\left(\sum_{t=1}^{T}\mathbb{E}\left[\sum_{w}\frac{\pi^{2}(x,w)}{e_{t}(x,w)}\cdot\sum_{w}\frac{\pi^{2}(x',w)}{e_{t}(x',w)}\right]^{-1/2}\right),$$
(66)

proving (64). This concludes the proof for (55).

D.1 Consistency of \hat{Q}_T^C

Estimate \widehat{Q}_T^C is in fact a summation of policy value estimates conditional on covariates, that is,

$$\widehat{Q}_T^C(\pi) = \sum_x (\widehat{P_x Q_x})_T, \quad \text{where} \quad (\widehat{P_x Q_x})_T := \frac{\sum_{t=1}^T h_t(x) \, \mathbb{I}\{X_t = x\} \widehat{\Gamma}_t(x, \pi)}{\sum_{t=1}^T h_t(x)}.$$

We have

$$\widehat{Q}_{T}^{C}(\pi) - Q(\pi) = \sum_{x} \sum_{t=1}^{T} \frac{h_{t}(x)(\mathbb{I}\{X_{t} = x\}\widehat{\Gamma}_{t}(x, \pi) - P_{x}Q_{x})}{\sum_{t} h_{t}(x)} = \sum_{x} (\widehat{P_{x}Q_{x}})_{T} - P_{x}Q_{x}.$$

It thus suffices to show that each $(\widehat{P_xQ_x})_T$ is consistent for P_xQ_x . To do so, we introduce a context-specific MDS $\eta_{T,t}(x)$ for each covariate x,

$$\eta_{T,t}(x) = \frac{h_t(x)(\mathbb{I}\{X_t = x\}\widehat{\Gamma}_t(x, \pi) - P_x Q_x)}{\sqrt{\mathbb{E}[\sum_{s=1}^T h_t^2(x)(\mathbb{I}\{X_s = x\}\widehat{\Gamma}_s(w) - P_x Q_x)^2]}}.$$
(67)

which martingale difference property is justified by observing $\mathbb{E}[\eta_{T,t}|H_{t-1}] = 0$ by routine calculation. We immediately have $\mathbb{E}[(\sum_{t=1}^{T} \eta_{T,t})^2] = \mathbb{E}[\sum_{t=1}^{T} \eta_{T,t}^2] = 1.$

The conditional variance of the numerator in (67) can be calculated explicitly and dominated by $\sum_{w} \frac{\pi^2(x,w)}{e_t(x,w)}$, that is,

$$\mathbb{E}\left[\left(\mathbb{I}\{X_{t}=x\}\widehat{\Gamma}_{t}(x,\pi)-P_{x}Q_{x}\right)^{2}\middle|H_{t-1}\right]$$

$$=P_{x}\mathbb{E}\left[\left(\widehat{\Gamma}_{t}(x,w)-P_{x}Q_{x}\right)^{2}\middle|H_{t-1},X_{t}=x\right]+(1-P_{x})P_{x}^{2}Q_{x}^{2}$$

$$=P_{x}\mathbb{E}\left[\left(\widehat{\Gamma}_{t}(x,w)-Q_{x}\right)^{2}\middle|H_{t-1},X_{t}=x\right]+P_{x}(1-P_{x})^{2}Q_{x}^{2}+(1-P_{x})P_{x}^{2}Q_{x}^{2}$$

$$=P_{x}\mathbb{E}\left[\left(\widehat{\Gamma}_{t}(x,w)-Q_{x}\right)^{2}\middle|H_{t-1},X_{t}=x\right]+P_{x}(1-P_{x})Q_{x}^{2}$$

$$=P_{x}\operatorname{Var}(\widehat{\Gamma}_{t}(x,w)|H_{t-1},X_{t}=x)+P_{x}(1-P_{x})Q_{x}^{2},$$
(68)

which is lower bounded by $c_1 \cdot \sum_w \frac{\pi^2(x,w)}{e_t(x,w)}$ and upper bounded by $c_2 \cdot \sum_w \frac{\pi^2(x,w)}{e_t(x,w)}$ for some constant c_1, c_2 by Proposition 2. Moving on, we have,

$$\begin{split} |(\widehat{P_x Q_x})_T - P_x Q_x|^2 &= \Big| \frac{\sum_{t=1}^T h_t(x) (\mathbb{I}\{X_t = x\} \widehat{\Gamma}_t(x, \pi) - P_x Q_x)}{\sum_{t=1}^T h_t(x)} \Big|^2 \\ &= \Big| \sum_{t=1}^T \eta_{T,t}(x) \Big|^2 \frac{\mathbb{E}[\sum_{t=1}^T \left(h_t(x) \,\mathbb{I}\{X_t = x\} \widehat{\Gamma}_t(x, \pi) - P_x Q_x\right)^2]}{(\sum_{t=1}^T h_t(x))^2} \\ &\stackrel{(i)}{\lesssim} \Big| \sum_{t=1}^T \eta_{T,t}(x) \Big|^2 \frac{T}{(\sum_{t=1}^T t^{-\alpha/2})^2} = \Big| \sum_{t=1}^T \eta_{T,t}(x) \Big|^2 O(T^{\alpha-1}), \end{split}$$

where in (i), we use (68), $h_t(x) = 1/\sqrt{\sum_w \frac{\pi^2(x,w)}{e_t(x,w)}}$, and that $e_t \ge Ct^{-\alpha}$ for some $\alpha \in [0, 1/2)$ by Assumption 2. Thus for any $\epsilon > 0$,

$$\begin{split} \mathbb{P}(|(\widehat{P_x Q_x})_T - P_x Q_x| > \epsilon) &\leq \epsilon^{-2} \mathbb{E}[|(\widehat{P_x Q_x})_T - P_x Q_x|^2] \\ &\leq \epsilon^2 \mathbb{E}\left[\left|\sum_{t=1}^T \eta_{T,t}(x)\right|^2\right] O(T^{\alpha - 1}) \\ &= \epsilon^2 O(T^{\alpha - 1}) \to 0, \end{split}$$

which concludes the consistency of $(\widehat{P_x Q_x})_T$ and in turn \widehat{Q}_T^C .

D.2 Asymptotic normality of \hat{Q}_T^C

Expanding the definitions, we have

$$\frac{\widehat{Q}_{T}^{C}(\pi) - Q(\pi)}{\sqrt{\widehat{V}_{T}^{C}(\pi)}} = \frac{1}{\sqrt{\widehat{V}_{T}^{C}(\pi)}} \sum_{t=1}^{T} \sum_{x} \frac{h_{t}(x)(\mathbb{I}\{X_{t}=x\}\widehat{\Gamma}_{t}(x,\pi) - P_{x}Q_{x})}{\sum_{t} h_{t}(x)},$$
(69)

where the variance estimate given in (69) can be rewritten as

$$\widehat{V}_{T}^{C}(\pi) := \sum_{t=1}^{T} \Big(\sum_{x} \frac{h_{t}(x) (\mathbb{I}\{X_{t}=x\} \widehat{\Gamma}_{t}(x,\pi) - (\widehat{P_{x}Q_{x}})_{T})}{\sum_{t=1}^{T} h_{t}(x)} \Big)^{2}.$$
(70)

One challenge in proving (69) is asymptotically normal is that the weight normalization term $\sum_t h_t(x)$ in (69) is context-specific, and hence we cannot leverage a single martingale difference sequence (MDS) to establish the central limit theorem as we did in Appendix C for non-contextual weighting. However, we notice that (69) is related to the sum of context-specific MDSs $\eta_{T,t}(x)$. Therefore, instead of working with (69) directly, we will show that the following "auxiliary" statistic (which is also a MDS) is asymptotically normal:

$$\sum_{t=1}^{T} \zeta_{T,t} := \frac{1}{\sqrt{V_T^C}} \sum_{t=1}^{T} \sum_x \alpha_T(x) \eta_{T,t}(x), \tag{71}$$

where the aggregation weight is given by

$$\alpha_T(x) = \frac{\sqrt{\sum_{t=1}^T \mathbb{E}[h_t^2(x)(\mathbb{I}\{X_t = x\}\widehat{\Gamma}_t(x, \pi) - P_x Q_x)^2]}}{\sum_{t=1}^T \mathbb{E}[h_t(x)]}.$$
(72)

and the variance V_T^C is given by

$$V_T^C = \sum_{t=1}^T \mathbb{E}\left[\left(\sum_x \frac{h_t(x) (\mathbb{I}\{X_t = x\} \widehat{\Gamma}_t(x, \pi) - P_x Q_x)}{\sum_{t=1}^T \mathbb{E}\left[h_t(x)\right]} \right)^2 \right].$$
(73)

Once this is established, we then show that we can replace the population quantities by their sample counterparts (e.g., \hat{V}_T^C by V_T^C) without perturbing the asymptotic behavior of the statistic. This is done in the following steps.

- Step I: CLT of context-specific MDS $\eta_{T,t}(x)$. For a fixed covariate x, this essentially reduces to a non-contextual problem, so we can prove asymptotic normality of $\sum_{t=1}^{T} \eta_{T,t}(x)$ by repeating a similar proof to Theorem 1.
- Step II: CLT of the aggregation MDS $\zeta_{T,t}$. We shall show that this $\zeta_{T,t}$ satisfies two martingale CLT conditions stated in Proposition 3 leveraging that each $\eta_{T,t}(x)$ satisfies the same conditions; hence $\sum_{t=1}^{T} \zeta_{T,t}$ is asymptotically standard normal.
- Step III: CLT of (69). The final step in the proof is to show that we can replace the population quantities V_T^C and $\sum_{t=1}^T \mathbb{E}[h_t(X_t)]$ by their sample counterparts.

D.2.1 Step I: CLT of context-specific MDS $\eta_{T,t}(x)$

Fixing a covariate x, the context-specific MDS $\eta_{T,t}(x)$ reduces to that constructed in multi-armed bandits, which has been studied in Hadad et al. (2021). The subtlety here is the indicator function $\mathbb{I}\{X_t = x\}$, but the entire argument from Hadad et al. (2021) directly applies. For completeness, we lay out the details and verify two CLT conditions of $\eta_{T,t}(x)$ required in Proposition 3.

Variance convergence. We want to show that

$$\sum_{t=1}^{T} \mathbb{E}[\eta_{T,t}^{2}(x)|H_{t-1}] = \frac{\sum_{t=1}^{T} h_{t}(x)^{2} \mathbb{E}[(\mathbb{I}\{X_{t}=x\}\widehat{\Gamma}_{t}(x,\pi) - P_{x}Q_{x})^{2}|H_{t-1}]}{\sum_{t=1}^{T} \mathbb{E}[h_{t}(x)^{2}(\mathbb{I}\{X_{t}=x\}\widehat{\Gamma}_{t}(x,\pi) - P_{x}Q_{x})^{2}]} \xrightarrow{p} 1.$$
(74)

Each summand in the numerator has been computed analytically in Appendix A.2, that is,

$$\mathbb{E}\left[\left(\mathbb{I}\{X_{t}=x\}\widehat{\Gamma}_{t}(x,\pi)-P_{x}Q_{x}\right)^{2}\middle|H_{t-1}\right]$$

= $P_{x}\operatorname{Var}(\widehat{\Gamma}_{t}(X_{t},\pi)\mid H_{t-1}, X_{t}=x)+P_{x}(1-P_{x})Q_{x}^{2}$
= $P_{x}\sum_{w}\frac{\pi^{2}(x,w)\operatorname{Var}\left(Y_{t}(w)\mid x\right)}{e_{t}(x,w)}+P_{x}\sum_{w}\frac{\pi^{2}(x,w)(\widehat{\mu}_{t}(x,w)-\mu(x,w))^{2}}{e_{t}(x,w)}$
 $-P_{x}\left(\sum_{w}\pi(x,w)(\widehat{\mu}_{t}(x,w)-\mu(x,w))\right)^{2}+P_{x}(1-P_{x})Q_{x}^{2}$

The numerator in (74) can be decomposed as

$$Z_{T} = \sum_{t=1}^{T} h_{t}^{2}(x) \Big\{ P_{x} \sum_{w} \frac{\pi^{2}(x, w) \operatorname{Var}\left(Y_{t}(w) \mid x\right)}{e_{t}(x, w)} + P_{x} \sum_{w} \frac{\pi^{2}(x, w)(\hat{\mu}_{t}(x, w) - \mu(x, w))^{2}}{e_{t}(x, w)} \\ - P_{x} \Big(\sum_{w} \pi(x, w)(\hat{\mu}_{t}(x, w) - \mu(x, w)) \Big)^{2} + P_{x}(1 - P_{x})Q_{x}^{2} \Big\} \\ = \sum_{t=1}^{T} h_{t}^{2}(x) \Big\{ P_{x} \sum_{w} \frac{\pi^{2}(x, w) [\operatorname{Var}\left(Y_{t}(w) \mid x\right) + (\mu_{\infty}(x, w) - \mu(x, w))^{2}]}{e_{t}(x, w)} \\ - P_{x} \Big(\sum_{w} \pi(x, w)(\mu_{\infty}(x, w) - \mu(x, w)) \Big)^{2} + P_{x}(1 - P_{x})Q_{x}^{2} \Big\} \\ + \sum_{t=1}^{T} h_{t}^{2}(x) P_{x} \Big\{ \sum_{w} \frac{\pi^{2}(x, w)}{e_{t}(x, w)} [(\hat{\mu}_{t}(x, w) - \mu_{\infty}(x, w))^{2} + 2(\hat{\mu}_{t}(x, w) - \mu_{\infty}(x, w))(\mu_{\infty}(x, w) - \mu(x, w))] \\ - (\sum_{w} \pi(x, w)(\hat{\mu}_{t}(x, w) - \mu_{\infty}(x, w)))^{2} - 2(\sum_{w} \pi(x, w)(\hat{\mu}_{t}(x, w) - \mu_{\infty}(x, w))(\sum_{w} \pi(x, w)(\mu_{\infty}(x, w) - \mu(x, w))) \Big\}.$$

which can be characterized as (to be shown shortly)

$$Z_T = \sum_{t=1}^T h_t^2(x) \sum_w \frac{C_1(x, w) \pi^2(x, w)}{e_t(x, w)} + C_2(x) \sum_{t=1}^T h_t^2(x) + o_p \Big(\sum_{t=1}^T h_t^2(x) \Big\{ \sum_w \frac{C_1(x, w) \pi^2(x, w)}{e_t(x, w)} + C_2(x) \Big\} \Big),$$
(75)

where $C_1(x,w) = P_x(\operatorname{Var}(Y_t(w) \mid x) + (\mu_{\infty}(x,w) - \mu(x,w))^2)$ and $C_2(x) = -P_x\left(\sum_w \pi(x,w)(\hat{\mu}_t(x,w) - \mu(x,w))\right)^2 + P_x(1-P_x)Q_x^2$ do not depend on the history H_{t-1} . Note that $\sum_w \frac{C_1(x,w)\pi^2(x,w)}{e_t(x,w)} + C_2(x) \ge \sum_w \frac{\operatorname{Var}(Y_t(w)|x)\pi^2(x,w)}{e_t(x,w)}$ by a calculation that is similar to the one done in (41). Similarly, we have its expectation as

$$\mathbb{E}[Z_T] = \sum_{t=1}^T \mathbb{E}[h_t^2(x) \sum_w \frac{C_1(x, w)\pi^2(x, w)}{e_t(x, w)}] + C_2(x) \sum_{t=1}^T \mathbb{E}[h_t^2(x)] + o\Big(\sum_{t=1}^T \mathbb{E}\left[h_t^2(x)\Big\{\sum_w \frac{C_1(x, w)\pi^2(x, w)}{e_t(x, w)} + C_2(x)\Big\}\right]\Big).$$
(76)

If we have (75) and (76), to show (74), we only need to show

$$\frac{\sum_{t=1}^{T} h_t^2(x) \sum_w \frac{C_1(x,w)\pi^2(x,w)}{e_t(x,w)} + C_2(x) \sum_{t=1}^{T} h_t^2(x)}{\sum_{t=1}^{T} \mathbb{E}[h_t^2(x) \sum_w \frac{C_1(x,w)\pi^2(x,w)}{e_t(x,w)}] + C_2(x) \sum_{t=1}^{T} \mathbb{E}[h_t^2(x)]} \xrightarrow{p} 1.$$
(77)

By Lemma 2, we have

$$\sum_{t=1}^{T} h_t^2(x) \Big/ \mathbb{E}\left[\sum_{t=1}^{T} h_t^2(x)\right] \xrightarrow{p} 1.$$
(78)

In addition, by condition that $\mathbb{E}[e_t^{-1}(x,w)]/e_t^{-1}(x,w) \xrightarrow{a.s.} 1$, we have

$$h_t^2(x) \sum_w \frac{C_1(x,w)\pi^2(x,w)}{e_t(x,w)} \Big/ \Big\{ \mathbb{E}\Big[\sum_w \frac{C_1(x,w)\pi^2(x,w)}{e_t(x,w)}\Big] \Big/ \mathbb{E}\Big[\sum_w \frac{\pi^2(x,w)}{e_t(x,w)}\Big] \Big\} \xrightarrow{a.s.} 1,$$
(79)

by a caculation similar to (59). Recall the definition of StableVar weights is $h_t(x) = 1/\sqrt{\sum_w \frac{\pi^2(x,w)}{e_t(x,w)}}$ we thus have $h_t^2(x) \sum_w \frac{C_1(x,w)\pi^2(x,w)}{e_t(x,w)}$ is bounded above and away from zero, thus

$$h_t^2(x) \sum_w \frac{C_1(x,w)\pi^2(x,w)}{e_t(x,w)} \bigg/ \bigg\{ \mathbb{E} \bigg[\sum_w \frac{C_1(x,w)\pi^2(x,w)}{e_t(x,w)} \bigg] \bigg/ \mathbb{E} \bigg[\sum_w \frac{\pi^2(x,w)}{e_t(x,w)} \bigg] \bigg\} \xrightarrow{L_1} 1.$$
(80)

Combining (79), (80), and Lemma 2, we have

$$\begin{aligned} & \frac{\sum_{t=1}^{T} h_t^2(x) \sum_w \frac{C_1(x,w)\pi^2(x,w)}{e_t(x,w)} + C_2(x) \sum_{t=1}^{T} h_t^2(x)}{\sum_{t=1}^{T} \mathbb{E}[h_t^2(x) \sum_w \frac{C_1(x,w)\pi^2(x,w)}{e_t(x,w)}] + C_2(x) \sum_{t=1}^{T} \mathbb{E}[h_t^2(x)]} \\ & = \frac{(\{\sum_{t=1}^{T} h_t^2(x) \sum_w \frac{C_1(x,w)\pi^2(x,w)}{e_t(x,w)} + C_2(x)h_t^2(x)\}/M_T - 1)M_T + M_T}{(\sum_{t=1}^{T} \mathbb{E}[h_t^2(x) \sum_w \frac{C_1(x,w)\pi^2(x,w)}{e_t(x,w)}] + C_2(x)h_t^2(x)]/M_T - 1)M_T + M_T} \\ & = \frac{o_p(1)M_T + M_T}{o(1)M_T + M_T} \xrightarrow{p} 1, \end{aligned}$$

where $M_T := \sum_{t=1}^T \mathbb{E}\left[\sum_w \frac{C_1(x,w)\pi^2(x,w)}{e_t(x,w)} + C_2(x)\right] / \mathbb{E}\left[\sum_w \frac{\pi^2(x,w)}{e_t(x,w)}\right]$, proving (77).

To complete the proof, let's show (75) and (76). Define the next quantity, which collects the terms we'll prove to be asymptotically negligible relative to the dominant terms in these expressions:

$$m(x) := \sum_{t=1}^{T} h_t^2(x) P_x \Big\{ \sum_w \frac{\pi^2(x,w)}{e_t(x,w)} [(\hat{\mu}_t(x,w) - \mu_\infty(x,w))^2 + 2(\hat{\mu}_t(x,w) - \mu_\infty(x,w))(\mu_\infty(x,w) - \mu(x,w))] \\ - \big(\sum_w \pi(x,w)(\hat{\mu}_t(x,w) - \mu_\infty(x,w))\big)^2 - 2(\sum_w \pi(x,w)(\hat{\mu}_t(x,w) - \mu_\infty(x,w))(\sum_w \pi(x,w)(\mu_\infty(x,w) - \mu(x,w)))\Big\}.$$
(81)

For (75), we need to show $m(x) = o_p(\sum_{t=1}^T h_t^2(x) \sum_w \frac{C_1(x,w)\pi^2(x,w)}{e_t(x,w)})$, which is true since each summand in m_t is $o_p(h_t^2(x) \sum_w \frac{\pi^2(x,w)}{e_t(x,w)})$ since $\sup_{x,w} |\hat{\mu}_t(x,w) - \mu_\infty(x,w)| \xrightarrow{a.s.} 0$; also notice that $\sum_{t=1}^T h_t^2(x) \sum_w \frac{C_1(x,w)\pi^2(x,w)}{e_t(x,w)} = \Theta(T)$. Then invoking Proposition 4, we have $m(x)/\left\{\sum_{t=1}^T h_t^2(x) \sum_w \frac{C_1(x,w)\pi^2(x,w)}{e_t(x,w)}\right\} = o_p(1)$ and thus (75).

For (76), we need to show $\mathbb{E}[m(x)] = o(\mathbb{E}[\sum_{t=1}^{T} h_t^2(x) \sum_w \frac{C_1(x,w)\pi^2(x,w)}{e_t(x,w)}])$, which is true since each summand in $\mathbb{E}[m_t]$ is $o(\mathbb{E}[h_t^2(x) \sum_w \frac{\pi^2(x,w)}{e_t(x,w)}])$ since $\sup_{x,w} |\hat{\mu}_t(x,w) - \mu_\infty(x,w)| \xrightarrow{L_1} 0$; also notice that $\mathbb{E}[\sum_{t=1}^{T} h_t^2(x) \sum_w \frac{C_1(x,w)\pi^2(x,w)}{e_t(x,w)}] = \Theta(T)$. Then invoking Proposition 5, we have $\mathbb{E}[m(x)]/\{\mathbb{E}[\sum_{t=1}^{T} h_t^2(x) \sum_w \frac{C_1(x,w)\pi^2(x,w)}{e_t(x,w)}]\} = o(1)$ and thus (76).

REMARK 2. $\sum_{t=1}^{T} \mathbb{E}[\eta_t^2(x)|H_{t-1}]$ is bounded by derivation in (68), we thus have $\sum_{t=1}^{T} \mathbb{E}[\eta_t^2(x)|H_{t-1}] \xrightarrow{L_p} 1$ for any p > 0.

Moment decay. A routine calculation (similar to what we have done in Appendix C.2) leads to

$$\mathbb{E}\left[\left(\mathbb{I}\{X_t=x\}\widehat{\Gamma}_t(x,\pi) - P_x Q_x\right)^4 \middle| H_{t-1}\right] \le c \cdot \left(1 + \sum_w \frac{\pi^2(x,w)}{e_t(x,w)} + \sum_w \frac{\pi^3(x,w)}{e_t^2(x,w)} + \sum_w \frac{\pi^4(x,w)}{e_t^3(x,w)}\right) \le c' \cdot \sum_w \frac{\pi^4(x,w)}{e_t^3(x,w)},$$

for some constants c', c. We thus have

$$\sum_{t=1}^{T} \mathbb{E} \left[\eta_{T,t}^{4}(x) \middle| H_{t-1} \right] = \frac{\sum_{t=1}^{T} h_{t}^{4}(x) \mathbb{E} \left[\left(\mathbb{I} \{ X_{t} = x \} \widehat{\Gamma}_{t}(x,\pi) - P_{x}Q_{x} \right)^{4} \middle| H_{t-1} \right]}{\left(\sum_{t=1}^{T} \mathbb{E} [h_{t}(x)^{2} (\mathbb{I} \{ X_{t} = x \} \widehat{\Gamma}_{t}(x,\pi) - P_{x}Q_{x})^{2}] \right)^{2}} \\ \lesssim \frac{\sum_{t=1}^{T} \sum_{w} \frac{\pi^{4}(x,w)}{e_{t}^{3}(x,w)} / (\sum_{w} \frac{\pi^{2}(x,w)}{e_{t}(x,w)})^{2}}{T^{2}} \\ \leq \frac{\sum_{t=1}^{T} \sum_{w} \frac{\pi^{4}(x,w)}{e_{t}^{3}(x,w)} / \sum_{w} \frac{\pi^{4}(x,w)}{e_{t}^{2}(x,w)}}{T^{2}} \lesssim \frac{\sum_{t=1}^{T} t^{\alpha}}{T^{2}} = O(T^{\alpha-1}) \xrightarrow{a.s.} 0.$$

Invoking Proposition 3, we have $\sum_{t=1}^{T} \eta_{T,t}(x) \xrightarrow{d} \mathcal{N}(0,1)$.

Step II: CLT of aggregated MDS $\zeta_{T,t}$ D.2.2

We set out to show that we can aggregate our auxiliary MDS $\eta_{T,t}(x)$ for each content x into an asymptotically normal studentized statistic $\zeta_{T,t}$ for the value of the policy across x. To do so, we will again prove that $\zeta_{T,t}$ satisfies the conditions in Proposition 3. Recall that $\zeta_{T,t} = \sum_x \eta_{T,t}(x) \alpha_T(x) / (V_T^C)^{-1/2}$, where $\alpha_T(x)$ and V_T^C are defined in (72) and (73) respectively. We in addition introduce the lemma below that will become handy in the subsequent proof.

Lemma 3. Suppose $A_T / \mathbb{E}[A_T] \xrightarrow{p} 1, B_T / \mathbb{E}[B_T] \xrightarrow{p} 1$. Also, suppose there exist constants $M_a, M_b > 0$ such that $|\mathbb{E}[A_T] - \mathbb{E}[B_T]| \ge M_a |\mathbb{E}[A_T]|$ and $|\mathbb{E}[A_T] - \mathbb{E}[B_T]| \ge M_b |\mathbb{E}[B_T]|$, then we have $(A_T - B_T) / \mathbb{E} \left[A_T - B_T \right] \xrightarrow{p} 1.$

Proof. We have

$$\left|\frac{A_T - B_T}{\mathbb{E}\left[A_T - B_T\right]} - 1\right| \le \left|\frac{A_T - \mathbb{E}\left[A_T\right]}{\mathbb{E}\left[A_T - B_T\right]}\right| + \left|\frac{B_T - \mathbb{E}\left[B_T\right]}{\mathbb{E}\left[A_T - B_T\right]}\right| \le \frac{1}{M_a} \left|\frac{A_T}{\mathbb{E}[A_T]} - 1\right| + \frac{1}{M_b} \left|\frac{B_T}{\mathbb{E}[B_T]} - 1\right|,$$
 ich concludes the proof.

which concludes the proof.

Variance convergence. We will invoke Lemma 3 to prove the result $\sum_{t=1}^{T} \mathbb{E}[\zeta_{T,t}^2 | H_{t-1}] \xrightarrow{p} 1.$ In fact, the numerator of $\sum_{t=1}^{T} \mathbb{E}[\zeta_{T,t}^2 | H_{t-1}]$ can be written as $A_T - B_T$, and its denominator is $\mathbb{E}[A_T - B_T]$, where

$$A_{T} = \sum_{x} \frac{\sum_{t=1}^{T} h_{t}^{2}(x) \mathbb{E}[(\mathbb{I}\{X_{t} = x\} \widehat{\Gamma}_{t}(x, \pi) - P_{x}Q_{x})^{2} | H_{t-1}]}{\mathbb{E}[\sum_{t=1}^{T} h_{t}(x)]^{2}},$$

$$B_{T} = \sum_{x \neq y} \frac{\sum_{t=1}^{T} h_{t}(x) h_{t}(y) P_{x}P_{y}Q_{x}Q_{y}}{\mathbb{E}[\sum_{t=1}^{T} h_{t}(x)] \mathbb{E}[\sum_{t=1}^{T} h_{t}(y)]}.$$
(82)

It suffices to verify that A_T, B_T satisfy conditions in Lemma 3.

• Convergence $A_T / \mathbb{E}[A_T] \xrightarrow{p} 1$. By variance convergence of $\eta_{T,t}(x)$, we have for each $x \in \mathcal{X}$,

$$\frac{\sum_{t=1}^{T} h_t^2(x) \mathbb{E}[(\mathbb{I}\{X_t = x\} \widehat{\Gamma}_t(x, \pi) - P_x Q_x)^2 | H_{t-1}]}{\mathbb{E}[\sum_{t=1}^{T} h_t(x)]^2} / \frac{\sum_{t=1}^{T} \mathbb{E}[h_t^2(x) (\mathbb{I}\{X_t = x\} \widehat{\Gamma}_t(x, \pi) - P_x Q_x)^2]}{\mathbb{E}[\sum_{t=1}^{T} h_t(x)]^2} \xrightarrow{p} 1.$$

• Convergence $B_T / \mathbb{E}[B_T] \xrightarrow{p} 1$. By Lemma 2, for each $x \neq y$ we have

$$\frac{\sum_{t=1}^{T} h_t(x)h_t(y)}{\mathbb{E}[\sum_{t=1}^{T} h_t(x)h_t(y)]} \xrightarrow{p} 1$$

$$\Rightarrow \frac{\sum_{t=1}^{T} h_t(x)h_t(y)P_xP_yQ_xQ_y}{\mathbb{E}[\sum_{t=1}^{T} h_t(x)] \mathbb{E}[\sum_{t=1}^{T} h_t(y)]} / \frac{\sum_{t=1}^{T} \mathbb{E}[h_t(x)h_t(y)]P_xP_yQ_xQ_y}{\mathbb{E}[\sum_{t=1}^{T} h_t(x)] \mathbb{E}[\sum_{t=1}^{T} h_t(y)]} \xrightarrow{p} 1.$$

• Show that $|A_T - B_T| \ge M_a A_T$ for some constant M_a .

$$\begin{split} &A_{T} - B_{T} \\ = &\sum_{x} \frac{\sum_{t=1}^{T} h_{t}^{2}(x) \mathbb{E}[(\mathbb{I}\{X_{t} = x\} \widehat{\Gamma}_{t}(x, \pi) - P_{x}Q_{x})^{2} | H_{t-1}, X_{t} = x]}{\mathbb{E}[\sum_{t=1}^{T} h_{t}(x)]^{2}} - \sum_{x \neq y} \frac{\sum_{t=1}^{T} h_{t}(x) h_{t}(y) P_{x}P_{y}Q_{x}Q_{y}}{\mathbb{E}[\sum_{t=1}^{T} h_{t}(x)] \mathbb{E}[\sum_{t=1}^{T} h_{t}(x)] \mathbb{E}[\sum_{t=1}^{T} h_{t}(y)]} \\ &= &\sum_{x} \frac{\sum_{t=1}^{T} h_{t}^{2}(x) P_{x} \mathbb{E}[(\widehat{\Gamma}_{t}(x, \pi) - Q_{x})^{2} | H_{t-1}, X_{t} = x]}{\mathbb{E}[\sum_{t=1}^{T} h_{t}(x)]^{2}} + \sum_{x} \frac{\sum_{t=1}^{T} h_{t}^{2}(x) P_{x}(1 - P_{x}) Q_{x}^{2}}{\mathbb{E}[\sum_{t=1}^{T} h_{t}(x)]^{2}} \\ &- &\sum_{x \neq y} \frac{\sum_{t=1}^{T} h_{t}(x) h_{t}(y) P_{x} P_{y} Q_{x} Q_{y}}{\mathbb{E}[\sum_{t=1}^{T} h_{t}(x)] \mathbb{E}[\sum_{t=1}^{T} h_{t}(y)]} \\ &= &\sum_{x} \frac{\sum_{t=1}^{T} h_{t}^{2}(x) P_{x} \mathbb{E}[(\widehat{\Gamma}_{t}(x, \pi) - Q_{x})^{2} | H_{t-1}, X_{t} = x]}{\mathbb{E}[\sum_{t=1}^{T} h_{t}(x)]^{2}} + \sum_{t=1}^{T} \sum_{x \neq y} P_{x} P_{y} \Big(\frac{h_{t}(x) Q_{x}}{\mathbb{E}[\sum_{t=1}^{T} h_{t}(x)]} - \frac{h_{t}(y) Q_{y}}{\mathbb{E}[\sum_{t=1}^{T} h_{t}(y)]} \Big)^{2} \\ &\geq &\sum_{t=1}^{T} \sum_{x} \frac{h_{t}^{2}(x) P_{x} \mathbb{E}[(\widehat{\Gamma}_{t}(x, \pi) - Q_{x})^{2} | H_{t-1}, X_{t} = x]}{\mathbb{E}[\sum_{t=1}^{T} h_{t}(x)]^{2}} \\ &\geq &\sum_{t=1}^{T} \sum_{x} \frac{h_{t}^{2}(x) P_{x} \mathbb{E}[(\widehat{\Gamma}_{t}(x, \pi) - Q_{x})^{2} | H_{t-1}, X_{t} = x]}{\mathbb{E}[\sum_{t=1}^{T} h_{t}(x)]^{2}} \\ &\geq &\sum_{t=1}^{T} \sum_{x} \frac{h_{t}^{2}(x) P_{x} \mathbb{E}[(\widehat{\Gamma}_{t}(x, \pi) - Q_{x})^{2} | H_{t-1}, X_{t} = x]}{\mathbb{E}[\sum_{t=1}^{T} h_{t}(x)]^{2}} \\ &\geq &\sum_{t=1}^{T} \sum_{x} \frac{h_{t}^{2}(x) P_{x} \mathbb{E}[(\widehat{\Gamma}_{t}(x, \pi) - Q_{x})^{2} | H_{t-1}, X_{t} = x]}{\mathbb{E}[\sum_{t=1}^{T} h_{t}(x)]^{2}} \\ &\geq &\sum_{t=1}^{T} \sum_{x} \frac{h_{t}^{2}(x) P_{x} \mathbb{E}[(\widehat{\Gamma}_{t}(x, \pi) - Q_{x})^{2} | H_{t-1}, X_{t} = x]}{\mathbb{E}[\sum_{t=1}^{T} h_{t}(x)]^{2}} \\ &\geq &\sum_{t=1}^{T} \sum_{x} \frac{h_{t}^{2}(x) P_{x} \mathbb{E}[(\widehat{\Gamma}_{t}(x, \pi) - Q_{x})^{2} | H_{t-1}, X_{t} = x]}{\mathbb{E}[\sum_{t=1}^{T} h_{t}(x)]^{2}} \\ &\geq &\sum_{t=1}^{T} \sum_{x} \frac{h_{t}^{2}(x) P_{x} \mathbb{E}[\widehat{\Gamma}_{t}(x) | H_{t-1}, X_{t} = x]}{\mathbb{E}[\sum_{t=1}^{T} h_{t}(x)]^{2}} \\ &\geq &\sum_{t=1}^{T} \sum_{x} \frac{h_{t}^{2}(x) P_{x} \mathbb{E}[\widehat{\Gamma}_{t}(x) | H_{t-1}, X_{t} = x]}{\mathbb{E}[\sum_{t=1}^{T} h_{t}(x)]^{2}} \\ &\leq &\sum_{t=1}^{T} \sum_{x} \frac{h_{t}^{2}(x) P_{x} \mathbb{E}[\widehat{\Gamma}_{t}(x)$$

Thus, we have

$$A_T - B_T \ge \sum_{t=1}^T \sum_x \frac{h_t^2(x) P_x \mathbb{E}[(\widehat{\Gamma}_t(x, \pi) - Q_x)^2 | H_{t-1}, X_t = x]}{\mathbb{E}[\sum_{t=1}^T h_t(x)]^2}$$

$$\gtrsim \sum_x \frac{\sum_{t=1}^T h_t^2(x) \mathbb{E}[(\mathbb{I}\{X_t = x\} \widehat{\Gamma}_t(x, \pi) - P_x Q_x)^2 | H_{t-1}]}{\mathbb{E}[\sum_{t=1}^T h_t(x)]^2} = A_T.$$

• Show that $|A_T - B_T| \ge M_b B_T$ for some constant M_b . Similarly,

$$A_{T} - B_{T} \gtrsim \sum_{t=1}^{T} \sum_{x} \frac{h_{t}^{2}(x)P_{x}}{\mathbb{E}[\sum_{t=1}^{T}h_{t}(x)]^{2}} \gtrsim \sum_{t=1}^{T} \sum_{x} \frac{h_{t}^{2}(x)P_{x}(1 - P_{x})Q_{x}^{2}}{\mathbb{E}[\sum_{t=1}^{T}h_{t}(x)]^{2}}$$
$$\stackrel{(i)}{\geq} \sum_{t=1}^{T} \sum_{x \neq y} \frac{h_{t}(x)h_{t}(y)P_{x}P_{y}Q_{x}Q_{y}}{\mathbb{E}[\sum_{t=1}^{T}h_{t}(x)]\mathbb{E}[\sum_{t=1}^{T}h_{t}(y)]} = B_{T},$$

where (i) is by Cauchy-Schwartz inequality.

Moment decay. We proceed to show that the fourth moment of $\sum_{t=1}^{T} \zeta_{T,t} = \sum_{x} \frac{\alpha_{T}(x)}{\sqrt{V_{T}^{C}}} \sum_{t=1}^{T} \eta_{T,t}(x)$ decays. To start, note that the aggregation weight $\frac{\alpha_{T}(x)}{\sqrt{V_{T}^{C}}} = \sqrt{\frac{\mathbb{E}[A_{T}]}{\mathbb{E}[A_{T}] - \mathbb{E}[B_{T}]}}$ is bounded, where A_{T}, B_{T} are defined in (82). The conditional 4th moment of $\zeta_{T,t}$ can be bounded as follows.

$$\sum_{t=1}^{T} \mathbb{E} \left[\zeta_{T,t}^{4} | H_{t-1} \right]^{1/4} = \sum_{t=1}^{T} \mathbb{E} \left[\left(\sum_{x} \eta_{T,t}(x) \frac{\alpha_{T}(x)}{\sqrt{V_{T}^{C}}} \right)^{4} | H_{t-1} \right]^{1/4} \\ \leq \sum_{t=1}^{T} \sum_{x} \frac{\alpha_{T}(x)}{\sqrt{V_{T}^{C}}} \left(\mathbb{E} \left[\eta_{T,t}^{4}(x) \middle| H_{t-1} \right] \right)^{1/4} \\ \lesssim \sum_{x} \sum_{t=1}^{T} \mathbb{E} \left[\eta_{T,t}^{4}(x) \middle| H_{t-1} \right]^{1/4} \\ \leq |\mathcal{X}| \max_{x'} \left(\sum_{t=1}^{T} \mathbb{E} \left[\eta_{T,t}^{4}(x') \middle| H_{t-1} \right] \right)^{1/4} \xrightarrow{a.s.} 0,$$
(83)

where the first inequality is due to Minkowski inequality, the second uses the fact that $\alpha_T(x)/\sqrt{V_T^C}$ is bounded by above; the limit follows from the previous subsection. Therefore, by Proposition 3, we have that $\sum_{t=1}^T \zeta_{T,t} \xrightarrow{d} \mathcal{N}(0,1)$.

D.2.3 Step III: CLT of \widehat{Q}_T^C

We now connect the convergence from $\zeta_{T,t}$ to \widehat{Q}_T^C . This procedure decomposes into two parts.

(a) From $\sum_{t=1}^{T} \zeta_{T,t} \xrightarrow{d} \mathcal{N}(0,1)$ to $(\widehat{Q}_{T}^{C}(\pi) - Q(\pi)) / \sqrt{V_{T}^{C}(\pi)} \xrightarrow{d} \mathcal{N}(0,1).$ (b) From $(\widehat{Q}_{T}^{C}(\pi) - Q(\pi)) / \sqrt{V_{T}^{C}(\pi)} \xrightarrow{d} \mathcal{N}(0,1)$ to $(\widehat{Q}_{T}^{C}(\pi) - Q(\pi)) / \sqrt{\widehat{V}_{T}^{C}(\pi)} \xrightarrow{d} \mathcal{N}(0,1).$

Part (a). It suffices to show the difference is vanishing,

$$\sum_{t=1}^{T} \zeta_{T,t} - \frac{\widehat{Q}_{T}^{C}(\pi) - Q(\pi)}{\sqrt{V_{T}^{C}(\pi)}} \stackrel{\Delta}{=} \sum_{x} \delta(x), \text{ where}$$

$$\delta(x) = \frac{\sum_{t=1}^{T} h_{t}(x) (\mathbb{I}\{X_{t} = x\} \widehat{\Gamma}_{t}(x, \pi) - P_{x}Q_{x})}{\sqrt{V_{T}^{C}(\pi)} \sum_{t=1}^{T} \mathbb{E} [h_{t}(x)]} \left(1 - \frac{\sum_{t=1}^{T} \mathbb{E} [h_{t}(x)]}{\sum_{t=1}^{T} h_{t}(x)}\right).$$
(84)

We have

$$\begin{split} |\delta(x)| &\lesssim \left| \frac{\sum_{t=1}^{T} h_t(x) (\mathbb{I}\{X_t = x\} \widehat{\Gamma}_t(x, \pi) - P_x Q_x)}{\sqrt{\sum_y \alpha_T^2(y)} \sum_{t=1}^{T} \mathbb{E} [h_t(x)]} \right| \cdot \left| 1 - \frac{\sum_{t=1}^{T} \mathbb{E} [h_t(x)]}{\sum_{t=1}^{T} h_t(x)} \right| \\ &\leq \left| \frac{\sum_{t=1}^{T} h_t(x) (\mathbb{I}\{X_t = x\} \widehat{\Gamma}_t(x, \pi) - P_x Q_x)}{\sqrt{\alpha_T^2(x)} \sum_{t=1}^{T} \mathbb{E} [h_t(x)]} \right| \cdot \left| 1 - \frac{\sum_{t=1}^{T} \mathbb{E} [h_t(x)]}{\sum_{t=1}^{T} h_t(x)} \right| \\ &= \left| \sum_{t=1}^{T} \eta_{T,t}(x) \right| \cdot \left| 1 - \frac{\sum_{t=1}^{T} \mathbb{E} [h_t(x)]}{\sum_{t=1}^{T} h_t(x)} \right| \xrightarrow{P} 0, \end{split}$$

where in (i), we use that $V_T^C = \mathbb{E}[A_T - B_T]] \gtrsim \mathbb{E}[A_T] = \sum_y \alpha_T^2(y)$ (where A_T, B_T defined in (82)); and in the last convergence statement, we use the fact that $\sum_{t=1}^T \eta_{T,t}(x)$ is asymptotically normal and thus $O_p(1)$, and that with StableVar weights $\sum_{t=1}^T \mathbb{E}[h_t(x)] / \sum_{t=1}^T h_t(x) \xrightarrow{p} 1$ by Lemma 2. Together we have $\delta(x)$ is vanishing.

Part (b). It suffices to show that the variance estimator converges to its expectation: $\hat{V}_T^C/V_T^C \xrightarrow{p}$ 1. Expanding the definitions of \hat{V}_T^C and V_T^C , we have

$$\begin{split} \widehat{V}_{T}^{C}(\pi) &= \sum_{x} \underbrace{\frac{\sum_{t=1}^{T} h_{t}^{2}(x) \left(\mathbb{I}\{X_{t} = x\} \widehat{\Gamma}_{t}(x, \pi) - (\widehat{P_{x}Q_{x}})_{T}\right)^{2}}{\left(\sum_{t=1}^{T} h_{t}(x) h_{t}(y) (\widehat{P_{x}Q_{x}})_{T} (\widehat{P_{y}Q_{y}})_{T}}{\left(\sum_{t=1}^{T} h_{t}(x)\right) \left(\sum_{t=1}^{T} h_{t}(y)\right)} + \sum_{x \neq y} \underbrace{\frac{\sum_{t=1}^{T} h_{t}(x) h_{t}(y) (\sum_{t=1}^{T} h_{t}(y))}{\widehat{II_{a}(x,y)}}}_{\widehat{II_{a}(x,y)}} \\ &- \sum_{x \neq y} \underbrace{\frac{\sum_{t=1}^{T} h_{t}(x) h_{t}(y) \mathbb{I}\{X_{t} = x\} \widehat{\Gamma}_{t}(x, \pi) (\widehat{P_{y}Q_{y}})_{T}}{\left(\sum_{t=1}^{T} h_{t}(x)\right) \left(\sum_{t=1}^{T} h_{t}(y)\right)}} - \underbrace{\sum_{x \neq y} \underbrace{\frac{\sum_{t=1}^{T} h_{t}(x) h_{t}(y) \mathbb{I}\{X_{t} = y\} \widehat{\Gamma}_{t}(x, \pi) (\widehat{P_{x}Q_{x}})_{T}}{\widehat{II_{b}(x,y)}}}_{\widehat{II_{b}(x,y)}} - \underbrace{\sum_{x \neq y} \underbrace{\frac{\sum_{t=1}^{T} h_{t}(x) h_{t}(y) \mathbb{I}\{X_{t} = y\} \widehat{\Gamma}_{t}(x, \pi) (\widehat{P_{x}Q_{x}})_{T}}{\widehat{II_{c}(x,y)}}}_{\widehat{II_{c}(x,y)}} \\ V_{T}^{C}(x, \pi) = \sum_{x} \underbrace{\frac{\sum_{t=1}^{T} \mathbb{E} \left[h_{t}^{2}(x) \left(\mathbb{I}\{X_{t} = x\} \widehat{\Gamma}_{t}(x, \pi) - P_{x}Q_{x}\right)^{2}\right]}{\mathbb{E} \left[\sum_{t=1}^{T} h_{t}(x)\right]^{2}} - \underbrace{\sum_{x \neq y} \underbrace{\frac{\sum_{t=1}^{T} \mathbb{E} \left[h_{t}(x) h_{t}(y)\right] P_{x}Q_{x}P_{y}Q_{y}}{(\sum_{t=1}^{T} \mathbb{E} \left[h_{t}(x)\right] \left(\sum_{t=1}^{T} \mathbb{E} \left[h_{t}(y)\right]\right)}_{II(x,y)}}}_{II(x,y)} \end{aligned}$$

In fact, for any $x, y \in \mathcal{X}$, we have $\widehat{I(x)}_{I(x)}, \widehat{II_a(x,y)}_{II(x,y)}, \widehat{II_b(x,y)}_{II(x,y)}, \widehat{II_c(x,y)}_{II(x,y)}$ all converge to 1 in probability (to be shown shortly). Also, recall that $\sum_x I(x) = \mathbb{E}[A_T]$ and $\sum_{x \neq y} II(x, y) = \mathbb{E}[B_T]$ (where A_T, B_T are defined in (82)); invoking Lemma 3 yields $\widehat{V}_T^C/V_T^C \xrightarrow{p} 1$. We now show that $\widehat{I}(x), \widehat{II_a}(x, y), \widehat{II_b}(x, y), \widehat{II_c}(x, y)$ converge to I(x), II(x, y), II(x, y), II(x, y) respectively.

• Show $\widehat{I}(x)/I(x) \xrightarrow{p} 1$.

$$\frac{\widehat{I}(x)}{I(x)} = \frac{\sum_{t=1}^{T} h_t^2(x) \left(\mathbb{I}\{X_t = x\} \widehat{\Gamma}_t(x, \pi) - (\widehat{P_x Q_x})_T \right)^2}{\sum_{t=1}^{T} \mathbb{E} \left[h_t^2(x) \left(\mathbb{I}\{X_t = x\} \widehat{\Gamma}_t(x, \pi) - P_x Q_x \right)^2 \right]} \frac{\mathbb{E} \left[\sum_{t=1}^{T} h_t(x) \right]^2}{\left(\sum_{t=1}^{T} h_t(x) \right)^2}.$$

For StableVar weights, by Lemma 2, $\frac{\mathbb{E}\left[\sum_{t=1}^{T} h_t(x)\right]^2}{\left(\sum_{t=1}^{T} h_t(x)\right)^2} \xrightarrow{p} 1$. On the other hand, following the same steps as in Appendix C.3, one can show that

$$\frac{\sum_{t=1}^{T} h_t^2(x) \left(\mathbb{I}\{X_t = x\} \hat{\Gamma}_t(x, \pi) - (\widehat{P_x Q_x})_T \right)^2}{\sum_{t=1}^{T} \mathbb{E} \left[h_t^2(x) \left(\mathbb{I}\{X_t = x\} \hat{\Gamma}_t(x, \pi) - P_x Q_x \right)^2 \right]} \xrightarrow{p} 1,$$
(85)

by observing that $(\widehat{P_x Q_x})_T$ is consistent to $P_x Q_x$ (shown in Appendix D.1), and that $\sum_{t=1}^T \mathbb{E}[\eta_{T,t}^2|H_{t-1}] \xrightarrow{L_1} 1$, $\sum_{t=1}^T \mathbb{E}[\eta_{T,t}^4|H_{t-1}] \xrightarrow{a.s.} 0$; we defer the proof to later text.

• Show $\widehat{II}_a(x,y)/II(x,y) \xrightarrow{p} 1$. By Lemma 2, with StableVar weights, we have

$$\frac{\sum_{t=1}^{T} h_t(x)}{\sum_{t=1}^{T} \mathbb{E}[h_t(x)]} \xrightarrow{p} 1, \quad \frac{\sum_{t=1}^{T} h_t(x) h_t(y)}{\sum_{t=1}^{T} \mathbb{E}[h_t(x) h_t(y)]} \xrightarrow{p} 1.$$

Meanwhile, $(\widehat{P_xQ_x})_T, (\widehat{P_yQ_y})_T$ are consistent for P_xQ_x, P_yQ_y respectively, yielding the desired result.

• Show $\widehat{II_b}(x,y)/II(x,y) \xrightarrow{p} 1$. We have

$$\begin{split} \frac{\widehat{II}_{b}(x,y)}{II(x,y)} &= \frac{\sum_{t=1}^{T} h_{t}(x)h_{t}(y)\,\mathbb{I}\{X_{t}=x\}\widehat{\Gamma}_{t}(x,\pi)(\widehat{P_{y}Q_{y}})_{T}}{\left(\sum_{t=1}^{T} h_{t}(x)\right)\left(\sum_{t=1}^{T} h_{t}(y)\right)} \Big/ \frac{\sum_{t=1}^{T} \mathbb{E}\left[h_{t}(x)h_{t}(y)\right]P_{x}Q_{x}P_{y}Q_{y}}{\left(\sum_{t=1}^{T} \mathbb{E}\left[h_{t}(x)\right]\right)\left(\sum_{t=1}^{T} \mathbb{E}\left[h_{t}(y)\right]\right)} \\ &= \frac{\sum_{t=1}^{T} \mathbb{E}\left[h_{t}(x)\right]}{\sum_{t=1}^{T} h_{t}(y)} \cdot \frac{\sum_{t=1}^{T} \mathbb{E}\left[h_{t}(y)\right]}{\sum_{t=1}^{T} h_{t}(y)} \cdot \frac{(\widehat{P_{y}Q_{y}})_{T}}{P_{y}Q_{y}} \cdot \frac{\sum_{t=1}^{T} h_{t}(x)h_{t}(y)}{\sum_{t=1}^{T} \mathbb{E}[h_{t}(x)h_{t}(y)]} \\ &\times \frac{\sum_{t=1}^{T} h_{t}(x)h_{t}(y)\,\mathbb{I}\{X_{t}=x\}\widehat{\Gamma}_{t}(x,\pi)}{\sum_{t=1}^{T} h_{t}(x)h_{t}(y)} \Big/ \Big(P_{x}Q_{x}\Big). \end{split}$$

We claim that

$$\frac{\sum_{t=1}^{T} h_t(x) h_t(y) \mathbb{I}\{X_t = x\} \hat{\Gamma}_t(x, \pi)}{\sum_{t=1}^{T} h_t(x) h_t(y)} \xrightarrow{p} P_x Q_x,$$
(86)

which concludes $\widehat{II}_b(x,y)/II(x,y) \xrightarrow{p} 1$. We defer the proof of (86) to later text.

• Show $\widehat{II_c}(x,y)/II(x,y) \xrightarrow{p} 1$, which holds by the same argument applied to showing $\widehat{II_b}(x,y)/II(x,y) \xrightarrow{p} 1$ above.

Proof of (85). We now prove (85).

$$\frac{\sum_{t=1}^{T} h_{t}^{2}(x) \left(\mathbb{I}\{X_{t}=x\}\hat{\Gamma}_{t}(x,\pi) - (\widehat{P_{x}Q_{x}})_{T}\right)^{2}}{\sum_{t=1}^{T} \mathbb{E}\left[h_{t}^{2}(x) \left(\mathbb{I}\{X_{t}=x\}\hat{\Gamma}_{t}(x,\pi) - P_{x}Q_{x}\right)^{2}\right]} = \frac{\sum_{t=1}^{T} h_{t}^{2}(x) \left(\mathbb{I}\{X_{t}=x\}\hat{\Gamma}_{t}(x,\pi) - P_{x}Q_{x}\right)^{2}}{\sum_{t=1}^{T} \mathbb{E}\left[h_{t}^{2}(x) \left(\mathbb{I}\{X_{t}=x\}\hat{\Gamma}_{t}(x,\pi) - P_{x}Q_{x}\right)^{2}\right]} + \frac{\sum_{t=1}^{T} h_{t}^{2}(x) \left(P_{x}Q_{x} - (\widehat{P_{x}Q_{x}})_{T}\right)^{2}}{\sum_{t=1}^{T} \mathbb{E}\left[h_{t}^{2}(x) \left(\mathbb{I}\{X_{t}=x\}\hat{\Gamma}_{t}(x,\pi) - P_{x}Q_{x}\right)^{2}\right]} + 2\frac{\sum_{t=1}^{T} h_{t}^{2}(x) \left(P_{x}Q_{x} - (\widehat{P_{x}Q_{x}})_{T}\right) \left(\mathbb{I}\{X_{t}=x\}\hat{\Gamma}_{t}(x,\pi) - P_{x}Q_{x}\right)}{C}$$

• Term A. We show this term converges to 1 in L_1 and thus in probability.

$$\begin{split} & \mathbb{E}\left[\left|\frac{\sum_{t=1}^{T}h_{t}^{2}(x)\left(\mathbb{I}\{X_{t}=x\}\hat{\Gamma}_{t}(x,\pi)-P_{x}Q_{x}\right)^{2}}{\sum_{t=1}^{T}\mathbb{E}\left[h_{t}^{2}(x)\left(\mathbb{I}\{X_{t}=x\}\hat{\Gamma}_{t}(x,\pi)-P_{x}Q_{x}\right)^{2}\right]}\right|\right] \\ & \leq \mathbb{E}[\left|\sum_{t=1}^{T}\mathbb{E}[\eta_{T,t}^{2}|H_{t-1}]\right|] \\ & +\mathbb{E}\left[\left|\frac{\sum_{t=1}^{T}h_{t}^{2}(x)\left(\mathbb{I}\{X_{t}=x\}\hat{\Gamma}_{t}(x,\pi)-P_{x}Q_{x}\right)^{2}-\sum_{t=1}^{T}\mathbb{E}[h_{t}^{2}(x)\left(\mathbb{I}\{X_{t}=x\}\hat{\Gamma}_{t}(x,\pi)-P_{x}Q_{x}\right)^{2}|H_{t-1}]}\right|\right] \\ & \leq \mathbb{E}[\left|\sum_{t=1}^{T}\mathbb{E}[\eta_{T,t}^{2}|H_{t-1}]\right|] + \mathbb{E}\left[\frac{\sum_{t=1}^{T}h_{t}^{4}(x)\left(\mathbb{I}\{X_{t}=x\}\hat{\Gamma}_{t}(x,\pi)-P_{x}Q_{x}\right)^{4}}{\sum_{t=1}^{T}\mathbb{E}\left[h_{t}^{2}(x)\left(\mathbb{I}\{X_{t}=x\}\hat{\Gamma}_{t}(x,\pi)-P_{x}Q_{x}\right)^{4}\right]}\right]^{1/2} \\ & = \mathbb{E}[\left|\sum_{t=1}^{T}\mathbb{E}[\eta_{T,t}^{2}|H_{t-1}]\right|] + \mathbb{E}[\sum_{t=1}^{T}\mathbb{E}[\eta_{T,t}^{4}|H_{t-1}]]^{1/2} \rightarrow 1. \end{split}$$

• Term B. We show this term converges to 0 in probability.

$$\frac{\sum_{t=1}^{T} h_t^2(x) \left(P_x Q_x - (\widehat{P_x Q_x})_T \right)^2}{\sum_{t=1}^{T} \mathbb{E} \left[h_t^2(x) \left(\mathbb{I} \{ X_t = x \} \widehat{\Gamma}_t - P_x Q_x \right)^2 \right]} \lesssim \frac{T}{T} \left(P_x Q_x - (\widehat{P_x Q_x})_T \right)^2 \xrightarrow{p} 0.$$

• Term C. This term is vanished by Cauchy-Schwartz inequality.

Collectively, we conclude the proof and have

$$\frac{\sum_{t=1}^{T} h_t^2(x) \left(\mathbb{I}\{X_t = x\} \hat{\Gamma}_t(x, \pi) - (\widehat{P_x Q_x})_T \right)^2}{\sum_{t=1}^{T} \mathbb{E} \left[h_t^2(x) \left(\mathbb{I}\{X_t = x\} \hat{\Gamma}_t(x, \pi) - P_x Q_x \right)^2 \right]} \xrightarrow{p} 1.$$

Proof of (86). We have

$$\left|\frac{\sum_{t=1}^{T} h_{t}(x)h_{t}(y) \mathbb{I}\{X_{t}=x\}\hat{\Gamma}_{t}(x,\pi)}{\sum_{t=1}^{T} h_{t}(x)h_{t}(y)} - P_{x}Q_{x}\right| = \left|\frac{\sum_{t=1}^{T} h_{t}(x)h_{t}(y)(\mathbb{I}\{X_{t}=x\}\hat{\Gamma}_{t}(x,\pi) - P_{x}Q_{x})}{\sum_{t=1}^{T} h_{t}(x)h_{t}(y)(\mathbb{I}\{X_{t}=x\}\hat{\Gamma}_{t}(x,\pi) - P_{x}Q_{x})}\right| \cdot \frac{\sqrt{\mathbb{E}[\sum_{t=1}^{T} h_{t}^{2}(x)h_{t}^{2}(y)(\mathbb{I}\{X_{t}=x\}\hat{\Gamma}_{t}(x,\pi) - P_{x}Q_{x})^{2}]}}{\sum_{t=1}^{T} h_{t}(x)h_{t}(y)(\mathbb{I}\{X_{t}=x\}\hat{\Gamma}_{t}(x,\pi) - P_{x}Q_{x})^{2}]} \left|\frac{\sqrt{T}}{\sqrt{\mathbb{E}[\sum_{t=1}^{T} h_{t}^{2}(x)h_{t}^{2}(y)(\mathbb{I}\{X_{t}=x\}\hat{\Gamma}_{t}(x,\pi) - P_{x}Q_{x})^{2}]}}{\sqrt{\mathbb{E}[\sum_{t=1}^{T} h_{t}^{2}(x)h_{t}^{2}(y)(\mathbb{I}\{X_{t}=x\}\hat{\Gamma}_{t}(x,\pi) - P_{x}Q_{x})^{2}]}\right|} \left|\frac{\sqrt{T}}{\sqrt{\mathbb{E}[\sum_{t=1}^{T} h_{t}^{2}(x)h_{t}^{2}(y)(\mathbb{I}\{X_{t}=x\}\hat{\Gamma}_{t}(x,\pi) - P_{x}Q_{x})^{2}]}}{\sqrt{\mathbb{E}[\sum_{t=1}^{T} h_{t}^{2}(x)h_{t}^{2}(y)(\mathbb{I}\{X_{t}=x\}\hat{\Gamma}_{t}(x,\pi) - P_{x}Q_{x})^{2}]}}\right|}O(T^{\alpha-\frac{1}{2}}),$$

$$(87)$$

where in (i) we invoke StableVar weights such that $h_t(x) = 1/\sqrt{\sum_w \pi^2(x,w)/e_t(x,w)}, h_t(y) = 1/\sqrt{\sum_w \pi^2(y,w)/e_t(y,w)}$ such that $h_t(x), h_t(y) \in [C \cdot t^{-\alpha/2}, 1]$. Thus, for any $\epsilon > 0$,

$$\mathbb{P}\left(\left|\frac{\sum_{t=1}^{T}h_{t}(x)h_{t}(y)\,\mathbb{I}\{X_{t}=x\}\hat{\Gamma}_{t}(x,\pi)}{\sum_{t=1}^{T}h_{t}(x)h_{t}(y)} - P_{x}Q_{x}\right| > \epsilon\right) \le \epsilon^{-2} \mathbb{E}\left[\left|\frac{\sum_{t=1}^{T}h_{t}(x)h_{t}(y)\,\mathbb{I}\{X_{t}=x\}\hat{\Gamma}_{t}(x,\pi)}{\sum_{t=1}^{T}h_{t}(x)h_{t}(y)} - P_{x}Q_{x}\right|^{2}\right] \le \epsilon^{-2} \mathbb{E}\left[\left|\frac{\sum_{t=1}^{T}h_{t}(x)h_{t}(y)(\mathbb{I}\{X_{t}=x\}\hat{\Gamma}_{t}(x,\pi) - P_{x}Q_{x})}{\sqrt{\mathbb{E}[\sum_{t=1}^{T}h_{t}^{2}(x)h_{t}^{2}(y)(\mathbb{I}\{X_{t}=x\}\hat{\Gamma}_{t}(x,\pi) - P_{x}Q_{x})^{2}]}\right|^{2}\right] O(T^{2\alpha-1}) = \epsilon^{-2}O(T^{2\alpha-1}) \to 0,$$
(88)

where we use the condition that $\alpha < \frac{1}{2}$ in Assumption 2.

E Classification dataset

The full list of the 86 datasets from OpenML Vanschoren et al. (2013) is:

```
CreditCardSubset,
GAMETES_Epistasis_2-Way_20atts_0_4H_EDM-1_1,
GAMETES_Heterogeneity_20atts_1600_Het_0_4_0_2_75_EDM-2_001,
LEV, Long, MagicTelescope, PhishingWebsites, PizzaCutter3,
SPECT, Satellite, abalone, allrep, artificial-characters,
autoUniv-au1-1000, balance-scale, banknote-authentication,
blood-transfusion-service-center, boston,
boston_corrected, car, cardiotocography, chatfield_4,
chscase_census2, chscase_census6,
cmc, coil2000, collins, credit-g, delta_ailerons, diabetes, dis,
disclosure_x_noise, eeg-eye-state, eye_movements, fri_c0_1000_5,
fri_c1_1000_25, fri_c1_1000_5, fri_c1_250_10, fri_c1_500_10,
fri_c1_500_25, fri_c2_1000_25, fri_c2_1000_50, fri_c3_1000_25,
```

fri_c3_250_10, fri_c3_250_5, fri_c3_500_5, fri_c4_1000_50, haberman, heart-statlog, houses, ionosphere, jEdit_4_2_4_3, jungle_chess_2pcs_endgame_elephant_elephant, jungle_chess_2pcs_endgame_panther_lion, kc3, kr-vs-kp, mammography, mfeat-morphological, monks-problems-1, monks-problems-2, monks-problems-3, nursery, oil_spill, ozone_level, page-blocks, plasma_retinol, prnn_fglass, qualitative-bankruptcy, ringnorm, rmftsa_sleepdata, segment, solar-flare, spambase, splice, threeOf9, tic-tac-toe, vertebra-column, volcanoes-a1, volcanoes-a2, volcanoes-b3, volcanoes-d4, volcanoes-e5, wdbc, wilt, xd6, yeast