Is the Finite-Time Lyapunov Exponent Field a Koopman Eigenfunction?

Erik M. Bollt

Electrical & Computer Engineering & C³S², the Clarkson Center for Complex Systems Science, Clarkson University Potsdam, New York, 13699, USA

Shane D. Ross

Aerospace and Ocean Engineering, Virginia Tech Blacksburg, Virginia, 24061, USA

Abstract

This work serves as a bridge between two approaches to analysis of dynamical systems: the local, geometric analysis and the global, operator theoretic, Koopman analysis. We explicitly construct vector fields where the instantaneous Lyapunov exponent field is a Koopman eigenfunction. Restricting ourselves to polynomial vector fields to make this construction easier, we find that such vector fields do exist, and we explore whether such vector fields have a special structure, thus making a link between the geometric theory and the transfer operator theory.

Keywords: Koopman operator, spectral analysis, invariant manifolds, lyapunov exponent, dynamical systems

1. Significance

Two approaches to analyzing dynamical systems are the geometric approach and operator theoretic approach, exemplified in recent years by invariant manifolds and Koopman operators. The geometric invariant manifold approach is closely related to the instantaneous version of the finite-time

Email addresses: ebollt@clarkson.edu (Erik M. Bollt), sdross@vt.edu (Shane D. Ross)

Lyapunov exponent (FTLE) field. The very different, spectral and measurebased operator theoretic approach of evolution operators, a.k.a. "Koopmanism" involves Koopman eigenfunctions (KEIGs).

In this paper, we ask a simple question, "Is the FTLE field a KEIG?" The answer is: in general, no. This motivates the explicit construction of vector fields where the answer is yes, in the sense that the FTLE field in the infinitesimal time limit, i.e., the instantaneous Lyapunov exponent (iLE) field, is a KEIG. Restricting ourselves to polynomial vector fields to make this construction easier, we indeed find that such vector fields do exist, and we explore whether such vector fields have a special structure.

2. Instantaneous Lyapunov Exponent Analysis

Solutions of non-autonomous vector fields,

$$\dot{\mathbf{x}} = \mathbf{v}(\mathbf{x}, t), \quad \mathbf{x} \in M \subset \mathbb{R}^n$$
 (1)

such as the motion of a fluid element $\mathbf{x}(t)$ in the time-dependent fluid velocity field $\mathbf{v}(\mathbf{x}, t)$, can be challenging to analyze. The method of Lagrangian coherent structures (LCS) has become a popular tool to analyze structures in the phase space of low-dimensional non-autonomous vector fields [1, 2, 3]. A common computational framework to obtain LCS is to consider a scalar field derived from numerically integrated trajectories (i.e., numerical approximation of solutions of (1), called the "Lagrangian" point of view in the fluid literature), in particular the finite-time Lyapunov exponent (FTLE) field [2, 4].

New tools have recently been developed which use vector field gradients, instead of integrating trajectories, the instantaneous limit of FTLE and LCS. These vector gradients are assembled into the Eulerian rate-of-strain tensor,

$$\mathbf{S}(\mathbf{x},t) = \frac{1}{2} \left(\nabla \mathbf{v}(\mathbf{x},t) + \nabla \mathbf{v}(\mathbf{x},t)^T \right).$$
(2)

so-called because of its relationship to the space-fixed, or "Eulerian" pointof-view in the fluid literature. The Eulerian rate-of-strain tensor was shown to provide an instantaneous approximation of LCS in two-dimensional fluid flows [5].

Further work on this topic extended the ideas to n dimensions [6], showing that the minimum and maximum eigenvalues of the Eulerian rate-of-strain tensor, s_1 and s_n , are the limits of the backward-time and forward-time

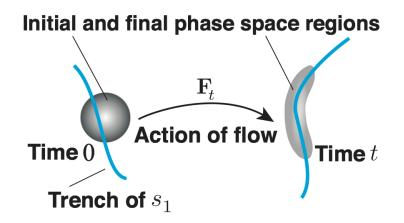


Figure 1: Schematic of the effect of the co-dimension 1 manifold, corresponding to the trench of the attraction rate, s_1 , at an initial time, on a small parcel of phase space. The image of the trench under the time-t flow map, \mathbf{F}_t , is also shown.

FTLE fields, respectively, as the integration time goes to zero. Trenches of the minimum eigenvalue field can be identified as instantaneous attracting LCSs whereas ridges of the maximum eigenvalue field can be identified as instantaneous repelling LCSs. For the remainder of the paper, we shall refer to the minimum and maximum eigenvalues of the \mathbf{S} as the attraction and repulsion rates, respectively, and both can be considered as *instantaneous*, rather than finite-time, Lyapunov exponents. For brevity we refer to the iLE field, the instantaneous Lyapunov exponent, field, following [6].

Broadly speaking, the trenches of the attraction rate field reveal where phase space regions will congregate under the flow, as shown in the schematic of Figure 1. These are instantaneous attracting LCSs, that is, the instantaneously most attracting co-dimension 1 surfaces in M, also referred to as instantaneous Lyapunov exponent structures (iLES) [6]. In practical applications, the primary focus has been on the attraction rate given its importance for prediction [7] as opposed to repelling features which particles will diverge from before flowing independent of those features.

In the remainder of this paper, we will restrict ourselves to autonomous systems, where the vector field (1) is independent of time, that is,

$$\dot{\mathbf{x}} = \mathbf{v}(\mathbf{x}), \quad \mathbf{x} \in M \subset \mathbb{R}^n$$
 (3)

2.1. Instantaneous Attraction and Repulsion Rates

For ease of exposition, we limit our discussion in this section to autonomous two-dimensional vector fields. To calculate the attraction rate we first needed to calculate the gradient of the vector field, $\nabla \mathbf{v}(\mathbf{x})$, for the vector field $\mathbf{v}(\mathbf{x}) = (u(x, y), v(x, y))$, where u is the first component and v is the second component. Also the two-dimensional state is written as $\mathbf{x} = (x, y)$.

The gradient of the velocity vector is,

$$\nabla \mathbf{v}(\mathbf{x}) = \begin{bmatrix} \frac{\partial u}{\partial x} & \frac{\partial u}{\partial y} \\ \frac{\partial v}{\partial x} & \frac{\partial v}{\partial y} \end{bmatrix},\tag{4}$$

and the Eulerian rate-of-strain tensor (2) is explicitly,

$$\mathbf{S}(\mathbf{x}) = \begin{bmatrix} \frac{\partial u}{\partial x} & \frac{1}{2} \left(\frac{\partial u}{\partial y} + \frac{\partial v}{\partial x} \right) \\ \frac{1}{2} \left(\frac{\partial u}{\partial y} + \frac{\partial v}{\partial x} \right) & \frac{\partial v}{\partial y} \end{bmatrix}.$$
 (5)

The attraction rate, $s_1(\mathbf{x})$, which is the minimum eigenvalue of $\mathbf{S}(\mathbf{x})$ at the location (\mathbf{x}) is given analytically by,

$$s_1(\mathbf{x}) = \frac{1}{2} \left(\frac{\partial u}{\partial x} + \frac{\partial v}{\partial y} \right) - \frac{1}{2} \sqrt{\left(\frac{\partial u}{\partial x} - \frac{\partial v}{\partial y} \right)^2 + \left(\frac{\partial u}{\partial y} + \frac{\partial v}{\partial x} \right)^2}, \tag{6}$$

where the dependence of u and v on \mathbf{x} is understood. Similarly, the repulsion rate is given analytically by,

$$s_2(\mathbf{x}) = \frac{1}{2} \left(\frac{\partial u}{\partial x} + \frac{\partial v}{\partial y} \right) + \frac{1}{2} \sqrt{\left(\frac{\partial u}{\partial x} - \frac{\partial v}{\partial y} \right)^2 + \left(\frac{\partial u}{\partial y} + \frac{\partial v}{\partial x} \right)^2}, \tag{7}$$

2.2. Finite-Time Lyapunov Exponent

Based on the ODE, (3), we can calculate, the flow map, $\mathbf{x}_0 \mapsto \mathbf{x}_t = \mathbf{F}_t(\mathbf{x}_0)$. The flow map, $\mathbf{F}_t : U \to U$, where $U \subset M$, is given by,

$$\mathbf{F}_t(\mathbf{x}_0) = \mathbf{x}_0 + \int_0^t \mathbf{v}(\mathbf{F}_\tau(\mathbf{x}_0)) \, d\tau, \qquad (8)$$

and is typically given numerically [2, 8, 9, 10]. Taking the gradient of the flow map $\mathbf{F}_t(\mathbf{x}_0)$ with respect to initial conditions \mathbf{x}_0 , $\nabla \mathbf{F}_t(\mathbf{x}_0)$, the right Cauchy-Green strain tensor over a time interval of interest can be calculated,

$$\mathbf{C}_t(\mathbf{x}_0) = \nabla \mathbf{F}_t(\mathbf{x}_0)^T \nabla \mathbf{F}_t(\mathbf{x}_0), \tag{9}$$

which is positive-definite, giving eigenvalues which are all positive. In a two-dimensional flow, the two eigenvalues are ordered $\lambda_1 < \lambda_2$. From the maximum eigenvalue, λ_2 , the FTLE [2, 11] can be defined as,

$$\sigma_t(\mathbf{x}_0) = \frac{1}{2|t|} \log(\lambda_2), \tag{10}$$

where t is the (signed) elapsed time, often referred to as the integration time or evolution time in the FTLE literature. The FTLE measures the rate of separation of two nearby fluid parcels in a flow over the time horizon t. Ridges of the $\sigma_t(\mathbf{x}_0)$ field for t < 0 identify regions of the flow which are the most attracting over the time interval [t, 0]. Furthermore, in [6] it was demonstrated that the $-s_1(\mathbf{x}_0)$ field (with the minus sign, where s_1 is from (6)) is the limit of the $\sigma_t(\mathbf{x}_0)$ field as $t \to 0$. Thus, the attraction rate field, $s_1(\mathbf{x}_0)$, provides a computationally inexpensive instantaneous approximation of the main attracting curves, as it is based on a single velocity snapshot; no trajectory integration is necessary.

3. On Evolution of Observations, the Koopman Operator and its Eigenfunction PDE

The Koopman spectral analysis has become extensively popular and relevant lately in science and engineering [12, 13, 14] especially for a data-driven perspective for analyzing dynamical systems. The idea is that even a nonlinear dynamical system can be interpreted as a much simpler linear system. However, this reinterpretation of the nonlinear dynamical system is as a linear dynamical system in a function space, which may be infinite dimensional. This is perhaps not a bad trade-off, infinite dimensions for linearity, and from there, computational schemes proceed to estimate the representation in terms of finite dimensional truncation of the infinite dimensional embedding. Often, by finite truncation the linear dynamics is approximated by finite dimensional embedding to a linear subspace.

We first review Koopman spectral analysis in brief details. Consider, the autonomous differential equation in (3). As above, the flow for each $t \in \mathbb{R}$ (or semi-flow for $t \geq 0$) as a function, $\mathbf{x}(t) \equiv \mathbf{F}_t(\mathbf{x}_0)$ for a trajectory starting at $\mathbf{x}(0) = \mathbf{x}_0 \in M$. There is the dynamics of the associated Koopman operator, often called a composition operator, which describes evolution of "observables", meaning "measurements" along the flow, [12, 15]. Rather

than classically analyzing individual trajectories in the phase space, observations measured as functions over the space are analyzed. These "observation functions",

$$g: M \to \mathbb{C},\tag{11}$$

are elements of a space of observation functions \mathcal{F} . For example,

$$\mathcal{F} = L^2(M) = \{g : \int_M |g(s)|^2 ds < \infty\},\tag{12}$$

is commonly used since it is particularly convenient for numerical applications that utilize the inner product associated with the Hilbert space structure [12, 13, 16, 14, 16, 17]. We will assume scalar observation functions, but multiple scalar observation functions can just as well be considered together, "stacked" as a composite vector valued observation function.

The dynamics of how observation functions change over time as sampled along orbits is what the Koopman operator defines. See Figure 2. The Koopman Operator, (Composition Operator), [18, 15, 19, 20], \mathcal{K}_t , associated with \mathbf{F}_t , is a (semi-) flow, stated as the following composition,

$$\begin{aligned}
\mathcal{K}_t : \mathcal{F} &\to \mathcal{F}, \\
g &\mapsto \mathcal{K}_t[g](\mathbf{x}) = g \circ \mathbf{F}_t,
\end{aligned}$$
(13)

on the function space \mathcal{F} , for each $t \in \mathbb{R}$ (or as a semi-flow if the relation only holds for $t \geq 0$). That is, for each \mathbf{x} , we observe the value of an observable g not at \mathbf{x} , but "downstream" by time t, at $\mathbf{F}_t(\mathbf{x})$. See Figure 2. Notice that for brevity we have suppressed the starting time t_0 in the statement of the Koopman operator semi-flow notation, \mathcal{K}_t . An important feature of the Koopman operator is that it is linear operator on its domain, the function space \mathcal{F} , but at the cost of possibly being infinite dimensional, even though it may be associated with a flow \mathbf{F}_t that evolves on a finite dimensional space, and indeed even due to a nonlinear vector field.

The spectral theory of Koopman operators [20, 12, 15, 21] concerns eigenfunctions and eigenvalues of the operator K_t . Writing an eigenvalue, eigenfunction pair of the Koopman operator as $(\lambda, \phi_{\lambda}(\mathbf{x}))$, must satisfy the equation,

$$\mathcal{K}_t[\phi_\lambda](\mathbf{x}) = e^{\lambda t} \phi_\lambda(\mathbf{x}). \tag{14}$$

See Fig. 2. For convenience, we will say "KEIGs" when referring to a Koopman eigenvalue and eigenfunction pair, $(\lambda, \phi_{\lambda}(\mathbf{x}))$. It may seem surprising

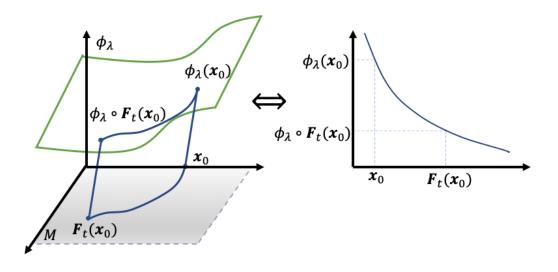


Figure 2: The action of a Koopman operator (composition operator) is to extract the value of a measurement function downstream, (Left) Eq. (13), but (Right) for eigenvalue and eigenfunction pair (KEIGS) $(\lambda, \phi_{\lambda}(\mathbf{x}))$ that function has the property Eq. (14) effectively interpreting the change of ϕ_{λ} along an orbit as if the dynamics is linear even if the flow may be nonlinear in its phase space M.

if trying to make an analogy to the spectrum of matrices (finite rank operators), however, for each λ not only is the eigenfunction ϕ_{λ} not unique, there are in fact uncountably infinitely many functions associated with each λ [22, 23]. This is true even while allowing only unit normalized eigenfunctions, to remove the trivial idea that constant multiples of eigenfunctions are eigenfunctions.

A trending concept in the empirical study of dynamical systems has come to be the spectral decomposition of observables into eigenfunctions of the Koopman operator. Let a *D*-dimensional vector valued set of observables $\mathbf{g}(\mathbf{x}) = [g_1(\mathbf{x}), ..., g_D(\mathbf{x})] : M \to \mathbb{C}^D \in \mathcal{F}^D$, be written as a linear combination of eigenfunctions,

$$\mathbf{g}(\mathbf{x}) = \sum_{j=1}^{\infty} \phi_{\lambda_i}(\mathbf{x}) \mathbf{v}_j \tag{15}$$

where the vectors $\mathbf{v}_j \in \mathbb{C}^D$ are called Koopman modes. Further, the power of this concept lies in the following expression that describes the dynamics of observations in terms that remind us of the linear Fourier analysis, but now of the Koopman modes. That is if, $\mathbf{y}(\mathbf{x}_0, t) \equiv \mathbf{g} \circ \mathbf{x}(t) = \mathbf{g} \circ \mathbf{F}_t(\mathbf{x}_0) = K_t[\mathbf{g}](\mathbf{x}_0)$, then,

$$\mathbf{y}(\mathbf{x}_0, t) = \sum_{j=1}^{\infty} e^{\lambda_j t} \phi_{\lambda_j}(\mathbf{x}_0) \mathbf{v}_j.$$
 (16)

We considered the nonuniqueness of such a decomposition, and furthermore the nature and even the cardinality of these eigenfunctions in [22]. In this current work, this property leads to our goal to contrast such a Koopman spectral decomposition to other notions of coherence, such as the FTLE and iLE [6]. So, we will highlight that other interesting global observations, such as the FTLE field, can be usefully presented as series in Koopman eigenfunctions.

A fast growing literature exists concerning data-driven approaches to construct eigenfunctions for an observed flow, given data as trajectories, namely dynamic mode decomposition, (DMD), extended dynamic mode decomposition (EDMD) and variants [24, 25, 26, 27]. However an analytical description in terms of a PDE follows the infinitesimal generator of the Koopman operator. Corresponding to the statement of \mathcal{K}_t as a semi-group of compositions, follows the action of the infinitesimal generator, [17, 28, 29],

$$\mathcal{L} = \mathbf{v} \cdot \nabla, \tag{17}$$

and so we recall, [17, 28, 30], that a smooth exact eigenfunction of the Koopman operator of a given flow, for a given eigenvalue $\lambda \in \mathbb{C}$ must satisfy the following PDE,

$$\mathbf{v}(\mathbf{x}) \cdot \nabla \phi_{\lambda}(\mathbf{x}) = \lambda \phi_{\lambda}(\mathbf{x}), \tag{18}$$

if M is compact, and $\phi_{\lambda} : M \to \mathbb{C}$, is in $C^{1}(M)$, or alternatively, if $\phi_{\lambda} \in C^{2}(M)$. Here, we will use solutions constructed directly from (18), to compare the Koopman perspective to the LCS and iLE perspective.

This PDE is of a quasilinear form [31], and therefore solvable by the method of characteristics, [22, 23]. An initial data function $h : \Lambda \to \mathbb{C}$ propagates throughout an open domain in which the flow of the differential equation is defined, and respecting (18). That an open-KEIGS pair, $(\lambda, \phi_{\lambda}(\mathbf{x})), \phi_{\lambda} : U \subset M \to \mathbb{C}$ has the form,

$$\phi_{\lambda}(\mathbf{x}) = h \circ s^{*}(\mathbf{x}) e^{\lambda r^{*}(\mathbf{x})}, \tag{19}$$

where $r^*(\mathbf{x})$ is the "time"-of-flight such that for a point $\mathbf{x} \in U$, there is an intersection in U by pull back to the data surface Λ ,

$$r^*(\mathbf{x}) = \{r : \mathbf{F}_{-r}(\mathbf{x}) \cap \Lambda \neq \emptyset\}.$$
(20)

For each $\mathbf{x} \in U$,

$$s^*(\mathbf{x}) = s \circ \mathbf{F}_{-r^*(\mathbf{x})}(\mathbf{x}),\tag{21}$$

is the parameterization on Λ of that first intersection point. This solution is valid when the orbit is non-recurrent in the open domain, during the period of interest. See Fig. 3, where we illustrate that a general solution of the eigenfunction PDE is simply a pull back along the flow through \mathbf{x} , to read the data on Λ , and then scale it according to the linear action of $(e^{\lambda})^r$, for the "time" it takes to pull back the point $r = r^*(\mathbf{x})$.

4. One-Dimensional Vector Fields

Consider autonomous real vector fields for $x \in \mathbb{R}$,

$$\dot{x} = f(x),\tag{22}$$

The Eulerian rate-of-strain tensor is the one rate,

$$s_1(x) = \frac{df}{dx}(x) \tag{23}$$

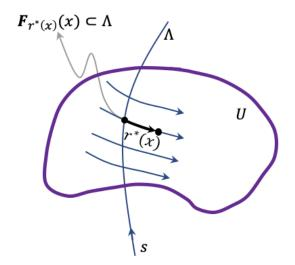


Figure 3: A general eigenfunction, Eq. (19) solution of Eq. (18) is defined in terms of measuring the initial data h(s) on the data surface Λ , and for each \mathbf{x} there is a unique point where that measurement is taken. Then the solution ϕ_{λ} is a linear scaling of that measurement, by the time of the pull back.

So if $s_1(x)$ is a Koopman eigenfunction, it satisfies (18), which is,

$$\frac{d^2f}{dx^2}(x)f(x) = \lambda \frac{df}{dx}(x), \qquad (24)$$

for some $\lambda \in \mathbb{C}$ and f. Let $g(x) = s_1(x)$ be a real scalar function, then we can state the condition as,

$$\frac{dg(x)}{dx}\int g(x)dx = \lambda g(x).$$
(25)

That is, find a function g(x) such that its derivative times its integral is proportional to the function itself. We claim that the only real function g(x)that satisfies this for non-zero λ is the zero function, g(x) = 0.

Therefore, for 1-dimensional flows, there is no non-trivial instantaneous Lyapunov exponent field which is a Koopman eigenfunction.

5. Two-Dimensional Nonlinear Saddle Flow

While in 1 dimension, the iLE field is not a Koopman eigenfunction, perhaps the situation is different in 2 dimensions. As an initial 2-dimensional vector field to motivate our study, consider the following nonlinear saddle flow with cubic term,

$$\begin{aligned} \dot{x} &= x, \\ \dot{y} &= -y + y^3, \end{aligned} \tag{26}$$

in the domain $M = \{(x, y) \in \mathbb{R}^2 \mid |y| < 1\}$. So $\mathbf{v}(\mathbf{x}) = (x, -y + y^3)^T$. These two uncoupled ordinary differential equations admit the explicit solutions,

$$x(t) = xe^{t},$$

$$y(t) = \frac{y}{\sqrt{(1-y^{2})e^{2t} + y^{2}}},$$
(27)

where the initial condition at time 0 is $\mathbf{x} = (x, y)$. The right Cauchy-Green deformation tensor for a backward integration time t < 0, is,

$$\mathbf{C}_{t}(\mathbf{x}) = \begin{bmatrix} e^{2t} & 0\\ 0 & \frac{e^{4t}}{((1-y^{2})e^{2t}+y^{2})^{3}} \end{bmatrix},$$
(28)

which yields a backward-time FTLE (t < 0), from (10), of,

$$\sigma_t(\mathbf{x}) = -\frac{1}{2t} \log\left(\frac{e^{4t}}{((1-y^2)e^{2t}+y^2)^3}\right).$$
 (29)

Using Taylor series approximations for small |t|, the backward FTLE can be written as an expansion in t for small |t|,

$$\sigma_t(\mathbf{x}) = (1 - 3y^2) + \mathcal{O}(t). \tag{30}$$

The backward-time FTLE can be approximated to leading order, $\mathcal{O}(1)$, by the negative of the minimum eigenvalue of $\mathbf{S}(\mathbf{x})$. The matrix $\mathbf{S}(\mathbf{x})$ is,

$$\mathbf{S}(\mathbf{x}) = \frac{1}{2} \left(\nabla \mathbf{v} + \nabla \mathbf{v}^T \right) = \begin{bmatrix} 1 & 0\\ 0 & (-1+3y^2) \end{bmatrix}$$
(31)

The minimum eigenvalue is the iLE, the attracting rate (6), $s_1(\mathbf{x}) = -1 + 3y^2$. Using $g(\mathbf{x}) = s_1(\mathbf{x})$ as our candidate function, we find,

$$\mathbf{v}(\mathbf{x}) \cdot \nabla g(\mathbf{x}) = 6y^2 g(\mathbf{x}) - 12y^4 \tag{32}$$

which is not in the form $\lambda g(\mathbf{x})$ (as in (18)), so $s_1(\mathbf{x})$ is not a Koopman eigenfunction. But it can be written as a *sum* of Koopman eigenfunctions.

Following the prescription given above for constructing Koopman eigenfunction using the explicit solution (27) to the ODE, we find that the Koopman eigenfunctions are of the form,

$$\phi_{\lambda}(\mathbf{x}) = h\left(x\sqrt{\frac{3y^2}{1-y^2}}\right)\left(\frac{3y^2}{1-y^2}\right)^{-\lambda/2},\tag{33}$$

where $h : \mathbb{R} \to \mathbb{R}$, is any scalar function of $s = x\sqrt{\frac{3y^2}{1-y^2}}$ and $\lambda \in \mathbb{C}$ is a constant. One can verify directly that a function of the form (33) satisfies (18), the infinitesimal form of the eigenvalue equation. Details are in Appendix A.

We can now construct the scalar function $s_1(\mathbf{x}) = -1 + 3y^2$ in terms of Koopman eigenfunctions. Note that -1 is a Koopman eigenfunction, using $\lambda = 0$ and h(s) = -1, a constant function, in (33).

Also note that, via Taylor series expansion, we have,

$$\frac{1}{1-y^2} = 1 + y^2 + y^4 + y^6 + \mathcal{O}(y^8), \tag{34}$$

where $y^2 < 1$ due to our domain U, therefore,

$$\left(\frac{3y^2}{1-y^2}\right)^{-\frac{\lambda}{2}} = (3y^2)^{-\frac{\lambda}{2}} \left(1 + (-\frac{\lambda}{2})y^2 + (-\frac{\lambda}{2} + \frac{\lambda}{4}(\frac{\lambda}{2} + 1))y^4 + (-\frac{\lambda}{2} + \frac{\lambda}{4}(\frac{\lambda}{2} + 1) - \frac{\lambda}{12}(\frac{\lambda}{2} + 1)(\frac{\lambda}{2} + 2))y^6 + \mathcal{O}(y^8))\right),$$

$$(35)$$

Note that the following is a Koopman eigenfunction, using $\lambda = -2$ and h(s) = 1,

$$\phi_{-2}(\mathbf{x}) = 3y^2 + 3y^4 + 3y^6 + 3y^8 + \mathcal{O}(y^{10}) \tag{36}$$

We can remove the $3y^4$ term by adding another Koopman eigenfunction, using $\lambda = -4$ and $h(s) = -\frac{1}{3}$,

$$\phi_{-4}(\mathbf{x}) = -\frac{1}{3}(3y^2)^2(1+2y^2+(2+-1(-2+1))y^4+\mathcal{O}(y^6)),$$

= $-3y^4-6y^6-9y^8+\mathcal{O}(y^{10})$ (37)

Following in a similar manner, we can remove the leading order remainder term from $\phi_{-2}(\mathbf{x}) + \phi_{-4}(\mathbf{x})$, which is $-3y^6$, via

$$\phi_{-6}(\mathbf{x}) = h(s)(3y^2)^6(1+3y^2+\mathcal{O}(y^4)),$$

= $h(s)(27y^6+81y^8+\mathcal{O}(y^{10})).$ (38)

Therefore, a choice of $h(s) = \frac{1}{9}$ will cancel out $-3y^6$. Following in a similar manner, we can remove the leading order remainder term from $\phi_{-2}(\mathbf{x}) + \phi_{-4}(\mathbf{x}) + \phi_{-6}(\mathbf{x})$, which is $3y^8$, and subsequently all higher order terms, since the leading order term of $\phi_{-2k}(\mathbf{x})$ is of order y^{2k} . Thus we can write the term $3y^2$ as the sum of an infinite series of Koopman eigenfunctions,

$$3y^2 = \sum_{k=1}^{\infty} \phi_{-2k}(\mathbf{x}),\tag{39}$$

where,

$$\phi_{-2k}(\mathbf{x}) = \left(-\frac{1}{3}\right)^{2(k-1)} \left(\frac{3y^2}{1-y^2}\right)^{-\frac{\kappa}{2}},\tag{40}$$

for integer $k \ge 1$. Defining $\phi_0(\mathbf{x})$ as -1, $s_1(\mathbf{x})$, the instantaneous attracting rate, can be written exclusively in terms of these Koopman eigenfunctions,

$$s_1(\mathbf{x}) = \sum_{k=0}^{\infty} \phi_{-2k}(\mathbf{x}).$$
(41)

We have shown that while certain special case vector fields have the property that the dominant eigenfunction is also the infinitesimal FTLEs, that is the instantaneous Lyapunov exponent (iLE), this is not the general scenario. However, when this occurs, this would be a strong relationship between the geometric theory and the theory of evolution operators. On the other hand, in a general scenario for a given vector field, if the corresponding eigenfunctions are dense in a space of a functions that includes the iLEs, then clearly the iLE can be written as a superposition of Koopman eigenfunctions, such as described by the example of (41). Thus the geometric theory can still be interpreted in terms of the spectral theory. In the intermediate scenario, homogeneous polynomials, (see Appendix B) offer an enticing class of problems with a general relationship. In some vector fields then, the ILE may be a finite sum of Koopman eigenfunctions.

6. General Two-Dimensional Vector Fields

Consider a general two-dimensional autonomous vector field of the form,

$$\begin{aligned} \dot{x} &= u(x, y), \\ \dot{y} &= v(x, y). \end{aligned} \tag{42}$$

where the right-hand-side functions u and v are as smooth as necessary in their arguments. The gradient matrix is given by (4) and the attraction and repulsion rates given by (6) and (7), respectively. We will focus on the repulsion rate, $s_2(x, y)$, but similar arguments can be applied equally to the attraction rate.

We will proceed by seeking the conditions under which $s_2(x, y)$ is also a Koopman eigenfunction for some non-trivial eigenvalue λ , which is,

$$u(x,y)\frac{\partial s_2}{\partial x}(x,y) + v(x,y)\frac{\partial s_2}{\partial y}(x,y) = \lambda s_2(x,y).$$
(43)

To simplify the calculation, we will consider only vector fields such that,

$$\frac{\partial u}{\partial y} = -\frac{\partial v}{\partial x},\tag{44}$$

which, in fluid terms, would mean the vector field has zero shear component of the strain rate [6], in which case the repulsion rate, s_2 , simplifies to,

$$s_2 = \frac{\partial u}{\partial x}.\tag{45}$$

with partial derivatives,

$$\frac{\partial s_2}{\partial x} = \frac{\partial^2 u}{\partial x^2}, \quad \frac{\partial s_2}{\partial y} = \frac{\partial^2 u}{\partial x \partial y}, \tag{46}$$

and so the condition for the repulsion rate to be a KEIG, (43), is the following condition on the vector field functions u and v,

$$u\frac{\partial^2 u}{\partial x^2} + v\frac{\partial^2 u}{\partial x \partial y} = \lambda \frac{\partial u}{\partial x},\tag{47}$$

where the (x, y) dependence of the vector field components is understood. Furthermore, under the assumption (44), the attraction rate, s_1 , also simplifies to,

$$s_1 = \frac{\partial v}{\partial y}.\tag{48}$$

with partial derivatives,

$$\frac{\partial s_1}{\partial x} = \frac{\partial^2 v}{\partial x \partial y}, \quad \frac{\partial s_1}{\partial y} = \frac{\partial^2 v}{\partial y^2}, \tag{49}$$

and so the condition for the attraction rate to be a KEIG is the following condition on the vector field functions u and v,

$$u\frac{\partial^2 v}{\partial x \partial y} + v\frac{\partial^2 v}{\partial y^2} = \lambda \frac{\partial v}{\partial y}.$$
(50)

7. Polynomial Vector Fields

It is not immediately obvious if (47) or (50) admit any solutions. We seek to construct solutions, if they exist. To simplify this search, we will look initially at a special class of vector fields, polynomial vector fields.

Adopting the common notation of the polynomial vector field literature (see, e.g., [32]), we let u(x, y) = P(x, y) and v(x, y) = Q(x, y) be polynomials of degree m. We consider a system of the form (42) with an equilibrium point which we may place at the origin,

$$\dot{x} = P_1(x, y) + P_2(x, y) + \dots + P_m(x, y),
\dot{y} = Q_1(x, y) + Q_2(x, y) + \dots + Q_m(x, y),$$
(51)

where $P_k(x, y)$ and $Q_k(x, y)$ are both members of R_k , the homogeneous polynomials of degree k (understood to be in the 2 variables x and y). The dimension of the vector space R_k is equal to the number of monomials of degree k in x and y, and is, $\dim(R_k) = k + 1$. The number of terms in (51) is therefore,

$$2\sum_{k=1}^{m} \dim(R_k) = m(m+3).$$
(52)

We will denote the polynomials in terms of monomials,

$$P_i = \sum_{j=0}^{i} a_{ij} x^{i-j} y^j, \quad Q_i = \sum_{j=0}^{i} b_{ij} x^{i-j} y^j, \tag{53}$$

where a_{ij} and b_{ij} are real scalar coefficients. For (51), the coefficients form a space of dimension m(m+3). Based on the nonlinear saddle flow example, we expect the vector fields which satisfy (47) or (50) will be some subspace of dimension d < m(m+3).

7.1. Quadratic vector fields

Consider (51) with m = 2,

$$P(x,y) = a_{10}x + a_{11}y + a_{20}x^2 + a_{21}xy + a_{22}y^2,$$

$$Q(x,y) = b_{10}x + b_{11}y + b_{20}x^2 + b_{21}xy + b_{22}y^2.$$
(54)

Our assumption (44) implies,

$$b_{10} = -a_{11}, b_{20} = -\frac{1}{2}a_{21}, b_{21} = -2a_{22}.$$
(55)

Therefore, the vector fields of interest are quadratic vector fields of the form,

$$P(x,y) = a_{10}x + a_{11}y + a_{20}x^2 + a_{21}xy + a_{22}y^2,$$

$$Q(x,y) = -a_{11}x + b_{11}y - \frac{1}{2}a_{21}x^2 - 2a_{22}xy + b_{22}y^2.$$
(56)

which is a 7-dimensional subspace of the original 10-dimensional space of quadratic vector fields. Furthermore, for this vector field, we have,

$$s_2 = \frac{\partial P}{\partial x} = a_{10} + 2a_{20}x + a_{21}y, \tag{57}$$

and,

$$\frac{\partial s_2}{\partial x} = \frac{\partial^2 P}{\partial x^2} = 2a_{20}, \quad \frac{\partial s_2}{\partial y} = \frac{\partial^2 P}{\partial x \partial y} = a_{21}.$$
(58)

Since s_2 has no second order terms, the left-hand-side of (47) must have all coefficients of second order terms identically zero, i.e.,

$$\underbrace{(2a_{20}^2 - \frac{1}{2}a_{21}^2)}_{\text{must be 0}} x^2 + \underbrace{(2a_{20}a_{21} - 2a_{21}a_{22})}_{\text{must be 0}} xy + \underbrace{(2a_{20}a_{22} + a_{21}b_{22})}_{\text{must be 0}} y^2 = 0 \quad (59)$$

This leads to three more algebraic conditions. Among them we choose,

$$a_{21} = 2a_{20},$$

$$a_{22} = a_{20},$$

$$b_{22} = -a_{20},$$

(60)

which reduces the space of possible vector fields to 4-dimensional.

The constant and linear terms of (47) provide the following algebraic conditions,

$$0 = \lambda a_{10},$$

$$2a_{20}(a_{10} - a_{11})x = \lambda 2a_{20}x,$$

$$2a_{20}(a_{11} + b_{11})y = \lambda 2a_{20}y.$$

(61)

This leads to conditions on a_{10} and a_{11} ,

$$a_{10} = 0,$$

$$a_{11} = -\lambda,$$

$$b_{11} = 2\lambda,$$

(62)

which further reduces the space of vector fields to only a 2-dimensional subspace with free parameters (λ, a_{20}) .

By construction, the repulsion rate is now a Koopman eigenfunction,

$$s_2(x,y) = 2a_{20}(x+y), (63)$$

with eigenvalue λ , where both λ and a_{20} are free parameters. The quadratic vector fields which this Koopman eigenfunction corresponds to is

$$P(x, y) = -\lambda y + a_{20}(x + y)^2,$$

$$Q(x, y) = \lambda x + 2\lambda y - a_{20}(x + y)^2.$$
(64)

where $(\lambda, a_{20}) \in \mathbb{R}^2$ are free parameters. Notice that the linear part of the vector field is skew-symmetric and that the quadratic terms in P and Q are opposite sign.

We note that while the repulsion rate $s_2 = \frac{\partial P}{\partial x}$ is a KEIG, there is no guarantee that the attraction rate $s_1 = \frac{\partial Q}{\partial y}$ will be.

7.2. Cubic vector fields

For polynomial vector fields of order m, the s_1 or s_2 fields will be polynomials of order m-1, since they are based on gradients of the vector field. Thus quadratic vector fields produced a linear s_2 above. By the definition of a instantaneous Lyapunov exponent structure (iLES) [6], we need a ridge of s_2 for a repelling iLES or a trench of s_2 for an attracting iLES. To have this, we need an s_1 or s_2 which is quadratic. Thus, we must consider polynomial vector fields of at least cubic order.

We perform the same procedure using the same assumption (44), but now for the attracting rate, s_1 , and for vector fields satisfying (50) which are homogeneous polynomials in x and y through order m = 3. We augment polynomial fields of the form (51) by allowing constant terms, $P_0 = a_{00}$ and $Q_0 = b_{00}$, which leads to m(m + 3) + 2 terms. Out of the 20-dimensional space of planar cubic vector fields, we follow an approach analogous to the quadratic example above, and obtain,

$$P(x,y) = a_{00} + a_{10}x + a_{11}y + a_{20}(x+y)^2 + a_{20}k(x+y)^3,$$

$$Q(x,y) = b_{00} - a_{11}x + b_{11}y - a_{20}(x+y)^2 - a_{20}k(x+y)^3.$$
(65)

where, assuming $k \neq 0$,

$$a_{00} = \frac{1}{6k} \left(a_{10} - \frac{a_{20}}{3k} \right) - b_{00},$$

$$a_{11} = \frac{1}{2} \left(a_{10} + \frac{a_{20}}{3k} \right),$$

$$b_{11} = -\frac{a_{20}}{3k},$$

(66)

where $(a_{10}, k, a_{20}, b_{00}) \in \mathbb{R}^4$ are free parameters. Notice that the linear part of the vector field is skew-symmetric and that the quadratic and cubic terms in P and Q are opposite sign.

For this cubic vector field, the attracting rate function,

$$s_1 = \frac{\partial Q}{\partial y} = -\frac{a_{20}}{3k} - 2a_{20}(x+y) - 3a_{20}k(x+y)^2, \tag{67}$$

is a Koopman eigenfunction with eigenvalue,

$$\lambda = a_{10} - \frac{a_{20}}{3k}.$$
 (68)

Because the attracting rate field is quadratic, it can potentially have a ridge. We re-write the vector field in terms of λ and $c = -2ka_{20}$,

$$P(x,y) = a_{00} + (\lambda - \frac{1}{6}\frac{c}{k^2})x + (\frac{1}{2}\lambda - \frac{1}{6}\frac{c}{k^2})y - \frac{1}{2}\frac{c}{k}(x+y)^2 - \frac{1}{2}c(x+y)^3,$$

$$Q(x,y) = (\frac{1}{6}\frac{\lambda}{k} - a_{00}) - (\frac{1}{2}\lambda - \frac{1}{6}\frac{c}{k^2})x + \frac{1}{6}\frac{c}{k^2}y + \frac{1}{2}\frac{c}{k}(x+y)^2 + \frac{1}{2}c(x+y)^3,$$

(69)

where $(\lambda, c, k, a_{00}) \in \mathbb{R}^4$ are free parameters. The attracting rate,

$$s_1 = \frac{1}{6}\frac{c}{k^2} + \frac{c}{k}(x+y) + \frac{3}{2}c(x+y)^2,$$
(70)

is a Koopman eigenfunction with eigenvalue λ for vector field (69).

7.3. Cubic vector field example

As an explicit example of (69), consider the following, where $(\lambda, c, k, a_{00}) = (2, \frac{2}{3}, -\frac{1}{3}, -2),$

$$\dot{x} = -2 + x + (x+y)^2 - \frac{1}{3}(x+y)^3,
\dot{y} = 1 + y - (x+y)^2 + \frac{1}{3}(x+y)^3.$$
(71)

The attracting rate for this vector field,

$$s_1 = 1 - 2(x+y) + (x+y)^2 = ((x+y) - 1)^2,$$
(72)

is a Koopman eigenfunction with eigenvalue $\lambda = 2$. We note that if we perform a linear transformation to new variables,

$$\begin{bmatrix} r \\ s \end{bmatrix} = T \begin{bmatrix} x \\ y \end{bmatrix} \quad \text{where} \quad T = \begin{bmatrix} 1 & 1 \\ -1 & 1 \end{bmatrix}, \tag{73}$$

we get a vector field that does not have the same symmetries,

$$\dot{r} = -1 + r,
\dot{s} = 3 + s - 2r^2 + \frac{2}{3}r^3.$$
(74)

but nonetheless has the same attracting rate,

$$s_1 = (r-1)^2, (75)$$

which is a Koopman eigenfunction of the new velocity field, with the same eigenvalue $\lambda = 2$.

7.4. Cubic vector field transformation to simplify

For general parameters, the same linear transformation T leads to the vector field (69) in the (r, s) variables as follows,

$$\dot{r} = \frac{1}{6} \frac{\lambda}{k} + \frac{1}{2} \lambda r, \dot{s} = \left(\frac{1}{6} \frac{\lambda}{k} - 2a_{00}\right) + \left(-\lambda + \frac{1}{3} \frac{c}{k^2}\right) r + \frac{1}{2} \lambda s + \frac{c}{k} r^2 + cr^3.$$
(76)

As the \dot{r} equation is uncoupled from s, it can be solved in closed form. For an initial condition r_0 at time t_0 , we have,

$$r(t) = \frac{1}{a} \left[(\bar{a} + ar_0)e^{a(t-t_0)} - \bar{a} \right]$$
(77)

where $a = \frac{1}{2}\lambda$ and $\bar{a} = \frac{1}{6}\frac{\lambda}{k}$. Therefore the *s* ODE can be considered a time-dependent ODE in 1D.

Notice that $\bar{r} = -\bar{a}/a = -\frac{1}{3k}$ is an invariant manifold, i.e., $\dot{r} = 0$ (and this is also the location of the attracting rate iLE ridge for $k = \pm \frac{1}{3}$).

It turns out we can transform the nonlinear ODE (76) into a form where it can be solved analytically. We translate the vector field so the new origin is the single equilibrium point of (76),

$$\bar{r} = -\frac{1}{3k}, \bar{s} = -\frac{2}{\lambda} \left(\frac{1}{2} \frac{\lambda}{k} - \frac{1}{27} \frac{c}{k^3} - 2a_{00} \right),$$
(78)

by defining,

$$\begin{aligned} x_1 &= r - \bar{r}, \\ x_2 &= s - \bar{s}, \end{aligned} \tag{79}$$

where the vector field in (x_1, x_2) is,

$$\dot{x}_{1} = \frac{\lambda}{2} x_{1},
\dot{x}_{2} = -\lambda x_{1} + \frac{\lambda}{2} x_{2} + c x_{1}^{3}.$$
(80)

Notice this transformed system depends on only 2 parameters, (λ, c) . Furthermore, the vector field (80) does not satisfy the simplifying assumption (44) which held in the original variables. We note that the origin of (80) is the only equilibrium point and is either a stable or unstable node, depending on whether λ is negative or positive, respectively.

The system has an s_1 field that is a KEIG, ϕ_{λ} , with eigenvalue λ ,

$$s_1 = -\frac{3}{2}cx_1^2. \tag{81}$$

which has a trench at $x_1 = 0$ for c < 0, which is a necessary condition for being an attracting iLES [6]. From (80), we see that the set $\{x_1 = 0\}$, the x_2 -axis, is also an invariant manifold. For $\lambda < 0$ ($\lambda > 0$), the x_2 -axis is the fastest direction along the stable (unstable) invariant manifold of the origin.

7.5. Properties of KEIGs of 2-dimensional cubic vector fields

We discuss some of the properties of KEIGs of cubic vector fields in two dimensions. The nonlinear ODE (80) is, nonetheless, in a form which admits Carleman linearization [33].

Augment the system with a third nonlinear variable, x_1^3 . Then we have a linear ODE,

$$\mathbf{y} = \begin{bmatrix} y_1 \\ y_2 \\ y_3 \end{bmatrix} = \begin{bmatrix} x_1 \\ x_2 \\ x_2^3 \end{bmatrix} \implies \begin{bmatrix} \dot{y}_1 \\ \dot{y}_2 \\ \dot{y}_3 \end{bmatrix} = \underbrace{\begin{bmatrix} \frac{\lambda}{2} & 0 & 0 \\ -\lambda & \frac{\lambda}{2} & c \\ 0 & 0 & \frac{3}{2}\lambda \end{bmatrix}}_{\mathbf{A}} \begin{bmatrix} y_1 \\ y_2 \\ y_3 \end{bmatrix}, \quad (82)$$

where the \mathbf{y} space can be interpreted as a three-dimensional Koopman observable vector space [34]. The linear ODE in \mathbf{y} admits an analytical solution,

$$\mathbf{y}(t) = e^{\mathbf{A}t}\mathbf{y}(0),\tag{83}$$

which implies $x_1(t) = e^{\lambda t/2} x_1(0)$.

Using s_1 in (81) as the observable function in (13), we can explicitly find that,

$$s_{1}(t) = -\frac{3}{2}cx_{1}(t)^{2},$$

= $e^{\lambda t} \left(-\frac{3}{2}cx_{1}(0)^{2}\right),$
= $(e^{\lambda})^{t}s_{1}(0),$ (84)

so following individual trajectories, the s_1 field at time t is the same as the s_1 field at the initial time 0 multiplied by a factor $(e^{\lambda})^t$ as we expect from an observable that is also a KEIG; see (14).

We show an example phase portrait for $(\lambda, c) = (-1, -1)$ in Figure 4. For

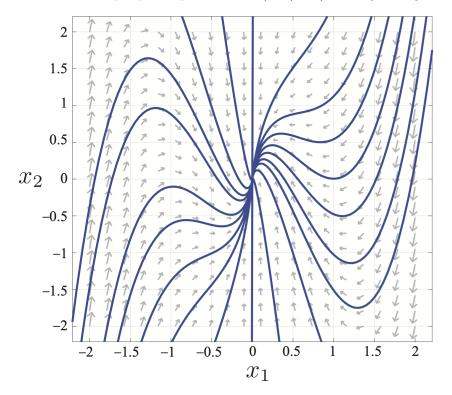


Figure 4: Phase portrait for vector field (80) in (x_1, x_2) coordinates for parameters $(\lambda, c) = (-1, -1)$. The attracting rate field for this vector field is also a Koopman eigenfunction (KEIG). The x_2 -axis $\{x_1 = 0\}$, as trench of the attracting rate field, is an attracting instantaneous Lyapunov exponent structure (iLES).

these parameters, the x_2 -axis, $\{x_1 = 0\}$, is an attracting iLES.

Note that s_1 is not unique as a Koopman eigenfunction with eigenvalue λ . We can verify that x_1 is itself a KEIG with eigenvalue $\frac{\lambda}{2}$, and due to the

theorem of [22], any power of x_1 is also a KEIG, in particular, x_1^2 is a KEIG with eigenvalue λ , as is γx_1^2 for any constant γ .

7.6. A family of polynomial vector fields with a KEIG attracting rate

Based on the form of (80), we can construct a family of vector fields which all have the attracting rate as a KEIG,

$$\dot{x}_1 = \frac{\lambda}{2} x_1, \dot{x}_2 = -\lambda x_1 + \frac{\lambda}{2} x_2 + c x_1^3 + c_4 x_1^4 + c_5 x_1^5 + \cdots$$
(85)

where we include in \dot{x}_2 only additional powers of x_1 , with additional parameters c_4 , c_5 , etc. The vector field (85) has the attracting rate,

$$s_1 = -\frac{1}{2} \left(3cx_1^2 + 4c_4 x_1^3 + 5c_5 x_1^4 + \cdots \right).$$
(86)

which is a KEIG with eigenvalue λ . As before, the x_2 -axis is (i) an attracting iLES for c < 0 and (ii) the fastest direction along the stable (unstable) invariant manifold of the origin for $\lambda < 0$ ($\lambda > 0$).

8. Conclusion

In the present work, we construct vector fields with the property that either the attracting rate or repulsion rate is a Koopman eigenfunction. We find that in 1 dimension, this is not possible, but in 2 dimensions, it is. We consider cubic 2-dimensional vector fields, and find a 2-parameter family of systems which have an attracting rate KEIG. It turns out that these systems, while nonlinear, have the unusual property that Carleman linearization truncates at finite order, allowing us to find the exact analytical solution of the flow map using linear methods. It is not obvious why the search for a vector field where the attracting rate is a KEIG would lead to this property.

The further investigation of vector fields which have attracting and repulsion rate fields as KEIGs is left as future work. Returning to the title question of this paper, "Is the finite-time Lyapunov exponent field a Koopman eigenfunction?" while the answer is yes in some special cases, in general, the answer is, no.

Acknowledgments

S.D.R. was supported in part by National Science Foundations grants 1821145 and 1922516, as well as the National Aeronautics and Space Administration under Grant No. 80NSSC20K1532 issued through the Interdisciplinary Research in Earth Science (IDS) and Biological Diversity programs. E.M.B. received funding from the Army Research Office (N68164-EG), ONR and also DARPA. We thank A.J. for a careful reading of this manuscript.

Appendices

A. Verification of the form of the Koopman eigenfunctions

Continuing from the discussion in section 5, we follow the prescription given by Bollt [22] for constructing Koopman eigenfunction using the explicit solution to the ODE, (27). We get that Koopman eigenfunctions are of the form,

$$\phi_{\lambda}(\mathbf{x}) = h\left(x\sqrt{\frac{3y^2}{1-y^2}}\right)\left(\frac{3y^2}{1-y^2}\right)^{-\frac{\lambda}{2}},$$

where $h : \mathbb{R} \to \mathbb{R}$, is any scalar function, h(s), of $s = x\sqrt{\frac{3y^2}{1-y^2}}$, and $\lambda \in \mathbb{C}$ is a constant. One can verify directly that a function of the form (33) satisfies the infinitesimal form of the eigenvalue equation,

$$\mathbf{v}(\mathbf{x}) \cdot \nabla \phi_{\lambda}(\mathbf{x}) = \lambda \phi_{\lambda}(\mathbf{x}),$$

We start by taking the partial derivatives of (33):

$$\frac{\partial}{\partial x}\phi_{\lambda}(\mathbf{x}) = h' \left(\frac{3y^2}{1-y^2}\right)^{-\frac{\lambda}{2}} \sqrt{\frac{3y^2}{1-y^2}},\tag{87}$$

and

$$\frac{\partial}{\partial y}\phi_{\lambda}(\mathbf{x}) = h'x_{2}^{1}\frac{1}{\sqrt{\frac{3y^{2}}{1-y^{2}}}}\left(\frac{3y^{2}}{1-y^{2}}\right)^{-\frac{\lambda}{2}}\frac{\partial}{\partial y}\left(\frac{3y^{2}}{1-y^{2}}\right)$$

$$+h\frac{\lambda}{2}\frac{1}{\left(\frac{3y^{2}}{1-y^{2}}\right)}\left(\frac{3y^{2}}{1-y^{2}}\right)^{-\frac{\lambda}{2}}\frac{\partial}{\partial y}\left(\frac{3y^{2}}{1-y^{2}}\right)$$
(88)

Now take the dot product of the gradient,

$$\nabla \phi_{\lambda}(\mathbf{x}) = \left(\frac{\partial}{\partial x} \phi_{\lambda}(\mathbf{x}), \frac{\partial}{\partial y} \phi_{\lambda}(\mathbf{x}) \right),$$

with $\mathbf{v}(\mathbf{x})$ from (26).

$$\mathbf{v}(\mathbf{x}) \cdot \nabla \phi_{\lambda}(\mathbf{x}) = h' x \left(\frac{3y^2}{1-y^2}\right)^{-\frac{\lambda}{2}} \sqrt{\frac{3y^2}{1-y^2}} + h' x \frac{1}{2} \frac{1}{\sqrt{\frac{3y^2}{1-y^2}}} \left(\frac{3y^2}{1-y^2}\right)^{-\frac{\lambda}{2}} \frac{\partial}{\partial y} \left(\frac{3y^2}{1-y^2}\right) (-y+y^3) \quad (89)$$
$$-h \frac{\lambda}{2} \frac{1}{\left(\frac{3y^2}{1-y^2}\right)} \left(\frac{3y^2}{1-y^2}\right)^{-\frac{\lambda}{2}} \frac{\partial}{\partial y} \left(\frac{3y^2}{1-y^2}\right) (-y+y^3)$$

Now, note that,

$$\frac{1}{2} \frac{1}{\sqrt{\frac{3y^2}{1-y^2}}} \frac{\partial}{\partial y} \left(\frac{3y^2}{1-y^2}\right) (-y+y^3) = \frac{1}{2} \sqrt{\frac{1-y^2}{3y^2}} \frac{6y}{(1-y^2)^2} (-y+y^3)$$
$$= \frac{\sqrt{3}(-y)}{(1-y^2)^{\frac{3}{2}}} (1-y^2)$$
$$= -\sqrt{\frac{3y^2}{1-y^2}}$$
(90)

Therefore, the first two terms of (89) cancel out. The remaining term is,

$$-h\left(\frac{3y^2}{1-y^2}\right)^{-\frac{\lambda}{2}}\frac{\lambda}{2}\frac{(1-y^2)}{3y^2}\frac{6y}{(1-y^2)^2}(-y)(1-y^2) = \lambda h\left(\frac{3y^2}{1-y^2}\right)^{-\frac{\lambda}{2}}, \quad (91)$$
$$= \lambda\phi_\lambda(\mathbf{x}),$$

We have therefore verified that the Koopman eigenfunctions of the nonlinear saddle, (26), are of the form (33).

B. Arbitrary functions $g(\mathbf{x})$ can be written as an infinite series of Koopman eigenfunctions

For the nonlinear saddle system in section 5, let $h(s) = s^n$, then,

$$\phi_{n,\lambda}(\mathbf{x}) = h\left(x\sqrt{\frac{3y^2}{1-y^2}}\right) \left(\frac{3y^2}{1-y^2}\right)^{-\frac{\lambda}{2}}, = \left(x\sqrt{\frac{3y^2}{1-y^2}}\right)^n \left(\frac{3y^2}{1-y^2}\right)^{-\frac{\lambda}{2}}, = x^n \left(\frac{3y^2}{1-y^2}\right)^{\frac{n-\lambda}{2}},$$
(92)

So,

$$\begin{aligned}
\phi_{1,1}(\mathbf{x}) &= x, \\
\phi_{2,2}(\mathbf{x}) &= x^{2}, \\
\phi_{n,n}(\mathbf{x}) &= x^{n}, \\
\phi_{1,0}(\mathbf{x}) &= xy\sqrt{\frac{3}{1-y^{2}}}, \\
\phi_{2,1}(\mathbf{x}) &= x^{2}y\sqrt{\frac{3}{1-y^{2}}}, \\
\phi_{2,0}(\mathbf{x}) &= x^{2}y^{2}\left(\frac{3}{1-y^{2}}\right), \\
\phi_{0,-1}(\mathbf{x}) &= y\sqrt{\frac{3}{1-y^{2}}}, \\
&= \sqrt{3}y(1+y^{2}+y^{4}+y^{6}+\mathcal{O}(y^{8}))^{\frac{1}{2}}, \\
&= \sqrt{3}y(1+\frac{1}{2}y^{2}-\frac{1}{8}y^{4}+\frac{1}{16}y^{6}+\mathcal{O}(y^{8})), \\
\phi_{0,-3}(\mathbf{x}) &= y^{3}\left(\frac{3}{1-y^{2}}\right)^{\frac{3}{2}}, \\
&= (3)^{\frac{3}{2}}y^{3}(1+y^{2}+y^{4}+y^{6}+\mathcal{O}(y^{8}))^{\frac{3}{2}}, \\
&= (3)^{\frac{3}{2}}y^{3}(1+\frac{3}{2}y^{2}+\frac{3}{8}y^{4}-\frac{1}{16}y^{6}+\mathcal{O}(y^{8})),
\end{aligned}$$
(93)

So y is an infinite series of Koopman eigenfunctions,

$$y = (3)^{-\frac{1}{2}}\phi_{0,-1}(\mathbf{x}) - 2(3)^{-\frac{3}{2}}\phi_{0,-3}(\mathbf{x}) + \frac{25}{8}(3)^{-\frac{5}{2}}\phi_{0,-5}(\mathbf{x}) + \cdots$$
(94)

In a similar way, we can write y^n for an integer n which is either even or odd, as an infinite series of Koopman eigenfunctions, and the same for $x^n y^m$. So any function $g(\mathbf{x})$ which is a homogeneous polynomial of order $n \in \mathbb{Z}$ in x and y can be written in terms of an infinite series of Koopman eigenfunctions. This means any function which admits a Taylor series expansion can be written in terms of an infinite series of Koopman eigenfunctions.

References

- G. Haller and G. Yuan. Lagrangian coherent structures and mixing in two-dimensional turbulence. *Physica D*, 147:352–370, 2000.
- [2] Shawn C Shadden, Francois Lekien, and Jerrold E Marsden. Definition and properties of Lagrangian coherent structures from finite-time Lyapunov exponents in two-dimensional aperiodic flows. *Physica D: Nonlinear Phenomena*, 212(3):271–304, 2005.
- [3] G Haller. Lagrangian coherent structures. Annual Review of Fluid Mechanics, 47:137–162, 2015.
- [4] Francois Lekien and Shane D Ross. The computation of finite-time Lyapunov exponents on unstructured meshes and for non-Euclidean manifolds. *Chaos: An Interdisciplinary Journal of Nonlinear Science*, 20(1): 017505, 2010.
- [5] Mattia Serra and George Haller. Objective Eulerian coherent structures. *Chaos: An Interdisciplinary Journal of Nonlinear Science*, 26(5):053110, 2016.
- [6] Peter J. Nolan, Mattia Serra, and Shane D. Ross. Finite-time Lyapunov exponents in the instantaneous limit and material transport. *Nonlinear Dynamics*, 100:3825-3852, 2020.
- [7] Peter J Nolan, James Pinto, Javier González-Rocha, Anders Jensen, Christina Vezzi, Sean Bailey, Gijs de Boer, Constantin Diehl, Roger Laurence, Craig Powers, Shane D Ross, and David G Schmale III. Coordinated unmanned aircraft system (UAS) and ground-based weather measurements to predict Lagrangian coherent structures (LCSs). Sensors, 18(12):4448, 2018.
- [8] Steven L Brunton and Clarence W Rowley. Fast computation of FTLE fields for unsteady flows: a comparison of methods. *Chaos: An Interdisciplinary Journal of Nonlinear Science*, 20(1):017503, 2010.
- [9] Irina I Rypina, SE Scott, Lawrence J Pratt, and Michael G Brown. Investigating the connection between complexity of isolated trajectories and Lagrangian coherent structures. *Nonlinear Processes in Geophysics*, 2011.

- [10] L. J. Pratt, I. I. Rypina, T. M. Özgökmen, P. Wang, H. Childs, and Y. Bebieva. Chaotic advection in a steady, three-dimensional, Ekmandriven eddy. J. Fluid Mech., 738:143–183, 2014.
- [11] Francois Lekien, Shawn C Shadden, and Jerrold E Marsden. Lagrangian coherent structures in n-dimensional systems. *Journal of Mathematical Physics*, 48(6):065404, 2007.
- [12] Marko Budišić, Ryan Mohr, and Igor Mezić. Applied Koopmanism. Chaos: An Interdisciplinary Journal of Nonlinear Science, 22(4):047510, 2012.
- [13] J Nathan Kutz, Steven L Brunton, Bingni W Brunton, and Joshua L Proctor. Dynamic mode decomposition: data-driven modeling of complex systems. SIAM, 2016.
- [14] Yueheng Lan and Igor Mezić. Linearization in the large of nonlinear systems and koopman operator spectrum. *Physica D: Nonlinear Phenomena*, 242(1):42–53, 2013.
- [15] Igor Mezić. Analysis of fluid flows via spectral properties of the Koopman operator. Annual Review of Fluid Mechanics, 45:357–378, 2013.
- [16] Igor Mezić. Spectral properties of dynamical systems, model reduction and decompositions. Nonlinear Dynamics, 41(1-3):309–325, 2005.
- [17] Igor Mezic. Spectrum of the Koopman operator, spectral expansions in functional spaces, and state space geometry. *Journal of Nonlinear Science*, 30:2091–2145, 2020.
- [18] Bernard O Koopman. Hamiltonian systems and transformation in Hilbert space. Proceedings of the National Academy of Sciences, 17 (5):315, 1931.
- [19] Predrag Cvitanovic, Roberto Artuso, Ronnie Mainieri, Gregor Tanner, Gábor Vattay, Niall Whelan, and Andreas Wirzba. Chaos: classical and quantum. *ChaosBook.org (Niels Bohr Institute, Copenhagen 2005)*, 69, 2005.
- [20] Pierre Gaspard. Chaos, Scattering and Statistical Mechanics, volume 9. Cambridge University Press, 2005.

- [21] Alexandre Mauroy and Igor Mezić. Global stability analysis using the eigenfunctions of the Koopman operator. *IEEE Transactions on Automatic Control*, 61(11):3356–3369, 2016.
- [22] Erik M Bollt. Geometric considerations of a good dictionary for Koopman analysis of dynamical systems: Cardinality, "primary eigenfunction", and efficient representation. *Communications in Nonlinear Science and Numerical Simulation*, 100:105833, 2021.
- [23] Milan Korda and Igor Mezić. Optimal construction of Koopman eigenfunctions for prediction and control. *IEEE Transactions on Automatic Control*, 65(12):5114–5129, 2020.
- [24] Peter J. Schmid. Dynamic mode decomposition of numerical and experimental data. *Journal of Fluid Mechanics*, 656:5–28, 2010. doi: 10.1017/s0022112010001217.
- [25] Matthew O. Williams, Ioannis G. Kevrekidis, and Clarence W. Rowley. A Data-Driven Approximation of the Koopman Operator: Extending Dynamic Mode Decomposition. J. Nonlinear Sci., 25(6):1307–1346, 6 2015. ISSN 1432-1467. doi: 10.1007/s00332-015-9258-5.
- [26] Matthew O. Williams, Clarence W. Rowley, Igor Mezić, and Ioannis G. Kevrekidis. Data fusion via intrinsic dynamic variables: An application of data-driven Koopman spectral analysis. *EPL (Europhysics Letters)*, 109(4), 2 2015. ISSN 1286-4854. doi: 10.1209/0295-5075/109/40007.
- [27] Qianxiao Li, Felix Dietrich, Erik M Bollt, and Ioannis G Kevrekidis. Extended dynamic mode decomposition with dictionary learning: A data-driven adaptive spectral decomposition of the Koopman operator. Chaos: An Interdisciplinary Journal of Nonlinear Science, 27(10): 103111, 2017.
- [28] Andrzej Lasota and Michael C Mackey. Chaos, Fractals, and Noise: Stochastic Aspects of Dynamics, volume 97. Springer Science & Business Media, 2013.
- [29] Erik M Bollt and Naratip Santitissadeekorn. Applied and Computational Measurable Dynamics. SIAM, 2013.

- [30] Erik M Bollt, Qianxiao Li, Felix Dietrich, and Ioannis Kevrekidis. On matching, and even rectifying, dynamical systems through koopman operator eigenfunctions. SIAM Journal on Applied Dynamical Systems, 17 (2):1925–1960, 2018.
- [31] Fritz John. Partial Differential Equations. Springer, 1975.
- [32] Dana Schlomiuk. Algebraic and geometric aspects of the theory of polynomial vector fields. In *Bifurcations and periodic orbits of vector fields*, pages 429–467. Springer, 1993.
- [33] T. Carleman. Applications de la théore des équations intégral singulières aux équations différentielles de la dynamique. T. Ark. Mat. Astron. Fys., 22B(7):1–7, 1932.
- [34] Steven L Brunton and J Nathan Kutz. Data-Driven Science and Engineering: Machine Learning, Dynamical Systems, and Control. Cambridge University Press, 2019.