# Analysis of Strongly Non-linear Oscillators by He's Improved Amplitude-Frequency Formulation

# R. Azami, D. D. Ganji<sup>1</sup>, A. G. Davodi, H. Babazadeh

Department of Mechanical, Electrical and Civil Engineering, Babol University of Technology, Babol, Iran

#### Abstract

In this work, we implement a relatively new analytical technique, the Improved Amplitude-Frequency Formulation (IAFF) method, approach for solving accurate approximate analytical solutions for strong nonlinear oscillators, which may contain high nonlinear terms.

This method can be used to obtain analytic and approximate solutions of different types of fractional differential equations applied in engineering mathematics. The solutions obtained are compared with those obtained by the Harmonic balance method (HBM) and Exact method, showing excellent agreement. We find that these attained solutions are not only with high degree of accuracy, but also uniformly valid in the whole solution domain which are so simple-to-do and effective.

**Keywords**: Nonlinear oscillation, Improved Amplitude-frequency Formulation, period, exact solution, Harmonic balance method, fractional differential equation

#### 1. Introduction

We all know nonlinear functions are crucial points in engineering problems, so solving these equations are in the circle of most scientists and engineers' priority and requirements. Traditional perturbation methods which were methods for solving nonlinear equations have many shortcomings and they are not valid for strongly nonlinear equations. To overcome the shortcomings, many new techniques have appeared in open literature, such as, Delta-perturbation method [1, 2], Variational Iteration method (VIM) [3-7], Homotopy Perturbation method (HPM) [10-18], Bookkeeping Parameter Perturbation method [19], He's Energy Balance method (EBM) [20-21] and the Improved Amplitude-frequency Formulation (IAFF) [22] and other methods for different problems [29- 36]. In IAFF method the angular frequency can be readily obtained. The results are valid not only for weakly nonlinear systems, but also for strongly nonlinear ones.

#### 2. Basic Idea of Improved Amplitude-frequency Formulation

We consider a generalized nonlinear oscillator in the form:

$$u'' + f(u) = 0, \ u(0) = A, \quad u'(0) = 0.$$
 (1)

We use two following trial functions:

<sup>&</sup>lt;sup>1</sup> Corresponding author:

E-mail: ddg davood@yahoo.com, Tel.: +98 111 3234205 (D.D. Ganji)

$$u_1(t) = A \cos \omega_1 t \tag{2}$$

and

$$u_2(t) = A\cos\omega_2 t \tag{3}$$

The residuals are

$$\mathbf{R}_{1}(\mathbf{t}) = -A\cos\omega_{1}t + f(\cos\omega_{1}t) \tag{4}$$

and

$$\mathbf{R}_{2}(\omega t) = -A \,\omega_{2}^{2} \cos \omega_{2} t + f(\cos \omega_{2} t)$$
(5)
The original Frequency amplitude formulation mode [22, 26]:

The original Frequency-amplitude formulation reads [23-26]:

$$\omega^{2} = \frac{\omega_{1}^{2} \mathbf{R}_{2} - \omega_{2}^{2} \mathbf{R}_{1}}{\mathbf{R}_{2} - \mathbf{R}_{1}}$$
(6)

He used the following formulation [23-26] and Geng and Cai improved the formulation by choosing another location point [27].

$$\omega^{2} = \frac{\omega_{1}^{2} R_{2}(\omega_{2}t=0) - \omega_{2}^{2} R_{1}(\omega_{1}t=0)}{R_{2} - R_{1}}$$
(7)

This is the improved form by Geng and Cai.

$$\omega^{2} = \frac{\omega_{1}^{2} \mathbf{R}_{2} (\omega_{2} t = \pi/3) - \omega_{2}^{2} \mathbf{R}_{1} (\omega_{1} t = \pi/3)}{\mathbf{R}_{2} - \mathbf{R}_{1}}$$
(8)

The point is:  $\cos \omega_1 t = \cos \omega_2 t = k$ 

Substituting the obtained  $\omega$  in to  $u(t) = A\cos \omega t$ , we can obtain the constant k in  $\omega^2$  equation in order to have the frequency without irrelevant parameter.

To improve its accuracy, we can use the following trial function when they are required.

$$u_1(t) = \sum_{i=1}^m A_i \cos \omega_i t \quad and \quad u_2(t) = \sum_{i=1}^m A_i \cos ?_i t$$
or
$$(9)$$

$$u_{1}(t) = \frac{\sum_{i=1}^{m} A_{i} \cos \omega_{i} t}{\sum_{j=1}^{n} B_{j} \cos \omega_{j} t} \quad and \quad u_{2}(t) = \frac{\sum_{i=1}^{m} A_{i} \cos \gamma_{i} t}{\sum_{j=1}^{n} B_{j} \cos \gamma_{i} t}$$
(10)

But in most cases because of the sufficient accuracy trial functions are as follow and just the first term:

$$u_1(t) = A\cos(t) \text{ and } u_2(t) = A\cos(\omega t) + (A-a)\cos(3\omega t)$$
And
$$(11)$$

$$u_1(t) = A\cos t \quad and \quad u_2(t) = \frac{A(1+c)\cos \omega t}{1+c\cos 2\omega t}$$
(12)

Where a and c are unknown constants. In addition we can set  $\cos t = k$  in  $u_1$  and  $\cos \omega t = k$  in

 $u_2$  .

## 3. Application

To show the efficiency and accuracy of the method, in the following we solve some examples by IAFF and compare the results with those of HBM and Exact methods.

## **3.1. Example 1**:

Consider the motion of a particle of mass m attached to the center of a stretched elastic wire [37] of coefficient of stiffness equal to k. The length of elastic wire when any force is applied to it is 2a. We assume that the movement of particle is one-dimensional and this is constrained to move only in the horizontal x direction.

As we can see in Fig. 1, ends of wire are fixed a distance 2d a part. Length d can be major or equal to a. If d = a, the wire is not stretched for x = 0, and there is no tension in each part of it. However, if d > a the wire is stretched for x = 0, and the tension in each part of the wire is k(d-a). The equation of motion is given by the following nonlinear differential equation [38]:

$$m\frac{d^2x}{dt^2} + 2kx - \frac{2kax}{\sqrt{d^2 + x^2}} = 0$$
(13)

With initial conditions:

$$x(0) = A$$
 ,  $\frac{dx}{dt}(0) = 0$  (14)

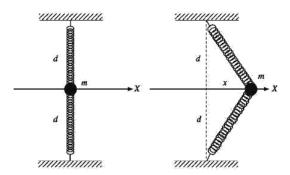


Figure 1: Mass attached to a stretched wire.

*u* and *t* can be constructed as follows:

$$u = dx \quad , t = \sqrt{\frac{2k}{m}} \tag{15}$$

And:

$$\frac{d^{2}u}{dt^{2}} + u - \frac{\lambda u}{\sqrt{1 + u^{2}}} = 0 \quad , 0 < \lambda \le 1$$
(16)

With initial conditions:

$$u(0) = A$$
 ,  $\frac{du}{dt}(0) = 0$  (17)

For small values of A we can write:

$$\frac{1}{\sqrt{1+u^2}} = \left(1 - \frac{1}{2}u^2\right)$$
(18)

We can write Eq. (16) in the form of:

$$u'' + (1 - \lambda)u + \frac{1}{2}\lambda u^{3} = 0, \quad u(0) = A, u'(0) = 0$$
<sup>(19)</sup>

With initial conditions of:

$$u(0) = A, u'(0) = 0.$$
<sup>(20)</sup>

The main equation and its conditions are:

$$u_1(t) = A\cos t \tag{21}$$

and

$$u_2(t) = A\cos 2t \tag{22}$$

Considering  $u_1(t) = u_1(t) = A \cos t = A \cos 2t = k$ , the residual equations are, respectively:

$$\mathbf{R}_{1}(\mathbf{t}) = -\lambda \mathbf{A} \, \mathbf{k} + \frac{1}{2} \, \lambda \mathbf{A}^{3} \mathbf{k}^{3} \tag{23}$$

and

$$\mathbf{R}_{2}(2\mathbf{t}) = -3\mathbf{A}\mathbf{k} - \lambda\mathbf{A}\mathbf{k} + \frac{1}{2}\lambda\mathbf{A}^{3}\mathbf{k}^{3}$$
<sup>(24)</sup>

Considering to  $\cos \omega_1 t = \cos \omega_2 t = k$ , we have:

$$\omega^{2} = \frac{\omega_{1}^{2} R_{2} - \omega_{2}^{2} R_{1}}{R_{2} - R_{1}} = 1 - \lambda + \frac{1}{2} \lambda A^{2} k^{2}$$
(25)

$$\omega = \sqrt{1 - \lambda + \frac{1}{2}\lambda A^2 k^2} \tag{26}$$

We can rewrite  $u(t) = A \cos \omega t$ , in the form:

$$u(t) = A\cos\left[\sqrt{1 - \lambda + \frac{1}{2}\lambda A^2 k^2}t\right]$$
(27)

In view of the approximate solution, we can rewrite the main equation in the form:

$$u'' + \left( (1 - \lambda) + \frac{1}{2} \lambda A^2 k^2 \right) u = \frac{1}{2} \lambda A^2 k^2 u - \frac{1}{2} \lambda u^3$$
(28)

If by any chance  $u(t) = A\cos\left[\sqrt{1 - \lambda + \frac{1}{2}\lambda A^2 k^2}t\right]$  is the exact solution, then the right side of Eq.

(28) is vanishing completely. Considering to our approach which is just an approximation one, we set:

$$B = \int_0^{T/4} \left( \frac{1}{2} \lambda A^2 k^2 u - \frac{1}{2} \lambda u^3 \right) \cos \omega t \, dt = 0, \quad T = \frac{2\pi}{\omega}.$$
<sup>(29)</sup>

$$B_{1} = \int_{0}^{T/4} \left( \frac{1}{2} \lambda A^{2} k^{2} A \cos \omega t \right) \cos \omega t \, dt = \frac{1}{2} \lambda A^{3} k^{2} \frac{\pi}{4}$$
(30)

$$B_2 = \int_0^{T/4} \left( -\frac{1}{2} \lambda (A \cos \omega t)^3 \right) \cos \omega t \, dt = -\frac{1}{2} \lambda A^3 \frac{3\pi}{16}$$
(31)

$$B = B_1 + B_2 \quad \to \quad \frac{1}{2} \lambda A^3 k^2 \frac{\pi}{4} - \frac{1}{2} \lambda A^3 \frac{3\pi}{16} = 0 \tag{32}$$

Solving and simplifying Eq. (32), we have:

$$k^2 = \frac{3}{4} \tag{33}$$

So

$$\omega = \sqrt{1 - \lambda + \frac{3}{8}\lambda A^2} \tag{34}$$

In order to compare with other methods, we brought Beléndez obtained Harmonic balance solutions for this example [38]:

$$\omega_{HBM} = \sqrt{1 - \frac{\lambda}{\sqrt{f(A)}}}, \sqrt{f(A)} = 1 + \frac{3}{4}A^2 + \frac{3}{64}A^4 + \frac{16}{512}A^6 + \dots$$
(35)

Figure 2 shows Comparison of the Harmonic balance solution with the Improved Amplitudefrequency Formulation when we substitute A = 0.3.

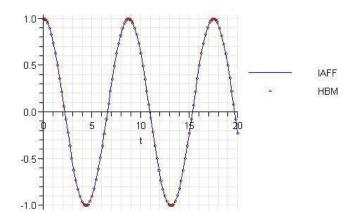


Figure 2: comparison of IAFF and HBM for (A=0.3).

Table1: For a constant  $\lambda = 0.5$  the table shows the comparison of IAFF result with HBM results.

Α	Юнвм	ØIAFF	
0.02	0.7072	0.70715	
0.04	0.7073	0.70731	
0.1	0.7084	0.70843	
0.16	0.7104	0.71049	
0.2	0.7123	0.71239	
0.3	0.71833	0.71894	
0.4	0.72616	0.72801	
0.5	0.73531	0.73950	
0.6	0.74531	0.75332	
0.7	0.75573	0.76933	
0.8	0.76632	0.7874	

# 3.2. Example 2

This example corresponds to the following oscillator:

$$u'' + u^{\frac{3}{4}} = 0 \tag{36}$$

With initial conditions of:

$$u(0) = A, u'(0) = 0.$$
<sup>(37)</sup>

The main equation and its conditions are:

$$u_1(t) = A\cos t \tag{38}$$

and

$$u_2(t) = A\cos 2t \tag{39}$$

Considering  $u_1(t) = u_1(t) = A \cos t = A \cos 2t = k$ , the residual equations are, respectively:

$$\mathbf{R}_{1}(\mathbf{t}) = -A\,k + A^{\frac{3}{4}}\,k^{\frac{3}{4}} \tag{40}$$

and

$$R_{2}(2t) = -4Ak + A^{\frac{3}{4}}k^{\frac{3}{4}}$$
(41)

Considering to  $\cos \omega_1 t = \cos \omega_2 t = k$ , we have:

$$\omega^{2} = \frac{\omega_{1}^{2} R_{2} - \omega_{2}^{2} R_{1}}{R_{2} - R_{1}} = \frac{1}{A^{\frac{1}{4}} k^{\frac{1}{4}}}$$
(42)

$$\omega = \frac{1}{A^{\frac{1}{2}}k^{\frac{1}{2}}}$$
(43)

We can rewrite  $u(t) = A \cos \omega t$ , in the form:

$$u(t) = A\cos\left[\left(A^{\frac{-1}{2}}k^{\frac{-1}{2}}\right)t\right]$$
(44)

In view of the approximate solution, we can rewrite the main equation in the form:

$$u'' + \frac{1}{A^{\frac{1}{4}}k^{\frac{1}{4}}}u = \frac{1}{A^{\frac{1}{4}}k^{\frac{1}{4}}}u - u^{\frac{3}{4}}$$
(45)

If by any chance Eq. (44) is the exact solution, then the right side of Eq. (45) is vanishing completely. Considering to our approach which is just an approximation one, we set:

$$B = \int_0^{T/4} \left( \frac{1}{A^{\frac{1}{4}} k^{\frac{1}{4}}} u - u^{\frac{3}{4}} \right) \cos \omega t \, dt = 0, \quad T = \frac{2\pi}{\omega}.$$
(46)

$$B_{1} = \int_{0}^{T/4} \left( \frac{1}{A^{\frac{1}{4}}k^{\frac{1}{4}}} A \cos \omega t \right) \cos \omega t \, dt = A^{\frac{3}{4}}k^{-\frac{1}{4}}\frac{\pi}{4}$$
(47)

$$B_{2} = \int_{0}^{T/4} \left( -\left(A\cos \omega t\right)^{\frac{3}{4}} \right) \cos \omega t \, dt = -A^{\frac{3}{4}} \frac{\frac{3}{14}\pi^{\frac{3}{2}} \csc\left(\frac{3\pi}{8}\right)}{\Gamma\left(\frac{5}{8}\right)\Gamma(\frac{7}{8})}$$
(48)

$$B = B_1 + B_2 \quad \to \quad A^{\frac{3}{4}} k^{-\frac{1}{4}} \frac{\pi}{4} - A^{\frac{3}{4}} \frac{\frac{3}{14} \pi^{\frac{3}{2}} \csc\left(\frac{3\pi}{8}\right)}{\Gamma\left(\frac{5}{8}\right) \Gamma\left(\frac{7}{8}\right)} = 0 \tag{49}$$

Solving and simplifying Eq. (41), we have:

$$k = \left(\frac{\Gamma\left(\frac{5}{8}\right)\Gamma\left(\frac{7}{8}\right)}{\frac{12}{14}\pi^{\frac{1}{2}}\csc\left(\frac{3\pi}{8}\right)}\right) = 0.9505641275 \rightarrow k \cong 0.95 \rightarrow k^{\frac{1}{2}} = 0.97$$
(50)

So

$$\omega = \frac{1}{A^{\frac{1}{2}}k^{\frac{1}{2}}} = \frac{1}{0.97A^{\frac{1}{2}}} = \frac{1.030927}{A^{\frac{1}{2}}}$$
(51)

For A = 1, we obtain  $\omega_{LAFF} = 1.030927$ , in comparison with exact solution  $\omega_{ex} = 1.024957$  [39], and the error is just 0.57%. In this example we can obtain the frequency for different values of amplitude.

Figure 3 shows comparison of IAFF frequency with exact frequency when A = 1.

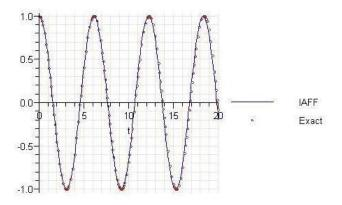


Figure 3: Comparison of IAFF frequency with exact frequency (A = 1).

# 3.3. Example 3

Consider the following nonlinear oscillator with discontinuities [40,41]:

$$u'' + u + \varepsilon u^2 sgn(u) + u^3 = 0$$
<sup>(52)</sup>

Where sgn(u) is the sign function, the result equals to +1 if u>0, 0 if u = 0 and -1 if u<0. With initial conditions of:

$$u(0) = A, u'(0) = 0$$
<sup>(53)</sup>

The main equations are:

$$u_1(t) = A\cos t \tag{54}$$

And

$$u_2(t) = A\cos 2t \tag{55}$$

If u > 0:

$$u'' + u + \varepsilon u^2 + u^3 = 0 (56)$$

Respectively the residual equations are:

$$\mathbf{R}_{1}(\mathbf{t}) = -A\cos t + A\cos t + \varepsilon \mathbf{A}^{2}\cos^{2} t + \mathbf{A}^{3}\cos^{3} t$$
(57)

And

$$\mathbf{R}_{2}(2t) = -4A\cos 2t + A\cos 2t + \varepsilon \mathbf{A}^{2}\cos^{2} 2t + \mathbf{A}^{3}\cos^{3} 2t$$
(58)

Considering to  $\cos \omega_1 t = \cos \omega_2 t = k$ , we have:

$$\omega^{2} = \frac{\omega_{1}^{2} \mathbf{R}_{2} - \omega_{2}^{2} \mathbf{R}_{1}}{\mathbf{R}_{2} - \mathbf{R}_{1}} = 1 + \varepsilon \mathbf{A}k + \mathbf{A}^{2}k^{2} \rightarrow \omega = \sqrt{1 + \varepsilon \mathbf{A}k + \mathbf{A}^{2}k^{2}}$$
(59)

We can rewrite  $u(t) = A \cos \omega t$  in the form:

$$u(t) = A\cos\left[\left(1 + \varepsilon Ak + A^2 k^2\right)^{\frac{1}{2}} t\right]$$
(60)

In view of the approximate solution, we can rewrite the main equation in the form:

$$u'' + \left(1 + \varepsilon Ak + A^2 k^2\right) u = -\varepsilon u^2 - u^3 + \varepsilon Aku + A^2 k^2 u$$
(61)

If by any chance Eq. (60) is the exact solution, then the right side of Eq. (61) is vanishing completely. Considering to our approach which is just an approximation one, we set:

$$B = \int_0^{T/4} (-\varepsilon u^2 - u^3 + \varepsilon A k u + A^2 k^2 u) \cos \omega t \, dt = 0, \quad T = \frac{2\pi}{\omega}.$$
 (62)

$$\rightarrow -\varepsilon \frac{A^2}{6} - \frac{3\pi}{16} A^3 + A \frac{\pi}{4} \left( \varepsilon A k + A^2 k^2 \right) = 0$$
(63)

Solving Eq. (63), we have:

$$k = \frac{-\pi\varepsilon \mp \sqrt{(\pi\varepsilon)^2 + 4A\pi(\frac{2}{3}\varepsilon + \frac{3}{4}A\pi)}}{2A\pi}$$
(64)

$$\omega = \sqrt{1 + \varepsilon Ak + A^2 k^2}$$
(65)

If u > 0:

 $u'' + u - \varepsilon u^2 + u^3 = 0 \tag{66}$ 

Respectively the residual equations are:

$$\mathbf{R}_{1}(\mathbf{t}) = -A\cos t + A\cos t - \varepsilon \mathbf{A}^{2}\cos^{2} t + \mathbf{A}^{3}\cos^{3} t$$
And
$$(67)$$

$$R_{2}(t) = -4A\cos 2t + A\cos 2t - \varepsilon A^{2}\cos^{2} 2t + A^{3}\cos^{3} 2t$$
(68)

Considering to  $\cos \omega_1 t = \cos \omega_2 t = k$ , we have:

$$\omega^{2} = \frac{\omega_{1}^{2} R_{2} - \omega_{2}^{2} R_{1}}{R_{2} - R_{1}} = 1 - \varepsilon Ak + A^{2} k^{2} \ \omega = \sqrt{1 - \varepsilon Ak + A^{2} k^{2}}$$
(69)

We can rewrite  $u(t) = A \cos \omega t$  in the form:

$$u(t) = A\cos\left[\left(1 - \varepsilon Ak + A^2 k^2\right)^{\frac{1}{2}} t\right]$$
(70)

In view of the approximate solution, we can rewrite the main equation in the form:

$$u'' + (1 - \varepsilon Ak + A^2 k^2)u = \varepsilon u^2 - u^3 - \varepsilon Aku + A^2 k^2 u$$
(71)

If by any chance Eq. (70) is the exact solution, then the right side of Eq. (71) is vanishing completely. Considering to our approach which is just an approximation one, we set:

$$B = \int_{0}^{T/4} (\varepsilon u^{2} - u^{3} - \varepsilon A k u + A^{2} k^{2} u) \cos \omega t \, dt = 0, \quad T = \frac{2\pi}{\omega}.$$
 (72)

$$\rightarrow \varepsilon \frac{A^2}{6} - \frac{3\pi}{16} A^3 + A \frac{\pi}{4} \left( -\varepsilon A k + A^2 k^2 \right) = 0$$
(73)

Solving Eq. (73), we have:

$$k = \frac{\pi\varepsilon \mp \sqrt{(\pi\varepsilon)^2 + 4A\pi(\frac{2}{3}\varepsilon - \frac{3}{4}A\pi)}}{24\pi}$$
(74)

$$\omega = \sqrt{1 - \varepsilon Ak + A^2 k^2}$$
(75)

We obtain the approximate period *T*:

$$T = \frac{T_1 + T_2}{2}$$

In order to compare with exact solution [40]:

$$T_{e} = \int_{0}^{A} \frac{2dx}{\sqrt{A^{2} - x^{2} + \frac{2}{3}\varepsilon(A^{3} - x^{3}) + \frac{1}{2}(A^{4} - x^{4})}} + \int_{0}^{A} \frac{2dx}{\sqrt{A^{2} - x^{2} - \frac{2}{3}\varepsilon(A^{3} - x^{3}) + \frac{1}{2}(A^{4} - x^{4})}}$$
(76)

Figure 4 shows Comparison of IAFF period with exact period when  $\varepsilon = 1$  and A = 5.

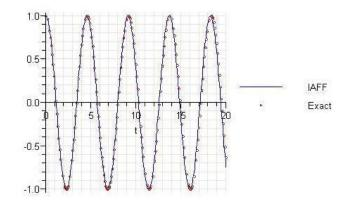


Figure 4: Comparison of IAFF period with exact period. ( $\varepsilon = 1, A = 5$ )

A	IAFF period	Exact period	Error (%)
0.1	6.2176870	6.28559	1.0
0.2	6.1558638	6.28794	2.1
0.4	6.0603034	6.20413	2.3
0.5	6.0399889	6.05759	0.29
5	1.3773142	1.36965	0.55
10	0.7108746	0.71463	0.52
100	0.0724447	0.07391	1.9

Table2: Comparison of IAFF period with exact period ( $\varepsilon = 1$ )

### 4. Conclusions

He's improved Amplitude-frequency Formulation, was applied to nonlinear oscillators which are useful in so many branches of sciences such as: fluid mechanics, electromagnetic and waves, telecommunication, civil and its structures and all so-called majors' applications and etc... The Amplitude-frequency Formulation is a well-established method for the analysis of nonlinear systems, can be easily extended to any nonlinear equation. We demonstrated the accuracy and efficiency of the presenting method with some strong nonlinear problems. Improved Amplitudefrequency Formulation provides an easy and direct procedure for determining approximations to the periodic solutions. Eventually, this paper suggests to readers to apply improved Amplitudefrequency Formulation method for solving nonlinear oscillations because of its accuracy, reliability and simplicity.

### 5. References

[1] C.M. Bender, K.S. Pinsky, L.M. Simmons; A new perturbative approach to nonlinear problems, Journal of Mathematical Physics; 30 (7) (1989) 1447–1455.

[2] J.H. He; A note on delta-perturbation expansion method, Applied Mathematics and Mechanics 23 (6) (2002) 634–638.

[3] J.H. He, Variational iteration method: a kind of nonlinear analytical technique: some examples, International Journal of Nonlinear Mechanics 34 (4) (1999) 699–708.

[4] D.D. Ganji, Hafez Tari, H. Babazadeh; The application of He's variational iteration method to nonlinear equations arising in heat transfer, Physics Letters A; 363 (3) (2007) 213–217.

[5] D. D. Ganji, H. Babazadeh, M. H. Jalaei, H. Tashakkorian, Application of He's Variational Iteration Methods for solving nonlinear BBMB equations and free vibrations of systems, Acta Applicandae Mathematicae, doi: 10.1007/s10440-008-9303-6.

[6] Hafez Tari, Modified variational iteration method, Physics Letters A 369 (2007) 290–293.

[7] L. Xu, Variational principles for coupled nonlinear Schro<sup>••</sup> dinger equations, Physics Letters A 359 (6) (2006) 627–629.

[10] D.D. Ganji; The application of He's homotopy perturbation method to nonlinear equations arising in heat transfer, Physics Letters A, 355 (4–5) (2006) 337–341.

[11] M. Rafei, D.D. Ganji, H.R. Mohammadi Daniali, H. Pashaei; Application of homotopy perturbation method to the RLW and generalized modified Boussinesq equations, Physics Letters A; 364 (2007) 1–6.

[12] M. Rafei, D.D. Ganji, H. Daniali; Solution of the epidemic model by homotopy perturbation method, Applied Mathematics and Computation; 187 (2) (2007) 1056–1062.

[13] D.D. Ganji, M. Rafei; Solitary wave solutions for a generalized Hirota–Satsuma coupled KdV equation by homotopy perturbation method, Physics Letters A; 356 (2) (2006)131–137.

[14] M. Rafei, D.D. Ganji; Explicit solutions of Helmholtz equation and fifth-order KdV equation using homotopy perturbation method, International Journal of Nonlinear Sciences and Numerical Simulation; 7 (3) (2006) 321–329.

[15] J.H. He; The homotopy perturbation method for nonlinear oscillators with discontinuities, Applied Mathematics and Computation; 151 (1) (2004) 287–292.

[16] J.H. He, A coupling method of a homotopy technique and a perturbation technique for non-linear problems, International Journal of Non-linear Mechanics 35 (1) (2000) 37–43.

[17] T. O zis, A. Yildirim, A comparative study of He' homotopy perturbation method for determining frequency–amplitude relation of a nonlinear oscillator with discontinuities, International Journal of Nonlinear Sciences and Numerical Simulation 8 (2) (2007) 243–248.

[18] J.H. He, homotopy perturbation method: a new nonlinear analytical technique , Applied Mathematics and Computation 135 (2003) 73–79.

[19] J.H. He, Bookkeeping parameter in perturbation methods, International Journal of Non-Linear Sciences and Numerical Simulation 2 (3) (2001) 257–264.

[20] S.S. Ganji, D.D. Ganji, Z.Z. Ganji, S. Karimpour, Periodic Solution for Strongly Nonlinear Vibration Systems by Energy Balance Method, Acta Applicandae Mathematicae, doi: 10.1007/s10440-008-9283-6.

[21] H. Babazadeh, D. D. Ganji, and M. Akbarzade; He's Energy Balance Method to evaluate the effect of amplitude on the natural frequency in nonlinear vibration systems; Progress In Electromagnetics Research M, Vol. 4, (2008), 143–154.

[22] J.H. He, An improved Amplitude-frequency Formulation for nonlinear oscillators, Int. J. Nonlin. SCi. Numer. Simul. 9 (2), (2008), 211-212.

[23] J.H. He; Some asymptotic methods for strongly nonlinear equations, Int. J.Mod. Phys. B,20 (2006), 1141-1199.

[24] J.H. He, Nonperturbative methods for strongly nonlinear problems, dissertation. De-Verlag im Internet Gmbh.

[25] J.H. He; Ancient Chinese algorithm: The Ying Buzu Shu (method of surplus and deficiency) vs Newton iteration method, Appl. Math. Mech. (English edition) 23 (2002), 1407-1412.

[26] J.H. He; Solution of nonlinear equations by an ancient Chinese algorithm, Appl. Math. Comput. 151 (2004), 293-297.

[27] L.Geng, X.C.Cai, He's frequency formulation for nonlinear oscillators, Eur. J. Phys. 28(2007),923-931
[28] Arnold, M. D., "An efficient solution for scattering by a perfectly conducting strip grating," Journal of Electromagnetic Waves and Applications, 20(7), (2006) 891–900.

[29] J.H. He, A review on some new recently developed nonlinear analytical techniques, International Journal of Nonlinear Sciences and Numerical Simulation 1 (1) (2000) 51–70.

[30]. Zhao, J. X., "Numerical and analytical formulations of the extended MIE theory for solving the sphere scattering problem," Journal of Electromagnetic Waves and Applications, 20(7), (2006) 967–983.

[31]. Rui, P.-L. and R. Chen, "Implicity restarted gmres fast Fourier transform method for electromagnetic scattering," Journal of Electromagnetic Waves and Applications, 21(7), (2007) 973–976.

[32]. Wang, M. Y., J. Xu, J. Wu, Y. Yan, and H.-L. Li, "FDTD study on scattering of metallic column covered by double negative meta-material," Journal of Electromagnetic Waves and Applications, 21(14), (2007) 1905–1914.

[33]. Liu, X.-F., B. Z. Wang, and S.-J. Lai, Element-free Galerkin method in electromagnetic scattering field computation," Journal of Electromagnetic Waves and Applications, 21(14), (2007), 1915–1923.

[34] S. H. Hosein Nia, A. Ranjbar N., H. Soltani, J. Ghasemi, Effect off the initial approximation on stability and convergence in homotopy perturbation method, International Journal of Nonlinear Dynamics in Engineering and Sciences, 1(2008)79.

[35] D.D. Ganji, M. Rafei, A. Sadighi, Z.Z. Ganji, A Comparative Comparison of He's Method with Perturbation and Numerical Methods for Nonlinear Vibrations Equations, International Journal of Nonlinear Dynamics in Engineering and Sciences, 1(2008)1.

[36] A. Ranjbar, S. H. Hosein Nia, Neural Network Based Evaluation of Dawson Integral: An Engineering Approach, International Journal of Nonlinear Dynamics in Engineering and Sciences, 1(2008)67.

[37] R.E. Mickens, Oscillations in Planar Dynamics Systems, World Scientific, Singapore, 1996.

[38] A. Belendez, A. Hernandez, T. Belendez, M.L. A lvarez, S. Gallego, M. Ortuno, C.

Neipp,Application of the harmonic balance method to a nonlinear oscillator typified by a mass attached to a stretched wire, Journal of Sound and Vibration 302 (2007) 1018–1029.

[39] J.I. Ramos, Piecewise-linearized methods for oscillators with fractional-power nonlinearities, Journal of Sound and Vibration 300 (2007) 502–521.

[40] H. Hu, Solution of a mixed parity nonlinear oscillator: Harmonic balance , Journal of Sound and Vibration 299 (2007) 331–338.

[41] A.H. Nayfeh, D.T. Mook, Nonlinear Oscillations, Wiley, New York, 1979.