Geodesic path for the minimal energy cost in shortcuts to isothermality

Geng Li,¹ Jin-Fu Chen,^{2,1} C. P. Sun,^{1,2} and Hui Dong^{1,*}

¹Graduate School of China Academy of Engineering Physics, Beijing 100193, China

²Beijing Computational Science Research Center, Beijing 100193, China

Shortcut to isothermality is a driving strategy to steer the system to its equilibrium states within finite time, and enables evaluating the impact of a control promptly. Finding optimal scheme to minimize the energy cost is of critical importance in applications of this strategy in pharmaceutical drug test, biological selection, and quantum computation. We prove the equivalence between designing the optimal scheme and finding the geodesic path in the space of control parameters. Such equivalence allows a systematic and universal approach to find the optimal control to reduce the energy cost. We demonstrate the current method with examples of a Brownian particle trapped in controllable harmonic potentials.

Introduction.- Boosting system to its steady state is critical to promptly evaluate the impact of a control [1– 8]. In biological systems, the quest to timely evaluate the impact of therapy or genotypes posts a requirement to steer the system to reach its steady state with a considerable tunable rate [1–5]. In adiabatic quantum computation, the task of solving the optimization problem is converted to the problem of driving systems from a trivial ground state to another nontrivial ground state. The speedup of the computational process needs to steer the system to the target ground state in finite time [6–8]. These quests to tune the system within finite time while keep it in equilibrium is eagerly needed.

Shortcut to isothermality was proposed as a finitetime driving strategy to steer the system evolving along the path of instantaneous equilibrium states [9]. The strategy has been applied in reducing transition time between equilibrium states [10–12], improving the efficiency of free-energy estimation [13], constructing finitetime heat engines [14–16], and controlling biological evolutions [4, 5]. The cost of the finite-time operation is the additional energy cost due to irreversibility posted by the fundamental thermodynamic law. Minimizing such cost is in turn relevant to optimize the heat engine [17– 19] and reconstruct the energy landscape of biological macromolecules [20–22]. A question arises naturally, how to find the optimal control protocol to minimize the irreversible energy cost in shortcuts to isothermality.

In this Letter, we present a systematic approach for finding the optimal protocol to minimize the energy cost. In Fig. 1, we show the equivalence of designing the optimal control to finding the geodesic path on a Riemannian manifold, spanned by the control parameters [23–27]. In turn, the powerful tools developed in geometry are adapted for solving the optimal control protocol. Our scheme is exemplified with a single Brownian particle in the harmonic potential with controllable stiffness and central position.

Geometric approach – The system is described by the Hamiltonian $H_{\rm o}(\vec{x}, \vec{p}, \vec{\lambda}) = \sum_i p_i^2/2 + U_{\rm o}(\vec{x}, \vec{p}, \vec{\lambda})$ with the

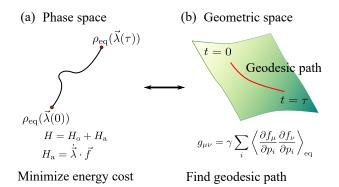


FIG. 1. (Color online) The equivalence between designing the optimal control protocol and finding the geodesic path in the parametric space. (a) The evolution of the system controlled by the shortcut scheme. An auxiliary Hamiltonian $H_{\rm a} = \dot{\lambda} \cdot \vec{f}$ is added to steer the evolution along the instantaneous equilibrium state $\rho_{\rm eq}(\vec{\lambda}(t))$ of the original Hamiltonian $H_{\rm o}$. Designing the optimal control protocol normally requires to minimize the energy cost in the shortcut scheme. (b) The geodesic path in the equivalent geometric space. We can convert the designing task into finding the geodesic path in the geometric space with the metric $g_{\mu\nu} = \gamma \sum_i \langle \partial_{p_i} f_{\mu} \partial_{p_i} f_{\nu} \rangle_{\rm eq}$.

coordinate $\vec{x} \equiv (x_1, x_2, \cdots, x_N)$ and the momentum $\vec{p} \equiv (p_1, p_2, \cdots, p_N)$. It is immersed in a thermal reservoir with a constant temperature T. $\vec{\lambda}(t) \equiv (\lambda_1, \lambda_2, \cdots, \lambda_M)$ are time-dependent control parameters. For simplicity, we have set the mass of the system as a unit. In the shortcut scheme, an auxiliary Hamiltonian $H_{\rm a}(\vec{x}, \vec{p}, t)$ is added to steer the system evolving along the instantaneous equilibrium states of the original Hamiltonian $H_{\rm o}$ in the finite-time interval τ with boundary conditions $H_{\rm a}(0) = H_{\rm a}(\tau) = 0$. The dynamical evolution under the total Hamiltonian $H = H_{\rm o} + H_{\rm a}$ is described by the Langevin equation as

$$\dot{x}_{i} = \frac{\partial H}{\partial p_{i}},$$

$$\dot{p}_{i} = -\frac{\partial H}{\partial x_{i}} - \gamma \dot{x}_{i} + \xi_{i}(t), \qquad (1)$$

^{*} hdong@gscaep.ac.cn

where γ is the dissipation rate and $\vec{\xi} \equiv (\xi_1, \xi_2, \cdots, \xi_N)$ are random variables of the Gaussian white noise. The evolution equation of the system distribution $\rho(\vec{x}, \vec{p}, t) = \delta(\vec{x} - \vec{x}(t))\delta(\vec{p} - \vec{p}(t))$ for a trajectory $[\vec{x}(t), \vec{p}(t)]$ is described by the Liouville equation as $\partial_t \rho = -\sum_i [\partial_{x_i}(\dot{x}_i \rho) + \partial_{p_i}(\vec{p}_i \rho)]$. By averaging over different noise realizations $[\vec{\xi}(t)]$, we obtain the evolution of the observable probability distribution $P(\vec{x}, \vec{p}, t) \equiv \langle \rho(\vec{x}, \vec{p}, t) \rangle_{\vec{\xi}} = \iint D[\vec{x}(t)]D[\vec{p}(t)]\mathcal{T}[\vec{x}(t), \vec{p}(t)]\delta(\vec{x} - \vec{x}(t))\delta(\vec{p} - \vec{p}(t))$ as [28]

$$\frac{\partial P}{\partial t} = \sum_{i} \left[-\frac{\partial}{\partial x_{i}} \left(\frac{\partial H}{\partial p_{i}} P \right) + \frac{\partial}{\partial p_{i}} \left(\frac{\partial H}{\partial x_{i}} P + \gamma \frac{\partial H}{\partial p_{i}} P \right) + \frac{\gamma}{\beta} \frac{\partial^{2} P}{\partial p_{i}^{2}} \right],$$
(2)

where $\beta \equiv 1/(k_{\rm B}T)$ is the inverse temperature with the Boltzmann constant $k_{\rm B}$. Here $\mathscr{T}[\vec{x}(t), \vec{p}(t)]$ is the probability of the trajectory $[\vec{x}(t), \vec{p}(t)]$ associated with a noise realization $[\vec{\xi}(t)]$ [29]. To ensure the instantaneous equilibrium distribution

$$P(\vec{x}, \vec{p}, t) = P_{\rm eq}(\vec{x}, \vec{p}, \vec{\lambda}) = e^{\beta [F(\vec{\lambda}) - H_{\rm o}(\vec{x}, \vec{p}, \vec{\lambda})]}, \quad (3)$$

the auxiliary Hamiltonian is proved [9] to have the form $H_{\rm a}(\vec{x}, \vec{p}, t) = \dot{\vec{\lambda}} \cdot \vec{f}(\vec{x}, \vec{p}, \vec{\lambda})$ with $\vec{f}(\vec{x}, \vec{p}, \vec{\lambda})$ satisfying

$$\sum_{i} \left[\frac{\gamma}{\beta} \frac{\partial^2 f_{\mu}}{\partial p_i^2} - \gamma p_i \frac{\partial f_{\mu}}{\partial p_i} + \frac{\partial f_{\mu}}{\partial p_i} \frac{\partial U_o}{\partial x_i} - p_i \frac{\partial f_{\mu}}{\partial x_i}\right] = \frac{dF}{d\lambda_{\mu}} - \frac{\partial U_o}{\partial \lambda_{\mu}},$$
(4)

where $F \equiv -\beta^{-1} \ln[\iint d\vec{x} d\vec{p} \exp(-\beta H_0)]$ is the free energy. The boundary conditions are presented explicitly as $\vec{\lambda}(0) = \dot{\vec{\lambda}}(\tau) = 0$.

The cost of the energy in the shortcut scheme is evaluated by the average work $W \equiv \langle \int_0^{\tau} dt \partial_t H \rangle_{\vec{\xi}}$ [30–33], explicitly as

$$W = \Delta F + \gamma \sum_{i} \int_{0}^{\tau} dt \iint d\vec{x} d\vec{p} \left(\frac{\partial H_{\rm a}}{\partial p_{i}}\right)^{2} P_{\rm eq}, \quad (5)$$

where $\Delta F = F(\vec{\lambda}(\tau)) - F(\vec{\lambda}(0))$ is the free energy difference. Detailed derivation of Eq. (5) is presented in the supplementary materials [28]. To consider the finite-time effect, we define the irreversible work $W_{\rm irr} \equiv W - \Delta F$, which follows

$$W_{\rm irr} = \gamma \sum_{\mu\nu i} \int_{0}^{\tau} dt \dot{\lambda}_{\mu} \dot{\lambda}_{\nu} \left\langle \frac{\partial f_{\mu}}{\partial p_{i}} \frac{\partial f_{\nu}}{\partial p_{i}} \right\rangle_{\rm eq}, \qquad (6)$$

with $\langle \cdot \rangle_{\rm eq} = \iint d\vec{x} d\vec{p} \, [\cdot] P_{\rm eq}$. It follows from Eq. (6) that the integrand scales as τ^{-2} through reducing the time $s \equiv t/\tau$, which results in the $1/\tau$ scaling [23] of the irreversible work, i.e, $W_{\rm irr} \propto 1/\tau$. Such a $1/\tau$ scaling, predicted in various finite-time studies [18, 34–43], was recently verified for the ideal gas system [44] at the long-time limit. It is worth noting that in the shortcut scheme the current scaling is valid for any duration time τ with no requirement of the long-time limit [23, 25, 41, 45, 46]. In the space of the control parameters $\vec{\lambda}$, we define a positive semi-definite metric

$$g_{\mu\nu} = \gamma \sum_{i} \left\langle \frac{\partial f_{\mu}}{\partial p_{i}} \frac{\partial f_{\nu}}{\partial p_{i}} \right\rangle_{\rm eq},\tag{7}$$

whose positive semi-definiteness is proved in the supplementary materials [28]. With this metric, the length of a curve in the current geometric space is characterized via the thermodynamic length [23, 25–27, 45] as $\mathcal{L} = \int_0^{\tau} dt \sum_{\mu\nu} \sqrt{\dot{\lambda}_{\mu} \dot{\lambda}_{\nu} g_{\mu\nu}}$, which provides a lower bound of the irreversible work $W_{\rm irr}$ as

$$W_{\rm irr} \ge \frac{\mathcal{L}^2}{\tau}.$$
 (8)

The lower bound is reached with the optimal control scheme $\vec{\lambda}(t)$ (0 < t < τ), determined by the geodesic equation

$$\ddot{\lambda}_{\mu} + \sum_{\nu\kappa} \Gamma^{\mu}_{\nu\kappa} \dot{\lambda}_{\nu} \dot{\lambda}_{\kappa} = 0, \qquad (9)$$

with the given boundary conditions $\vec{\lambda}(0)$ and $\vec{\lambda}(\tau)$. Here the Christoffel symbol is defined as $\Gamma^{\mu}_{\nu\kappa} \equiv \frac{1}{2} \sum_{\iota} (g^{-1})_{\iota\mu} (\partial_{\lambda_{\kappa}} g_{\iota\nu} + \partial_{\lambda_{\nu}} g_{\iota\kappa} - \partial_{\lambda_{\iota}} g_{\nu\kappa})$. For the case with the single control parameter $\lambda(t)$, the analytical solution [26] for Eq. (9) is obtained as $\dot{\lambda}(t) = (\lambda(\tau) - \lambda(0))g(\lambda(t))^{-1}/\int_0^{\tau} dt'g(\lambda(t'))^{-1}$, with $g = \gamma \langle (\partial_p f)^2 \rangle$. For the case with multiple parameters, the shooting method is an available option which treats the two-point boundary-value problem as an initial-value problem [47]. See the supplementary materials for details about the shooting method to our problems [28].

The strategy of current formalism is shown in Fig. 1. Firstly, we obtain the control operators $\vec{f}(\vec{x}, \vec{p}, \vec{\lambda})$ in Fig. 1(a) by solving Eq. (4). Secondly, the metric $g_{\mu\nu}$ in Fig. 1(b) for the parametric space is calculated via Eq. (7). Finally, the optimal control is obtained by solving the geodesic equation in Eq. (9). The current strategy provides an effective approach to find the optimal control to minimize the energy cost, i.e., the total work done during the shortcut-to-isothermal process. The strategy is illustrated through two examples with one or two control parameters as follows.

Brownian motion in the harmonic potential– The Brownian particle is trapped by the one-dimensional breathing harmonic potential with tunable stiffness $\lambda(t)$ under the Hamiltonian $H_o(x, p, \lambda) = p^2/2 + \lambda(t)x^2/2$. Its auxiliary Hamiltonian was derived in Ref. [9] as $H_a(x, p, t) = \dot{\lambda}f(x, p, \lambda)$ with $f = 1/(4\gamma\lambda)[(p - \gamma x)^2 + \lambda x^2]$. The metric in Eq. (7) in this case reduces to [28]

$$g = \frac{\lambda + \gamma^2}{4\gamma\beta\lambda^3}.$$
 (10)

And the lower bound of the irreversible work is reached by the protocol satisfying the geodesic equation $\ddot{\lambda}$ + $\lambda^2 \partial_\lambda g/(2g) = 0$. The solution

$$\lambda_{\rm gp}(t) = \frac{\sqrt{1 + 2\gamma^2 (m_{\rm s} - n_{\rm s} t/\tau)} + 1}{2(m_{\rm s} - n_{\rm s} t/\tau)}, \qquad (11)$$

offers an optimal protocol to minimize the energy cost in the shortcut scheme. Here $m_{\rm s} = 1/\lambda(0) + \gamma^2/(2\lambda(0))$ and $n_{\rm s} = 1/\lambda(0) + \gamma^2/(2\lambda(0)) - 1/\lambda(\tau) - \gamma^2/(2\lambda(\tau))$ are constants for single control-parameter case. And the irreversible work of the geodesic protocol reaches its minimum $W_{\rm irr}^{\rm min} = \int_0^{\tau} \dot{\lambda}^2 g dt = n_{\rm s}^2/\tau$, which is consistent with the lower bound given by the thermodynamic length $\mathcal{L} = \int_0^{\tau} \sqrt{\dot{\lambda}^2 g} dt = n_{\rm s}$ through the relation $W_{\rm irr}^{\rm min} = \mathcal{L}^2/\tau$. Underdamped Brownian motion with two control pa-

Underdamped Brownian motion with two control parameters –We consider a Brownian particle moving in the one-dimensional harmonic potential with Hamiltonian $H_{\rm o}(x, p, \lambda) = p^2/2 + \lambda_1 x^2/2 - \lambda_2 x$. The auxiliary Hamiltonian for the shortcut scheme takes the form [28] $H_{\rm a}(x, p, t) = \sum_{\mu=1}^{2} \dot{\lambda}_{\mu} f_{\mu}(x, p, \lambda_1, \lambda_2)$ with

$$f_1 = \frac{(p - \gamma x)^2 + \lambda_1 x^2}{4\gamma\lambda_1} - \frac{\lambda_2 p}{2\lambda_1^2} + (\frac{\gamma\lambda_2}{2\lambda_1^2} - \frac{\lambda_2}{2\gamma\lambda_1})x,$$

$$f_2 = \frac{p}{\lambda_1} - \frac{\gamma x}{\lambda_1}.$$
 (12)

The metric in Eq. (7) for the control parameters $\vec{\lambda}$ is obtained as

$$g = \begin{pmatrix} \frac{1}{4\beta\gamma\lambda_1^2} + \frac{\gamma}{4\beta\lambda_1^3} + \frac{\gamma\lambda_2^2}{\lambda_1^4} & -\frac{\gamma\lambda_2}{\lambda_1^3} \\ -\frac{\gamma\lambda_2}{\lambda_1^3} & \frac{\gamma}{\lambda_1^2} \end{pmatrix}.$$
 (13)

The geodesic equation follows

$$\ddot{\lambda}_1 - \frac{\lambda_1^2 (3\gamma^2 + 2\lambda_1)}{2\lambda_1 (\gamma^2 + \lambda_1)} = 0,$$

$$\ddot{\lambda}_2 - \frac{2\dot{\lambda}_1 \dot{\lambda}_2}{\lambda_1} + \frac{\dot{\lambda}_1^2 \lambda_2 (\gamma^2 + 2\lambda_1)}{2\lambda_1^2 (\gamma^2 + \lambda_1)} = 0,$$
 (14)

with the boundary conditions $\vec{\lambda}(0)$ and $\vec{\lambda}(\tau)$.

The optimal scheme can be obtained by solving equations above using a general numerical method, i.e., the shooting method [47]. Here we firstly solve these equations numerically to provide a general perspective on our scheme. With the initial point $\vec{\lambda}(0)$, we choose an initial rate $\dot{\vec{\lambda}}(0+)$ and solve the geodesic equation with the Eular algorithm to obtain a trial solution $\vec{\lambda}^{\text{tri}}(\tau)$. Newton's method is utilized for updating the rate $\dot{\vec{\lambda}}(0+)$ to reduce the distance between the trial solution $\vec{\lambda}^{\text{tri}}(\tau)$ and the target point $\vec{\lambda}(\tau)$. In the simulation, we have chosen the parameters $\vec{\lambda}(0) = (1,1), \ \vec{\lambda}(\tau) = (16,2), \ k_{\text{B}}T = 1,$ and $\gamma = 1$. The geodesic path for the optimal control is illustrated as $\vec{\lambda}^{\text{gp},n}(t)$ (triangles) in Fig. 2.

Fortunately, the analytical geodesic protocol for

Eq. (14) can be obtained as

$$\dot{\lambda}_{1} = \frac{w_{\rm b}}{\tau} \sqrt{\frac{\lambda_{1}^{3}}{\lambda_{1} + \gamma^{2}}},$$
$$\frac{\lambda_{2}}{\lambda_{1}} = m_{\rm b} t / \tau + n_{\rm b},$$
(15)

where $w_{\rm b} = -[2\sqrt{1+\gamma^2/\lambda_1} + \ln(\sqrt{1+\gamma^2/\lambda_1} - 1) - \ln(\sqrt{1+\gamma^2/\lambda_1} + 1)]|_{\lambda_1(0)}^{\lambda_1(\tau)}$, $m_{\rm b} = (\lambda_2(\tau)\lambda_1(0) - \lambda_2(0)\lambda_1(\tau))/(\lambda_1(\tau)\lambda_1(0))$, and $n_{\rm b} = \lambda_2(0)/\lambda_1(0)$ are constants. In Fig. 2, we show the match between the optimal control obtained from the numerical calculation $\vec{\lambda}^{\rm gp,n}(t)$ (triangles) and the analytical solution $\vec{\lambda}^{\rm gp,a}(t)$ (solid lines). For the comparison, we also show the protocol of the simple linear control $\vec{\lambda}^{\rm lin}(t) = (\vec{\lambda}(\tau) - \vec{\lambda}(0))t/\tau + \vec{\lambda}(0)$.

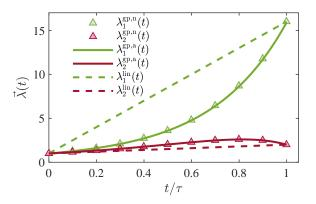


FIG. 2. (Color online) Geodesic protocols for the control with two parameters. In the simulation, we have set the temperature and the dissipation rate as $k_{\rm B}T = 1$ and $\gamma = 1$. The parameters change from the initial point $\vec{\lambda}(0)=(1,1)$ to the final point $\vec{\lambda}(\tau)=(16,2)$. The triangles represent the numerical geodesic protocol $\vec{\lambda}^{\rm gp,n}(t)$ while the solid lines represent the analytical geodesic protocol $\vec{\lambda}^{\rm gp,a}(t)$. The dash lines represent the linear protocol $\vec{\lambda}^{\rm lin}(t)$. The numerical geodesic protocol (triangles) coincides well with the analytical geodesic protocol (solid lines).

To validate our results of optimization, we calculate the irreversible work for the single Brownian particle in the controllable harmonic potential with two control parameters by solving the Langevin equation (1) through the Euler algorithm [28, 48]. The average work is calculated by the ensemble average of the stochastic work over 10^5 stochastic trajectories. Details of the simulation are presented in the supplementary material [28]. In Fig. 3, we plot the irreversible work $W_{\rm irr}$ as a function of duration $\tau \in \{0.1, 0.5, 1.0, 1.5, 2.0, 2.5, 3.0\}$ for both the geodesic path (red circles) and the simple linear control (blue squares). The geodesic protocol results in a lower irreversible work than that from the linear protocol. The black line shows the analytical results $W_{irr}^{\min} =$ \mathcal{L}^2/τ , where the thermodynamic length \mathcal{L} is calculated as $\mathcal{L} = \int_0^\tau dt \sum_{\mu\nu} \sqrt{\dot{\lambda}_\mu \dot{\lambda}_\nu g_{\mu\nu}} = \sqrt{w_{\rm b}^2/(4\beta\gamma) + \gamma m_{\rm b}^2}$. The

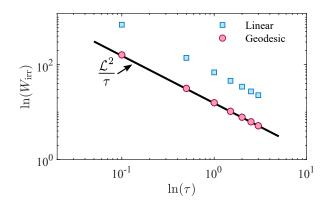


FIG. 3. (Color online) The irreversible work of the geodesic protocol (red circles) and the linear protocol (blue squares). The black line represents the theoretical lower bound given by the thermodynamic length, i.e., Eq. (8). We perform the simulation for different control duration $\tau \in \{0.1, 0.5, 1.0, 1.5, 2.0, 2.5, 3.0\}$. The irreversible cost given by the geodesic protocol is lower than that from the linear protocol. And the lower bound given by the geodesic protocol matches the one given by the thermodynamic length.

simulation results match the lower bound presented by the thermodynamic length, illustrated by the coincide of the simulated results (red circles) with the theoretical line (black line). Figure 3 shows that the geodesic protocol can largely reduce the irreversible work, which therefore proves our findings about the geometric property of the control-parameter space in the shortcut scheme. Our findings simplify the procedure of finding the optimal control protocol in the shortcut scheme by applying the tools of Riemannian geometry.

- D. Nichol, P. Jeavons, A. G. Fletcher, R. A. Bonomo, P. K. Maini, J. L. Paul, R. A. Gatenby, A. R. Anderson, and J. G. Scott, PLOS Comput. Biol. **11**, e1004493 (2015).
- [2] N. Ahmad and Z. Mukhtar, Genomics 109, 494 (2017).
- [3] C. B. Ogbunugafor, C. S. Wylie, I. Diakite, D. M. Weinreich, and D. L. Hartl, PLOS Comput. Biol. 12, e1004710 (2016).
- [4] S. Iram, E. Dolson, J. Chiel, J. Pelesko, N. Krishnan, Özenç Güngör, B. Kuznets-Speck, S. Deffner, E. Ilker, J. G. Scott, and M. Hinczewski, Nat. Phys. 17, 135 (2020).
- [5] E. Ilker, Özenç Güngör, B. Kuznets-Speck, J. Chiel, S. Deffner, and M. Hinczewski, arXiv:2106.07130 (2021), arXiv:2106.07130 [cond-mat.stat-mech].
- [6] T. Albash and D. A. Lidar, Rev. Mod. Phys. 90, 015002 (2018).
- [7] K. Takahashi, J. Phys. Soc. Jpn. 88, 061002 (2019).
- [8] D. Guéry-Odelin, A. Ruschhaupt, A. Kiely, E. Torrontegui, S. Martínez-Garaot, and J. Muga, Rev. Mod. Phys. 91, 045001 (2019).
- [9] G. Li, H. T. Quan, and Z. C. Tu, Phys. Rev. E 96,

Conclusions.- In summary, we have provided a geometric approach to find the optimal control scheme to steer the evolution of the system along the path of instantaneous equilibrium states to reduce the energy cost. The proven equivalence between designing the optimal control and finding the geodesic path in the parametric space allows the application of the methods developed in Riemannian geometry to solve the optimization problem in thermodynamics. We have applied our approach into the Brownian particle system tuned by both one and two control parameters to find the optimal control for reducing energy cost. Analytical and numerical results have verified that the geodesic protocol can largely reduce the irreversible work in the shortcut scheme. Our strategy shall provide an effective tool to design the optimal finitetime control with the lowest energy cost.

Our results demonstrate that the optimal control with the minimal energy cost to transfer the system between equilibrium states is to steer the system evolving along the geodesic path. Once the initial and final equilibrium states are given, the geodesic path is determined by the geodesic equation (9) for the given system. The dynamics of the system is covered by the metric $g_{\mu\nu}$ in Eq. (7) without the need to treat the system on a case-by-case basis. An intuitive determination of the performance of the controls is allowed with the proportional relation in Eq. (8) between the minimal energy cost and the square of the length of the geodesic path.

Acknowledgement.—This work is supported by the National Natural Science Foundation of China (NSFC) (Grants No. 12088101, No. 11534002, No. 11875049, No. U1930402, No. U1930403 and No. 12047549) and the National Basic Research Program of China (Grant No. 2016YFA0301201).

012144 (2017).

- [10] J. A. C. Albay, S. R. Wulaningrum, C. Kwon, P.-Y. Lai, and Y. Jun, Phys. Rev. Research 1, 033122 (2019).
- [11] J. A. C. Albay, P.-Y. Lai, and Y. Jun, Appl. Phys. Lett. 116, 103706 (2020).
- [12] J. A. C. Albay, C. Kwon, P.-Y. Lai, and Y. Jun, New J. Phys. 22, 123049 (2020).
- [13] G. Li and Z. C. Tu, Phys. Rev. E 103, 032146 (2021).
- [14] N. Pancotti, M. Scandi, M. T. Mitchison, and M. Perarnau-Llobet, Phys. Rev. X 10, 031015 (2020).
- [15] K. Nakamura, J. Matrasulov, and Y. Izumida, Phys. Rev. E **102**, 012129 (2020).
- [16] C. A. Plata, D. Guéry-Odelin, E. Trizac, and A. Prados, J. Stat. Mech.: Theory Exp. **2020**, 093207 (2020).
- [17] T. Schmiedl and U. Seifert, Phys. Rev. Lett. 98, 108301 (2007).
- [18] T. Schmiedl and U. Seifert, Europhys. Lett. 81, 20003 (2007).
- [19] Z. C. Tu, Phys. Rev. E 89, 052148 (2014).
- [20] E. Atılgan and S. X. Sun, J. Chem. Phys. **121**, 10392 (2004).
- [21] F. M. Ytreberg, R. H. Swendsen, and D. M. Zuckerman,

J. Chem. Phys. 125, 184114 (2006).

- [22] S. Vaikuntanathan and C. Jarzynski, Phys. Rev. Lett. 100, 190601 (2008).
- [23] P. Salamon and R. S. Berry, Phys. Rev. Lett. 51, 1127 (1983).
- [24] M. A. Nielsen, M. R. Dowling, M. Gu, and A. C. Doherty, Science **311**, 1133 (2006).
- [25] G. E. Crooks, Phys. Rev. Lett. 99, 100602 (2007).
- [26] D. A. Sivak and G. E. Crooks, Phys. Rev. Lett. 108, 190602 (2012).
- [27] J.-F. Chen, C. P. Sun, and H. Dong, Phys. Rev. E 104, 034117 (2021).
- [28] SupplementaryMaterials.
- [29] L. E. Reichl, A modern course in statistical physics (Wiley, New York, 1998).
- [30] C. Jarzynski, Phys. Rev. Lett. 78, 2690 (1997).
- [31] K. Sekimoto, *Stochastic Energetics* (Springer-Verlag GmbH, 2010).
- [32] U. Seifert, Rep. Prog. Phys. 75, 126001 (2012).
- [33] G. Li and Z. C. Tu, Phys. Rev. E 100, 012127 (2019).
- [34] F. L. Curzon and B. Ahlborn, Am. J. Phys. 43, 22 (1975).
- [35] C. V. den Broeck, Phys. Rev. Lett. 95, 190602 (2005).
- [36] M. Esposito, R. Kawai, K. Lindenberg, and C. V. den

Broeck, Phys. Rev. Lett. 105, 150603 (2010).

- [37] Z.-C. Tu, Chin. Phys. B **21**, 020513 (2012).
- [38] Y. Wang and Z. C. Tu, Phys. Rev. E 85, 011127 (2012).
- [39] C. de Tomás, A. C. Hernández, and J. M. M. Roco, Phys. Rev. E 85, 010104 (2012).
- [40] A. Ryabov and V. Holubec, Phys. Rev. E 93, 050101 (2016).
- [41] V. Cavina, A. Mari, and V. Giovannetti, Phys. Rev. Lett. 119, 050601 (2017).
- [42] Y.-H. Ma, D. Xu, H. Dong, and C.-P. Sun, Phys. Rev. E 98, 042112 (2018).
- [43] Y.-H. Ma, D. Xu, H. Dong, and C.-P. Sun, Phys. Rev. E 98, 022133 (2018).
- [44] Y.-H. Ma, R.-X. Zhai, J. Chen, C. Sun, and H. Dong, Phys. Rev. Lett. 125, 210601 (2020).
- [45] M. Scandi and M. Perarnau-Llobet, Quantum 3, 197 (2019).
- [46] J.-F. Chen, Y. Li, and H. Dong, Entropy 23, 353 (2021).
- [47] M. Berger, A Panoramic View of Riemannian Geometry (Springer Berlin Heidelberg, 2007).
- [48] D. Frenkel and B. Smit, Understanding Molecular Simulation (Elsevier Science Publishing Co Inc, 2001).

Supplementary materials: Geodesic path for the minimal energy cost in shortcuts to isothermality

Geng Li,¹ Jin-Fu Chen,^{2,1} C. P. Sun,^{1,2} and Hui Dong^{1,*}

¹Graduate School of China Academy of Engineering Physics, Beijing 100193, China ²Beijing Computational Science Research Center, Beijing 100193, China

The supplementary materials are devoted to provide detailed derivations in the main context.

CONTENTS

| I. | The modified Kramers equation | 1 |
|------|--|-------------------|
| II. | Shortcuts to isothermality with multiple control parameters | 4 |
| III. | General formalism: The mean work done in the process driven by shortcuts to isothermality A. Geometric approach to the irreversible work B. Positive semi-definteness of the metric $g_{\mu\nu}$ C. The $1/\tau$ scaling of the irreversible work | 4 4 7 7 |
| IV. | General formalism: Solving the geodesic equation with shooting method | 7 |
| V. | Example: Underdamped Brownian motionA. The auxiliary Hamiltonian for an one-dimensional systemB. The geodesic protocol for an underdamped Brownian particle systemC. The stochastic simulations | 8 8 9 10 |
| | References | 11 |

I. THE MODIFIED KRAMERS EQUATION

The Kramers equation [1] was developed for describing systems with the form of Hamiltonian $H_{\rm o} = \vec{p}^2/2 + U_{\rm o}(\vec{x},\vec{\lambda})$. In the main text, we consider systems controlled by shortcuts to isothermality with the form of Hamiltonian $H = H_{\rm o} + H_{\rm a}$, with boundary conditions $H_{\rm a}(0) = H_{\rm a}(\tau) = 0$ at the initial time t = 0 and the final time $t = \tau$. In this section, we derive a modified Kramers equation [2] for the total Hamiltonian H.

The evolution equation of the system probability distribution $\rho(\vec{x}, \vec{p}, t) = \delta(\vec{x} - \vec{x}(t))\delta(\vec{p} - \vec{p}(t))$ for a trajectory $[\vec{x}(t), \vec{p}(t)]$ is governed by the Liouville equation as

$$\frac{\partial \rho}{\partial t} = -\sum_{i} \left[\frac{\partial}{\partial x_{i}} (\dot{x}_{i} \rho) + \frac{\partial}{\partial p_{i}} (\dot{p}_{i} \rho) \right], \tag{1}$$

where the evolution of variables is described by the Langevin equation as

$$\dot{x}_{i} = \frac{\partial H}{\partial p_{i}},$$

$$\dot{p}_{i} = -\frac{\partial H}{\partial x_{i}} - \gamma \dot{x}_{i} + \xi_{i}(t).$$
(2)

With Eqs. (1) and (2), we obtain

$$\frac{\partial \rho}{\partial t} = \sum_{i} \left[-\frac{\partial}{\partial x_{i}} \left(\frac{\partial H}{\partial p_{i}} \rho \right) + \frac{\partial}{\partial p_{i}} \left(\frac{\partial H}{\partial x_{i}} \rho + \gamma \frac{\partial H}{\partial p_{i}} \rho \right) - \frac{\partial}{\partial p_{i}} (\xi_{i} \rho) \right]. \tag{3}$$

 $\mathbf{2}$

An observable probability to describe the average effect of the probability distribution over different realizations of $[\vec{\xi}(t)]$ can be defined as

$$P(\vec{x}, \vec{p}, t) \equiv \langle \rho(\vec{x}, \vec{p}, t) \rangle_{\vec{\xi}}$$

$$= \iint D[\vec{x}(t)] D[\vec{p}(t)] \mathscr{T}[\vec{x}(t), \vec{p}(t)] \rho(\vec{x}, \vec{p}, t)$$

$$= \iint D[\vec{x}(t)] D[\vec{p}(t)] \mathscr{T}[\vec{x}(t), \vec{p}(t)] \delta(\vec{x} - \vec{x}(t)) \delta(\vec{p} - \vec{p}(t)), \qquad (4)$$

where $\mathscr{T}[\vec{x}(t), \vec{p}(t)]$ is the probability of the trajectory $[\vec{x}(t), \vec{p}(t)]$ associated with a noise realization $[\vec{\xi}(t)]$ [1]. In the following, we derive the evolution equation for the observable probability $P(\vec{x}, \vec{p}, t)$.

Equation (3) can be rewritten as

$$\frac{\partial \rho}{\partial t} = -\hat{L}_{\rm d}\rho - \hat{L}_{\rm s}\rho,\tag{5}$$

with the deterministic operator

$$\hat{L}_{\rm d}(t) \equiv \sum_{i} \left[\frac{\partial}{\partial x_i} \left(\frac{\partial H}{\partial p_i}\right) - \frac{\partial}{\partial p_i} \left(\frac{\partial H}{\partial x_i} + \gamma \frac{\partial H}{\partial p_i}\right)\right],$$

and the stochastic operator

$$\hat{L}_{\rm s}(t) \equiv \sum_i \xi_i \frac{\partial}{\partial p_i}$$

Introduce a new probability $\phi(\vec{x}, \vec{p}, t)$ that satisfies

$$\rho(\vec{x}, \vec{p}, t) = \mathcal{T}e^{-\int_0^t L_d(t')dt'}\phi(\vec{x}, \vec{p}, t) = \hat{R}(t)\phi(\vec{x}, \vec{p}, t),$$
(6)

where $\hat{R}(t) \equiv \mathcal{T}e^{-\int_0^t \hat{L}_d(t')dt'}$ with \mathcal{T} representing the time-order operator. Substituting Eq. (6) into Eq. (5), we obtain

$$\frac{\partial\phi}{\partial t} = -\hat{O}\phi,\tag{7}$$

where $\hat{O}(t) \equiv \hat{R}^{-1}(t)\hat{L}_{s}(t)\hat{R}(t)$ with $\hat{R}^{-1}(t) \equiv (\mathcal{T}e^{-\int_{0}^{t}\hat{L}_{d}(t')dt'})^{-1}$. Equation (7) has a formal solution as

$$\phi(\vec{x}, \vec{p}, t) = \mathcal{T}e^{-\int_0^t O(t')dt'} \phi(\vec{x}, \vec{p}, 0)$$

= $\left[\sum_n (-1)^n \int_0^t dt_n \int_0^{t_n} dt_{n-1} \cdots \int_0^{t_2} dt_1 \hat{O}(t_n) \hat{O}(t_{n-1}) \cdots \hat{O}(t_1)\right] \phi(\vec{x}, \vec{p}, 0).$ (8)

Averaging it over different realizations of $[\vec{\xi}]$, we derive that

$$\langle \phi(\vec{x}, \vec{p}, t) \rangle_{\vec{\xi}} = \left[\sum_{n} (-1)^{n} \int_{0}^{t} dt_{n} \int_{0}^{t_{n}} dt_{n-1} \cdots \int_{0}^{t_{2}} dt_{1} \langle \hat{O}(t_{n}) \hat{O}(t_{n-1}) \cdots \hat{O}(t_{1}) \rangle_{\vec{\xi}} \right] \phi(\vec{x}, \vec{p}, 0)$$

$$= \left[\sum_{n} (-1)^{2n} \int_{0}^{t} dt_{2n} \int_{0}^{t_{2n}} dt_{2n-1} \cdots \int_{0}^{t_{2}} dt_{1} \langle \hat{O}(t_{2n}) \hat{O}(t_{2n-1}) \cdots \hat{O}(t_{1}) \rangle_{\vec{\xi}} \right] \phi(\vec{x}, \vec{p}, 0).$$

$$(9)$$

In the second step, we have considered the fact that the noise $\vec{\xi}$ is Gaussian satisfying $\langle \xi_i(t) \rangle_{\vec{\xi}} = 0$ and $\langle \xi_i(t) \xi_j(t') \rangle_{\vec{\xi}} = 2\gamma k_{\rm B} T \delta_{ij} \delta(t-t')$. The higher-order moments that contain odd number of ξ_i are zero. The remaining terms containing even number of ξ_i can be decomposed into a sum of products of the second order moment $\langle \xi_i(t) \xi_j(t') \rangle_{\vec{\xi}}$. For example, the fourth order moment follows

$$\langle \xi_i(t_1)\xi_j(t_2)\xi_k(t_3)\xi_l(t_4)\rangle_{\vec{\xi}} = \langle \xi_i(t_1)\xi_j(t_2)\rangle_{\vec{\xi}}\langle \xi_k(t_3)\xi_l(t_4)\rangle_{\vec{\xi}} + \langle \xi_i(t_1)\xi_k(t_3)\rangle_{\vec{\xi}}\langle \xi_j(t_2)\xi_l(t_4)\rangle_{\vec{\xi}} + \langle \xi_i(t_1)\xi_l(t_4)\rangle_{\vec{\xi}}\langle \xi_j(t_2)\xi_k(t_3)\rangle_{\vec{\xi}}.$$

$$(10)$$

In the right hand side of Eq. (10), the second and third terms vanish because of the time order $t \ge t_{2n} \cdots \ge t_1$. Therefore, Eq. (9) reduces to the form

$$\langle \phi(\vec{x}, \vec{p}, t) \rangle_{\vec{\xi}} = \left[\sum_{n} \left(\int_{0}^{t} dt_{2n} \int_{0}^{t_{2n}} dt_{2n-1} \langle \hat{O}(t_{2n}) \hat{O}(t_{2n-1}) \rangle_{\vec{\xi}} \right) \left(\int_{0}^{t_{2n-1}} dt_{2n-2} \int_{0}^{t_{2n-2}} dt_{2n-3} \langle \hat{O}(t_{2n-2}) \hat{O}(t_{2n-3}) \rangle_{\vec{\xi}} \right) \\ \times \cdots \left(\int_{0}^{t_{3}} dt_{2} \int_{0}^{t_{2}} dt_{1} \langle \hat{O}(t_{2}) \hat{O}(t_{1}) \rangle \right) \phi(\vec{x}, \vec{p}, 0).$$

$$(11)$$

One of the integral in Eq. (11) is calculated as

$$\int_{0}^{t_{3}} dt_{2} \int_{0}^{t_{2}} dt_{1} \langle \hat{O}(t_{2}) \hat{O}(t_{1}) \rangle \\
= \sum_{ij} \int_{0}^{t_{3}} dt_{2} \int_{0}^{t_{2}} dt_{1} \langle \xi_{i}(t_{2}) \xi_{j}(t_{1}) \rangle_{\vec{\xi}} \hat{R}^{-1}(t_{2}) \frac{\partial}{\partial p_{i}} \hat{R}(t_{2}) \hat{R}^{-1}(t_{1}) \frac{\partial}{\partial p_{j}} \hat{R}(t_{1}) \\
= 2\gamma k_{\mathrm{B}} T \sum_{ij} \int_{0}^{t_{3}} dt_{2} \int_{0}^{t_{2}} dt_{1} \delta_{ij} \delta(t_{2} - t_{1}) \hat{R}^{-1}(t_{2}) \frac{\partial}{\partial p_{i}} \hat{R}(t_{2}) \hat{R}^{-1}(t_{1}) \frac{\partial}{\partial p_{j}} \hat{R}(t_{1}) \\
= \gamma k_{\mathrm{B}} T \sum_{i} \int_{0}^{t_{3}} dt_{2} \hat{R}^{-1}(t_{2}) \frac{\partial^{2}}{\partial p_{i}^{2}} \hat{R}(t_{2}).$$
(12)

Then Eq. (11) proceeds as

$$\langle \phi(\vec{x}, \vec{p}, t) \rangle_{\vec{\xi}} = \left[\sum_{n} (\gamma k_{\rm B} T)^{n} (\sum_{i} \int_{0}^{t} dt_{2n} \hat{R}^{-1}(t_{2n}) \frac{\partial^{2}}{\partial p_{i}^{2}} \hat{R}(t_{2n})) (\sum_{i} \int_{0}^{t_{2n}} dt_{2n-2} \hat{R}^{-1}(t_{2n-2}) \frac{\partial^{2}}{\partial p_{i}^{2}} \hat{R}(t_{2n-2})) \right. \\ \left. \times \cdots (\sum_{i} \int_{0}^{t_{4}} dt_{2} \hat{R}^{-1}(t_{2}) \frac{\partial^{2}}{\partial p_{i}^{2}} \hat{R}(t_{2})) \right] \phi(\vec{x}, \vec{p}, 0) \\ = \left[\sum_{n} (\gamma k_{\rm B} T)^{n} (\sum_{i} \int_{0}^{t} dt_{n} \hat{R}^{-1}(t_{n}) \frac{\partial^{2}}{\partial p_{i}^{2}} \hat{R}(t_{n})) (\sum_{i} \int_{0}^{t_{n}} dt_{n-1} \hat{R}^{-1}(t_{n-1}) \frac{\partial^{2}}{\partial p_{i}^{2}} \hat{R}(t_{n-1})) \right. \\ \left. \times \cdots (\sum_{i} \int_{0}^{t_{2}} dt_{1} \hat{R}^{-1}(t_{1}) \frac{\partial^{2}}{\partial p_{i}^{2}} \hat{R}(t_{1})) \right] \phi(\vec{x}, \vec{p}, 0).$$

$$(13)$$

Taking derivative of Eq. (13) over time t, we obtain

$$\frac{\partial}{\partial t} \langle \phi(\vec{x}, \vec{p}, t) \rangle_{\vec{\xi}} = \left[\sum_{n=0}^{\infty} (\gamma k_{\rm B} T)^n (\sum_i \hat{R}^{-1}(t) \frac{\partial^2}{\partial p_i^2} \hat{R}(t)) (\sum_i \int_0^t dt_{n-1} \hat{R}^{-1}(t_{n-1}) \frac{\partial^2}{\partial p_i^2} \hat{R}(t_{n-1})) \right. \\
\left. \times \cdots (\sum_i \int_0^{t_2} dt_1 \hat{R}^{-1}(t_1) \frac{\partial^2}{\partial p_i^2} \hat{R}(t_1)) \right] \phi(\vec{x}, \vec{p}, 0) \\
= \gamma k_{\rm B} T (\sum_i \hat{R}^{-1}(t) \frac{\partial^2}{\partial p_i^2} \hat{R}(t)) \left[\sum_{n=1}^{\infty} (\gamma k_{\rm B} T)^{n-1} (\sum_i \int_0^t dt_{n-1} \hat{R}^{-1}(t_{n-1}) \frac{\partial^2}{\partial p_i^2} \hat{R}(t_{n-1})) \right. \\
\left. \times \cdots (\sum_i \int_0^{t_2} dt_1 \hat{R}^{-1}(t_1) \frac{\partial^2}{\partial p_i^2} \hat{R}(t_1)) \right] \phi(\vec{x}, \vec{p}, 0) \\
= \gamma k_{\rm B} T (\sum_i \hat{R}^{-1}(t) \frac{\partial^2}{\partial p_i^2} \hat{R}(t)) \langle \phi(\vec{x}, \vec{p}, t) \rangle_{\vec{\xi}}.$$
(14)

Therefore, the observable probability $P(\vec{x}, \vec{p}, t) = \langle \rho(\vec{x}, \vec{p}, t) \rangle_{\vec{\xi}} = \hat{R}(t) \langle \phi(\vec{x}, \vec{p}, t) \rangle_{\vec{\xi}}$ follows the evolution equation

$$\frac{\partial P}{\partial t} = -\hat{L}_{d}\hat{R}(t)\langle\phi(\vec{x},\vec{p},t)\rangle_{\vec{\xi}} + \hat{R}(t)\frac{\partial}{\partial t}\langle\phi(\vec{x},\vec{p},t)\rangle_{\vec{\xi}}
= (-\hat{L}_{d} + \gamma k_{B}T\sum_{i}\frac{\partial^{2}}{\partial p_{i}^{2}})\hat{R}(t)\langle\phi(\vec{x},\vec{p},t)\rangle_{\vec{\xi}}
= \sum_{i}[-\frac{\partial}{\partial x_{i}}(\frac{\partial H}{\partial p_{i}}P) + \frac{\partial}{\partial p_{i}}(\frac{\partial H}{\partial x_{i}}P + \gamma\frac{\partial H}{\partial p_{i}}P) + \gamma k_{B}T\frac{\partial^{2}P}{\partial p_{i}^{2}}],$$
(15)

which is equivalent to Eq. (4) in the main text.

II. SHORTCUTS TO ISOTHERMALITY WITH MULTIPLE CONTROL PARAMETERS

The framework of the shortcut scheme was originally developed for systems with single control parameter [2-4]. To establish a general fromalism, we extend this framework for systems with multiple control parameters.

In the shortcut scheme, the system evolves according to Eq. (15) with $H = H_0 + H_a$. Substituting the instantaneous equilibrium distribution

$$P_{\rm eq}(\vec{x}, \vec{p}, \vec{\lambda}) = e^{\beta [F(\vec{\lambda}) - H_{\rm o}(\vec{x}, \vec{p}, \vec{\lambda})]}$$
(16)

into Eq. (15), we obtain the requirement for the auxillary Hamiltonian $H_{\rm a}$ as

$$\sum_{\mu} \left(\frac{dF}{d\lambda_{\mu}} - \frac{\partial U_{\rm o}}{\partial\lambda_{\mu}}\right) \dot{\lambda}_{\mu} = \sum_{i} \left(\frac{\gamma}{\beta} \frac{\partial^{2} H_{\rm a}}{\partial p_{i}^{2}} - \gamma p_{i} \frac{\partial H_{\rm a}}{\partial p_{i}} + \frac{\partial H_{\rm a}}{\partial p_{i}} \frac{\partial U_{\rm o}}{\partial x_{i}} - p_{i} \frac{\partial H_{\rm a}}{\partial x_{i}}\right). \tag{17}$$

The solution for the auxillary Hamiltonian is $H_{\rm a}(\vec{x},\vec{p},t) = \sum_{\mu} \dot{\lambda}_{\mu} f_{\mu}(\vec{x},\vec{p},\vec{\lambda})$ with $f_{\mu}(\vec{x},\vec{p},\vec{\lambda})$ satisfying

$$\frac{dF}{d\lambda_{\mu}} - \frac{\partial U_{\rm o}}{\partial\lambda_{\mu}} = \sum_{i} \left(\frac{\gamma}{\beta} \frac{\partial^{2} f_{\mu}}{\partial p_{i}^{2}} - \gamma p_{i} \frac{\partial f_{\mu}}{\partial p_{i}} + \frac{\partial f_{\mu}}{\partial p_{i}} \frac{\partial U_{\rm o}}{\partial x_{i}} - p_{i} \frac{\partial f_{\mu}}{\partial x_{i}}\right). \tag{18}$$

Once the form of the original potential $U_{\rm o}$ is given, we can solve Eq. (18) for the function $f_{\mu}(\vec{x}, \vec{p}, \vec{\lambda})$. With the boundary condition

$$\dot{\vec{\lambda}}(0) = \dot{\vec{\lambda}}(\tau) = 0, \tag{19}$$

we can realize the shortcut scheme for systems with multi-parameters.

III. GENERAL FORMALISM: THE MEAN WORK DONE IN THE PROCESS DRIVEN BY SHORTCUTS TO ISOTHERMALITY

In this section, we will derive the work done in the shortcut scheme, and show its geometric expression.

A. Geometric approach to the irreversible work

The work done in an individual stochastic trajectory reads [2]

$$w[\vec{x}(t), \vec{p}(t)] \equiv \int_{0}^{\tau} dt \frac{\partial H_{o}(\vec{x}(t), \vec{p}(t), \vec{\lambda})}{\partial t} + \int_{0}^{\tau} dt \frac{\partial H_{a}(\vec{x}(t), \vec{p}(t), t)}{\partial t}$$
$$= \int_{0}^{\tau} dt \frac{\partial H_{o}(\vec{x}(t), \vec{p}(t), \vec{\lambda})}{\partial t} + \sum_{i} \int_{0}^{\tau} dt (\frac{dH_{a}}{dt} - \dot{x}_{i}(t) \frac{\partial H_{a}}{\partial x_{i}} - \dot{p}_{i}(t) \frac{\partial H_{a}}{\partial p_{i}})$$
$$= \int_{0}^{\tau} dt \frac{\partial H_{o}(\vec{x}(t), \vec{p}(t), \vec{\lambda})}{\partial t} - \sum_{i} \int_{0}^{\tau} dt (\dot{x}_{i}(t) \frac{\partial H_{a}(\vec{x}(t), \vec{p}(t), t)}{\partial x_{i}} + \dot{p}_{i}(t) \frac{\partial H_{a}(\vec{x}(t), \vec{p}(t), t)}{\partial p_{i}}).$$
(20)

In the above derivations, we have used integration by part and considered the boundary conditions in Eq. (19). Taking an ensemble average over the trajectory work w in Eq. (20), we obtain the mean work as

$$\begin{split} W &\equiv \langle w \rangle_{\vec{\xi}} = \iint D[\vec{x}(t)] D[\vec{p}(t)] \mathscr{F}[\vec{x}(t), \vec{p}(t)] w[\vec{x}(t), \vec{p}(t)] \\ &= \iint D[\vec{x}(t)] D[\vec{p}(t)] \mathscr{F}[\vec{x}(t), \vec{p}(t)] \int_{0}^{\tau} dt \iint d\vec{x} d\vec{p} \delta(\vec{x} - \vec{x}(t)) \delta(\vec{p} - \vec{p}(t)) \\ &\times \left[\frac{\partial H_{o}(\vec{x}(t), \vec{p}(t), \vec{\lambda})}{\partial t} - \sum_{i} (\dot{x}_{i}(t)) \frac{\partial H_{a}(\vec{x}(t), \vec{p}(t), t)}{\partial x_{i}} + \dot{p}_{i}(t) \frac{\partial H_{a}(\vec{x}(t), \vec{p}(t), t)}{\partial p_{i}}) \right] \\ &= \int_{0}^{\tau} dt \iint d\vec{x} d\vec{p} \left[\frac{\partial H_{o}(\vec{x}, \vec{p}, \vec{\lambda})}{\partial t} \langle \delta(\vec{x} - \vec{x}(t)) \delta(\vec{p} - \vec{p}(t)) \rangle_{\vec{\xi}} \\ &- \sum_{i} \left(\frac{\partial H_{a}(\vec{x}, \vec{p}, t)}{\partial x_{i}} \langle \dot{x}_{i}(t) \delta(\vec{x} - \vec{x}(t)) \delta(\vec{p} - \vec{p}(t)) \rangle_{\vec{\xi}} + \frac{\partial H_{a}(\vec{x}, \vec{p}, t)}{\partial p_{i}} \langle \dot{p}_{i}(t) \delta(\vec{x} - \vec{x}(t)) \delta(\vec{p} - \vec{p}(t)) \rangle_{\vec{\xi}} \right] \\ &= \int_{0}^{\tau} dt \iint d\vec{x} d\vec{p} \left[\frac{\partial H_{o}(\vec{x}, \vec{p}, \vec{\lambda})}{\partial t} P(\vec{x}, \vec{p}, t) \\ &- \sum_{i} \left(\frac{\partial H_{a}(\vec{x}, \vec{p}, t)}{\partial x_{i}} \langle \dot{x}_{i}(t) \rho(\vec{x}, \vec{p}, t) \rangle_{\vec{\xi}} + \frac{\partial H_{a}(\vec{x}, \vec{p}, t)}{\partial p_{i}} \langle \dot{p}_{i}(t) \rho(\vec{x}, \vec{p}, t) \rangle_{\vec{\xi}} \right] \end{split}$$

In the shortcut scheme, the system keeps in the instantaneous equilibrium state, $P = P_{eq} = \exp[\beta(F - H_o)]$, which leads to [2] $\Delta F = \int_0^{\tau} dt \iint d\vec{x} d\vec{p} P_{eq} \partial_t H_o$. The irreversible work $W_{irr} \equiv W - \Delta F$ then follows as

$$W_{\rm irr} = W - \iint d\vec{x} d\vec{p} \int_0^\tau dt \frac{\partial H_{\rm o}(\vec{x}, \vec{p}, \vec{\lambda})}{\partial t} P_{\rm eq}(\vec{x}, \vec{p}, t) = -\iint d\vec{x} d\vec{p} \sum_i \int_0^\tau dt (\frac{\partial H_{\rm a}(\vec{x}, \vec{p}, t)}{\partial x_i} \langle \dot{x}_i(t) \rho(\vec{x}, \vec{p}, t) \rangle_{\vec{\xi}} + \frac{\partial H_{\rm a}(\vec{x}, \vec{p}, t)}{\partial p_i} \langle \dot{p}_i(t) \rho(\vec{x}, \vec{p}, t) \rangle_{\vec{\xi}}).$$
(22)

With Eq. (2), we can calculate $\langle \dot{x}_i(t)\rho(\vec{x},\vec{p},t)\rangle_{\vec{\xi}}$ and $\langle \dot{p}_i(t)\rho(\vec{x},\vec{p},t)\rangle_{\vec{\xi}}$ as

$$\begin{aligned} \langle \dot{x}_{i}(t)\rho(\vec{x},\vec{p},t)\rangle_{\vec{\xi}} &= \iint D[\vec{x}(t)]D[\vec{p}(t)]\mathcal{T}[\vec{x}(t),\vec{p}(t)]\dot{x}_{i}(t)\delta(\vec{x}-\vec{x}(t))\delta(\vec{p}-\vec{p}(t)) \\ &= \iint D[\vec{x}(t)]D[\vec{p}(t)]\mathcal{T}[\vec{x}(t),\vec{p}(t)]\delta(\vec{x}-\vec{x}(t))\delta(\vec{p}-\vec{p}(t))\frac{\partial H(\vec{x}(t),\vec{p}(t),t)}{\partial p_{i}} \\ &= \frac{\partial H(\vec{x},\vec{p},t)}{\partial p_{i}}\iint D[\vec{x}(t)]D[\vec{p}(t)]\mathcal{T}[\vec{x}(t),\vec{p}(t)]\delta(\vec{x}-\vec{x}(t))\delta(\vec{p}-\vec{p}(t)) \\ &= \frac{\partial H(\vec{x},\vec{p},t)}{\partial p_{i}}P(\vec{x},\vec{p},t), \end{aligned}$$
(23)

and

$$\begin{aligned} \langle \dot{p}_i(t)\rho(\vec{x},\vec{p},t) \rangle_{\vec{\xi}} &= \iint D[\vec{x}(t)]D[\vec{p}(t)]\mathscr{T}[\vec{x}(t),\vec{p}(t)]\dot{p}_i(t)\delta(\vec{x}-\vec{x}(t))\delta(\vec{p}-\vec{p}(t)) \\ &= \iint D[\vec{x}(t)]D[\vec{p}(t)]\mathscr{T}[\vec{x}(t),\vec{p}(t)]\delta(\vec{x}-\vec{x}(t))\delta(\vec{p}-\vec{p}(t))(-\frac{\partial H(\vec{x}(t),\vec{p}(t),t)}{\partial x_i} - \gamma \dot{x}_i(t) + \xi_i(t)) \\ &= -(\frac{\partial H(\vec{x},\vec{p},t)}{\partial x_i} + \gamma \frac{\partial H(\vec{x},\vec{p},t)}{\partial p_i})P(\vec{x},\vec{p},t) + \langle \xi_i(t)\rho(\vec{x},\vec{p},t) \rangle_{\vec{\xi}}. \end{aligned}$$
(24)

Since the stochastic force $\vec{\xi}(t)$ commutes with the deterministic operator $\hat{L}_{\rm d}(t)$, we have

$$\begin{aligned} \langle \xi_{i}(t)\rho(\vec{x},\vec{p},t) \rangle_{\vec{\xi}} &= \langle \xi_{i}(t)\hat{R}(t)\phi(\vec{x},\vec{p},0) \rangle_{\vec{\xi}} \\ &= \hat{R}(t) \langle \xi_{i}(t) [\sum_{n=0}^{\infty} (-1)^{n} \int_{0}^{t} dt_{n} \int_{0}^{t_{n}} dt_{n-1} \cdots \int_{0}^{t_{2}} dt_{1} \hat{O}(t_{n}) \hat{O}(t_{n-1}) \cdots \hat{O}(t_{1})] \phi(\vec{x},\vec{p},0) \rangle_{\vec{\xi}} \\ &= \hat{R}(t) [\sum_{n=0}^{\infty} (-1)^{n} \int_{0}^{t} dt_{n} \langle \xi_{i}(t) \hat{O}(t_{n}) \rangle_{\vec{\xi}} \int_{0}^{t_{n}} dt_{n-1} \cdots \int_{0}^{t_{2}} dt_{1} \langle \hat{O}(t_{n-1}) \cdots \hat{O}(t_{1}) \rangle_{\vec{\xi}}] \phi(\vec{x},\vec{p},0) \\ &= -\hat{R}(t) (\gamma k_{\mathrm{B}} T) \hat{R}^{-1}(t) \frac{\partial}{\partial p_{i}} \hat{R}(t) [\sum_{n=1}^{\infty} (-1)^{n-1} \int_{0}^{t} dt_{n-1} \cdots \int_{0}^{t_{2}} dt_{1} \langle \hat{O}(t_{n-1}) \cdots \hat{O}(t_{1}) \rangle_{\vec{\xi}}] \phi(\vec{x},\vec{p},0) \\ &= -\gamma k_{\mathrm{B}} T \frac{\partial}{\partial p_{i}} \hat{R}(t) \langle \phi(\vec{x},\vec{p},t) \rangle_{\vec{\xi}} \end{aligned}$$

$$(25)$$

Combining Eqs. (23), (24), and (25), we obtain

$$\begin{split} W_{\rm irr} &= -\sum_{i} \int_{0}^{\tau} dt \iint d\vec{x} d\vec{p} [\frac{\partial H_{\rm a}}{\partial x_{i}} \frac{\partial H}{\partial p_{i}} P_{\rm eq} - \frac{\partial H_{\rm a}}{\partial p_{i}} (\frac{\partial H}{\partial x_{i}} P_{\rm eq} + \gamma \frac{\partial H}{\partial p_{i}} P_{\rm eq} + \gamma k_{\rm B} T \frac{\partial P_{\rm eq}}{\partial p_{i}})] \\ &= -\sum_{i} \int_{0}^{\tau} dt \iint d\vec{x} d\vec{p} [\frac{\partial H_{\rm a}}{\partial x_{i}} \frac{\partial H_{\rm o}}{\partial p_{i}} - \frac{\partial H_{\rm a}}{\partial p_{i}} \frac{\partial H_{\rm o}}{\partial x_{i}} - \gamma (\frac{\partial H_{\rm a}}{\partial p_{i}})^{2}] P_{\rm eq} \\ &= -\sum_{i} \int_{0}^{\tau} dt \iint d\vec{x} d\vec{p} [-\frac{1}{\beta} \frac{\partial H_{\rm a}}{\partial x_{i}} \frac{\partial P_{\rm eq}}{\partial p_{i}} + \frac{1}{\beta} \frac{\partial H_{\rm a}}{\partial p_{i}} \frac{\partial P_{\rm eq}}{\partial x_{i}} - \gamma (\frac{\partial H_{\rm a}}{\partial p_{i}})^{2} P_{\rm eq}] \\ &= -\sum_{i} \int_{0}^{\tau} dt \iint d\vec{x} d\vec{p} [-\frac{1}{\beta} \frac{\partial}{\partial p_{i}} (\frac{\partial H_{\rm a}}{\partial x_{i}} P_{\rm eq}) + \frac{1}{\beta} \frac{\partial}{\partial x_{i}} (\frac{\partial H_{\rm a}}{\partial p_{i}} P_{\rm eq}) - \gamma (\frac{\partial H_{\rm a}}{\partial p_{i}})^{2} P_{\rm eq}] \\ &= \gamma \sum_{i} \int_{0}^{\tau} dt \iint d\vec{x} d\vec{p} (\frac{\partial H_{\rm a}}{\partial p_{i}})^{2} P_{\rm eq} \\ &= \gamma \sum_{\mu\nu} \int_{0}^{\tau} dt \dot{\lambda}_{\mu} \dot{\lambda}_{\nu} \iint d\vec{x} d\vec{p} \frac{\partial f_{\mu}}{\partial p_{i}} \frac{\partial f_{\nu}}{\partial p_{i}} P_{\rm eq} \\ &= \sum_{\mu\nu} \int_{0}^{\tau} dt \dot{\lambda}_{\mu} \dot{\lambda}_{\nu} g_{\mu\nu}, \end{split}$$
 (26)

with the metric

$$g_{\mu\nu} = \gamma \sum_{i} \iint d\vec{x} d\vec{p} \frac{\partial f_{\mu}}{\partial p_{i}} \frac{\partial f_{\nu}}{\partial p_{i}} P_{\text{eq}} \equiv \gamma \sum_{i} \left\langle \frac{\partial f_{\mu}}{\partial p_{i}} \frac{\partial f_{\nu}}{\partial p_{i}} \right\rangle_{\text{eq}}.$$
(27)

In the derivations of Eq. (26), we have used integration by part and assumed that the boundary term

$$\sum_{i} \left(\frac{\partial H_{\mathbf{a}}}{\partial x_{i}} P_{\mathbf{eq}}\right)|_{p_{i}=+\infty} = \sum_{i} \left(\frac{\partial H_{\mathbf{a}}}{\partial x_{i}} P_{\mathbf{eq}}\right)|_{p_{i}=-\infty} = 0,$$

and

$$\sum_{i} \left(\frac{\partial H_{\mathbf{a}}}{\partial p_{i}} P_{\mathbf{eq}}\right)|_{x_{i}=+\infty} = \sum_{i} \left(\frac{\partial H_{\mathbf{a}}}{\partial p_{i}} P_{\mathbf{eq}}\right)|_{x_{i}=-\infty} = 0.$$

Equation (26) is equivlant to Eq. (7) in the main text.

B. Positive semi-definteness of the metric $g_{\mu\nu}$

The positive semi-definiteness of the metric in Eq. (27) are guaranteed by the structure, $g_{\mu\nu} = \gamma \sum_i \langle \partial_{p_i} f_{\mu} \partial_{p_i} f_{\nu} \rangle_{\text{eq}}$. For any vector $\vec{v} \equiv (v_1, v_2, \cdots, v_M)$, we have

$$\vec{v}^{T}g\vec{v} = \gamma \sum_{\mu\nu} v_{\mu}v_{\nu} \sum_{i} \left\langle \frac{\partial f_{\mu}}{\partial p_{i}} \frac{\partial f_{\nu}}{\partial p_{i}} \right\rangle_{eq}$$

$$= \gamma \sum_{i} \left\langle \left(\sum_{\mu} v_{\mu} \frac{\partial f_{\mu}}{\partial p_{i}}\right) \left(\sum_{\nu} v_{\nu} \frac{\partial f_{\nu}}{\partial p_{i}}\right) \right\rangle_{eq}$$

$$= \gamma \sum_{i} \left\langle \left(\sum_{\mu} v_{\mu} \frac{\partial f_{\mu}}{\partial p_{i}}\right)^{2} \right\rangle_{eq}$$

$$= \gamma \sum_{i} \int d\vec{x} d\vec{p} P_{eq} \left(\sum_{\mu} v_{\mu} \frac{\partial f_{\mu}}{\partial p_{i}}\right)^{2}.$$
(28)

The integrand in Eq. (28) is non-negative, which ensures the non-negativity of $\vec{v}^T g \vec{v}$. Therefore, we prove that the metric in Eq. (27) is positive semi-definite.

C. The $1/\tau$ scaling of the irreversible work

It is natural to choose the function form of the protocol $\vec{\lambda}(t) = \vec{\Lambda}(t/\tau)$. After a change of variable $s \equiv t/\tau$, the control protocol $\vec{\Lambda}(s)$ is independent of the protocol duration τ . The irreversible work in Eq. (26) follows

$$\begin{split} W_{\rm irr} &= \gamma \sum_{\mu\nu i} \int_0^\tau dt \dot{\lambda}_\mu(t) \dot{\lambda}_\nu(t) \iint d\vec{x} d\vec{p} \frac{\partial f_\mu(\vec{x}, \vec{p}, \vec{\lambda}(t))}{\partial p_i} \frac{\partial f_\nu(\vec{x}, \vec{p}, \vec{\lambda}(t))}{\partial p_i} P_{\rm eq}(\vec{x}, \vec{p}, \vec{\lambda}(t)) \\ &= \frac{\gamma}{\tau} \sum_{\mu\nu i} \int_0^1 ds \Lambda_\mu^{'}(s) \Lambda_\nu^{'}(s) \iint d\vec{x} d\vec{p} \frac{\partial f_\mu(\vec{x}, \vec{p}, \vec{\Lambda}(s))}{\partial p_i} \frac{\partial f_\nu(\vec{x}, \vec{p}, \vec{\Lambda}(s))}{\partial p_i} P_{\rm eq}(\vec{x}, \vec{p}, \vec{\Lambda}(s)), \end{split}$$

where the prime in $\Lambda'_{\mu}(s)$ represents the derivative of $\Lambda_{\mu}(s)$ with respective to s. The irriversible work W_{irr} is inversely proportional to the protocol duration τ .

IV. GENERAL FORMALISM: SOLVING THE GEODESIC EQUATION WITH SHOOTING METHOD

According to Eq. (26), the task of designing the optimal protocol in the shortcut scheme is converted to finding the geodesic path in the parameter space. The geodesic path is obtained by solving the geodesic equation

$$\ddot{\lambda}_{\mu} + \frac{1}{2} \sum_{\nu \kappa \iota} (g^{-1})_{\iota \mu} (\frac{\partial g_{\iota \nu}}{\partial \lambda_{\kappa}} + \frac{\partial g_{\iota \kappa}}{\partial \lambda_{\nu}} - \frac{\partial g_{\nu \kappa}}{\partial \lambda_{\iota}}) \dot{\lambda}_{\nu} \dot{\lambda}_{\kappa} = 0,$$
⁽²⁹⁾

with boundary conditions $\vec{\lambda}(0) = \vec{\lambda}^0$, $\vec{\lambda}(\tau) = \vec{\lambda}^{\tau}$, and $\vec{\lambda}(0) = \vec{\lambda}(\tau) = 0$. Shooting method is one of the popular tools that treats the above two-point boundary values problem as an initial value problem [5]. Specifically, the shooting method solves the initial value problem

$$\ddot{\lambda}_{\mu} = y_{\mu}(t, \vec{\lambda}, \vec{\dot{\lambda}}) \equiv \frac{1}{2} \sum_{\nu \kappa \iota} (g^{-1})_{\iota \mu} (\frac{\partial g_{\nu \kappa}}{\partial \lambda_{\iota}} - \frac{\partial g_{\iota \nu}}{\partial \lambda_{\kappa}} - \frac{\partial g_{\iota \kappa}}{\partial \lambda_{\nu}}) \dot{\lambda}_{\nu} \dot{\lambda}_{\kappa}, \tag{30}$$

with the initial conditions $\vec{\lambda}(0) = \vec{\lambda}^0$ and $\dot{\vec{\lambda}}(0+) = \vec{d}$. We remark here that the first order derivation $\dot{\vec{\lambda}}(0)$ is not continuous at t = 0, noticing $\dot{\vec{\lambda}}(0) = 0$. The initial rate \vec{d} is updated until the solution of Eq. (30) satisfies the boundary condition $\vec{\lambda}(\tau) = \vec{\lambda}^{\tau}$. The shooting method can be realized by using the Eular algorithm to solve Eq. (30) and Newton's method [6] to approach the final condition $\vec{\lambda}(\tau) = \vec{\lambda}^{\tau}$. To update the initial rate \vec{d} , we treat the protocol

as a function of the initial rate, i.e., $\vec{\lambda}(t, \vec{d})$, and define $z_{\mu\nu}(t, \vec{d}) \equiv \partial_{d_{\nu}} \lambda_{\mu}(t, \vec{d})$. At the final time τ , it follows that in Newton's method, the solution of the equation $\vec{\lambda}^{\tau} = \vec{\lambda}(\tau, \vec{d})$ is approximated as the solution of the equation

$$\vec{\lambda}^{\tau} \approx \vec{\lambda}(\tau, \vec{d}^{(k)}) + z(\tau, \vec{d}^{(k)}) (\vec{d}^{(k+1)} - \vec{d}^{(k)}), \tag{31}$$

where $d^{(k)}$ represents the current iteration and $d^{(k+1)}$ represents the next iteration. Rearranging Eq. (31) yields

$$\vec{d}^{(k+1)} = \vec{d}^{(k)} + z^{-1}(\tau, \vec{d}^{(k)}) (\vec{\lambda}^{\tau} - \vec{\lambda}(\tau, \vec{d}^{(k)})),$$
(32)

which gives the process to obtain each new iteration $\vec{d}^{(k+1)}$ from the previous iteration $\vec{d}^{(k)}$. Here, $z^{-1}(\tau, \vec{d}^{(k)})$ in Eq. (32) is obtained by solving the evolution equation as

$$\ddot{z}_{\mu\nu}(t,\vec{d}) = \frac{\partial\lambda_{\mu}}{\partial d_{\nu}} = \frac{\partial y_{\mu}}{\partial d_{\nu}}$$

$$= \sum_{\kappa} \left(\frac{\partial y_{\mu}}{\partial \lambda_{\kappa}} \frac{\partial\lambda_{\kappa}}{\partial d_{\nu}} + \frac{\partial y_{\mu}}{\partial \dot{\lambda}_{\kappa}} \frac{\partial\dot{\lambda}_{\kappa}}{\partial d_{\nu}} \right)$$

$$= \sum_{\kappa} \left(\frac{\partial y_{\mu}}{\partial \lambda_{\kappa}} z_{\kappa\nu} + \frac{\partial y_{\mu}}{\partial \dot{\lambda}_{\kappa}} \dot{z}_{\kappa\nu} \right), \qquad (33)$$

which is derived by taking derivative of Eq. (30) over \vec{d} . The accompanied initial conditions follow as $z_{\mu\nu}(0, \vec{d}) = 0$ and $\dot{z}_{\mu\nu}(0+, \vec{d}) = \delta_{\mu\nu}$. The shooting method to solve the geodesic equation (29) is summarized as follows. Firstly, choosing a proper initial rate $\vec{d}^{(1)}$, we solve Eqs. (30) and (33) to obtain the first iteration $\vec{\lambda}(\tau, \vec{d}^{(1)})$ and $z(\tau, \vec{d}^{(1)})$. Secondly, we get the updated rate $\vec{d}^{(2)}$ by using Eq. (32) and repeat the first step to solve for the next iteration $\vec{\lambda}(\tau, \vec{d}^{(2)})$ and $z(\tau, \vec{d}^{(2)})$. The iterator finally stops in the *k*th iteration when $|\vec{\lambda}^{\tau} - \vec{\lambda}(\tau, \vec{d}^{(k)})| < \epsilon$ with ϵ representing the termination precision. Then, the solution of the the geodesic equation (29) is $\vec{\lambda}(t, \vec{d}^{(k)})$.

V. EXAMPLE: UNDERDAMPED BROWNIAN MOTION

A. The auxiliary Hamiltonian for an one-dimensional system

We consider an underdamped Brownian particle system in an one-dimensional harmonic potential with the Hamiltonian

$$H_{\rm o}(x, p, \vec{\lambda}) = \frac{p^2}{2} + U_{\rm o}(x, \vec{\lambda}), \tag{34}$$

where $U_{\rm o}(x,\vec{\lambda}) = \lambda_1(t)x^2/2 - \lambda_2(t)x$ is a controllable potential. The auxiliary Hamiltonian $H_{\rm a} = H_{\rm a}(x,p,t)$ follows

$$\left(\frac{dF}{d\lambda_1} - \frac{\partial U_o}{\partial \lambda_1}\right)\dot{\lambda}_1 + \left(\frac{dF}{d\lambda_2} - \frac{\partial U_o}{\partial \lambda_2}\right)\dot{\lambda}_2 = \frac{\gamma}{\beta}\frac{\partial^2 H_a}{\partial p^2} - \gamma p\frac{\partial H_a}{\partial p} + \frac{\partial U_o}{\partial x}\frac{\partial H_a}{\partial p} - p\frac{\partial H_a}{\partial x}.$$
(35)

The function f_1 and f_2 in the auxiliary Hamiltonian $U_a(x, p, t) = \dot{\lambda}_1 f_1(x, p, \lambda_1, \lambda_2) + \dot{\lambda}_2 f_2(x, p, \lambda_1, \lambda_2)$ satisfy the following equations

$$\frac{\gamma}{\beta}\frac{\partial^2 f_1}{\partial p^2} - \gamma p \frac{\partial f_1}{\partial p} + \frac{\partial U_o}{\partial x}\frac{\partial f_1}{\partial p} - p \frac{\partial f_1}{\partial x} = \frac{dF}{d\lambda_1} - \frac{\partial U_o}{\partial \lambda_1},\tag{36}$$

and

$$\frac{\gamma}{\beta}\frac{\partial^2 f_2}{\partial p^2} - \gamma p \frac{\partial f_2}{\partial p} + \frac{\partial U_o}{\partial x}\frac{\partial f_2}{\partial p} - p \frac{\partial f_2}{\partial x} = \frac{dF}{d\lambda_2} - \frac{\partial U_o}{\partial \lambda_2}.$$
(37)

By assuming that $f_1 = a_1(t)p^2 + a_2(t)xp + a_3(t)p + a_4(t)x^2 + a_5(t)x$, we can exactly derive the form

$$f_1(x, p, \lambda_1, \lambda_2) = \frac{1}{4\gamma\lambda_1} [(p - \gamma x)^2 + \lambda_1 x^2] - \frac{\lambda_2 p}{2\lambda_1^2} + (\frac{\gamma\lambda_2}{2\lambda_1^2} - \frac{\lambda_2}{2\gamma\lambda_1})x.$$
(38)

With similar derivations, we can obtain

$$f_2(x, p, \lambda_1, \lambda_2) = \frac{p}{\lambda_1} - \frac{\gamma x}{\lambda_1}.$$
(39)

Therefore, the auxiliary Hamiltonian takes the form

$$H_{\rm a}(x,p,t) = \dot{\lambda}_1 \{ \frac{1}{4\gamma\lambda_1} [(p-\gamma x)^2 + \lambda_1 x^2] - \frac{\lambda_2 p}{2\lambda_1^2} + (\frac{\gamma\lambda_2}{2\lambda_1^2} - \frac{\lambda_2}{2\gamma\lambda_1})x \} + \dot{\lambda}_2 (\frac{p}{\lambda_1} - \frac{\gamma x}{\lambda_1}).$$
(40)

B. The geodesic protocol for an underdamped Brownian particle system

The metric in Eq. (27) for the current underdamped Brownian motion takes the form

$$g = \begin{pmatrix} \frac{1}{4\beta\gamma\lambda_1^2} + \frac{\gamma}{4\beta\lambda_1^3} + \frac{\gamma\lambda_2^2}{\lambda_1^4} & -\frac{\gamma\lambda_2}{\lambda_1^3} \\ -\frac{\gamma\lambda_2}{\lambda_1^3} & \frac{\gamma}{\lambda_1^2} \end{pmatrix},$$

which results in the geodesic equations for the minimal work as

$$\ddot{\lambda}_{1} - \frac{\lambda_{1}^{2}(3\gamma^{2} + 2\lambda_{1})}{2\lambda_{1}(\gamma^{2} + \lambda_{1})} = 0,$$

$$\ddot{\lambda}_{2} - \frac{2\dot{\lambda}_{1}\dot{\lambda}_{2}}{\lambda_{1}} + \frac{\dot{\lambda}_{1}^{2}\lambda_{2}(\gamma^{2} + 2\lambda_{1})}{2\lambda_{1}^{2}(\gamma^{2} + \lambda_{1})} = 0.$$
 (41)

Two boundary conditions $\vec{\lambda}(0) = \vec{\lambda}^0$ and $\vec{\lambda}(\tau) = \vec{\lambda}^{\tau}$ are accompanied with the geodesic equation. We first solve Eq. (41) using the shooting method mentioned above. The geodesic equation (41) can be rewritten as

$$\ddot{\lambda}_1 = y_1(t, \vec{\lambda}, \dot{\vec{\lambda}}) \equiv \frac{\dot{\lambda}_1^2 (2\lambda_1 + 3\gamma^2)}{2\lambda_1 (\lambda_1 + \gamma^2)},$$

$$\ddot{\lambda}_2 = y_2(t, \vec{\lambda}, \dot{\vec{\lambda}}) \equiv \frac{2\dot{\lambda}_1 \dot{\lambda}_2}{\lambda_1} - \frac{\dot{\lambda}_1^2 \lambda_2 (2\lambda_1 + \gamma^2)}{2\lambda_1^2 (\lambda_1 + \gamma^2)}.$$
(42)

As shown in Sec. IV, the algorithm to solve Eq. (42) proceeds as follows:

In the simulation, we set the parameters as $\vec{\lambda}(0) = (1, 1)$, $\vec{\lambda}(\tau) = (16, 2)$, $k_{\rm B}T = 1$, and $\gamma = 1$. The initial rate is chosen as $\vec{d} = (1, 1)$, the operation time is $\tau = 1$ with the time step $\delta t = 10^{-3}$, and the termination precision is set as $\epsilon = 10^{-4}$. The simulation results are presented in Fig. 2 of the main text.

Fortunately, the geodesic equation (41) can also be solved analytically. Substituting the auxiliary Hamiltonian in Eq. (40) into the irreversible work in Eq. (26), we obtain

$$\dot{W}_{irr} = \frac{\dot{\lambda}_1^2}{4\beta\gamma\lambda_1^2} + \frac{\gamma\dot{\lambda}_1^2}{4\beta\lambda_1^3} + \frac{\gamma\dot{\lambda}_1^2\lambda_2^2}{\lambda_1^4} - \frac{2\gamma\dot{\lambda}_1\dot{\lambda}_2\lambda_2}{\lambda_1^3} + \frac{2\gamma\dot{\lambda}_2^2}{\lambda_1^2}$$
$$= \frac{\dot{\lambda}_1^2(\lambda_1 + \gamma^2)}{4\beta\gamma\lambda_1^3} + \gamma(\frac{\dot{\lambda}_1\lambda_2}{\lambda_1^2} - \frac{\dot{\lambda}_2}{\lambda_1})^2$$
$$= \frac{\dot{\lambda}_1^2(\lambda_1 + \gamma^2)}{4\beta\gamma\lambda_1^3} + \gamma[\frac{d}{dt}(\frac{\lambda_2}{\lambda_1})]^2.$$
(43)

We can simplify the expression in Eq. (43) with a new set of parameters,

$$\dot{y} \equiv \dot{\lambda}_1 \sqrt{\frac{\lambda_1 + \gamma^2}{4\beta\gamma\lambda_1^3}}, \dot{z} \equiv \frac{d}{dt} (\frac{\sqrt{\gamma}\lambda_2}{\lambda_1}), \tag{44}$$

and the irreversible work follows $\dot{W}_{irr} = \dot{y}^2 + \dot{z}^2$, indicating a flatten manifold in the geometric space. The corresponding geodesic equation follows $\ddot{y} = 0$ and $\ddot{z} = 0$ which gives

$$\dot{\lambda}_{1} = \frac{w_{\rm b}}{\tau} \sqrt{\frac{\lambda_{1}^{3}}{\lambda_{1} + \gamma^{2}}},$$

$$\frac{\lambda_{2}}{\lambda_{1}} = m_{\rm b} t / \tau + n_{\rm b},$$
(45)

10

Data: Choose $\vec{\lambda}(0+) = \vec{d}(k)$, with k = 0; Choose δt such that $N\delta t = \tau$ where N is the number of steps; **Result:** Optimal control protocol $\vec{\lambda}(\tau)$; while $(|\vec{\lambda}^{\tau} - \vec{\lambda}(\tau)| > \epsilon)$ do 1 k = k + 1; $\mathbf{2}$ $\vec{\lambda}(0) = \vec{\lambda}^0, \ \vec{\lambda}(0) = \vec{d}(k), \ z(0) = 0, \ \dot{z}_{11}(0) = \dot{z}_{22}(0) = 1, \ \dot{z}_{12}(0) = \dot{z}_{21}(0) = 0;$ 3 for $m = 0, 1, 2, \cdots, N - 1$ do $\mathbf{4}$ for $\mu = 1, 2$ do 5 $\lambda_{\mu}((m+1)\delta t) = \lambda_{\mu}(m\delta t) + \dot{\lambda}_{\mu}(m\delta t)\delta t;$ 6 $\dot{\lambda}_{\mu}((m+1)\delta t) = \dot{\lambda}_{\mu}(m\delta t) + y_{\mu}(m\delta t)\delta t;$ 7 end 8 for $\mu = 1, 2$ do 9 for $\nu = 1.2$ do 10 $z_{\mu\nu}((m+1)\delta t) = z_{\mu\nu}(m\delta t) + \dot{z}_{\mu\nu}(m\delta t)\delta t;$ 11 $\dot{z}_{\mu\nu}((m+1)\delta t) = \dot{z}_{\mu\nu}(m\delta t) + \sum_{\kappa} \left[\frac{\partial y_{\mu}}{\partial \lambda_{\kappa}} z_{\kappa\nu} + \frac{\partial y_{\mu}}{\partial \lambda_{\kappa}} \dot{z}_{\kappa\nu}\right] \delta t;$ 12 end 13 end 14 end $\mathbf{15}$ $d_1(k+1) = d_1(k) + \frac{(\lambda_1^{\tau} - \lambda_1(\tau))z_{22} - (\lambda_2^{\tau} - \lambda_2(\tau))z_{12}}{z_{11}z_{22} - z_{21}z_{12}};$ $d_2(k+1) = d_2(k) + \frac{(\lambda_2^{\tau} - \lambda_2(\tau))z_{21} - (\lambda_1^{\tau} - \lambda_1(\tau))z_{11}}{z_{21}z_{12} - z_{11}z_{22}};$ 16 17 18 end

where the parameters $w_{\rm b} = -[2\sqrt{1+\gamma^2/\lambda_1} + \ln(\sqrt{1+\gamma^2/\lambda_1} - 1) - \ln(\sqrt{1+\gamma^2/\lambda_1} + 1)]|_{\lambda_1(0)}^{\lambda_1(\tau)}, m_{\rm b} = (\lambda_2(\tau)\lambda_1(0) - \lambda_2(0)\lambda_1(\tau))/(\lambda_1(\tau)\lambda_1(0)), \text{ and } n_{\rm b} = \lambda_2(0)/\lambda_1(0).$ The final geodesic protocol is shown as Fig. 2 in the main text.

C. The stochastic simulations

The motion of the Brownian particle is governed by the Langevin equation as

$$\dot{x} = \frac{\partial H_{\rm o}}{\partial p} + \frac{\partial H_{\rm a}}{\partial p},$$

$$\dot{p} = -\frac{\partial H_{\rm o}}{\partial x} - \frac{\partial H_{\rm a}}{\partial x} - \gamma \dot{x} + \xi(t),$$
(46)

where ξ represents the standard Gaussian white noise satisfying $\langle \xi(t) \rangle = 0$ and $\langle \xi(t) \xi(t') \rangle = 2\gamma k_{\rm B} T \delta(t-t')$. We introduce the characteristic length $l_{\rm c} \equiv (k_{\rm B} T / \lambda_1(0))^{1/2}$, the characteristic times $\tau_1 = m/\gamma$ and $\tau_2 = \gamma / \lambda_1(0)$ to define the dimensionless coordinate $\tilde{x} \equiv x/l_{\rm c}$, momentum $\tilde{p} \equiv p\tau/(ml_{\rm c})$, time $s \equiv t/\tau$, and the control protocol $\tilde{\lambda} \equiv \lambda/(kl_{\rm c}^2)$. The dimensionless Langevin equation follows

$$\begin{split} \tilde{x}' &= \tilde{p} + \alpha \tilde{\tau}^2 \frac{\partial H_{\rm a}}{\partial \tilde{p}}, \\ \tilde{p}' &= -\alpha \tilde{\tau}^2 \frac{\partial \tilde{H}_{\rm o}}{\partial \tilde{x}} - \alpha \tilde{\tau}^2 \frac{\partial \tilde{H}_{\rm a}}{\partial \tilde{x}} - \tilde{\tau} \tilde{x}' + \tilde{\tau} \sqrt{2\alpha \tilde{\tau}} \zeta(s), \end{split}$$
(47)

where $\tilde{\tau} \equiv \tau/\tau_1$ and $\alpha \equiv \tau_1/\tau_2$. The prime represents the derivative with respective to dimensionless time s. $\zeta(s)$ is a Gaussian white noise satisfying $\langle \zeta(s) \rangle = 0$ and $\langle \zeta(s_1)\zeta(s_2) \rangle = \delta(s_1 - s_2)$. The Hamiltonian H_0 and H_a are rewritten with the dimensionless parameters as

$$\tilde{H}_{\rm o}(\tilde{x},s) = \frac{1}{\alpha\tilde{\tau}^2}\frac{\tilde{p}^2}{2} + \frac{1}{2}\tilde{\lambda}_1\tilde{x}^2 - \tilde{\lambda}_2\tilde{x}$$

$$\tag{48}$$

and

$$\widetilde{H}_{a}(\widetilde{x},\widetilde{p},s) = \frac{\widetilde{\lambda}_{1}'}{4\widetilde{\tau}\widetilde{\lambda}_{1}} \left[\frac{1}{\alpha\widetilde{\tau}^{2}} (\widetilde{p} - \widetilde{\tau}\widetilde{x})^{2} + \widetilde{\lambda}_{1}\widetilde{x}^{2}\right] \\
- \frac{\widetilde{\lambda}_{1}'\widetilde{\lambda}_{2}}{2\alpha\widetilde{\tau}^{2}\widetilde{\lambda}_{1}^{2}} (\widetilde{p} + \widetilde{\tau}\widetilde{x} - \alpha\widetilde{\tau}\widetilde{\lambda}_{1}\widetilde{x}) + \widetilde{\lambda}_{2}' (\frac{\widetilde{p}}{\alpha\widetilde{\tau}^{2}\widetilde{\lambda}_{1}} - \frac{\widetilde{x}}{\alpha\widetilde{\tau}\widetilde{\lambda}_{1}}).$$
(49)

We solve the Langevin equation (47) by using the Euler algorithm as

$$\tilde{x}(s+\delta s) = \tilde{x}(s) + \tilde{p}\delta s + \alpha \tilde{\tau}^2 \frac{\partial \tilde{H}_{a}}{\partial \tilde{p}} \delta s,$$

$$\tilde{p}(s+\delta s) = \tilde{p}(s) - \alpha \tilde{\tau}^2 \frac{\partial \tilde{H}_{o}}{\partial \tilde{x}} \delta s - \alpha \tilde{\tau}^2 \frac{\partial \tilde{H}_{a}}{\partial \tilde{x}} \delta s - \tilde{\tau} (\tilde{p} + \alpha \tilde{\tau}^2 \frac{\partial \tilde{H}_{a}}{\partial \tilde{p}}) \delta s + \tilde{\tau} \sqrt{2\alpha \tilde{\tau} \delta s} \theta(s),$$
(50)

where δs is the time step and $\theta(s)$ is a random number sampled from Gaussian distribution with zero mean and unit variance. The trajectory work of the system takes

$$\tilde{w} \equiv \frac{w}{k_B T} = \int_0^1 \left(\frac{\partial \tilde{H}_o}{\partial s} + \frac{\partial \tilde{H}_a}{\partial s}\right) ds$$
$$\approx \sum \left(\frac{\partial \tilde{H}_o}{\partial s} + \frac{\partial \tilde{H}_a}{\partial s}\right) \delta s.$$
(51)

In the simulation, we have chosen the parameters $\vec{\lambda}(0) = (1,1)$, $\vec{\lambda}(\tau) = (16,2)$, $k_{\rm B}T = 1$, $\gamma = 1$, and m = 1. The mean work is obtained as the ensemble average over the trajectory work of 10^5 stochastic trajectories. We perform the simulation for different duration $\tau \in \{0.1, 0.5, 1.0, 1.5, 2.0, 2.5, 3.0\}$.

* hdong@gscaep.ac.cn

[1] L. E. Reichl. A modern course in statistical physics. Wiley, New York, 1998.

- [2] Geng Li, H. T. Quan, and Z. C. Tu. Shortcuts to isothermality and nonequilibrium work relations. Phys. Rev. E, 96(1):012144, jul 2017.
- [3] John A. C. Albay, Sarah R. Wulaningrum, Chulan Kwon, Pik-Yin Lai, and Yonggun Jun. Thermodynamic cost of a shortcuts-to-isothermal transport of a brownian particle. *Phys. Rev. Research*, 1(3):033122, nov 2019.
- [4] Geng Li and Z. C. Tu. Equilibrium free-energy differences from a linear nonequilibrium equality. Phys. Rev. E, 103(3):032146, mar 2021.
- [5] Marcel Berger. A Panoramic View of Riemannian Geometry. Springer Berlin Heidelberg, June 2007.
- [6] Daan Frenkel and Berend Smit. Understanding Molecular Simulation. Elsevier Science Publishing Co Inc, October 2001.