Sergey Afonin^{*} and Timofey Solomko

Saint Petersburg State University, 7/9 Universitetskaya nab., St.Petersburg, 199034, Russia

Abstract

We propose a general method for finding a string-like meson spectrum which is based on a certain condition for the breaking of closed gluon string. A model is constructed that successfully realizes the proposed method. The model is based on the holographic Soft Wall model for QCD and the use of the Wilson confinement criterion. We applied our approach to the vector and scalar cases and obtained numerical predictions for the intercepts of corresponding Regge like radial meson spectra. A good agreement is obtained both with the existing experimental data and with some other known phenomenological approaches. Remarkably, our closed string breaking condition has two branches. We argue that they should correspond to states of opposite parity. The Wilson confinement criterion leads then to a natural mass splitting between parity partners. The constructed model represents thus the first example of bottom-up holographic model in which the effects of chiral symmetry breaking can emerge automatically, i.e., without additional assumptions taken outside of the holographic approach.

1 Introduction and general idea

Some time ago, Andreev and Zakharov made an interesting observation [1] that the Cornell heavy-quark potential,

$$V(r) = -\frac{\kappa}{r} + \sigma r + C, \tag{1}$$

can be reproduced within the so-called Soft-Wall (SW) holographic model [2,3]. Later the SW model became a popular AdS/QCD approach to modeling the non-perturbative strong interactions — the hadron Regge spectroscopy, hadron form-factors, distribution amplitudes, QCD thermodynamics, etc. (many modern references are given in the recent paper [4]). In the present Letter, we extend the approach of Ref. [1] and use it to construct a model for calculation of the intercept of linear radial spectrum of light mesons.

The linear Regge trajectories arise in the string approach to QCD. The string picture of QCD, in its turn, looks most naturally in the limit of large number of colors (called also planar), $N_c \to \infty$, of QCD [5, 6]. QCD simplifies considerably in the planar limit, in particular, the spectrum consists of infinite number of narrow (the decay width is suppressed by a $\mathcal{O}(N_c^{-1})$ factor) colorless glueballs and mesons with $\mathcal{O}(1)$ masses. The appearance of holographic QCD approach, which is inherently a large- N_c approach, has awakened interest in finding a string description of strong interactions.

^{*}E-mail: s.afonin@spbu.ru.

If the string picture is valid, the spectrum should be string-like, at least in the first approximation. Let the radial spectrum of glueballs be

$$M_{\rm gl}^2(n) = a(n+1), \quad n = 0, 1, 2, \dots$$
 (2)

A concrete value of intercept is not relevant and we consider the simplest one. The spectrum of mesons is expected to be different,

$$M_{\rm mes}^2(n) = a'(n+1+b), \tag{3}$$

i.e., with a different slope and intercept. The latter depends on the quantum numbers of quarkantiquark pair. Note in passing that the spectrum (3) qualitatively arises in the planar twodimensional QCD [7] and also it seems to hold semiquantitatively in real light mesons with universal slope [8–16], with the intercept dependent on spin-parity in a certain way [13–16].

When the quarks are in the fundamental representation of $SU(N_c)$ gauge group, the gluons absolutely dominate in the strong dynamics, thus the quark effects are $\mathcal{O}(1/N_c)$ suppressed and can be completely neglected in the first approximation. Imagine that we know the glueball spectrum (2) in the leading order in $N_c \to \infty$. We will consider the following problem: How can we get the spectrum (3) from (2) in this leading order in N_c where the quark dynamics is suppressed? This problem is partly relevant to the AdS/QCD models because the holographic approach is formulated exclusively in the leading order in $N_c \to \infty$.

Within the string picture of pure gluodynamics, the glueballs represent closed strings. If we stretch such a string, its energy grows linearly,

$$E \simeq \sigma r + \text{const},$$
 (4)

where σ is the string tension. The introduction of quarks into consideration leads to the possibility of breaking of closed strings to open strings. The stretching of a closed string costs then same energy as the stretching of two open strings with quark-antiquark pair at the ends, see Fig. 1. Thus, the tension of open string is expected to be twice smaller than that of the closed string,

$$\sigma_{\rm mes} = \frac{1}{2}\sigma_{\rm gl}.\tag{5}$$

The radial spectra (2) and (3) should emerge after quantization of the corresponding strings. The slopes of those spectra are proportional to the string tension (this is evident from the mass dimension), for instance, $a' = 2\pi\sigma$ in the case of Nambu-Goto string.

Suppose that the quarks are introduced into gluodynamics leading thus to the possibility of open string creation. How can one deduce the spectrum of quark-antiquark pairs from the spectrum (2)? The first guess follows from (5) and consists in the replacement $a \to a' = a/2$. But this is not enough because the intercept is expected to change as well, $n+1 \to n+1+b$. Suppose further that we have a dynamical model for planar gluodynamics which is able to reproduce the

Figure 1: A schematic view of a closed gluon string vs. two open strings.

confinement behavior (4) at large distances and can incorporate the dependence $\sigma(b)$ on the external parameter b that we relate with quark effects. The closed gluon string tension $\sigma(b)$ should be a decreasing function of b because the fermions contribute to the strong dynamics with opposite sign. And if at some point $b = b_0$ the tension $\sigma(b)$ is halved we get a tension that, according to (5), is characteristic to the open string. Our basic idea is that the realization of the corresponding condition,

$$\sigma(b_0) = \frac{1}{2}\sigma(0),\tag{6}$$

triggers the closed string breaking and formation of open string(s).

We thus propose the following answer to the question above: In order to find the string-like radial meson spectrum (3) from the glueball spectrum (2) we should find the value of $b = b_0$ from the closed string breaking condition (6). Since $a \sim \sigma$, the meson spectrum will be given by

$$M_{\rm mes}^2(n) = \frac{1}{2}a(n+1+b_0).$$
(7)

Below we construct an explicit model realizing the proposed idea for prediction of string-like meson spectrum in the large- N_c limit and briefly compare our results with the phenomenology and some other approaches.

The paper is organized as follows. The SW holographic model and its generalization to the arbitrary intercept parameter is recalled in Section 2. In Section 3, we first give a brief review on calculation of linearly rising potential within the SW model, then extend the corresponding technique to the generalized SW model, and after that construct our model for finding the intercept in the case of vector mesons. The results obtained are compared with the existing experimental data on light mesons and argued to be consistent both with these data and with some known phenomenological approaches. The scalar case is analyzed in Section 4. Section 5 is devoted to discussions and we conclude in Section 6. Some technical details are given in Appendices.

2 The SW holographic model

Our starting point will be the well-known phenomenological SW holographic model. The original SW model put forward by Son et al. [2] is defined by the action

$$S = \int d^4x dz \sqrt{g} e^{-cz^2} \mathcal{L},\tag{8}$$

where g_{MN} is the metric of the Poincare patch (z > 0) of the AdS₅ space

$$ds^{2} = g^{MN} dx_{M} dx_{N} = \frac{R^{2}}{z^{2}} \left(\eta^{\mu\nu} dx_{\mu} dx_{\nu} - dz^{2} \right), \quad \eta_{\mu\nu} = \text{diag}\{1, -1, -1, -1\}, \tag{9}$$

R is the radius of the AdS₅ space and z is the fifth (called holographic) coordinate. The function e^{-cz^2} represents the dilaton background (c is a constant) and \mathcal{L} is the Lagrangian density of some free field in AdS₅ space which, by assumption, is dual on the AdS₅ boundary to some QCD operator. The model is defined in the probe approximation, i.e., the metric is not backreacted by matter fields and dilaton (there exist also various dynamical SW approaches, we will follow the standard probe approximation — the backreaction is assumed to be suppressed in the large- N_c

limit within which the holographic approach is formulated [4]). In the case of free vector fields, the mass spectrum of the model is given by [2]

$$M^{2}(n) = 4|c|(n+1).$$
(10)

There exists another formulation of SW model proposed almost simultaneously by Andreev [3], in which the dilaton background is replaced by a modified metric,

$$g_{MN} = \text{diag}\left\{\frac{R^2}{z^2}h, \dots, \frac{R^2}{z^2}h\right\}, \quad h = e^{-2cz^2}.$$
 (11)

The vector spectrum of this model coincides with (10). The third formulation of SW model consists in incorporation of certain z-dependence into the 5D mass. Namely, if the infrared modification of this mass has the form of (we set R = 1)

$$m_5^2(z) = m_5^2(0) + bz^2 + c^2 z^4, (12)$$

the spectrum will be linear [17], in particular it reduces to (10) for b = 0. Various interrelations between different formulations of SW holographic model were thoroughly studied in the recent work [4]. Roughly speaking, these three formulations are related by certain redefinitions of fields in the 5D action. For instance, if a SW model is given by the action

$$S = \int d^4x dz \sqrt{g} B(z) \mathcal{L}, \qquad (13)$$

where B(z) is some z-dependent dilaton background specifying the model, this model can be reformulated as a SW model with rescaled fields

$$S = \int d^4x dz \sqrt{\tilde{g}} \,\tilde{\mathcal{L}},\tag{14}$$

and modified metric

$$\tilde{g}_{MN} = B^{(3/2-J)^{-1}} g_{MN}.$$
(15)

Here J denotes the value of spin of 5D field in the Lagrangian density \mathcal{L} . It must be emphasized that all three formulations lead to identical classical equations of motion, hence, to the same correlation functions and mass spectra. Since the SW holographic model remains purely phenomenological construction, we still cannot judge *a priori* which formulation is more fundamental. For our subsequent analysis, however, only the formulation with the modified metric is suitable.

One can construct a generalization of the standard SW model (8) which will be crucial for our further analysis. As was shown in [18] and expanded upon in [4], the standard vector SW model (8) can be generalized to the case of arbitrary intercept in the spectrum (10),

$$M^{2}(n) = 4|c|(n+1+b),$$
(16)

where the parameter b regulates the value of intercept. The action of generalized vector SW model takes the form (up to a multiplicative constant)

$$S = \int d^4x dz \sqrt{g} e^{-cz^2} U^2(b, 0, cz^2) \mathcal{L},$$
(17)

where U is the Tricomi hypergeometric function. The same spectrum (16) can be achieved by introducing z-dependent 5D mass (12) with non-zero intercept parameter b [4].

Finally it should be mentioned that by a suitable choice of dilaton background B(z) in the SW action (13) it is possible to reproduce any preset spectrum, even a spectrum with finite number of states [19]. In the extensive literature on the SW holographic model, there are numerous examples of this sort. But only the simple SW models leading to the linear Regge spectrum of the kind (16), as predicted by stringy picture of mesons and poles of the Veneziano's amplitude, reproduce correctly the analytic structure of OPE of correlation functions in QCD at large Euclidean momentum (the parton logarithm plus power corrections), in this regard, these simple SW models are most related to the real QCD. For this reason, we will consider only such SW models.

3 Holographic Wilson loop, gluon confinement and meson string

A practical way to calculate the potential between two sources, such as (4), is based on a holographic interpretation of the expectation value of the Wilson loop suggested by Maldacena [20]. Assume that we have a rectangular Wilson loop located in the 4D boundary of the 5D AdS space, schematically pictured in the Fig. 2. Such Wilson loop can be related to the propagation of a massive quark [20]. Then, in the limit of $T \to \infty$, its expectation value is proportional to [20]

$$\langle W(\mathcal{C}) \rangle \sim e^{-TE(r)},$$
 (18)

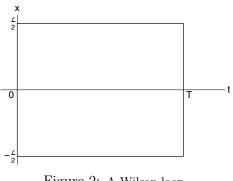


Figure 2: A Wilson loop.

where E(r) corresponds to the energy of the quark-antiquark pair. On the other hand, as was proposed in [20], it can be computed as

$$\langle W(\mathcal{C}) \rangle \sim e^{-S},$$
 (19)

where S represents the area of a string world-sheet which produces the loop C. From comparing (18) and (19) one can calculate the energy as

$$E = \frac{S}{T}.$$
(20)

A particular implementation of this idea within the SW holographic model was developed by Andreev and Zakharov in [1]. They considered the modified Euclidean AdS_5 space with the metric (11), in which the sign of exponent in h was argued to be opposite in the Euclidean case¹,

$$g_{MN} = \text{diag}\left\{\frac{R^2}{z^2}h, \dots, \frac{R^2}{z^2}h\right\}, \quad h = e^{2cz^2}.$$
 (21)

The given setup was shown to result in the linearly rising energy at large distances,

$$E \simeq_{r \to \infty} \sigma r + \text{Const} + \mathcal{O}(1/r), \qquad \sigma \equiv \frac{R^2}{\pi \alpha'} ec,$$
 (22)

¹Our definition of c differs from the one in [1] by the factor of 4, namely $h = e^{cz^2/2}$ in [1]. The latter leads to the absence of factor 4 in the spectrum (10).

where $1/\alpha'$ is the tension of fundamental string (see (25) below). The Coulomb behavior,

$$E \underset{r \to 0}{\simeq} \frac{\kappa}{r} + \text{Const} + \mathcal{O}(r), \qquad (23)$$

was also obtained at small distances. Thus the structure of the Cornell potential (1) was reproduced.

Our first goal is to extend this result to the case of generalized SW model with arbitrary intercept parameter. As is seen from (17) and (15), we must apply the analysis above to the following extension of modified Euclidean AdS metric (21)

$$g_{MN} = \text{diag}\left\{\frac{R^2}{z^2}h, \dots, \frac{R^2}{z^2}h\right\}, \quad h = e^{2cz^2}U^4(b, 0, cz^2).$$
 (24)

In what follows we apply the analysis of [1] to the case of metric (24).

The starting point is the Nambu-Goto action

$$S = \frac{1}{2\pi\alpha'} \int d^2\xi \sqrt{\det g_{MN} \partial_\alpha X^M \partial_\beta X^N},\tag{25}$$

where g_{MN} is the warped metric defined above. This action describes the area of string worldsheet for which the expectation value of Wilson loop should be calculated. If we choose $\xi_1 = t$ and $\xi_2 = x$ as the parametrization of the world-sheet then, after integration over t from 0 to T, the action can be rewritten as

$$S = \frac{TR^2}{2\pi\alpha'} \int_{-r/2}^{r/2} dx \, \frac{h}{z^2} \sqrt{1+z'^2},\tag{26}$$

where $z' = \frac{dz}{dx}$. Since the action is translation invariant due to the absence of the explicit dependence of the Lagrangian on x, there exists a conserving quantity, which in this case is equal to

$$\frac{h}{z^2} \frac{1}{\sqrt{1+z'^2}} = \text{Const.}$$
(27)

Let us denote

$$z_0 \equiv z|_{x=0}, \quad h_0 \equiv h|_{z=z_0}.$$
 (28)

Since we know that z = 0 at the ends of the Wilson loop, $x = \pm r/2$, and the system is symmetric, z reaches the maximum value of $z = z_0$ at x = 0. Using $z'|_{x=0} = 0$ we obtain from (27)

$$\frac{h_0}{z_0^2} = \frac{h}{z^2} \frac{1}{\sqrt{1+z'^2}} \quad \Rightarrow \quad z' = \sqrt{\frac{h^2}{h_0^2} \frac{z_0^4}{z^4} - 1} \quad \Rightarrow \quad dx = dz \frac{h_0}{h} \frac{z^2}{z_0^2} \frac{1}{\sqrt{1 - \frac{h_0^2}{h^2} \frac{z^4}{z_0^4}}},\tag{29}$$

and one can then write

$$\int_{-r/2}^{r/2} dx = 2 \int_{0}^{z_0} dz \, \frac{h_0}{h} \frac{z^2}{z_0^2} \frac{1}{\sqrt{1 - \frac{h_0^2}{h^2} \frac{z^4}{z_0^4}}}.$$
(30)

--- /n

The factor of 2 appears due to two equal contributions from integration from x = -r/2 to 0 and from 0 to x = r/2. After defining the new variables

$$v \equiv \frac{z}{z_0}, \quad \lambda \equiv c z_0^2, \tag{31}$$

and substituting h(z) we get the final expression for the distance r,

$$r = 2\sqrt{\frac{\lambda}{c}} \int_{0}^{1} dv \, \frac{U^4(b,0,\lambda)}{U^4(b,0,\lambda v^2)} \frac{v^2 e^{2\lambda(1-v^2)}}{\sqrt{1-v^4 e^{4\lambda(1-v^2)} \frac{U^8(b,0,\lambda)}{U^8(b,0,\lambda v^2)}}}.$$
(32)

The expression for the energy can be obtained from the equation (20) and the action (26) by replacing integration over x with the integration over z using (30). The resulting expression, however, is divergent at v = z = 0 and thus requires regularization. After imposing the cutoff $\varepsilon \to 0$ we get the regularized energy

$$E_R = \frac{R^2}{\pi \alpha' \varepsilon} + E,\tag{33}$$

with the energy integral equal to

$$E = \frac{R^2}{\pi \alpha'} \sqrt{\frac{c}{\lambda}} \left[\int_0^1 \frac{dv}{v^2} \left(\frac{e^{2\lambda v^2} U^4(b,0,\lambda v^2)}{\sqrt{1 - v^4 e^{4\lambda(1 - v^2)} \frac{U^8(b,0,\lambda)}{U^8(b,0,\lambda v^2)}}} - D \right) - D \right],$$
(34)

where we introduced the regularization constant $D \equiv U^4(b, 0, 0)$. At this point we have expressed the potential in terms of the parametric functions $r(\lambda)$ and $E(\lambda)$. In order to find the asymptotics $r \to \infty$ we need to express it in terms of λ .

Let us start by noting that these integrals must be real-valued which requires the expression under the square root to be non-negative in the entire integration range $v \in [0, 1]$,

$$1 - v^4 e^{4\lambda(1-v^2)} \frac{U^8(b,0,\lambda)}{U^8(b,0,\lambda v^2)} \ge 0.$$
(35)

In its turn, this condition is satisfied if the minimum value of this expression is non-negative within the same range. The minima are given by the roots of the derivative of (35). For $v \neq 0$, this leads to the equation

$$1 - 2\lambda v^2 - 4\lambda v^2 \frac{U'(b, 0, \lambda v^2)}{U(b, 0, \lambda v^2)} = 0, \qquad U(b, 0, \lambda v^2) \neq 0,$$
(36)

where $U'(b, 0, x) = \partial_x U(b, 0, x)$. Denoting

$$x \equiv \lambda v^2, \tag{37}$$

the numerical calculations show that the integrals are real-valued if

$$\lambda < x. \tag{38}$$

In Fig. 3, we display an example of behavior of the expression (35) as the function of two arguments, λ and v. The expression is non-negative in the region to the left of the thick vertical line, hence, the integrals are real-valued for all $v \in [0, 1]$ in that region.

It is interesting to remark that similar conditions can be obtained from the Sonnenschein confinement criterion [21] which imposes the following requirements on the g_{00} element of the warped metric

$$\partial_z g_{00}|_{z=z_0} = 0, \quad g_{00}|_{z=z_0} \neq 0,$$
 (39)

in order for the background to be dual to a confining theory in the sense of area law behavior of Wilson loop. In our case, using the previous notation $\lambda = cz_0^2$ and after certain simplifications, the second of Sonnenschein conditions takes the form

$$U(b,0,\lambda) \neq 0. \tag{40}$$

The first condition reads as follows

$$\frac{U^4(b,0,\lambda)}{(\lambda/c)^{3/2}} \left(1 - 2\lambda - 4\lambda \frac{U'(b,0,\lambda)}{U(b,0,\lambda)}\right) = 0.$$
(41)

Due to the first condition the only possible case when this equality can be true is

$$\begin{array}{c}
\begin{array}{c}
\begin{array}{c}
0.8\\
0.6\\
\end{array}
\\
0.4\\
0.2\\
0.0\\
0.0\\
0.1\\
0.2\\
0.3\\
0.4\\
0.5\\
\end{array}$$

Figure 3: The contour plots of the expression under the square root inside the integrals, see (35), in the case of $b \approx -0.48$. The black vertical line is $\lambda \approx 0.16$. The horizontal lines display the region where (35) is non-negative. The region of negative (35) is marked by vertical lines.

$$1 - 2\lambda - 4\lambda \frac{U'(b, 0, \lambda)}{U(b, 0, \lambda)} = 0.$$
 (42)

1.0

The conditions (40) and (42) coincide with the equation (36).

Going back to the integrals we note that since r is a growing function of λ , for obtaining the large distance asymptotics we can consider the "large" λ asymptotics. Since λ is bounded from above, this means finding the asymptotics $\lambda \to x$.

Further we follow the procedure outlined in [1]. Since the integrals diverge in the upper bound v = 1, we expand the expression under the square root near v = 1. The integrals transform into

$$r =_{v \to 1} 2\sqrt{\frac{\lambda}{c}} \int_{0}^{1} \frac{dv}{\sqrt{A(b,\lambda)(1-v) + B(b,\lambda)(v-1)^{2}}},$$
(43)

$$E \underset{v \to 1}{=} \frac{R^2}{\pi \alpha'} \sqrt{\frac{c}{\lambda}} e^{2\lambda} U^4(b,0,\lambda) \int_0^1 \frac{dv}{\sqrt{A(b,\lambda)(1-v) + B(b,\lambda)(v-1)^2}},\tag{44}$$

where A and B are some functions of b and λ which do not depend on v (see Appendix A). We do not need the analytical expressions for r and E (see Appendix A) as we are interested in the behavior E(r). Substituting (43) into (44) we get

$$E \underset{r \to \infty}{\sim} \frac{R^2}{2\pi\alpha'} \frac{e^{2x} U^4(b,0,x)}{x} cr, \tag{45}$$

where $\lambda \to x$ while x is the solution of the equation

$$1 - 2x - 4x \frac{U'(b, 0, x)}{U(b, 0, x)} = 0,$$
(46)

which can be found numerically.

As follows from (4), the coefficient in front of r in (45) represents the string tension,

$$\sigma(b) = \frac{R^2}{2\pi\alpha'} \frac{e^{2x} U^4(b,0,x)}{x} c,$$
(47)

where the dependence on the parameter b is hidden inside x by virtue of the equation (46). Since U(0,0,x) = 1, the equation (46) yields x = 1/2 at b = 0 and thus (47) reproduces the string tension (22) of Andreev-Zakharov analysis in [1],

$$\sigma(0) = \frac{R^2}{\pi \alpha'} ec. \tag{48}$$

We approached to the key point of our analysis. Following the discussion in the Section 1, we interpret the case of b = 0 as corresponding to pure gluodynamics that absolutely dominates in the large- N_c limit — the limit where the holographic models are supposedly defined. Thus the case of b = 0 (zero "quark" external parameter) is interpreted as the case of closed gluon string with pure gluon sources. Now we impose the closed string breaking condition (6). From (47) and (48) we get the equation

$$\frac{e^{2x-1}U^4(b,0,x)}{2x} = \frac{1}{2}.$$
(49)

The equations (46) (the reality condition) and (49) (the closed string breaking condition) form a system of two equations for two parameters b and x. As we consider the vector case, the solutions b_0 for the intercept

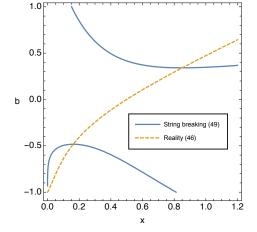


Figure 4: The string breaking (blue solid) and reality (orange dashed) conditions in the vector case.

parameter are interpreted as our prediction for the vector spectrum of quark-antiquark pairs.

The closed string breaking condition (49) has two branches and each one is intersected by the reality condition (46), see Fig. 4 (according to the Eq. (49), the seeming intersection at x = 0 is not a solution²).

The first numerical solution (intersection with the lower branch) yields

$$b_0 \approx -0.483, \qquad x \approx 0.162.$$
 (50)

The obtained value of b_0 in (50) is remarkably close to b = -0.5 which arises for vector mesons in various approaches. Namely, according to (3) the predicted radial spectrum of ρ -mesons (and of their isoscalar counterparts ω) is close to

$$M_{\rho}^{2}(n) = 2M_{\rho}^{2}\left(n + \frac{1}{2}\right),$$
(51)

where M_{ρ} is the mass of the ground ρ -meson state $\rho(770)$ [22]. The spectrum (51) emerged for the first time in the Veneziano dual amplitudes after imposing the Adler self-consistency

²Actually the asymptotically emerging point (x, b) = (0, -1) seems to require a separate study. The arising spectrum would correspond to the deep ultraviolet limit $z \to 0$ (as $x = cz^2$) and, according to (3), would contain a massless vector particle. A physical interpretation (the photon?) is unclear.

condition [23–25] (the pion scattering amplitude is zero at zero momentum). The relation (51) also appeared in the finite energy QCD sum rules [26] and in the QCD sum rules in the large- N_c limit [27–29]. This relation arises naturally in the light-front holographic approach [30]. The experimental data on the form-factor of charged pion $F_{\pi}(Q^2)$ have the most satisfactory resonance description if the radial vector spectrum is close to the behavior $m_{\rho}^2(n) \sim n + 1/2$ as in (51) (see, e.g., [4, 30]). Within the framework of essentially the same holographic model, a very close value of b_0 was recently obtained from fitting the mean pion charge radius squared [4]. We see thus that the proposed new approach passes an important phenomenological test.

Taking the standard mean value for the slope of meson radial trajectories $a' = 4|c| \approx 1.14 \text{ GeV}^2$ [9] in (3), the predicted large- N_c masses are $M(n) \approx \{0.77, 1.32, 1.69, 2.00, 2.27, \dots\}$ GeV. It looks natural to match them to the resonances $\rho(770)$, $\rho(1450)$ (it is a broad resonance region including possible $\rho(1270)$ [22]), $\rho(1700)$, $\rho(2000)$, and $\rho(2270)$, correspondingly [22].

The second numerical solution (intersection with the upper branch) gives

$$b_0 \approx 0.341, \qquad x \approx 0.851.$$
 (52)

The same input for the slope leads to the radial spectrum $M(n) \approx \{1.24, 1.63, 1.95, 2.22, ...\}$ GeV. This spectrum is surprisingly close to the experimental spectrum of axial-vector mesons a_1 the chiral partners of ρ -mesons: $a_1(1260)$ (the mass is 1230 ± 40 GeV), $a_1(1640)$, $a_1(1930)$, and $a_1(2270)$, correspondingly [22]. The degree of agreement with experiment is quantified in the Appendix B, where we performed an RMS analysis which shows that the corresponding RMS error is small (at the level of several percents).

We propose that the observed coincidence is not accidental but points at a new way of incorporation of the Chiral Symmetry Breaking (CSB) into the bottom-up holographic approach.

We remind the reader that the AdS₅ space locally looks like the 5D Minkowski space, i.e., a space with one time and four flat space directions. The space rotations in four dimensions contain two independent three-dimensional rotations, $SO(4) = SO(3) \times SO(3)$. Correspondingly, the spin is marked by two numbers. In the vector case, this leads to the existence of two spin-1 mesons — the "Left" one A_L^M with spin (1,0) and the "Right" one A_R^M with spin³ (0,1). From the viewpoint of representations of Lorentz group, SO(3) is the rotational subgroup of the little group for 5D massless particles (the extension of SO(2) for 4D massless particles) which coincides with the little group for 4D massive particles. The ensuing equality of physical degrees of freedom makes possible a direct Kaluza-Klein like projection of 5D massless particles to 4D massive ones. But the 5D states have no definite space parity (this notion appears only for an odd number of space dimensions), hence, the dimensional reduction must be performed together with constructing states of definite space parity. In the spin-1 case under consideration, the corresponding states are the usual vector, $V^{\mu} = (A_R^{\mu} + A_L^{\mu})/\sqrt{2}$, and the axial-vector, $A^{\mu} = (A_R^{\mu} - A_L^{\mu})/\sqrt{2}$, as now the *P*-reflection interchanges (1,0) and (0,1). The Lagrangian density for free vector fields in (8) becomes

$$\mathcal{L} = -\frac{1}{4}F^2 = -\frac{1}{4}\left(F_L^2 + F_R^2\right) = -\frac{1}{4}\left(F_V^2 + F_A^2\right).$$
(53)

The field V_{μ} for quark-antiquark states is supposedly dual to the QCD operator $\bar{q}\gamma_{\mu}q$ or its isovector partner $\bar{q}\gamma_{\mu}\vec{\tau}q$ and A_{μ} is dual to $\bar{q}\gamma_{\mu}\gamma_5 q$ or $\bar{q}\gamma_{\mu}\gamma_5\vec{\tau}q$. Since these operators have equal mass dimension $\Delta = 3$, for description of mass splitting between parity partners due to the CSB effects one needs some *ad hoc* modification that usually has no motivation inside the bottom-up

³There is also the representation (1/2, 1/2) but such a state does not carry helicity λ (according to a Weinberg theorem, the Lorentz representation (a, b) carries the helicity $\lambda = |b - a|$) describing just a derivative of a scalar field with only one physical degree of freedom.

holographic approach itself. The most known examples are incorporation of pions in the spirit of chiral perturbation theory in the pioneering Hard-Wall models [31, 32] and incorporation of quark angular momentum in the light-front holographic QCD [30].

We conjecture that the existence of two branches in the closed string breaking condition (49) corresponds to the possibility of having two kinds of spin-1 states, the vector and axial mesons, after the dimensional reduction of 5D fields A_L^M and A_R^M . We obtain then a description of mass splitting between the parity partners without any *ad hoc* modifications based on a "pre-understanding" of CSB from other approaches. Remarkably, the arising description turns out to be quantitative.

4 Scalar case

The original Andreev-Zakharov analysis [1] was based on the vector SW model. It is interesting to apply this analysis and our extension to the scalar case (the SW model describing the scalar fields). According to the general design of generalized SW models with arbitrary intercept, the Tricomi function in (17) is replaced by $U(b, -1, cz^2)$ in the scalar case [4] and the SW scalar spectrum is (see, e.g., [4])

$$M^{2}(n) = 4|c|(n+3/2+b).$$
(54)

The transformation (15) then leads to the following background function in the metric (24),

$$h = e^{2cz^2/3} U^{4/3}(b, -1, cz^2).$$
(55)

Repeating the same steps as in the vector case, we obtain the following expressions for the distance $r(\lambda)$ and energy $E(\lambda)$

$$r = 2\sqrt{\frac{\lambda}{c}} \int_{0}^{1} dv \, \frac{U^{4/3}(b, -1, \lambda)}{U^{4/3}(b, -1, \lambda v^2)} \frac{v^2 e^{2\lambda(1-v^2)/3}}{\sqrt{1 - v^4 e^{4\lambda(1-v^2)/3} \frac{U^{8/3}(b, -1, \lambda)}{U^{8/3}(b, -1, \lambda v^2)}}},\tag{56}$$
$$E = \frac{R^2}{\pi \alpha'} \sqrt{\frac{c}{\lambda}} \left[\int_{0}^{1} \frac{dv}{v^2} \left(\frac{e^{2\lambda v^2/3} U^{4/3}(b, -1, \lambda v^2)}{\sqrt{1 - v^4 e^{4\lambda(1-v^2)/3} \frac{U^{8/3}(b, -1, \lambda)}{U^{8/3}(b, -1, \lambda v^2)}}} - D \right) - D \right],\tag{57}$$

with the regularization constant $D \equiv U^{4/3}(b, -1, 0)$. They lead to the large distance asymptotics for the energy

$$E \underset{r \to \infty}{\sim} \frac{R^2}{2\pi\alpha'} \frac{e^{2x/3} U^{4/3}(b, -1, x)}{x} cr.$$
 (58)

The parameter x has the same meaning as in the vector case — it is one of the roots of derivative of the expression under the square root in the integrals above. The scalar counterpart of the reality condition (46) becomes

$$1 - \frac{2}{3}x - \frac{4}{3}x\frac{U'(b, -1, x)}{U(b, -1, x)} = 0,$$
(59)

and the one for the string tension (47) is

$$\sigma(b) \equiv \frac{R^2}{2\pi\alpha'} \frac{e^{2x/3}U^{4/3}(b, -1, x)}{x}c.$$
 (60)

The particular case b = 0 corresponds to

$$\sigma(0) = \frac{R^2}{3\pi\alpha'}ec. \tag{61}$$

It differs from (48) by the factor of 1/3. This difference arises from the formulation of SW model in the form of (21): If, for the purpose of describing the Regge form of spectrum, one introduces an IR modification in the metric, the slope becomes spin-dependent (actually this was the reason to introduce the IR modification in the form of dilaton background e^{-cz^2} in the original paper by Son et al. [2]). According to the transformation (15), the function e^{cz^2} in the Euclidean dilaton background becomes e^{2cz^2} in the spin-1 case and $e^{2cz^2/3}$ in the spin-0 one resulting in the factor of 1/3 that emerged in (61).

As follows from (60) and (61), our condition for the closed gluon string breaking (6) (which does not depend on a general constant factor in σ) now reads

$$\frac{3e^{2x/3-1}U^{4/3}(b,-1,x)}{2x} = \frac{1}{2}.$$
 (62)

As in the vector case, this condition has two branches, see Fig. 5, and we may try to interpret them as arising for scalar states of opposite space parity, namely the lower branch should correspond to mesons of negative parity and the upper one to heavier mesons of positive parity.

The reality condition (59) intersects the upper branch in the point

$$b_0 \approx 0.394, \qquad x \approx 1.906.$$
 (63)

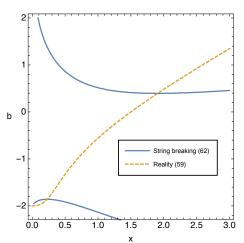


Figure 5: The string breaking (blue solid) and reality (orange dashed) conditions in the scalar case.

The scalar sector is notoriously difficult for theoretical

descriptions, especially the scalar isoscalar resonances f_0 having the vacuum quantum numbers. Many of them are believed to be not dominated by the quark-antiquark component [22]. If true, this means that a pattern of spectrum emerging in the large- N_c limit can be very different from the reality. Since in our holographic approach this limit is supposed to be built-in, the comparison with the isovector scalar mesons a_0 looks more reasonable but the corresponding experimental data are scarce. Nevertheless, the spectrum (54) with the standard mean slope $4|c| = 1.14 \text{ GeV}^2$ [9] and the intercept b_0 given by the solution (63) predicts for the ground state the mass $M(0) \approx 1.47 \text{ GeV}$ which matches perfectly the mass of $a_0(1450)$ -meson (its experimental mass is $1474 \pm 19 \text{ GeV}$ [22]). This agrees with a widespread opinion about tetraquark nature of $a_0(980)$ (together with its isoscalar counterpart $f_0(980)$) and that the lowest quark-antiquark a_0 -meson is $a_0(1450)$ [22].

The lower branch in Fig. 5 is intersected by the reality condition (59) in the point

$$b_0 \approx -1.859, \qquad x \approx 0.227.$$
 (64)

The ground state of spectrum (54) is then tachyonic. This looks like a failure of our approach. On the other hand, the scalar SW spectrum (54) was derived for the fields supposedly dual to the scalar QCD operators of canonical dimension $\Delta = 3$, which are $\bar{q}q$ and $\bar{q}\gamma_5 q$. If we do not specify Δ , the SW scalar spectrum is [33]

$$M^{2}(n) = 4|c|(n + \Delta/2 + b).$$
(65)

As is known from the old Gell-Mann–Oakes–Renner relation, the pion mass is related with the renormalization-group invariant QCD operator $m_q \bar{q} q$ that has the mass dimension $\Delta = 4$. The spectrum (65) yields then $M(0) \approx 0.4$ GeV which already somewhat resembles the physical pion mass⁴. The estimated value of mass 0.4 GeV, however, seems to suggest a more natural interpretation for this light scalar state — a very close mass has the two-pion scalar resonance called sigma-meson or $f_0(500)$ in Particle Data [22].

5 Discussions

Our analysis above was based on connecting the holographic Regge trajectories for gluons and mesons, expressions (2) and (3), making use of gluon dominance in strong dynamics as prescribed by the large N_c (planar) limit in QCD [5,6]. A natural question that may arise with regard to our analysis is why a heavy meson potential, like the one coming from Wilson loops, was used for light mesons? In the original considerations by Maldacena [20], the Chan-Paton factors at the boundary were considered at rest and taken as the heavy quark rest mass, implying quark kinematics to be neglected. For light mesons, however, the relativistic kinetic energy part should be considered. This question seems to be closely related with the old question why the non-relativistic potential models work reasonably not only for heavy-quark systems but also, usually after some relativistic modifications, for light-quark systems? A completely satisfactory answer to this question is unknown, the only reliable justification of the application of potential models to bound states of light quarks are their phenomenologically successful predictions. There exist, however, various qualitative insights showing that the ability of potential models to give semiquantitative results for light-quark spectroscopy is certainly not accidental, but can be traced back to some physical arguments, the corresponding discussions are presented in detail in the review [34]. The general lesson is that in calculating the bound energies using some potential, like the Cornell potential, a universal non-perturbative mass scale should be used both in the heavy and light quark sector. This scale manifests itself as universal slope σ of linearly rising potential. The light quarks acquire a dynamical constituent mass $M_{\rm dyn} \sim \sqrt{\sigma} \sim 350$ MeV effectively becoming sufficiently heavy degrees of freedom to be treated non-relativistically.

There are more modern phenomenological hints from the connection of Regge trajectories in the heavy and light sector. As was first demonstrated in Ref. [35], the extension of radial Regge spectrum (3) to the case of vector mesons containing heavy quarks of mass m_1 and m_2 is very well approximated by

$$(M_{\rm mes}(n) - m_1 - m_2)^2 = a'(n+1+b), \tag{66}$$

with essentially the same slope a' and even intercept b as for the light mesons. This observation suggests that if the quark bound energies are calculated from some eigenvalue problem, e.g., as eigenvalues from a local potential, the masses of light mesons look like almost pure bound energies, while the heavy quarks add a contribution to masses, in the first approximation, in a simple way displayed in (66).

What is most important in these examples is that the idea of finding the parameters of light meson spectrum in the heavy quark limit is not unreasonable. Actually essentially this

⁴As in the vector case, the apparent intersection at x = 0 in Fig. 5 is not a solution to the string breaking condition (62). But one can approach infinitely close to the point (x, b) = (0, -2) which for $\Delta = 4$ in (65) would lead to a massless pseudoscalar particle in the deep ultraviolet limit. A physical interpretation (the pion?) is again unclear.

assumption was implicit in the original analysis of the holographic Wilson loop by Andreev and Zakharov [1] which we used in the present work.

A substantial point in our analysis was the matching of two different realizations of confinement. In the standard SW model, confinement is achieved by the existence of bounded states dual to hadrons organized in linear Regge trajectories. In the stringy consideration, the Wilsonian loop becomes a kind of confinement parameter order. In both cases, one can construct a dual holographic description. In the first case, the meson Regge trajectory comes from the eigenvalues of a holographic potential that is constructed from an object dual to two-point functions, while in the second one, the Cornell-like potential comes from an object dual to a Wilson loop. *A priori* it is not evident why the slope at the holographic Cornell potential should be equivalent to the holographic Regge slope in the SW model because it is not evident that two different dual objects should be equivalent at the bulk. But as in the aforementioned case of potential description of heavy and light quark systems, we assume that both considerations share the same non-perturbative mass scale which controls the scale of meson masses. Our matching, in a sense, consisted in identifying the mass scale present in both dual descriptions of confinement physics.

6 Conclusion

A vital problem for any successful phenomenological model is fixing its parameters from some theoretical principles. We considered a generalized version of phenomenologically successful holographic Soft Wall model [2] that contains an extra "intercept" parameter b contributing both to the Regge like mass spectrum and to other observables like hadron form factors [4], and proposed a theoretical way for calculation of this parameter within the framework of holographic approach itself. Our method is based on a holographic realization of the Wilson confinement criterion and the introduced closed string breaking condition. We applied this method to the vector and scalar cases and found a very good agreement with many other phenomenological approaches and with the experimental data on light unflavored mesons. We argued that within the framework of the proposed holographic approach, the effects of chiral symmetry breaking seem to be built-in, at least the mass splitting between the parity partners may be described without incorporation of additional modifications.

The proposed model can be extended to the case of arbitrary integer spin. It would be also interesting to apply our approach, with certain, perhaps serious, modifications, to the actively developing holographic Higgs sector — it is not excluded that the condition for the creation of quark-antiquark states that we used might have a counterpart for the creation of fermion-antifermion pairs from the Higgs field and this could be exploited for a holographic prediction, e.g., of the Higgs mass.

Acknowledgements

This research was funded by the Russian Science Foundation grant number 21-12-00020.

Appendix A

Introducing the notation

$$s(b,\lambda;v) \equiv 1 - v^4 e^{4\lambda(1-v^2)} \frac{U^8(b,0,\lambda)}{U^8(b,0,\lambda v^2)},$$
(67)

the functions A and B in the expressions (43) and (44) can be written as

$$A(b,\lambda) = -s'_v(b,\lambda;1) = 4\left[1 - 2\lambda - 4\lambda \frac{U'(b,0,\lambda)}{U(b,0,\lambda)}\right],$$
(68)

$$B(b,\lambda) = \frac{s_{vv}''(b,\lambda;1)}{2} = -2\left[16\lambda^2 - 18\lambda + 3 + 72\lambda^2 \frac{U'(b,0,\lambda)^2}{U(b,0,\lambda)^2} + 4\lambda \frac{(16\lambda - 9)U'(b,0,\lambda) - 2\lambda U''(b,0,\lambda)}{U(b,0,\lambda)}\right].$$
 (69)

The integral in the expressions (43) and (44) can be calculated analytically using [36]

$$\int \frac{du}{\sqrt{Au + Bu^2}} = \frac{1}{\sqrt{B}} \ln\left(2\sqrt{B(Au + Bu^2)} + 2Bu + A\right). \tag{70}$$

This integral produces logarithmic in λ asymptotics.

Appendix B

We compute RMS for Vector (V) and Axial (A) spectra of light isovector mesons using the standard definition,

$$\varepsilon_{\rm RMS} = \sqrt{\frac{1}{n_{\rm obs} - n_{\rm par}} \sum_{i=1}^{n_{\rm obs}} \left(\frac{m_{\exp,i} - m_{\rm th,i}}{m_{\exp,i}}\right)^2},\tag{71}$$

where $n_{\rm obs}$ is the number of observables (masses), $n_{\rm par}$ is the number of parameters, $m_{\rm exp}$ represents the experimental value of a mass, and $m_{\rm th}$ denotes its theoretical prediction. The meson spectrum under consideration has the linear Regge form

$$m_n^2 = a(n+1+b), (72)$$

where the phenomenological value for the slope is taken equal to $a = 1.14 \,\text{GeV}^2$. The values of m_{exp} from PDG [22] and m_{th} are collected in the table below

	$m_{\rm exp}, {\rm GeV}$	$m_{\rm th}, {\rm GeV}$
$\rho(770)$	0.78	0.77
$\rho(1450)$	1.47 ± 0.03	1.32
$\rho(1700)$	1.72 ± 0.02	1.69
ho(2000)	2.00 ± 0.03	2.00
$\rho(2270)$	2.27 ± 0.04	2.27
$a_1(1260)$	1.23 ± 0.04	1.24
$a_1(1640)$	1.66 ± 0.02	1.63
$a_1(1930)$	$1.93^{+0.03}_{-0.07}$	1.95
$a_1(2270)$	$2.27_{-0.04}^{+0.06}$	2.22

The corresponding RMS errors for deviation from the "central" experimental values are

$$\varepsilon_{\rm RMS}^V = 6.0\%, \quad \varepsilon_{\rm RMS}^A = 2.2\%. \tag{73}$$

Since the resonance masses are usually spread over some interval (see $\rho(1450)$, $\rho(1700)$, $a_1(1640)$, and $a_1(2270)$ in the table above), it makes sense to present also the RMS for deviation from the ends of the corresponding intervals, the result is

$$\varepsilon_{\rm RMS}^V = 4.9\%, \quad \varepsilon_{\rm RMS}^A = 1.1\%.$$
 (74)

Taking into consideration the typical accuracy of the large- N_c limit in QCD, of the order of 10–20%, the accuracy of predictions above look surprisingly good.

References

- O. Andreev and V. I. Zakharov, *Heavy-quark potentials and AdS/QCD*, Phys. Rev. D 74 (2006), 025023, [hep-ph/0604204]
- [2] A. Karch, E. Katz, D. T. Son and M. A. Stephanov, *Linear confinement and AdS/QCD*, Phys. Rev. D 74 (2006), 015005, [hep-ph/0602229]
- [3] O. Andreev, 1/q**2 corrections and gauge/string duality, Phys. Rev. D 73 (2006), 107901, [hep-th/0603170]
- [4] S. S. Afonin and T. D. Solomko, Towards a theory of bottom-up holographic models for linear Regge trajectories of light mesons, Eur. Phys. J. C 82 (2022), 195, [2106.01846]
- [5] G. 't Hooft, A Planar Diagram Theory for Strong Interactions, Nucl. Phys. B 72 (1974), 461
- [6] E. Witten, Baryons in the 1/n Expansion, Nucl. Phys. B 160 (1979), 57-115
- [7] G. 't Hooft, A Two-Dimensional Model for Mesons, Nucl. Phys. B 75 (1974), 461-470
- [8] A. V. Anisovich, V. V. Anisovich and A. V. Sarantsev, Systematics of q anti-q states in the (n, M**2) and (J, M**2) planes, Phys. Rev. D 62 (2000), 051502, [hep-ph/0003113]
- [9] D. V. Bugg, Four sorts of meson, Phys. Rept. 397 (2004), 257-358, [hep-ex/0412045]
- [10] E. Klempt and A. Zaitsev, Glueballs, Hybrids, Multiquarks. Experimental facts versus QCD inspired concepts, Phys. Rept. 454 (2007), 1-202, [0708.4016]
- [11] D. M. Li, B. Ma, Y. X. Li, Q. K. Yao and H. Yu, Meson spectrum in Regge phenomenology, Eur. Phys. J. C 37 (2004), 323-333, [hep-ph/0408214]
- [12] M. Shifman and A. Vainshtein, Highly Excited Mesons, Linear Regge Trajectories and the Pattern of the Chiral Symmetry Realization, Phys. Rev. D 77 (2008), 034002, [0710.0863]
- S. S. Afonin, Experimental indication on chiral symmetry restoration in meson spectrum, Phys. Lett. B 639 (2006), 258-262, [hep-ph/0603166]
- [14] S. S. Afonin, Light meson spectrum and classical symmetries of QCD, Eur. Phys. J. A 29 (2006), 327-335, [hep-ph/0606310]
- S. S. Afonin, Towards understanding spectral degeneracies in nonstrange hadrons. Part I. Mesons as hadron strings versus phenomenology, Mod. Phys. Lett. A 22 (2007), 1359-1372, [hep-ph/0701089]

- [16] S. S. Afonin, Properties of new unflavored mesons below 2.4-GeV, Phys. Rev. C 76 (2007), 015202, [0707.0824]
- [17] S. S. Afonin, No-Wall Holographic Model for QCD, Int. J. Mod. Phys. A 26 (2011), 3615-3623, [1012.5065]
- [18] S. S. Afonin, Generalized Soft Wall Model, Phys. Lett. B 719 (2013), 399-403, [1210.5210]
- [19] S. S. Afonin, AdS/QCD models describing a finite number of excited mesons with Regge spectrum, Phys. Lett. B 675 (2009), 54-58, [0903.0322]
- [20] J. M. Maldacena, Wilson loops in large N field theories, Phys. Rev. Lett. 80 (1998), 4859-4862, [hep-th/9803002]
- [21] J. Sonnenschein, Stringy confining Wilson loops, PoS tmr2000 (2000), 008, [hep-th/0009146]
- [22] P. A. Zyla et al. [Particle Data Group], Review of Particle Physics, PTEP 2020 (2020) no.8, 083C01
- [23] M. Ademollo, G. Veneziano and S. Weinberg, Quantization conditions for Regge intercepts and hadron masses, Phys. Rev. Lett. 22 (1969), 83-85
- [24] P. D. B. Collins, Regge theory and particle physics, Phys. Rept. 1 (1971), 103-234
- [25] P. D. B. Collins, An Introduction to Regge Theory and High-Energy Physics, (Cambridge University Press, Cambridge, 1977)
- [26] N. V. Krasnikov and A. A. Pivovarov, The Use of Finite Energy Sum Rules for the Description of Resonances in QCD, Phys. Lett. B 112 (1982), 397
- [27] S. S. Afonin, Quark condensate and deviations from string like behavior of meson spectra, Phys. Lett. B 576 (2003), 122-126, [hep-ph/0309337]
- [28] S. S. Afonin, A. A. Andrianov, V. A. Andrianov and D. Espriu, Matching Regge theory to the OPE, JHEP 04 (2004), 039, [hep-ph/0403268]
- [29] S. S. Afonin and D. Espriu, Qualitative solution of QCD sum rules, JHEP 09 (2006), 047, [hep-ph/0602219]
- [30] S. J. Brodsky, G. F. de Teramond, H. G. Dosch and J. Erlich, Light-Front Holographic QCD and Emerging Confinement, Phys. Rept. 584 (2015), 1, [1407.8131]
- [31] J. Erlich, E. Katz, D. T. Son and M. A. Stephanov, QCD and a holographic model of hadrons, Phys. Rev. Lett. 95 (2005), 261602, [hep-ph/0501128]
- [32] L. Da Rold and A. Pomarol, Chiral symmetry breaking from five dimensional spaces, Nucl. Phys. B 721 (2005), 79-97, [hep-ph/0501218]
- [33] S. S. Afonin, Towards reconciling the holographic and lattice descriptions of radially excited hadrons, Eur. Phys. J. C 80 (2020), 723, [2008.05610]
- [34] W. Lucha, F. F. Schoberl and D. Gromes, Bound states of quarks, Phys. Rept. 200 (1991), 127-240

- [35] S. S. Afonin and I. V. Pusenkov, Universal description of radially excited heavy and light vector mesons, Phys. Rev. D 90 (2014), 094020 [1411.2390]
- [36] D. Zwillinger, Table of Integrals, Series, and Products, Academic Press (2014)