Symmetry and shape coexistence in $^{10}\mathrm{Be}$

Mark A. Caprio¹, Anna E. McCoy², Patrick J. Fasano¹, Tomáš Dytrych^{3,4}

¹Department of Physics, University of Notre Dame, Notre Dame, Indiana 46556-5670, USA

²Institute for Nuclear Theory, University of Washington, Seattle, Washington 98195-1550, USA

³Nuclear Physics Institute of the Czech Academy of Sciences, 25068 Řež, Czech Republic

⁴Department of Physics and Astronomy, Baton Rouge, Louisiana State University, Louisiana 70803, USA

Abstract. Within the low-lying spectrum of ¹⁰Be, multiple rotational bands are found, with strikingly different moments of inertia. A proposed interpretation has been that these bands variously represent triaxial rotation and prolate axially-deformed rotation. The bands are well-reproduced in *ab initio* no-core configuration interaction (NCCI) calculations. We use the calculated wave functions to elucidate the nuclear shapes underlying these bands, by examining the Elliott SU(3) symmetry content of these wave functions. The *ab initio* results support an interpretation in which the ground-state band, along with an accompanying K = 2 side band, represent a triaxial rotor, arising from an SU(3) irreducible representation in the $0\hbar\omega$ space. Then, the lowest excited K = 0 band represents a prolate rotor, arising from an SU(3) irreducible representation in the $2\hbar\omega$ space.

KEY WORDS: *Ab initio* nuclear theory, no-core configuration interaction (NCCI), no-core shell model (NCSM), shape coexistence, nuclear rotation, Elliott SU(3) symmetry, Daejeon16 interaction

1 Introduction

The low-lying positive-parity spectrum of ¹⁰Be contains rotational bands of decidedly different moments of inertia [1, 2]. A ground state K = 0 band and excited K = 0 band (at ≈ 6.18 MeV) are both observed, through their 4⁺ members [2–4], and the moment of inertia for the excited band is higher by a factor of ≈ 3 . Indeed, the difference of momenta of inertia is such that the excited band hits the yrast line at J = 4, and the 4_1^+ state is a member of the excited band.

1310-0157 © 2005 Heron Press Ltd.

Moreover, the ground-state band is accompanied by a proposed K = 2 side band (at ≈ 5.96 MeV), observed through its 3⁺ member [2]. This band has a moment of inertia essentially identical to that of the ground-state band. Comparing the excitation energy of the 2⁺ band head with that of the 2⁺ member of the groundstate band gives $E(2_2^+)/E(2_1^+) \approx 1.8$. Such a low ratio is suggestive of a triaxial rotor with maximal triaxiality ($\gamma \approx 30^\circ$) [5, 6].

The cluster interpretation provided by antisymmetrized molecular dynamics (AMD) calculations [7–9] is that ¹⁰Be consists of an $\alpha + \alpha$ dimer (⁸Be) plus two valence neutrons occupying molecular orbitals. In the ground-state and side bands, these two neutrons occupy equatorial orbitals around the molecular axis (π orbitals), and proton-neutron triaxiality arises, in which an oblate distribution for the neutrons combines with the prolate distribution of the protons (in the $\alpha + \alpha$ dimer) to form an overall triaxial shape [7, 9]. In the excited K = 0 band, the two valence neutrons instead occupy polar orbitals along the molecular axis (σ orbitals), which give rise to a large axially-symmetric prolate deformation.

We turn here to *ab initio* no-core configuration interaction (NCCI) [10, 11], or no-core shell model (NCSM), calculations for ¹⁰Be for further insight into the nature of these states. *Ab initio* results can provide access to traditional collective observables, such as electromagnetic transition strengths, which might otherwise not be readily accessible to experiment [12–14]. Moreover, *ab initio* calculated wave functions have been found [15, 16] to have dominant components with specific Elliott SU(3) [17, 18] or Sp(3, \mathbb{R}) [19] symmetry. *Ab initio* calculations can thus give insight into the nature of collective states by exposing the symmetry structure of calculated wave functions [20–22].

In a contribution [23] to the proceedings of the previous workshop in this series, we explored the rotational features of the *ab initio* calculated spectrum of ¹⁰Be. The *ab initio* NCCI calculated spectrum from Ref. [23], obtained with the Daejeon16 interaction [24], may be seen in Figure 1 (left). The ground-state band $(0^+, 2^+, 4^+)$ and side band $(2^+, 3^+)$ are robustly reproduced, terminating at the same angular momentum as in experiment. An excited K = 0 band with higher moment of inertia is also obtained, likewise in agreement with experiment, but extending well past the last experimentally observed band member, terminating rather at 8^+ .

Since these calculations are carried out in an oscillator basis, it was straightforward to examine the contributions of configurations with different numbers $N_{\rm ex}$ of oscillator excitations, shown in Figure 1 (right). For the ground-state and side band members, such as the 0_1^+ state [Figure 1 (right,a)], the dominant contribution comes from $N_{\rm ex} = 0$ (or " $0\hbar\omega$ ") configurations, while, for members of the excited K = 0 band, such as the 0_2^+ state [Figure 1 (right,b)]], the dominant contribution comes from $N_{\rm ex} = 2$ (or " $2\hbar\omega$ ") configurations.

Here, we furthermore extract the Elliott SU(3) symmetry structure of the same calculated wave functions considered in Ref. [23], to see what this information

M. A. Caprio et al.

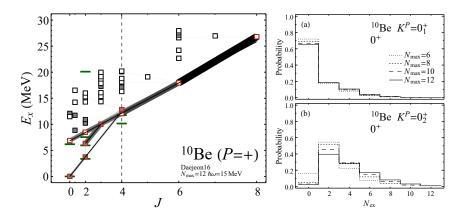


Figure 1. (Left) Ab initio calculated energy spectrum of positive parity states for ¹⁰Be, for $N_{\text{max}} = 12$. The E2 transition strengths (indicated by line widths) are shown for transitions from members of the ground-state band (K = 0), side band (K = 2), and excited K = 0 band. States are classified as $0\hbar\omega$ (filled squares) or $2\hbar\omega$ (open squares) by their N_{ex} decomposition. Experimental energies (thick horizontal lines), rotational energy fits (thin lines), and the maximal angular momentum for the $0\hbar\omega$ space (vertical dashed line) are shown for comparison. (Right) Decompositions with respect to N_{ex} , for the calculated 0^+ band head states of the (a) ground-state band and (b) long band. Shown for $N_{\text{max}} = 6$ to 12 (dotted through solid curves). Figure adapted from Ref. [23].

can elucidate regarding the nature of the bands and their intrinsic nuclear shapes. What does the SU(3) structure tell us about the deformation? Do the groundstate band and side band together represent the spectrum of a triaxial rotor? After introducing the SU(3) irreducible representations (irreps) arising in the shell-model space for ¹⁰Be (Section 2), we present results for the symmetry decompositions of the rotational states in ¹⁰Be and discuss their implications (Section 3).

2 SU(3) content of the many-body space for ¹⁰Be

The nuclear many-body space reduces into irreducible representations (irreps) of definite $U(3) \times SU(2)$ symmetry, described by the simultaneous quantum numbers $N_{\text{ex}}(\lambda,\mu)S$. Here U(3) is the symmetry group of the harmonic oscillator. Its irreps may be labeled by $U(1) \times SU(3)$ quantum numbers, where the U(1) group is generated by the harmonic oscillator Hamiltonian, and yields the number of oscillator quanta as its quantum number (we take N_{ex} relative to the lowest Pauli-allowed oscillator configuration), while the SU(3) group, generated by the orbital angular momentum operators $L_{1,M}$ and Elliott's quadruople operators $\mathcal{Q}_{2,M}$ (see, e.g., Appendix A of Ref. [25]), gives the Elliott (λ, μ) quantum numbers. These operators mutually commute with the spin angular momentum

Symmetry and shape coexistence in ¹⁰Be

Table 1. The U(3)×SU(2) irreps arising in the $0\hbar\omega$ space for ¹⁰Be, ordered by increasing eigenvalue of the SU(3) Casimir operator, together with selected irreps in the $2\hbar\omega$ space.

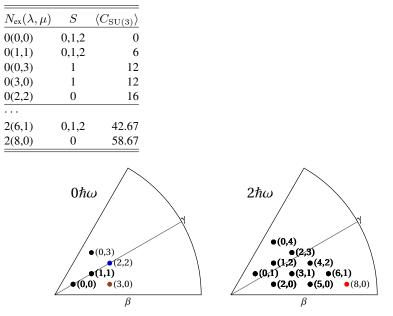


Figure 2. Deformation (β, γ) parameters for the U(3) irreps in the $0\hbar\omega$ (left) and $2\hbar\omega$ (right) spaces for ¹⁰Be.

operators $S_{1,M}$, which generates the usual spin SU(2) group.

The U(3) × SU(2) irreps arising in the many-body space for a nucleus may be deduced by general methods [26] which are implemented in the code LSU3shell [27]. For ¹⁰Be, irreps from the $0\hbar\omega$ space (and selected irreps from the $2\hbar\omega$ space) are listed in Table 1.

The irrep within the many-body space having the largest eigenvalue $\langle C_{SU(3)} \rangle$, of the SU(3) quadratic Casimir operator $C_{SU(3)} = \frac{1}{6} \left[\mathcal{Q} \cdot \mathcal{Q} + 3\mathbf{L} \cdot \mathbf{L} \right]$, is known as the *leading irrep*. This is the irrep which is most strongly bound (energetically preferred) by Elliott's schematic $-\mathcal{Q} \cdot \mathcal{Q}$ Hamiltonian [18]. The concept of a leading irrep was defined in the context of the traditional shell model, where consideration was limited to the irreps in the $0\hbar\omega$ space. However, we may similarly identify a leading irrep in the $2\hbar\omega$ space, *etc.* For ¹⁰Be, the eigenvalues $\langle C_{SU(3)} \rangle = \frac{2}{3}(\lambda^2 + \lambda\mu + \mu^2 + 3\lambda + 3\mu)$ are shown in Table 1 as well.

To each irrep of SU(3) is also associated a deformation (β, γ) , given by [28]

$$\beta^{2} = \frac{4\pi}{5(A\overline{r^{2}})^{2}} \left(\lambda^{2} + \lambda\mu + \mu^{2} + 3\lambda + 3\mu + 3\right) \qquad \tan \gamma = \frac{\sqrt{3}(\mu+1)}{2\lambda + \mu + 3}.$$
 (1)

M. A. Caprio et al.

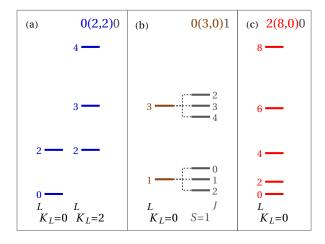


Figure 3. Energy levels within the U(3) irreps relevant to the low-lying positive-parity spectrum of ¹⁰Be: (a) the leading irrep in the $0\hbar\omega$ space [$N_{\rm ex}(\lambda,\mu)S = 0(2,2)0$], (b) the subleading irrep in the $0\hbar\omega$ space [identical spectra are obtained for 0(3,0)1 and 0(0,3)1], and (c) the leading irrep of the $2\hbar\omega$ space [2(8,0)0]. In panel (b), the orbital angular momenta L arising within the U(3) irrep are shown at left, and the resultant total angular momenta J from coupling with spin S = 1 are shown at right.

From this expression (1), we can see that the leading irrep furthermore has the largest β deformation. The deformations (β, γ) for the $0\hbar\omega$ and $2\hbar\omega$ irreps of ¹⁰Be are shown on a polar plot in Figure 2.

For ¹⁰Be, the leading irrep in the $0\hbar\omega$ space (see Table 1 and Figure 2) has quantum numbers $N_{\text{ex}}(\lambda,\mu)S = 0(2,2)0$, while the two subleading irreps, degenerate with respect to the Casimir operator, have quantum numbers 0(3,0)1and 0(0,3)1. Irreps with quantum numbers $(\lambda,0)$ or $(0,\mu)$, such as (3,0) and (0,3), have (nearly) prolate ($\gamma \approx 0^{\circ}$) and (nearly) oblate ($\gamma \approx 60^{\circ}$) deformations, respectively, while those with quantum numbers $(\lambda, \mu = \lambda)$, such as (2,2), have a maximally triaxial deformation ($\gamma = 30^{\circ}$). Then, the leading irrep within the $2\hbar\omega$ space for ¹⁰Be has $N_{\text{ex}}(\lambda,\mu)S = 2(8,0)0$. This irrep again is identified with a (nearly) prolate deformation, larger than for the $0\hbar\omega$ irreps.

The levels within these irreps are obtained by considering the standard $SU(3) \rightarrow SO(3)$ branching relations, giving the allowed values for the orbital angular momentum L [18], which then couple with the spin to give the total angular momentum J ($L \times S \rightarrow J$), as shown in Figure 3. The angular momentum content of the leading 0(2, 2)0 irrep exactly matches that of the combined ground-state and side bands in ¹⁰Be (the assignment of the L = 4 terminating state to one band or the other, in the branching rule, is arbitrary). Then, an (8,0) SU(3) irrep contains a single $K_L = 0$ band, extending through L = 8. The angular

momentum content thus, notably, matches that of the *ab initio* calculated $2\hbar\omega$ excited K = 0 band.

3 SU(3) nature of the low-lying states of ¹⁰Be

To decompose the *ab initio* calculated wave function into contributions from different U(3) × SU(2) symmetry subspaces, with quantum numbers $N_{\text{ex}}(\lambda, \mu)S$, we make use of the "Lanczos trick" [29]. In general, this technique provides the decomposition of a wave function into its projections onto the eigenspaces of a given Hermitian operator. Thus, to obtain a decomposition with respect to L or S, one decomposes the wave function into its projections onto eigenspaces of the \mathbf{L}^2 or \mathbf{S}^2 operators [30], respectively. For a decomposition with respect to SU(3) quantum numbers (λ, μ) , one decomposes the wave function into its projections onto eigenspaces of the SU(3) quadruatic Casimir operator [22, 31, 32]. (This may still leave some unresolved degeneracies if different irreps share the same eigenvalue for $C_{SU(3)}$.)

Here, to obtain simultaneous decompositions with respect to the full set of quantum numbers $N_{\text{ex}}(\lambda,\mu)S$, we decompose the wave functions into the eigenspaces of an operator constructed as a linear combination

$$C = a_{\rm U(1)}N_{\rm ex} + a_{\rm SU(3)}C_{\rm SU(3)} + a_{\rm SU(2)}\mathbf{S}^2.$$
 (2)

The coefficients a_i are chosen so as to avoid numerical near-degeneracies in eigenvalues for this operator within the ¹⁰Be NCCI model space.¹ Both the initial diagonalization and the subsequent Lanczos decomposition have been carried out with the code MFDn [34, 35].

The resulting probability decompositions are shown for members of the various bands in Figure 4. These decompositions are for wave functions calculated with $N_{\text{max}} = 8$. For this lower N_{max} , note that the calculated excited K = 0 band still lies entirely above the ground-state band. Thus the ground-state band member is 4_1^+ , and the excited K = 0 band member is 4_2^+ , opposite to the situation in Figure 1 (and experiment). In all these states, the dominant contributions at low N_{ex} are dressed by contributions at higher N_{ex} , which account for about half of the norm [recall Figure 1 (right)].

The ground-state band [Figure 4 (top)] and side band [Figure 4 (middle)] members all have as their single largest component the leading 0(2, 2)0 (triaxial) irrep of the $0\hbar\omega$ space. The side band members are comparatively "pure", with nearly the entire $N_{\rm ex} = 0$ contribution coming from 0(2, 2)0, while the ground-state

¹In fact, the decomposition which was carried out also included the proton spin S_p and neutron spin S_n among the set of simultaneous quantum numbers (see, *e.g.*, Ref. [33]), through inclusion of terms proportional to \mathbf{S}_p^2 and \mathbf{S}_n^2 in the operator (2) with respect to which the decomposition is carried out. Resolving S_p and S_n help to lift certain degeneracies, *e.g.*, although the 0(3,0)1and 0(0,3)1 irreps for ¹⁰Be share the same eigenvalue of $C_{\mathrm{SU}(3)}$, they differ in whether their spin arises from the neutrons or protons, respectively.

M. A. Caprio et al.

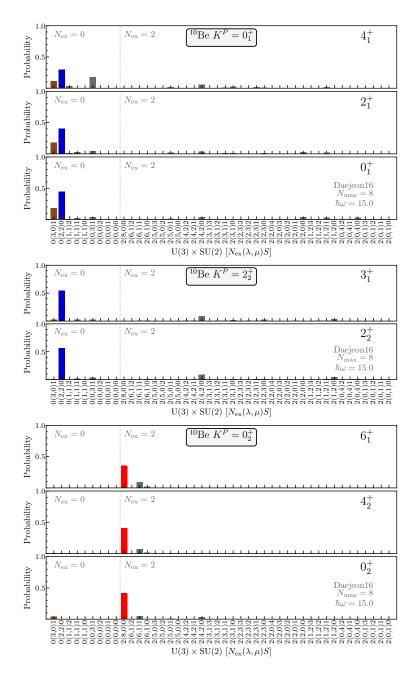


Figure 4. Decompositions with respect to U(3) and spin quantum numbers for members of the ground-state band (top), side band (middle), and excited K = 0 band (bottom) of ${}^{10}\text{Be}$, calculated with $N_{\text{max}} = 8$.

Bulgarian Journal of Physics vol. XX issue X (20XX) 1-??

band members have significant admixtures of the subleading 0(3,0)1 (prolate) and/or 0(0,3)1 (oblate) irreps. Despite these secondary contributions, the overall predominance of 0(2,2)0 across these states provides a microscopic justification for the interpretation of these bands in terms of a single triaxial rotor spectrum.

Moreover, in ¹⁰Be, the 0(2, 2)0 irrep is obtained by coupling a proton (2, 0) (prolate) irrep with a neutron (0, 2) (oblate) irrep. This underlying structure for the (2, 2) irrep supports the interpretation of triaxiality in ¹⁰Be as being protonneutron in nature, arising from the combination of prolate proton and oblate neutron distributions.

The decompositions for the excited K = 0 band members [Figure 4 (bottom)], in turn, all have the leading 2(8,0)0 (prolate) irrep of the $2\hbar\omega$ space as by far their strongest single contribution. This irrep is obtained in the ¹⁰Be many-body space by coupling a weakly prolate proton (2,0) irrep with a more strongly prolate neutron (6,0) irrep, supporting the interpretation that the increased deformation of the excited K = 0 band is contributed primarily by the neutrons.

4 Conclusion

The rotational bands in the low-lying positive-parity spectrum of ${}^{10}\text{Be}$ — as obtained from experiment, microscopic AMD calculations, and *ab initio* NCCI calculations — provide an example of shape coexistence. A modestly deformed triaxial rotor coexists with a more strongly deformed prolate rotor. In a shell-model interpretation, the states composing the former structure are $0\hbar\omega$ states, while those of the latter structure are $2\hbar\omega$ states, both dressed by higher oscillator excitations.

Decompositions of the NCCI wave functions, into contributions defined by U(3) and spin quantum numbers, corroborate and elaborate upon this picture. The leading SU(3) irreps of the $0\hbar\omega$ and $2\hbar\omega$ spaces — (2, 2) and (8, 0), respectively — are found to define the band structure of the low-lying spectrum and to provide the strongest contributions to the calculated states. The identification of the ground-state and side bands with the (2, 2) irrep, in particular, supports their interpetation as representing triaxial rotation.

Acknowledgements

Pieter Maris and James P. Vary are gratefully acknowledged for valuable discussions and for their collaboration on the calculations of Ref. [23]. This material is based upon work supported by the U.S. Department of Energy, Office of Science, under Award Numbers DE-FG02-95ER40934 and DE-FG02-00ER41132. This research used computational resources of the National Energy Research Scientific Computing Center (NERSC), a U.S. Department of Energy, Office of

REFERENCES

Science, user facility supported under Contract DE-AC02-05CH11231.

References

- [1] M. Freer, Rep. Prog. Phys. **70**, 2149 (2007).
- [2] H. G. Bohlen, T. Dorsch, Tz. Kokalova, W. von Oertzen, Ch. Schulz, and C. Wheldon, Phys. Rev. C 75, 054604 (2007).
- [3] M. Freer, E. Casarejos, L. Achouri, C. Angulo, N. I. Ashwood, N. Curtis, P. Demaret, C. Harlin, B. Laurent, M. Milin, N. A. Orr, D. Price, R. Raabe, N. Soić, and V. A. Ziman, Phys. Rev. Lett. 96, 042501 (2006).
- [4] D. Suzuki, A. Shore, W. Mittig, J. J. Kolata, D. Bazin, M. Ford, T. Ahn, D. Becchetti, S. Beceiro Novo, D. Ben Ali, B. Bucher, J. Browne, X. Fang, M. Febbraro, A. Fritsch, E. Galyaev, A. M. Howard, N. Keeley, W. G. Lynch, M. Ojaruega, A. L. Roberts, and X. D. Tang, Phys. Rev. C 87, 054301 (2013).
- [5] A. S. Davydov and G. F. Filippov, Nucl. Phys. 8, 237 (1958).
- [6] J. Meyer-ter-Vehn, Nucl. Phys. A 249, 111 (1975).
- [7] Y. Kanada-En'yo and H. Horiuchi, Phys. Rev. C 55, 2860 (1997).
- [8] Y. Kanada-En'yo, H. Horiuchi, and A. Doté, Phys. Rev. C 60, 064304 (1999).
- [9] T. Suhara and Y. Kanada-En'yo, Prog. Theor. Phys. 123, 303 (2010).
- [10] P. Navrátil, J. P. Vary, and B. R. Barrett, Phys. Rev. Lett. 84, 5728 (2000).
- [11] B. R. Barrett, P. Navrátil, and J. P. Vary, Prog. Part. Nucl. Phys. 69, 131 (2013).
- [12] M. A. Caprio, P. Maris, and J. P. Vary, Phys. Lett. B 719, 179 (2013).
- [13] P. Maris, M. A. Caprio, and J. P. Vary, Phys. Rev. C 91, 014310 (2015).
- [14] M. A. Caprio, P. Maris, J. P. Vary, and R. Smith, Int. J. Mod. Phys. E 24, 1541002 (2015).
- [15] T. Dytrych, K. D. Sviratcheva, C. Bahri, J. P. Draayer, and J. P. Vary, Phys. Rev. Lett. 98, 162503 (2007).
- [16] T. Dytrych, K. D. Launey, J. P. Draayer, P. Maris, J. P. Vary, E. Saule, U. Catalyurek, M. Sosonkina, D. Langr, and M. A. Caprio, Phys. Rev. Lett. 111, 252501 (2013).

REFERENCES

- [17] J. P. Elliott, Proc. R. Soc. London A 245, 128 (1958).
- [18] M. Harvey, The nuclear SU_3 model, in *Advances in Nuclear Physics*, Vol. 1, edited by M. Baranger and E. Vogt (Plenum, New York, 1968) p. 67.
- [19] G. Rosensteel and D. J. Rowe, Phys. Rev. Lett. 38, 10 (1977).
- [20] M. A. Caprio, P. J. Fasano, P. Maris, A. E. McCoy, and J. P. Vary, Eur. Phys. J. A 56, 120 (2020).
- [21] A. E. McCoy, M. A. Caprio, T. Dytrych, and P. J. Fasano, Phys. Rev. Lett. 125, 102505 (2020).
- [22] R. Zbikowski, C. W. Johnson, A. E. McCoy, M. A. Caprio, and P. J. Fasano, J. Phys. G 48, 075102 (2021).
- [23] M. A. Caprio, P. J. Fasano, A. E. McCoy, P. Maris, and J. P. Vary, Bulg. J. Phys. 46, 445 (2019).
- [24] A. M. Shirokov, I. J. Shin, Y. Kim, M. Sosonkina, P. Maris, and J. P. Vary, Phys. Lett. B 761, 87 (2016).
- [25] M. A. Caprio, A. E. McCoy, and P. J. Fasano, J. Phys. G 47, 122001 (2020).
- [26] J. P. Draayer, Y. Leschber, S. C. Park, and R. Lopez, Comput. Phys. Commun. 56, 279 (1989).
- [27] T. Dytrych, P. Maris, K. D. Launey, J. P. Draayer, J. P. Vary, D. Langr, E. Saule, M. A. Caprio, U. Catalyurek, and M. Sosonkina, Comput. Phys. Commun. 207, 202 (2016).
- [28] O. Castaños, J. P. Draayer, and Y. Leschber, Z. Phys. A 329, 33 (1988).
- [29] R. R. Whitehead, in *Theory and Applications of Moment Methods in Many-Fermion Systems*, edited by B. J. Dalton, S. M. Grimes, J. P. Vary, and S. A. Williams (Plenum, New York, 1980) p. 235.
- [30] C. W. Johnson, Phys. Rev. C 91, 034313 (2015).
- [31] V. G. Gueorguiev, J. P. Draayer, and C. W. Johnson, Phys. Rev. C 63, 014318 (2000).
- [32] R. A. Herrera and C. W. Johnson, Phys. Rev. C 95, 024303 (2017).
- [33] F. Q. Luo, M. A. Caprio, and T. Dytrych, Nucl. Phys. A 897, 109 (2013).
- [34] H. M. Aktulga, C. Yang, E. G. Ng, P. Maris, and J. P. Vary, Concurrency Computat.: Pract. Exper. 26, 2631 (2013).
- [35] M. Shao, H. M. Aktulga, C. Yang, E. G. Ng, P. Maris, and J. P. Vary, Comput. Phys. Commun. 222, 1 (2018).