Project Lyra: A Mission to 1I/'Oumuamua without Solar Oberth Manoeuvre

Adam Hibberd,¹ Andreas M. Hein,¹ T. Marshall Eubanks,² and Robert G. Kennedy III¹

¹Initiative for Interstellar Studies (i4is) 27/29 South Lambeth Road London, SW8 1SZ United Kingdom ²Space Initiatives Inc, Newport, VA 24128, USA

ABSTRACT

To settle the question of the nature of the interstellar object 1I/'Oumuamua requires in-situ observations via a spacecraft, as the object is already out of range of existing telescopes. Most previous proposals for reaching 1I/'Oumuamua using near-term technologies are based on the Solar Oberth Manoeuvre (SOM), as trajectories without the SOM are generally significantly inferior in terms of lower mission duration and higher total velocity requirement. While the SOM allows huge velocity gains, it is also technically challenging and thereby increases programmatic and mission-related risks. In this paper, we identify an alternative route to the interstellar object 1I/'Oumuamua, based on a launch in 2028, which does not require a SOM but has a similar performance as missions with a SOM. It instead employs a Jupiter Oberth Manoeuvre (JOM) with a total time of flight of around 26 years or so. The efficacy of this trajectory is a result of it significantly reducing the ΔV to Jupiter by exploiting the VEEGA sequence. The total ΔV of the trajectory is 15.8 km s⁻¹ and the corresponding payload mass is 115 kg for a SLS Block 1B or 241 kg for a Block 2. A further advantage of the JOM is that the arrival speed relative to 1I/'Oumuamua is approximately 18 km s⁻¹, much lower than the equivalent for the SOM of around 30 km s⁻¹.

1. INTRODUCTION

The celestial body designated 11/'Oumuamua is the first object to be discovered and identified as an interstellar object, stimulating much interest, debate and speculation from the scientific community (Bannister et al. 2019). Theories to explain the nature of 1I/'Oumuamua have included a fractal dust aggregate (Flekkøy et al. 2019), a hydrogen iceberg (Seligman & Laughlin 2020), a nitrogen iceberg (Jackson & Desch 2021; Desch & Jackson 2021), an alien solar sail (Bialy & Loeb 2018), fragments of a tidally disrupted planet (Raymond et al. 2018) and so on. All explanations have one feature in common - they are extraordinary. Given the enigmatic nature of 1I and to settle this matter, additional data would be vital. However, due to the large distance 1I has already traveled away, it is no longer possible to obtain data via telescopes. It has been argued that therefore, we should rather wait for the next similar object to come within range of telescopes.

However, the discovery of the second interstellar object 2I/Borisov in 2019 (Jewitt & Luu 2019) confirmed that there is at least one interstellar object which resembles minor bodies found in the Solar System. This makes 1I even more of an oddity and it is unclear what the likelihood of encountering a similar object again is,

although various estimates have been given in the literature (Portegies Zwart et al. 2018; Bannister et al. 2019; Desch & Jackson 2021). Hence, waiting for the next object similar to 1I to enter our Solar System might be fruitless. An alternative strategy would be to send a spacecraft to 1I. Despite initial statements against the feasibility of this option (Bialy & Loeb 2018), a series of publications has argued that such a mission would be feasible with near-term technologies (Hein et al. 2019; Seligman & Laughlin 2018; Hibberd & Hein 2021a,b; Hibberd et al. 2020).

As a contribution to this effort, previous research has been conducted into spacecraft missions to 1I/'Oumuamua (Hein et al. 2019; Seligman & Laughlin 2018; Hibberd & Hein 2021a,b; Hibberd et al. 2020), and the possible scientific return from such a venture make this an unmissable opportunity (Hein et al. 2022; Eubanks et al. 2020). Given the limitations of present or near-term technology, these studies have generally identified a Solar Oberth Manoeuvre (SOM) as a requirement for viable spacecraft missions. As an exception, Hibberd et al. (2020) have identified several trajectories without a SOM. However, these trajectories seem to be generally inferior in terms of longer mission duration and higher required ΔV , compared to missions with a SOM.

While the advantages of the SOM have been demonstrated, the recent Interstellar Probe endeavour has highlighted the multiple drawbacks of such a manoeuvre (McNutt Jr. et al. 2021) and in its place has proposed either 1) a passive gravitational assist of Jupiter, or 2)

Corresponding author: Adam Hibberd adam.hibberd@i4is.org

a powered GA of Jupiter (a Jupiter Oberth), the SOM being the least preferred.

While the arguments against the SOM can be debated, investigating the prospect of a mission to 1I without the SOM but comparable performance seems to merit consideration, as it would certainly alleviate some of the technological challenges of the SOM such as the development of a scaled up Parker Solar Probe heat shield and a precise thrust orientation during the Manoeuvre. Without the SOM, the mission would much more resemble existing interplanetary missions.

In this context, here we present an alternative solution, a mission to 'Oumuamua which has relatively low ΔV , yet does not conduct a SOM to accelerate the craft. The mission is abbreviated as V-E-DSM-E-J , adopting the convention that the home planet (E) and target body (1I) are implicitly assumed. Usually in the context of a mission to Jupiter, this is alternatively referred to as VEEGA.

2. METHOD

As in previous Project Lyra studies, The 'Optimum Interplanetary Trajectory Software' (OITS) (Hibberd 2017) was employed to research missions to 'Oumuamua. It adopts the following assumptions:

- 1. a patched conic for every planet encountered
- 2. the thrust is impulsive resulting in discrete applications of ΔV along the trajectory
- 3. the ΔV is applied at the point of periapsis w.r.t. every planet encountered
- 4. this ΔV is applied tangential to the motion of the spacecraft at every planet encountered

As an alternative instead of a planet, an 'Intermediate Point' may be chosen, a point whose heliocentric longitude and latitude are optimised by OITS but whose sun distance is user-specified. This can be selected to model a Deep Space Manoeuvre (DSM).

Two Non-Linear Programming (NLP) optimizers were used for this study, firstly NOMAD (Le Digabel 2011) for a general solution and to fine-tune the results MI-DACO (Schlueter et al. 2009; Schlueter & Gerdts 2010; Schlueter et al. 2013).

3. RESULTS

The solution trajectory is shown in Figure 1 (coinciding with the 2028 VEEGA trajectory in Petropoulos et al. (2000)) and the numerical information is provided in Table 1. This scenario amounts to the same VEEGA sequence to Jupiter adopted for instance by the Galileo spacecraft, where it was shown to be the globally optimal trajectory for the mission (Strange & Longuski 2002). Furthermore Zubko et al. (2021) also exploit this sequence in their analysis of missions to Sedna. Note the mission duration constraint of 22 years (as also imposed in Hibberd et al. (2020)) results in a ΔV of 10.5 km s⁻¹ delivered at Jupiter (row 6). This is rather larger than is easily reached by two staged solid rocket motors (SRMs), so in order to reduce this ΔV , the flight duration restriction may be relaxed.

Figure 2 is a graph revealing the dependency of overall ΔV and the Jupiter ΔV on mission duration constraint for the V-E-DSM-E-J, VEEGA scenario. On the secondary vertical axis we have the magnitude of C_3 (equivalent to the square of the hyperbolic excess speed at Earth departure - row 1 of Table 1).

From this Figure we adopt the 26 year mission duration as it approximately coincides with the minimum C_3 at launch. In order to ensure the in-flight ΔV allows room for a significant payload to be delivered to 1I/Oumuamua, an extra constraint was applied to the ΔV at the second Earth gravitational assist. Thus refer to Table 2 wherein we see a constraint of 3.0 km s⁻¹ is imposed at this encounter (row 5). An animation of this trajectory can be found at Adam's Space Research (2022).

Addressing the Jupiter Oberth Manoeuvre (JOM-Row 6 of Table 2), we observe to deliver such a hefty kick in velocity, 8.0 km s⁻¹, we need as a minimum 2 staged SRMs. We assume some combination of STAR 75, STAR 63F and STAR 48B is exploited, the situation is summarised in Table 3. All the possible permutations of these SRMs are accounted for and we find that the payload mass for any combination is positive.

Preceding the JOM, there is a total of 4.4 km s⁻¹ of ΔV applied en route. Let us assume that all of this ΔV is delivered by a throttleable Liquid Propellant Engine (assuming MMH/N_2O_4 fuel, $I_{sp}=341$ s, p=0.1). In addition we find that for the 26 year duration mission, there is a C_3 value at Earth of $3.455^2 = 11.94$ km²s⁻². Table 4 provides the payload mass capability of 3 launch vehicles to a $C_3=12$ km²s⁻² escape orbit, the Space Launch System (SLS) Block 1B, the SLS Block 2 and a Falcon Heavy Expendable.

Referencing Tables 3 and 4, we find that the Block 1B with two staged STAR 48B SRMs can deliver 115 kg to 'Oumuamua, whereas the Block 2 is capable of 241 kg, with a STAR 63F followed by a STAR 48B. The Falcon Heavy Expendable, however, is unable to achieve enough payload to deliver the necessary JOM ΔV , even assuming 2 STAR 48B SRMs.

At this juncture as a side note, we reiterate a previously discovered trajectory in Hibberd et al. (2020). It is depicted in Figure 3 and can be abbreviated as E-J-DSM-J. The DSM is placed at 5.2 au from the sun and at a low (negative) heliocentric latitude. The relevance is that it is also an option which does not require a SOM, and in fact it exploits 2 JOMs in succession, separated by half a Jupiter cycle, i.e. approximately 6 years. The launch would have to be be in 2023, which is

Num	Planet	Time	Arrival speed	Departure speed	ΔV	Cumulative ΔV	Periapsis
			${\rm kms^{-1}}$	${\rm kms^{-1}}$	${\rm kms^{-1}}$	${\rm kms^{-1}}$	km
1	Earth	2028 FEB 04	0.0000	4.1973	4.1973	4.1973	N/A
2	Venus	2028 JUN 23	6.7660	5.0616	0.8536	5.0509	200.0
3	Earth	2029 FEB 27	7.5338	7.5338	0.0000	5.0510	2900.2
4	DSM @ 2.2 au	2030 JAN 24	15.8493	15.4643	0.4184	5.4693	N/A
5	Earth	2031 FEB 09	9.8911	12.9506	2.1978	7.6671	200.0
6	Jupiter	2032 APR 17	16.8277	41.1420	10.5122	18.1793	200.0
7	'Oumuamua	2050 JAN 29	22.4983	22.4983	0.0000	18.1793	N/A

Table 1. Mission V-E-DSM-E-J (VEEGA) with 22 Years Flight Duration Constraint

Table 2. Mission V-E-DSM-E-J (VEEGA) with 26 Years Flight Duration Constraint

Num	Planet	Time	Arrival speed	Departure speed	ΔV	Cumulative ΔV	Periapsis
			${\rm kms}^{-1}$	${\rm kms^{-1}}$	${\rm kms^{-1}}$	${\rm kms^{-1}}$	km
1	Earth	2028 MAR 07	0.0000	3.4550	3.4550	3.4550	N/A
2	Venus	2028 JUL 06	5.6526	5.6511	0.0070	3.4557	200.0
3	Earth	$2029 \ \mathrm{MAR} \ 13$	8.0443	6.2791	0.9708	4.4265	393.6
4	DSM @ 2.2 au	2030 FEB 12	15.9254	15.4781	0.4518	4.8783	N/A
5	Earth	2031 FEB 15	9.0627	13.2924	3.0000	7.8783	200.0
6	Jupiter	2032 MAR 22	18.5791	37.0710	7.9588	15.8371	4464.5
7	'Oumuamua	$2054~\mathrm{MAR}~01$	18.1348	18.1348	0.0000	15.8371	N/A

Table 3. Mass Breakdown for Jupiter Oberth, assuming a total Jupiter ΔV of 8.0 $\rm km\,s^{-1}$

			Stage2	
		STAR 75	STAR 63F	STAR 48B
	STAR 75	342 kg	406 kg	378 kg
		16478 kg	13064 kg	$10580 \ \mathrm{kg}$
Stage 1	STAR 63F	169 kg	239 kg	241 kg
		12827 kg	$9419 \ \mathrm{kg}$	6966 kg
	STAR 48B	26 kg	94 kg	115 kg
		10228 kg	$6818 \mathrm{~kg}$	4383 kg

Table 4. Launch Vehicle Data for $C_3 = 12 \text{km}^2 \text{ s}^{-2}$

Launch Vehicle	Payload Mass to $C_3 = 12 \text{km}^2 \text{ s}^{-2}$ (kg)	Remaining Mass for JOM (kg)
SLS Block 1B	33000	6670
SLS Block 2	43000	8690
Falcon Heavy Expendable	11880	2401

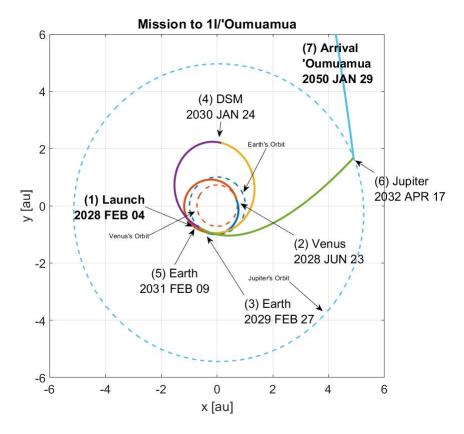


Figure 1. Trajectory, V-E-DSM-E-J (VEEGA)

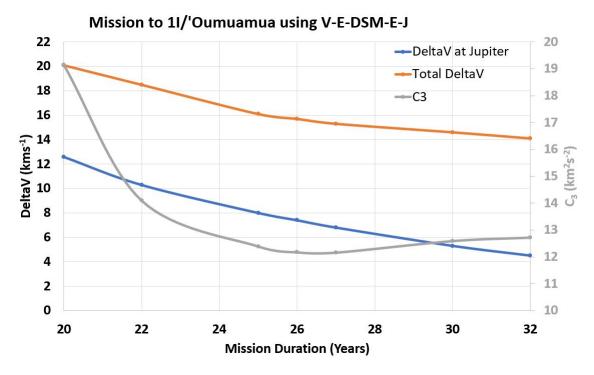


Figure 2. ΔV vs Flight Duration, V-E-DSM-E-J (VEEGA)

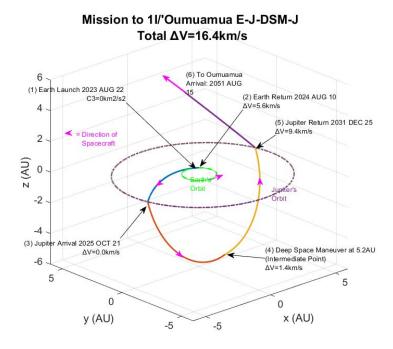


Figure 3. Trajectory, E-J-DSM-J

unfortunately too soon to organise a mission using this scenario.

4. DISCUSSION

We have demonstrated that at least one trajectory for a mission to 1I exists without a SOM. A mission with such a trajectory has multiple advantages:

- The development of a scaled up version of the Parker Solar Probe heat shield can be omitted, thereby decreasing development risk.
- The mass of the heat shield is thereby removed from the mass budget, freeing up mass that can be dedicated to other spacecraft subsystems.
- The mission risk of a precise steering of the thrust vector during the Oberth Manoeuvre is eliminated. The velocity vector at the end of the Oberth Manoeuvre is very sensitive to the thrust vector applied to the spacecraft during the Manoeuvre. Even small errors can lead to a large

deviation of the spacecraft from its target trajectory.

- The mission much closer resembles the existing heritage of interplanetary missions and decreases its implementation risk.
- The arrival velocity of the spacecraft w.r.t. 1I is lower (18 km s⁻¹) than that for the SOM (30 km s⁻¹).

There are also disadvantages with missions to 1I without an SOM:

- Due to the large number of flybys, launch opportunities are much rarer than for missions with an SOM.
- The mission duration is longer than for missions with an SOM: about 25 years in the present case versus mission durations of < 20 years.

5. CONCLUSION

In this paper, we presented a mission and trajectory design to 1I/'Oumuamua without a Solar Oberth Manoeuvre but comparable performance. Our results indicate that with a combination of Venus, Earth, and Jupiter flybys, including a Deep Space Manoeuvre, a mission to 1I can be staged in 2028 with reaching 1I in 2054. The total ΔV of the mission would be 15.8 km s⁻¹. The absence of a Solar Oberth Manoeuvre significantly reduces the development risks of such a mission, mainly due to elimination of the heat shield. The freed up mass can be allocated to other spacecraft subsystems. Also, the specific mission risks of a Solar Oberth Manoeuvre, such as the precise burn and velocity vector orientation at the end of the Manoeuvre are alleviated. However, a clear disadvantage is that launch opportunities for such a mission are much rarer and therefore reduce the flexibility. Also, the complexity of the mission with its multiple flybys is increased. This may, nevertheless, not be a significant drawback, as current interplanetary missions face the same issues. Finally, our results rather strengthen the feasibility of a mission to 1I, as we demonstrated that such a mission may resemble existing interplanetary missions and not rely on significant new technology developments or unprecedented space Manoeuvres.

REFERENCES

Adam's Space Research. 2022, PROJECT LYRA: VEEGA

Mission to 'Oumuamua,

https://www.youtube.com/watch?v=qrCUsAGZjUw

Bannister, M. T., Bhandare, A., Dybczyński, P. A., et al. 2019, Nature astronomy, 3, 594 Bialy, S., & Loeb, A. 2018, The Astrophysical Journal Letters, 868, L1

Desch, S. J., & Jackson, A. P. 2021, Journal of Geophysical

Research: Planets, 126, doi: 10.1029/2020je006807

Eubanks, T. M., Schneider, J., Hein, A. M., Hibberd, A., & Kennedy, R. 2020, Exobodies in Our Back Yard: Science from Missions to Nearby Interstellar Objects. https://arxiv.org/abs/2007.12480

Flekkøy, E. G., Luu, J., & Toussaint, R. 2019, The Astrophysical Journal Letters, 885, L41

Hein, A., Perakis, N., Eubanks, T., et al. 2019, Acta Astronautica, doi: 10.1016/j.actaastro.2018.12.042

Hein, A. M., Eubanks, T. M., Lingam, M., et al. 2022, Advances in Space Research, 69, 402, doi: https://doi.org/10.1016/j.asr.2021.06.052

Hibberd, A. 2017, Github repository for OITS. https://github.com/AdamHibberd/ Optimum_Interplanetary_Trajectory

Hibberd, A., & Hein, A. M. 2021a, Acta Astronautica, 179, 594 , doi: https://doi.org/10.1016/j.acta
astro.2020.11.038

 2021b, Acta Astronautica, 179, 594–603, doi: 10.1016/j.actaastro.2020.11.038

Hibberd, A., Hein, A. M., & Eubanks, T. M. 2020, Acta Astronautica, 170, 136

Jackson, A. P., & Desch, S. J. 2021, Journal of Geophysical Research: Planets, 126, doi: 10.1029/2020je006706

Jewitt, D., & Luu, J. 2019, \apjl, 886, L29, doi: 10.3847/2041-8213/ab530b

Le Digabel, S. 2011, ACM Transactions on Mathematical Software (TOMS), 37, 44

McNutt Jr., R. L., Paul, M. V., Brandt, P. C., & D., K. J. 2021

Petropoulos, A. E., Longuski, J. M., & Bonfiglio, E. P. 2000, Journal of Spacecraft and Rockets, 37, 776, doi: 10.2514/2.3650

Portegies Zwart, S., Torres, S., Pelupessy, I., Bédorf, J., & Cai, M. X. 2018, Monthly Notices of the Royal Astronomical Society: Letters, 479, L17

 Raymond, S. N., Armitage, P. J., & Veras, D. 2018, The Astrophysical Journal, 856, L7, doi: 10.3847/2041-8213/aab4f6

Schlueter, M., Egea, J., & Banga, J. 2009, Computers and Operations Research, 36, 2217, doi: 10.1016/j.cor.2008.08.015

Schlueter, M., Erb, S., Gerdts, M., Kemble, S., & Ruckmann, J. 2013, Advances in Space Research, 51, 1116, doi: 10.1016/j.asr.2012.11.006

Schlueter, M., & Gerdts, M. 2010, Journal of Global Optimization, 47, 293, doi: 10.1007/s10898-009-9477-0

Seligman, D., & Laughlin, G. 2018, The Astronomical Journal, 155, 217

—. 2020, arXiv preprint arXiv:2005.12932

- Strange, N. J., & Longuski, J. M. 2002, Journal of Spacecraft and Rockets, 39, 9, doi: 10.2514/2.3800
- Zubko, V., Sukhanov, A., Fedyaev, K., Koryanov, V., & Belyaev, A. 2021, Advances in Space Research, 68, 2752–2775, doi: 10.1016/j.asr.2021.05.035