arXiv:2202.08020v1 [cond-mat.mes-hall] 16 Feb 2022

Electric Field Influenced Coordinate Jump of the Guiding Center and Magnetotransport

Jingjing Feng,¹ Yang Gao,² and Qian Niu²

¹Shanghai Institute for Science of Science, Fudan University, Shanghai, China

²Department of Physics, The University of Texas at Austin, Austin, Texas 78712, USA

(Dated: February 17, 2022)

We derived a electrical current formula in the presence of a strong out-of-plane magnetic field and an in-plane electric field, and within two dimensional disordered system. This current is originated from guiding center coordinate jump At strong magnetic field regime $\omega \tau > 1$, the current can be pictured as the migration of the center coordinates. During the electron-impurity scattering, the guiding centers suddenly shift its coordinate. Because of the electric field, the coordinate shift accumulatively contribute to a longitudinal current. During the scattering, the value of cyclotron radius changes, which compensates the change of the electric potential energy during the coordinate jump. The diversion of cyclotron radius is the classical manifestation of electric field dependent broadening and shifting of the Landau levels. Our conductivity $\frac{mn}{B^2\tau}$, derived from direct current response in the linear response regime gives the same result with Kubo's theory derived from fluctuation of current. Our result is valid at one-time collision condition, which gives lower limit of electric field $E > \frac{eB^2\sqrt{2aR}}{m\pi}$, i.e. E > 500V/m with atomic sized impurity.

Introduction.— In condensed matter physics, the problem "how electrical transport is affected by out-of-plane magnetic field" has been a central topic. On the other hand, the problem "how mageto-transport is affected by in-plane electric field" arouses less interest but has not been fully understood vet. The electric field plays an important role in the magneto-transport by not only providing a driving force for electron, but also breaking symmetry in the system. Its various behaviors, such as the electric field tunable band gap in bilayer or multilayer graphene [1–5], electric field influenced Landau Level broadening [6-11], electric field shifted ferroelectric phase transition [12–15], electric field induced valley polarization [16], etc., contain a wealth of information about the underlying systems. However, one of the questions in this field, i.e., how does electric field influence the electronimpurity scattering in magnetic field, has not been fully understood yet.

The electron transport in strong magnetic field can be generally described by the migration of guiding center pioneered by Davydov and Pomeranchuk [18]. The derivation of coordinate jump of guiding center during scattering is brought up by Kubo [19–21]. In Kubo's work, the coordinate jump of guiding center has no electric field dependence, because it does not consider electric field during scattering process. When considering no electric field in scattering process, the electron is either localized in a circular orbit without scattering, or localized near one impurity with repeated scattering. In order to avoid localization, Kubo's work implicitly assumes one time scattering condition in each scattering. The magneto conductivity is calculated by spontaneous fluctuation of guiding center current in the equilibrium state [19–21]. The average current vanishes, but the fluctuation do not. Unlike Kubo's work, we consider the electric field effect during scattering process, therefore, the average current

is non zero. The electron drifts on a cyclotron trajectory, approaches the impurity in the direction perpendicular to both electric and magnetic field, and drifts away after being scattered without localization. Our magnetoconductivity is derived by Ohm's law, i.e. the current response to the electric field. Our theory reaches the same conductivity with Kubo's theory [19–21]. Together with Kubo's theory, we provide a proof of the fluctuation-dissipation theorem, i.e. the response of a system to an applied electric field in thermodynamic equilibrium is the same as its response to a spontaneous fluctuation.

In our work, we derived a formula of electrical current based on Ohm's law in the presence of an external inplane electric field, a strong out-of-plane magnetic field in two dimensional disordered system. During the electronimpurity scattering, the guiding centers suddenly shift its coordinate, which accumulatively contribute to a longitudinal current. At the same time, the value of cyclotron radius changes after scattering, which compensates the change of the electric potential energy during the coordinate jump. The diversion of cyclotron radius is the classical manifestation of electric field dependent broadening and shifting of Landau levels. The resulting longitudinal conductivity $\frac{mn}{B^2\tau}$ has the same form with Drude theory and Kubo's work in the linear response regime of electric field, which is a proof of the fluctuation-dissipation theorem. Our result is valid at strong B field limit and one-time collision condition, which gives lower limit of electric field $E > \frac{eB^2\sqrt{2aR}}{m\pi}$, i.e. E > 500V/m with atomic sized impurity.

We show the following results. 1) During the scattering, there is a sudden shift of guiding center coordinates and spherical coordinates $(X, Y, R, \varphi) \rightarrow$ (X', Y', R', φ') . 2) We derive a formula of the longitudinal current density based on Ohm's law and keep the conductivity in linear response regime. 3) The magnetoconductivity has the same form with Drude model in strong magnetic field limit. 4) The cyclotron radius diverse during the scattering due to the potential change by electric field. 5) The energy spectrum after scattering is broadened and shifted due to electric field. This corresponds to the Landau Level asymmetric broadening in quantum picture.

Coordinate Jump of Guiding Center.— We start from the classical picture of electron motion in two dimensional plane with no electron spin and interaction between electrons. The electric field is in y-direction and magnetic field is in z-direction perpendicular to the x - yplane, where the electrons move, as shown in Fig. 1. Each of the impurities is randomly and dilutely distributed, therefore, there is no correlation between impurities.

The electron motion in electromagnetic field can be described as the superposition of a relatively fast circular motion around guiding center and a relatively slow drift of guiding center. The guiding center drift velocity is $\frac{\mathbf{E} \times \mathbf{B}}{B^2}$ in x-direction (perpendicular to both electric and magnetic field), and the relative velocity of electron around the guiding center is v_{cyc} (see Fig. 1). The guiding center drift velocity is perpendicular to both the electric field and magnetic field. Unlike a closed circular orbital velocity, the size of electron welocity in lab frame v_{lab} is changing during the cyclotron motion. v_{lab} is a summation of the velocity of the guiding center $\mathbf{v}_{gc} = \frac{E}{B}\mathbf{x}$ and the relative velocity of electron around the guiding center $\mathbf{v}_{lab} = \mathbf{v}_{cyc} + \mathbf{v}_{gc}$.

In order to study the guiding center motion, we use guiding center coordinate and spherical coordinate (X, Y, R, φ) , where (X, Y) are the guiding center coordinates, R is the cyclotron radius, and φ is the angle of electron on the circular orbit. Before scattering, the $\mathbf{2}$

and φ_0 are X(t=0) and $\varphi(t=0)$, respectively. During the scattering, there is a sudden shift of all four variables $(X, Y, R, \varphi) \rightarrow (X', Y', R', \varphi')$ (see Fig. 2). The shift of the guiding center coordinate δX , δY is called guiding center coordinate jump (see Fig. 2).

The shift of cyclotron radius δR is due to the energy conservation law at the presence of electric potential energy during scattering (see Fig. 2). With electric field presence at the scattering process, the energy conservation is $\frac{1}{2}m\omega^2 R^2 + e\mathbf{E}\cdot\mathbf{Y} = \frac{1}{2}m\omega^2 R'^2 + e\mathbf{E}\cdot\mathbf{Y}'$. Because the potential energy shifts along with the guiding center coordinate jump Y, the kinetic energy $\frac{1}{2}m\omega^2 R^2$ changes in order to compensate the shift of potential energy $e\mathbf{E}\cdot\mathbf{Y}$. The cyclotron radius is explicitly proportional to the kinetic energy, therefore, the cyclotron radius changes by the scattering.

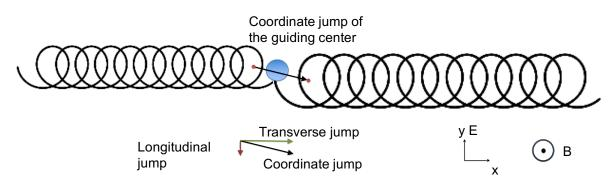
(In order to clarify the meaning of the electric potential energy, we have the following statement. The guiding center coordinate Y is the average coordinate of electron over one cyclotron period $\overline{Y_e}$. The electric potential energy $e\mathbf{E} \cdot \mathbf{Y}$ is thus the average energy of electron over one cyclotron period.)

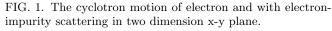
While in traditional consideration without electric field in scattering process, the energy conservation is $\frac{1}{2}m\omega^2 R^2 = \frac{1}{2}m\omega^2 R'^2$, composed of only kinetic energy. Therefore, it requires R = R'.

The expression of guiding center coordinate jump is

$$\delta Y = -R' \sin \varphi'_{coll} + R \sin \varphi_{coll}, \qquad (1)$$

$$\delta X = -R' \cos \varphi'_{coll} + R \cos \varphi_{coll}.$$
 (2)





Longitudinal Current of Guiding Center.— In this section, we will calculate the steady state current of the system. The original condition is that the guiding center, with velocity $\frac{E}{B}$, is uniformly distributed in r-space. We now introduce the event line. Due to the steady state condition and the uniformity in real space, the event line abstracts all the scattering events occurring in unit time as taking place on this event line. The event line passes through the center of scatterer and overlaps with x axis. The guiding centers are uniformly distributed on the event line during scattering. When the guiding centers are on the event line, the electrons are uniformly distributed in Y and φ_0 and has R dependence through Fermi distribution. φ_0 is the cyclotron angle when the guiding center reaches the event line, i.e. $\varphi_0 = \varphi_{coll} + \omega \Delta t$ (Δt is the time difference between φ_0 and φ_{coll}).

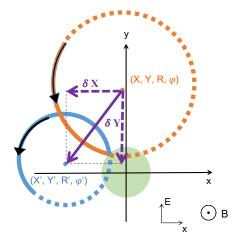


FIG. 2. The cyclotron motion of electron and with electronimpurity scattering in two dimension x - y plane.

In order to calculate the guiding center current, we sum up the guiding center coordinate jump from all the scattering events taking place in unit time.

We start from the derivation of electron distribution function represented by the guiding center coordinate. The density of electrons is

$$n = \int f \frac{d^2k}{(2\pi)^2},\tag{3}$$

where p is the momentum, and f is the Fermi distribution. Using spherical coordinate,

$$n = \int f \frac{k dk d\varphi_0}{(2\pi)^2}.$$
(4)

We prove that $\frac{kdkd\varphi_0}{(2\pi)^2}$ is equivalent to $(\frac{eB}{h})^2 R dR d\varphi_0$ represented by guiding center coordinate (Appendix B), therefore,

$$n = \int \left(\frac{eB}{h}\right)^2 fR dR d\varphi_0 \equiv \int g(R) dR d\varphi_0, \qquad (5)$$

where we define the quantity $(\frac{eB}{h})^2 fR \equiv g(R)$, which is the Fermi distribution function in the guiding center coordinate.

The number of guiding center crossing the event line per unit time in $dRd\varphi_0 dY$ is

$$\frac{E}{B}g(R)\,dRd\varphi_0dY,\tag{6}$$

where $\frac{E}{B} = \frac{dX}{dt}$, i.e. the guiding center drift velocity along x direction.

The longitudinal current density along the direction of electric field is

.

$$j_{y} = \sum_{i} -en_{i}v_{i}$$

$$= -e \int_{0}^{2\pi} \int_{0}^{R_{F}} g(R) \qquad (7)$$

$$\times \int_{-(R+a)}^{(R+a)} \frac{E}{B} n_{im} \delta Y(R,\varphi_{0},Y) \, dR d\varphi_{0} dY,$$

where n_{im} is the impurity density, the subscript *i* denotes *i*th scattering event.

The integral $\frac{E}{B}\int_{-(R+a)}^{(R+a)}\int_{0}^{2\pi}\int_{0}^{R_{F}}g(R) \times \delta Y(R,\varphi_{0},Y) dRd\varphi_{0}dY$ in Eq. 8 is the summation of all the coordinate jump occurring in unit time at one impurity. The nonzero longitudinal current density j_{y} indicates the average coordinate of the guiding center shifts from $\sum_{i}Y_{i}=0$ to $\sum_{i}Y_{i}'\neq 0$ during scattering.

In order to solve Eq. 8, we firstly derive $\delta Y(R, \varphi_0, Y)$. However, it is hard to derive δY as a function of (R, φ_0, Y) analytically. Instead, we derive δY as a function of $(R, \varphi_{im}, \theta_v)$

$$\delta Y(R,\varphi_{im},\theta_v) = \frac{1}{B\omega_c} [E\cos\theta_v + \sqrt{(-E^2 + B^2 v_{cyc}^2 + E^2\cos^2\theta_v)}] \quad (8)$$
$$\times (-2\cos(\theta_v - \varphi_{im})\cos\varphi_{im}), \qquad (9)$$

where φ_{im} is the angle (starting from *x*-axis) on the impurity when the scattering takes place; the θ_v is the angle of the incident velocity of electron (starting from *x*-axis). The derivation of $\delta Y(R, \varphi_{im}, \theta_v)$ is in the Appendix .

However, the distribution function of electron is not uniform along φ_{im} and θ_v . Therefore, we first calculate the weighting factor of φ_{im} and θ_v , respectively. The pair of variables (φ_0, Y) can be transformed to pair of variables (φ_{im}, θ_v) by Jacobian determinant $\begin{bmatrix} \frac{\partial \varphi_0}{\partial \varphi_{im}} & \frac{\partial \varphi_0}{\partial \theta_v} \\ \frac{\partial Y}{\partial \varphi_{im}} & \frac{\partial Y}{\partial \theta_v} \end{bmatrix}$,

which determines the weighting factor.

The Jacobian determinant can be calculated by the following three equations

$$Y_0 = a\sin\varphi_{im} - R\sin\varphi_{coll},\tag{10}$$

$$\varphi_0 = \varphi_{coll} - \frac{a\cos\varphi_{im} - R\cos\varphi_{coll}}{\Delta X}, \qquad (11)$$

$$tan\theta_v = \frac{v_{cyc}\cos\varphi_{coll}}{-v_{cyc}\sin\varphi_{coll} + \frac{E}{B}},\tag{12}$$

where $\Delta X = \frac{E}{B\omega_c}$, which is the drift distance of guiding center after one cyclotron period. The range of θ_v in the integral is restricted by the range $[\varphi_{im} + \frac{\pi}{2}, \varphi_{im} + \frac{3\pi}{2}]$.

Integrating over $dRd\varphi_{im}d\theta_v$, the longitudinal current density in Eq. 8 becomes

$$j_{y} = -en_{im} \frac{E}{B} \int_{0}^{2\pi} \int_{\varphi_{im} + \frac{\pi}{2}}^{\varphi_{im} + \frac{3\pi}{2}} \int_{0}^{R_{F}} g(R) \,\delta Y(R,\varphi_{im},\theta_{v}) \\ \times \left[\frac{\frac{\partial\varphi_{0}}{\partial\varphi_{im}}}{\frac{\partial\varphi_{0}}{\partial\varphi_{v}}} \frac{\partial\varphi_{0}}{\partial\theta_{v}} \right] \,dRd\theta_{v}d\varphi_{im}.$$
(13)

By solving Eq. 13, the longitudinal current density to the first order of electric field is

$$j_y = en_{im} \frac{E}{B} (\frac{eB}{h})^2 (8a\pi) \frac{1}{3} (\frac{\hbar k_f}{eB})^3.$$
(14)

Note that δY in our theory has electric field dependence (as seen in Eq. 9) and can be expanded with respect to electric field

$$\delta Y = -\frac{\sqrt{B^2 R_0^2 \omega_c^2} (\cos \theta_v + \cos \left(\theta_v - 2\varphi_{im}\right))}{B\omega_c}$$
(15)

$$-\frac{\cos\theta_v(\cos\theta_v + \cos\left(\theta_v - 2\varphi_{im}\right))}{B\omega_c}E + O\left(E^2\right) \quad (16)$$

Because the Jacobian determinant has E^{-1} and E^{0} terms, we keep only E^{0} and E^{1} terms in δY in order to keep the current j_{y} in linear regime. (Note, the E^{-1} term in Jacobian determinant times E^{0} term in δY produces E^{-1} term, which however, will vanish after integration in Eq. 13.)

The conductivity thus is $\sigma_{yy} = \frac{8\pi}{3} \frac{e^2}{h} (n_{im} a \lambda_f) (\frac{nh}{eB})^2$, which can be transformed to

$$\sigma_{yy} = \frac{mn}{B^2\tau},\tag{17}$$

based on the transport relaxation time $\frac{1}{\tau} = \frac{8}{3}n_i v a$ at B = 0, and the electron density $n = \frac{k_f^2}{4\pi}$.

Transverse Current of Guiding Center.— The transverse current density along the direction of electric field is

$$j_{x} = \sum_{i} -en_{i}v_{i}$$

$$= -en_{im}\frac{E}{B}\int_{-(R+a)}^{(R+a)}\int_{0}^{2\pi}\int_{0}^{R_{F}}g(R)$$

$$\times\delta X(R,\varphi_{0},Y)\,dRd\varphi_{0}dY.$$
(18)

Same as how we derive $\delta Y(R, \varphi_{im}, \theta_v)$, we derive $\delta X(R, \varphi_{im}, \theta_v)$

$$\delta X(R,\varphi_{im},\theta_v) = \frac{1}{B\omega_c} [E\cos\theta_v + \sqrt{(-E^2 + B^2 v_{cyc}^2 + E^2\cos^2\theta_v)}] (19)$$
$$\times 2\cos(\theta_v - \varphi_{im})\sin\varphi_{im}, \qquad (20)$$

The derivation of $\delta X(R, \varphi_{im}, \theta_v)$ is in Appendix .

Integrating over $dRd\varphi_{im}d\theta_v$, the transverse current density in Eq. 18 becomes

$$j_{x} = -en_{im} \frac{E}{B} \int_{0}^{2\pi} \int_{\varphi_{im} + \frac{\pi}{2}}^{\varphi_{im} + \frac{3\pi}{2}} \int_{0}^{R_{F}} g(R) \,\delta X(R,\varphi_{im},\theta_{v}) \\ \times \left[\begin{array}{c} \frac{\partial\varphi_{0}}{\partial\varphi_{im}} & \frac{\partial\varphi_{0}}{\partial\theta_{v}} \\ \frac{\partial Y}{\partial\varphi_{im}} & \frac{\partial Y}{\partial\theta_{v}} \end{array} \right] \,dRd\theta_{v}d\varphi_{im}.$$
(21)

By solving Eq. 21, the transverse current density is

$$j_x = 0. (22)$$

There is no anomalous component in transverse current. The only transverse current is from drift current of guiding center.

Discussion-Proof of fluctuation-dissipation theorem— We provide a simple demonstration of fluctuationdissipation theorem below. The quantum counterpart of our theory (shown below), combining with Kubo's current fluctuation theory [19–21] is a good demonstration of the fluctuation-dissipation theorem. (The electric field is along x direction in Kubo's theory. For consistency, we keep the electric field along y direction and the notation of longitudinal coordinate jump as Y' - Y in our manuscript.)

In quantum counterpart of our theory, the longitudinal current is expressed as

$$j_y = -e \sum_{N,N'} \sum_{Y,Y'} 2f_N W_{Nk,N'k'} (Y' - Y), \qquad (23)$$

where f_N is the Fermi distribution function, $W_{Nk,N'k'}$ is scattering probability, i.e. $W_{NY,N'Y'} = \frac{2\pi}{\hbar} |\langle \psi_{N',Y'}|U|\psi_{N,Y}\rangle|^2 \delta(\varepsilon_{N',Y'} - \varepsilon_{N,Y})$, and the factor 2 is due to spin degeneracy considered in our quantum theory, as well as Kubo's theory.

By exchanging $N, Y \to N', Y'$

$$j_y = -e \sum_{N',N} \sum_{Y',Y} 2f'_N W_{N'k',Nk} (Y - Y'), \quad (24)$$

the result of the equation remains the same because $W_{NY,N'Y'} = W_{N'Y',NY}$. Therefore, by adding Eq. 23 and Eq. 24 up, the current becomes

$$j_y = -\frac{e}{2} \sum_{N',N} \sum_{Y',Y} 2(f_N - f'_N) W_{N'k',Nk} (Y' - Y), (25)$$

There are three quantities modified by electric field, eigenfunction in $W_{Nk,N'k'}$, eigenenergy $\varepsilon_{N,Y}$ and the energy level density $\delta(\varepsilon_{N',Y'} - \varepsilon_{N,Y})$. We will show that Kubo's current fluctuation corresponds to our linear response current originated from the electric field shifting of Landau level.

The Hamiltonian of an electron under an out of plane magnetic field (z direction) and an in plane electric field (y direction) in disordered system is

$$H = \frac{(\mathbf{P} + e\mathbf{A})^2}{2m} - e\mathbf{E} \cdot \mathbf{y} + U.$$
(26)

The Schordinger equation of electron in this system is

$$\left\{\frac{(\mathbf{P}+e\mathbf{A})^2}{2m} - e\mathbf{E}\cdot\mathbf{y} + U\right\}\psi(x,y) = 2m\varepsilon\psi(x,y). \quad (27)$$

Assuming that the solution is $\psi(x, y) = e^{ik_x x} \psi(y)$, and choosing Landau Gauge $A_x = -By$, $A_y = A_z = 0$, substitute this solution to the Schordinger equation, we get

$$\left\{\frac{1}{2m}(P_x - eBy)^2 - eEy + U\right\}\psi(y) = 2m\varepsilon\psi(y).$$
(28)

The above equation can be transformed as

$$\{-\frac{\partial^2}{\partial y^2} + e^2 B^2 [y - (\frac{\hbar k_x}{eB} + \frac{mE}{eB^2})]^2$$

$$- 2m [\frac{mE^2}{2B^2} + \frac{E\hbar k_x}{B}] + 2mU\}\psi(y) = 2m\varepsilon\psi(y).$$
(29)

It has been defined that $Y \equiv l^2 k_x$ (where l is the magnetic length, i.e. $l = \sqrt{\frac{\hbar}{m\omega}}$, which is the guiding center of cyclotron without electric field, and is a good quantum number. In our case, the position of guiding center is shifted by the inclusion of electric field, i.e. $Y \to (Y +$ $\frac{mE}{eB^2}$). The eigenstate is also modified by electric field as $\psi_N(Y + \frac{mE}{eB^2})$. The eigenenergy becomes $\varepsilon_{N,Y} = \hbar\omega(N + \frac{1}{2}) - eEY \equiv \varepsilon_N - eEY$. The distribution function $f_N =$ $\frac{1}{e^{[\hbar\omega(N+\frac{1}{2})-\mu]/k_BT}+1}$ remains the same because both the eigenenergy and the chemical potential is shifted by eEY, which cancels out.

Therefore, Eq. 25 becomes

$$j_{y} = -\frac{e}{2} \sum_{N',N} \sum_{Y',Y} 2(f(\varepsilon_{N}) - f(\varepsilon_{N'}))$$
$$\cdot \frac{2\pi}{\hbar} |\langle \psi_{N',Y'} | U | \psi_{N,Y} \rangle|^{2} \delta[\varepsilon_{N'} - \varepsilon_{N} - eE(Y' - Y)]$$
$$\cdot (Y - Y'), \tag{30}$$

because of energy conservation, $\varepsilon_{N'} = \varepsilon_N + eE(Y' - Y)$, $f(\varepsilon_{N'}) \equiv f(\varepsilon_N + eE(Y' - Y)).$

As long as E is small so that $eE(Y'-Y)/k_BT \ll$ $\hbar\omega$, the distribution function $f(\varepsilon_N + eE(Y' - Y))$ can be expanded at E = 0, we get

$$f(\varepsilon_N + eE(Y' - Y)) = f(\varepsilon_N)$$
(31)

$$+\frac{\partial f(\varepsilon_N)}{\partial \varepsilon_N} e E(Y'-Y) + O\left(E^2\right).$$
(32)

Therefore, the longitudinal current becomes

$$j_{y} = \frac{e}{2} \sum_{N',N} \sum_{Y',Y} 2 \frac{\partial f(\varepsilon_{N})}{\partial \varepsilon_{N}} eE(Y'-Y)^{2} \\ \cdot \frac{2\pi}{\hbar} |\langle \psi_{N',Y'} | U | \psi_{N,Y} \rangle|^{2} \delta[\varepsilon_{N'} - \varepsilon_{N} - eE(Y'-Y)]^{3}$$

The current density is j_y/V , where V is the volume of the material.

This linear response current corresponds to the conductivity derived from fluctuation of current in Kubo' theory.

In Kubo's theory, the conductivity is

$$\sigma_{yy} = \frac{2e^2}{V} \sum_{N,Y,p_z} \sum_{N',Y',p'_z} \frac{\partial f(\varepsilon_N(p_z))}{\partial \varepsilon_N(p_z)} \qquad (34)$$
$$\cdot \frac{1}{2} (Y - Y')^2 W_{N'Y'p'_z,NYp_z}.$$

Because the system is 2D in our case, by separating p_z , we get

$$\sigma_{yy} = \frac{2e^2}{V} \sum_{N,Y} \sum_{N',Y'} \frac{\partial f(\varepsilon_N)}{\partial \varepsilon_N} \frac{1}{2} (Y - Y')^2 W_{N'Y',NY}(35)$$

Both of our theory and Kubo's theory gives conductivity $\frac{mn}{B^2\tau}$. Combining Our theory and Kubo's theory, it is an specific example to prove the fluctuation-dissipation theorem, i.e. the response of a system to an applied electric field in thermodynamic equilibrium is the same as its response to a spontaneous fluctuation.

Discussion-Comparison with Drude Theory- Traditional Drude theory considers the electron-impurity scattering as a friction force macroscopically. The equation of motion is

$$m\dot{\mathbf{v}} = -e(\mathbf{E} + \mathbf{v} \times \mathbf{B}) - \frac{m\mathbf{v}}{\tau},$$
 (36)

where v is the average velocity per electron, τ is the mean time an electron has traveled since the last collision.

It yields the relationship between longitudinal current density \mathbf{J} and electric field \mathbf{E} ,

$$\mathbf{J} = \frac{\frac{ne^2\tau}{m}}{1 + (\frac{eB}{m})^2\tau^2} \mathbf{E}.$$
(37)

Under strong magnetic field limit $\omega \tau \gg 1$, the longitudinal current density becomes

$$\mathbf{J} = \frac{mn}{B^2 \tau} \mathbf{E}.$$
 (38)

In our theory, we look into each scattering process in detail and provide a microscopic method to calculate the current. We first brought up the strong magnetic field limit. Based on this limit, the electron motion can be represented by guiding center motion. Then, we figured out that each scattering process can be pictured as a guiding center coordinate jump. By accumulating all the coordinate jumps, we derived the current formula Eq. 8 which gives the strong field conductivity. Because of the consideration of detailed scattering process, we provide an explicit expression for reverse of relaxation time $\frac{1}{\tau}$ =

 $\frac{8}{3}n_i va \text{ and electron density } n = \frac{k_f^2}{4\pi}.$ Discussion-Change of Cyclotron Radius During Scattering.— The cyclotron radius is changed after each collision (illustrated in Fig. 1). Macroscopically, it is due to electric field potential change during the coordinate jump, as we mentioned in section 'Coordinate Jump of Guiding Center'.

Microscopically, at the moment of collision, the incident velocity of electron is the sum of guiding center velocity and the relative velocity of electron $\mathbf{v}_{in} =$ $\mathbf{v}_{gc} + \mathbf{v}_{cyc} = (-v_{cyc} \sin \varphi_{coll} + \frac{E}{B}, v_{cyc} \cos \varphi_{coll})$, where φ_{coll} is the angle on the cyclotron orbit (starting from x-axis) at the incident moment.

At the moment after collision, the outgoing velocity of electron is $\mathbf{v}_{out} = \mathbf{v}_{gc} + \mathbf{v}'_{cyc} = (-v'_{cyc}\sin\varphi'_{coll} + \frac{E}{B}, v'_{cyc}\cos\varphi'_{coll})$, where φ'_{coll} is the angle on the cyclotron orbit (starting from x-axis) at the moment after collision.

Because of energy conservation, the value of velocity at the moment of collision is a constant, i.e. $|\mathbf{v}_{in}| = |\mathbf{v}_{out}|$. However, the cyclotron velocity before and after collision are different because

$$v_{cyc}^{\prime 2} = (v_{out,x} - \frac{E}{B})^2 + v_{out,y}^2$$
(39)

$$= v_{out,x}^2 + v_{out,y}^2 + \frac{E^2}{B^2} - 2v_{out,x}\frac{E}{B}$$
(40)

$$= v_{in,x}^2 + v_{in,y}^2 + \frac{E^2}{B^2} - 2v_{out,x}\frac{E}{B}$$
(41)

$$= (-v_{cyc}\sin\varphi + \frac{E}{B})^2 + v_{cyc}^2\cos\varphi^2 + \frac{E^2}{B^2} \quad (42)$$

$$-2v_{out,x}\frac{E}{B}\tag{43}$$

$$= v_{cyc}^2 + 2\frac{E^2}{B^2} - 2v_{cyc}\frac{E}{B}\sin\varphi - 2v_{out,x}\frac{E}{B}.$$
 (44)

Therefore, the difference between the velocity square before and after scattering is

$$v_{cyc}^{\prime 2} - v_{cyc}^2 = 2\frac{E^2}{B^2} - 2v_{cyc}\frac{E}{B}\sin\varphi - 2v_{out,x}\frac{E}{B}.$$
 (45)

Thus, the change of kinetic energy is

$$\Delta \varepsilon_{kin} = \frac{1}{2} m (v_{cyc}^{\prime 2} - v_{cyc}^2). \tag{46}$$

Discussion–Asymmetric Landau Level Broadening.— As we mentioned below Eq. 8, the total coordinate jump in unit time is $\frac{E}{B}\int_{-(R+a)}^{(R+a)}\int_{0}^{2\pi}\int_{0}^{R_{F}}g(R) \times \delta Y(R,\varphi_{0},Y) dRd\varphi_{0}dY = \frac{E}{B}(\frac{eB}{h})^{2}(8a\pi)\frac{1}{3}(\frac{\hbar k_{f}}{eB})^{3}$. The potential energy changes by

$$\sum_{i} eE \cdot \delta Y_i = eE \frac{E}{B} (\frac{eB}{h})^2 (8a\pi) \frac{1}{3} (\frac{\hbar k_f}{eB})^3.$$
(47)

The same goes with the kinetic energy

$$\sum_{i} \Delta \varepsilon_{kin} = -eE \frac{E}{B} (\frac{eB}{h})^2 (8a\pi) \frac{1}{3} (\frac{\hbar k_f}{eB})^3.$$
(48)

The kinetic energy spectrum of electron after scattering is not only broadened, but also asymmetrically broadened with respect to the original kinetic energy before scattering, which leads to a shift in its average energy level. Condition for One-Time Collision.— Our theory is valid when the electron only collides once on a impurity before colliding with another impurity. The impurity has the size of an atom, which is $a \sim 10^{-9}m$; the cyclotron radius is approximately $10^{-6}m$ in 2DEG, relatively large compared with the impurity. Because of this, it is reasonable to consider each of the electrons only collides once on one impurity and then scattered away. The ΔX , that is $\Delta X = \frac{E}{B\omega_c}$, the distance that the guiding center moves after one cycle of the cyclotron motion, has to be large enough, $\Delta X \gg a$, in order to have an electron collide only once on one impurity everytime before colliding with another impurity. This generates a lower limit to the range of electric field.

We quantitatively derive the condition for one-timecollision as $\Delta X > 10^{-8}m$, or say E > 500 V/m if $B \sim$ 0.5 Tesla. We use the following way. The area of the guiding centers, in which all possible collisions will take place, is a circlewise ring within radius R-a and R+a. After the first collision, the guiding center is inside the ring, and will keep moving in x direction, it will or will not again pass through the area of the ring depending on where the first collision takes place. The sufficient and necessary condition of no second collision is the electron will not be at the certain angle on cyclotron motion which superposes the impurity during its second pass through the area of the ring. We divide this area of ring into four parts: A, B, C and D (fig. 3). Only the condition for area B and C needs to be considered, as they give a sufficient lower limit which satisfies the condition for A and D.

We acknowledge useful discussions with Qi Chen, Liang Du, Liuyang Sun, Cong Xiao, Zhi Wang, Chao Lei, Ming Xie, Haodi Liu, Kaige Hu, Ming Sun. Q.N. is supported by DOE (DE-FG03-02ER45958, Division of Materials Science and Engineering) in the formulation of our theoy. J.F. and Y.G. are supported by NSF (EFMA-1641101) and Welch Foundation (F-1255).

Appendix A: Derivation of coordinate jump $\delta Y(R, \varphi_{im}, \theta_v)$

As discussed in previous section, the incident velocity of electron \mathbf{v}_{in} and the outgoing velocity \mathbf{v}_{out} have the same absolute value.

On the other hand, the direction of outgoing velocity is to turn the incident velocity counter-clockwise by angle θ , where $\theta = \theta_{v_{out}} - \theta_{v_{in}} = 2\varphi_{im} - 2\theta_v - \pi$. Because the incident velocity of electron is $\mathbf{v}_{in} = (-v_{cyc} \sin \varphi_{coll} + \frac{E}{B}, v_{cyc} \cos \varphi_{coll})$, the outgoing velocity can be expressed

$$\mathbf{v}_{out} = \begin{bmatrix} \cos\theta & -\sin\theta \\ \sin\theta & \cos\theta \end{bmatrix} \begin{bmatrix} -v_{cyc}\sin\varphi_{coll} + \frac{E}{B} \\ v_{cyc}\cos\varphi_{coll} \end{bmatrix}$$
(49)
$$= \begin{bmatrix} (-v_{cyc}\sin\varphi_{coll} + \frac{E}{B})\cos\theta - v_{cyc}\cos\varphi_{coll}\sin\theta_{5} \\ (-v_{cyc}\sin\varphi_{coll} + \frac{E}{B})\sin\theta + v_{cyc}\cos\varphi_{coll}\cos\theta \end{bmatrix}$$
)

As discussed in previous section, the outgoing velocity expressed in terms of v'_{cyc} and φ'_{coll} is $\mathbf{v}_{out} = (-v'_{cyc} \sin \varphi'_{coll} + \frac{E}{B}, v'_{cyc} \cos \varphi'_{coll})$. Combining the two expressions of \mathbf{v}_{out} , the relationship between φ'_{coll} and φ_{coll} , θ is

$$-v_{cyc}'\sin\varphi_{coll}' + \frac{E}{B} = \left(-v_{cyc}\sin\varphi_{coll} + \frac{E}{B}\right)\cos\theta(51)$$
$$-v_{cyc}\cos\varphi_{coll}\sin\theta, \quad (52)$$

and

$$v'_{cyc}\cos\varphi'_{coll} = (-v_{cyc}\sin\varphi_{coll} + \frac{E}{B})\sin\theta$$
 (53)

$$+v_{cyc}\cos\varphi_{coll}\cos\theta.$$
 (54)

As we know $\delta Y = -R' \sin \varphi'_{coll} + R \sin \varphi_{coll}$, our goal is to express R', φ_{coll} and φ'_{coll} in terms of (φ_{im}, θ_v) , in order to express δY by (φ_{im}, θ_v) .

From $\mathbf{v}_{in} = \left(-v_{cyc}\sin\varphi_{coll} + \frac{E}{B}, v_{cyc}\cos\varphi_{coll}\right)$, there is

$$\cos \theta_v = \frac{-v_{cyc} \sin \varphi_{coll} + \frac{E}{B}}{v_{in}},\tag{55}$$

and

$$\sin \theta_v = \frac{v_{cyc} \cos \varphi_{coll}}{v_{in}},\tag{56}$$

where $v_{in} = \sqrt{v_{cyc}^2 + \frac{E^2}{B^2} - 2v_{cyc}\frac{E}{B}\sin\varphi_{coll}}$. To solve for $\sin\varphi_{coll}$ and $\cos\varphi_{coll}$, there is

$$v_{cyc} \sin \varphi_{coll} = \frac{E}{B} - \frac{E}{B} \cos^2 \theta_v \tag{57}$$
$$-\frac{1}{B} \cos \theta_v \sqrt{-E^2 + E^2 \cos^2 \theta_v + B^2 v_{cyc}^2} 58)$$

and

$$v_{cyc}\cos\varphi_{coll} = \sin\theta_v \left[\sqrt{v_{cyc}^2 + \frac{E^2}{B^2}\cos^2\theta_v - \frac{E^2}{B^2}}\right]$$
(59)

$$+\sqrt{\frac{E^2}{B^2}\cos^2\theta_v}].\tag{60}$$

Combining Eq. vpsin, Eq. vpcos, Eq. vsin and Eq. vcos, we can reach the goal to express R', φ_{coll} and φ'_{coll} in terms of (φ_{im}, θ_v) .

Therefore, we finally express δY in terms of (φ_{im}, θ_v)

$$\delta Y(R,\varphi_{im},\theta_v) = -\frac{1}{B\omega_c^2} [E\omega_c \cos\theta_v + \sqrt{\omega_c^2(-E^2 + B^2 v_{cyc}^2 + E^2 \cos^2\theta_v)}]61)$$

$$\times 2\cos\theta_v \cos^2(\theta_v - \varphi_{im}) - \frac{1}{B\omega_c^2} [\sqrt{(E\omega_c \cos\theta_v)^2} + \sqrt{\omega_c^2(-E^2 + B^2 v_{cyc}^2 + E^2 \cos^2\theta_v)}]$$

$$\times \sin\theta_v \sin(2\theta_v - 2\varphi_{im}), \qquad (62)$$

Appendix B: Connection between real space integral and the momentum space integral

We will prove that the momentum space integral $\frac{kdkd\varphi_0}{(2\pi)^2}$ is equivalent to the real space integral $(\frac{eB}{h})^2 RdRd\varphi_0$, where φ_0 is the angle of momentum electron on the cyclotron orbit with respect to x axis.

First, $dxdy = J_1 R dR d\varphi_0$, where

$$J_{1} = \begin{vmatrix} \frac{\partial x}{\partial R} & \frac{\partial x}{\partial \varphi_{0}} \\ \frac{\partial y}{\partial R} & \frac{\partial y}{\partial \varphi_{0}} \end{vmatrix} = \begin{vmatrix} \cos \varphi_{0} & -R \sin \varphi_{0} \\ \sin \varphi_{0} & R \cos \varphi_{0} \end{vmatrix} = R.$$
(63)

because $x = R \cos \varphi_0$, and $y = R \sin \varphi_0$. Therefore, $dxdy = RdRd\varphi_0$.

Second, it can be proven that $\frac{dk_x dk_y}{(2\pi)^2} = J_2 \frac{dk d\varphi_0}{(2\pi)^2}$, where

$$J_2 = \begin{vmatrix} \frac{\partial k_x}{\partial k} & \frac{\partial k_x}{\partial \varphi_0} \\ \frac{\partial k_y}{\partial k} & \frac{\partial k_y}{\partial \varphi_0} \end{vmatrix} = \begin{vmatrix} -\sin\varphi_0 & -k\cos\varphi_0 \\ \cos\varphi_0 & -k\sin\varphi_0 \end{vmatrix} = k, \quad (64)$$

because $k_x = -k \sin \varphi_0$, and $k_y = -k \cos \varphi_0$. Therefore, $\frac{dk_x dk_y}{(2\pi)^2} = k \frac{dk d\varphi_0}{(2\pi)^2}$.

In addition, because $k = \frac{mv}{\hbar} = \frac{eBR}{\hbar}$, $k\frac{dkd\varphi_0}{(2\pi)^2} = (\frac{eB}{\hbar})^2 R dR d\varphi_0$.

- [1] E. McCann, Phys. Rev. B 74, 161403(R)(2006).
- [2] E. V. Castro, K. S. Novoselov, S. V. Morozov, N. M. R. Peres, J.M. B. Lopes dos Santos, J. Nilsson, F. Guinea, A. K. Geim, and A. H. Castro Neto, Phys. Rev. Lett. 99, 216802 (2007).
- [3] J. B. Oostinga, H. B. Heersche, X. Liu, A. F. Morpurgo, and L.M. K. Vandersypen, Nature Mater. 7, 151 (2008).
- [4] A. A. Avetisyan, B. Partoens, and F. M. Peeters, Phys. Rev. B79, 035421 (2009).
- [5] R. Asgari, Graphene Properties, Preparation, Characterisation and Devices (2014).
- [6] G. Y. Hu and R. F. O'Connell, Physica A,149, 1 (1988).
- [7] J. R. Barker, J. Phys. C,6, 2623 (1983).
- [8] J. R. Barker, Solid State Electron, 21, 267 (1978).
- [9] A. Suzuki, Phys. Rev. B,40, 5632 (1989).

- [10] V. K. Arora and H. N. Spector, Arabian J. Sci. Eng., 12, 465 (1987).
- [11] O. G. Balev and I. I. Boiko, Phys. Status Solidi B,133, 721 (1986).
- [12] R. Ranjith, R. Nikhil, and S. B. Krupanidhi, Phys. Rev. B, 74, 184104 (2006).
- [13] D. Bolten, U. Buttger, and R. Waser, J. Appl. Phys., 93(3), 1735 (2006).
- [14] C, Ang and Z. Yu, Phys. Rev. B, 69, 174109 (2004).
- [15] O. G. Udalov, N. M. Chtchelkatchev, and I. S. Beloborodov1, J. Phys.: Condensed Matter 27, 186001 (2015).
- [16] S. K. F. Islam, J Phys.: Condens Matter 30, 275301(2018).
- [17] S. Titeica, Ann. Physik [5] 22, 129 (1935).
- [18] B. Davydov and I. Pomeranchuk, J. Phys. (USSR) 2, 147 (1940).
- [19] R. Kubo, H. Hasegawa, and N. Hashitsume, J. Phys. Soc. Japan 14, 56 (1959).
- [20] R. Kubo, J. Phys. Soc. Japan 12, 570 (1957).
- [21] R. Kubo and T. Nagamiya, Solid State Physics (McGraw-Hill, 1969).