Ι

QCD at finite temperature and density within the fRG approach: An overview

Wei-jie Fu¹

¹School of Physics, Dalian University of Technology, Dalian, 116024, P.R. China

In this paper we present an overview on recent progress in studies of QCD at finite temperature and densities within the functional renormalization group (fRG) approach. The fRG is a nonperturbative continuum field approach, in which quantum, thermal and density fluctuations are integrated in successively with the evolution of the renormalization group (RG) scale. The fRG results for the QCD phase structure and the location of the critical end point (CEP), the QCD equation of state (EoS), the magnetic EoS, baryon number fluctuations confronted with recent experimental measurements, various critical exponents, spectral functions in the critical region, the dynamical critical exponent, etc., are presented. Recent estimates of the location of the CEP from first-principle QCD calculations within fRG and Dyson-Schwinger Equations, which passes through lattice benchmark tests at small baryon chemical potentials, converge in a rather small region at baryon chemical potentials of about 600 MeV. A region of inhomogeneous instability indicated by a negative wave function renormalization is found with $\mu_B \gtrsim 420$ MeV. It is found that the non-monotonic dependence of the kurtosis of the net-proton number distributions on the beam collision energy observed in experiments, could arise from the increasingly sharp crossover in the regime of low collision energy.

1

CONTENTS

I. Introduction

II.	Formalism of the fRG approach	3
	A. Flow equation of the effective action	3
	B. From Wilson's RG to Polchinski equation	4
	1. Wilson's RG and recursion formula	5
	2. Polchinski equation	5
	C. Application to QCD	6
	D. Flow equations of correlation functions	7
	1. A simple approach to derivation of flow	
	equations of correlation functions	8
	E. Dynamical hadronization	8
III.	Low energy effective field theories	10
	A. Nambu–Jona-Lasinio model	10
	1. Quark mass production	12
	2. Natural emergence of bound states	15
	B. Quark-meson model	17
	1. Flow of the effective potential	18
	2. Quark-meson model of $N_f = 2 + 1$ flavors	19
	3. Phase structure	20
	4. Equation of state	22
	5. Baryon number fluctuations	23
	6. Critical exponents	28
IV.	QCD at finite temperature and density	30
	A. Propagators and anomalous dimensions	30
	B. Strong couplings	33
	C. Dynamical hadronization, four-quark	
	couplings and Yukawa couplings	35
	D. Natural emergence of LEFTs from QCD	37
	E. Chiral condensate	38
	F. Phase structure	38
	1. Region of inhomogeneous instability at	
	large baryon chemical potential	40
	G. Magnetic equation of state	40

ν.	Real-time fRG	42
	A. fRG with the Keldysh functional integral	42
	B. Real-time $O(N)$ scalar theory	43
	C. Flows of the two- and four-point correlation	
	functions	45
	D. Spectral functions and dynamical critical	
	exponent	47
VI.	Conclusions	48
	Acknowledgments	49
А.	Flow equations of the gluon and ghost	
	self-energies in Yang-Mills theory at finite	
	temperature	49
	1. Feynman rules	49
	a. Gluon propagator	50
	b. Ghost propagator	50
	c. Quark propagator	51
	d. Ghost-gluon vertex	51
	e. Three- and four-gluon vertices	52
	2. Gluon self-energy	53
	3. Ghost self-energy	56
В.	Fierz-complete basis of four-quark interactions of	
	$N_f = 2$ flavors	57
С.	Some flow functions	58
	References	60

INTRODUCTION I.

One of the most challenging questions in heavy-ion physics arises from the attempt to understand how the deconfined quarks and gluons, i.e., the quark-gluon plasma (QGP), evolve into the confined hadrons. This evolution involves apparently two different phase transitions: One is the confinement-deconfinement phase transition and the other is the chiral phase transition related to the breaking and restoration of the chiral symmetry of QCD. When the strange quark is in its physical mass and the u and d quarks are massless, i.e., in the chiral limit, the chiral phase transition in the regime of small chemical potential in the QCD phase diagram, see e.g., Figure 14, might be of second order, and belongs to the O(4) symmetry universality class [1, 2]. With the increase of the baryon chemical potential, the second-order phase transition might be changed into a first-order one at the tricritical point. When the u and d quarks are in their small, but nonvanishing physical masses, due to the explicit breaking of the chiral symmetry, the O(4)second-order chiral phase transition turns into a continuous crossover [3], which is also consistent with experimental measurements, cf. e.g., [4]. The tricritical point in the phase diagram evolves into a critical end point (CEP), which is the end point of the first-order phase transition line at high baryon chemical potential or densities.

Although the phase transition at the CEP is of second order and belongs to the Z(2) symmetry universality class, the location of CEP and the size of the critical region around the CEP are non-universal. From the paradigm of the QCD phase diagram described above, one can easily find that the CEP plays a pivotal role in understanding the whole QCD phase structure in terms of the temperature and the baryon chemical potential. As a consequence, it becomes an very important task to search for and pin down the location of the CEP in the QCD phase diagram. Lattice simulations provide us with a wealth of knowledge of QCD phase transitions at vanishing and small baryon chemical potential, cf. e.g., [5–16], but due to the sign problem at finite chemical potentials, lattice calculations are usually restricted in the region of $\mu_B/T \lesssim 2 \sim 3$, where no signal of CEP is observed [17]. Notably, recent estimates of the location of CEP from first-principle functional approaches, such as the functional renormalization group (fRG) and Dyson-Schwinger Equations (DSE), which passes through lattice benchmark tests at small baryon chemical potentials, converge in a rather small region at baryon chemical potentials of about 600 MeV [18–20], and see also, e.g., [21] for related discussions.

Search for the CEP is currently under way or planned at many facilities, see, e.g., [4, 22–33]. Since the CEP is of second order, the correlation length increases significantly in the critical region in the vicinity of a CEP. Moreover, it is well known that fluctuation observables, e.g., the fluctuations of conserved charges, are very sensitive to the critical dynamics, and the increased correlation length would result in the increase of the fluctuations as well. Therefore, it has been proposed that a non-monotonic dependence of the conserved charge fluctuations on the beam collision energy can be used to search for the CEP in experimental measurements [34– 36], cf. also [22]. In the first phase of the Beam Energy Scan (BES-I) program at the Relativistic Heavy Ion Collider (RHIC) in the last decade, cumulants of net-proton, net-charge and net-kaon multiplicity distributions of different orders, and their correlations have been measured [37–44]. Notably, recently a non-monotonic dependence of the kurtosis of the net-proton multiplicity distribution on the collision energy is observed with 3.1 σ significance for central gold-on-gold (Au+Au) collisions [42].

In this work we would like to present an overview on recent progress in studies of QCD at finite temperature and densities within the fRG approach. The fRG is a nonperturbative continuum field approach, in which quantum, thermal and density fluctuations are integrated in successively with the evolution of the renormalization group (RG) scale [45], cf. also [46, 47]. For QCD-related reviews, see, e.g., [48–55]. Remarkably, recent years have seen significant progress in first-principle fRG calculations, for example, the state-of-the-art quantitative fRG results for Yang-Mills theory in the vacuum [56] and at finite temperature [57], vacuum QCD results in the quenched approximation [58], unquenched QCD in the vacuum [59–61] and at finite temperature and densities [18, 62].

In this paper we try to present a self-contained overview, which include some fundamental derivations. Although new researchers in this field, e.g., students, may find these derivations useful, familiar readers could just skip over them. Furthermore, in this paper we focus on studies of fRG at finite temperature and densities, so we have to give up some topics, which in fact are very important for the developments and applications of the fRG approach, such as the quantitative fRG calculations to QCD in the vacuum [56, 58, 61].

This paper is organized as follows: In Section II we introduce the formalism of the fRG approach, including the Wetterich equation, the flow equations of correlation functions, the technique of dynamical hadronization, etc. Moreover, we also give a brief discussion about the Wilson's recursion formula and the Polchinski equation, which are closely related to the fRG approach. In Section III we discuss the application of fRG in the low energy effective field theories (LEFTs), including the Nambu-Jona-Lasinio model and the quark-meson model. The relevant results in LEFTs, e.g., the phase structure, the equation of state, baryon number fluctuations, critical exponents, are presented. In Section IV we turn to the application of fRG to QCD at finite temperature and densities. After a discussion about the flows of the propagators, strong couplings, four-quark couplings and the Yukawa couplings, we present and discuss the relevant results, e.g., the natural emergence of LEFTs from QCD, several different chiral condensates, QCD phase diagram and QCD phase structure, the inhomogeneous instability at large baryon chemical potentials, the magnetic equation of state, etc. In Section V we discuss the real-time fRG. After the derivation of the fRG flows on the Schwinger-Keldysh closed time path, one formulates the real-time effective action in terms of the "classical" and "quantum" fields in the physical representation. The spectral functions and the dynamical critical exponent of the O(N) scalar theory are discussed. In Section VI a summary with conclusions is given. Moreover, an example for the flow equations of the gluon and ghost self-energies in Yang-Mills theory at finite temperature is given in Appendix A. The Fierz-complete basis of four-quark interactions of $N_f = 2$ flavors is listed in Appendix B, and some useful flow functions are collected in Appendix C.

II. FORMALISM OF THE FRG APPROACH

We begin the section with a derivation of the Wetterich equation, i.e., the flow equation of the effective action, which is followed by a brief introduction about the Wilson's recursion formula and the Polchinski equation, since they are closely related to the fRG approach. Then, the fRG approach is applied to QCD. A simple method to obtain the flow equations of correlation functions, i.e., Equation (61), is presented. An example for the flow equations of the gluon and ghost self-energies in Yang-Mills theory at finite temperature is given in Appendix A. Finally, the technique of dynamical hadronization is discussed in Section II E.

A. Flow equation of the effective action

We begin with a generating functional for a classical action $S[\hat{\Phi}]$ with an infrared (IR) regulator as follows

$$Z_k[J] = \int (\mathcal{D}\hat{\Phi}) \exp\left\{-S[\hat{\Phi}] - \Delta S_k[\hat{\Phi}] + J^a \hat{\Phi}_a\right\}, \quad (1)$$

where the field Φ is a collective symbol for all fields relevant in a specific physical problem, and the hat on the field is used to distinguish from its expected value in the following. It can even include fields which do not appear in the original classical action, and we will come back to this topic in what follows. The suffix of Φ , a, denotes not only the discrete degrees of freedom, e.g., the species, inner components of fields, etc., but also the continuous spacetime coordinates or the energy and momenta. The external source J^a is conjugated to $\hat{\Phi}_a$. A summation or/and integral is assumed for a repeated index as shown in Equation (1). The k-dependent regulator $\Delta S_k[\hat{\Phi}]$ in Equation (1) is used to suppress quantum fluctuations of momenta $q \leq k$, while leave those of q > k untouched. Usually, a bilinear term, convenient in actual computations, is adopted for the regulator, which reads

$$\Delta S_k[\hat{\Phi}] = \frac{1}{2} \hat{\Phi}_a R_k^{ab} \hat{\Phi}_b , \qquad (2)$$

with $R_k^{ab} = R_k^{ba}$ for bosonic indices and $R_k^{ab} = -R_k^{ba}$ for fermionic ones. See e.g., [49] for discussions about

generic regulators. We will see in the following that the IR cutoff k here is essentially the renormalization group (RG) scale.

We proceed to taking a single scalar field φ for example, and the relevant regulator reads

$$\Delta S_k[\varphi] = \frac{1}{2} \int d^4x d^4y \varphi(x) R_k(x,y) \varphi(y) \,. \tag{3}$$

It is more convenient to work in the momentum space. Employing the Fourier transformation as follows

$$\varphi(x) = \int \frac{d^4q}{(2\pi)^4} \varphi(q) e^{iqx} , \qquad (4)$$

$$R_k(x,y) = \int \frac{d^4q}{(2\pi)^4} R_k(q) e^{iq(x-y)}, \qquad (5)$$

one is led to

$$\Delta S_k[\varphi] = \frac{1}{2} \int \frac{d^4q}{(2\pi)^4} \varphi(-q) R_k(q) \varphi(q) \,. \tag{6}$$

Here, the regulator has the following asymptotic properties which read

$$R_{k\to\infty}(q)\to\infty$$
, and $R_{k\to0}(q)\to0$, (7)

with a fixed q. In order to fulfill the aforementioned requirement, viz., only suppressing quantum fluctuations of momenta $q \lesssim k$ selectively, one could make the choice as follows

$$R_k(q)|_{q < k} \sim k^2, \qquad R_k(q)|_{q > k} \sim 0.$$
 (8)

One may have already noticed that there are infinite regulators fulfilling Equation (8). Here, we present two classes of regulators that are frequently used in literatures: One is the exponential-like regulator as follows

$$R_k^{\exp,n}(q) = q^2 r_{\exp,n}(q^2/k^2),$$
 (9)

with

$$r_{\exp,n}(x) = \frac{x^{n-1}}{e^{x^n} - 1}.$$
 (10)

The sharpness of regulator in the vicinity of q = k is determined by the parameter n, as shown in Figure 1, where the exponential regulators with n = 1 and 2 are depicted as functions of q with a fixed k. In Figure 1 we also plot another commonly used regulator, i.e., the flat or optimized one [63, 64], which reads

$$R_k^{\text{opt}}(q) = q^2 r_{\text{opt}}(q^2/k^2),$$
 (11)

with

$$r_{\rm opt}(x) = \left(\frac{1}{x} - 1\right)\Theta(1 - x), \qquad (12)$$

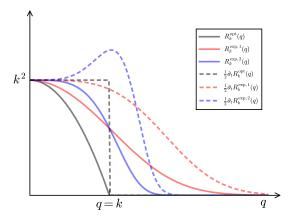


FIG. 1. Comparison of several different regulators and their derivative with respect to the RG scale k as functions of the momentum q with a fixed k.

where $\Theta(x)$ is the Heaviside step function. Moreover, the derivative of regulator with respect to the RG scale k, to wit,

$$\partial_t R_k(q) \equiv k \partial_k R_k(q) \,, \tag{13}$$

is also shown in Figure 1, where t is usually called as the RG time. For more discussions about regulators, see, e.g., [65].

It is more convenient to use the generating functional for connected correlation functions, viz.,

$$W_k[J] = \ln Z_k[J], \qquad (14)$$

which is also known as the Schwinger function. Then, the expected value of a field is readily obtained as

$$\Phi_a \equiv \langle \hat{\Phi}_a \rangle = \frac{\delta W_k[J]}{\delta J^a} \,, \tag{15}$$

and the propagator reads

$$G_{k,ab} \equiv \langle \hat{\Phi}_a \hat{\Phi}_b \rangle_c = \langle \hat{\Phi}_a \hat{\Phi}_b \rangle - \langle \hat{\Phi}_a \rangle \langle \hat{\Phi}_b \rangle$$
$$= \frac{\delta^2 W_k[J]}{\delta J^a J^b} , \qquad (16)$$

where the subscript c stands for "connected". Moreover, Legendre transformation to the Schwinger function leaves us immediately with the one particle irreducible (1PI) effective action, which reads

$$\Gamma_k[\Phi] = -W_k[J] + J^a \Phi_a - \Delta S_k[\Phi].$$
(17)

In order to take both bosonic and fermionic fields into account all together, we adopt the notation introduced in [49], to wit,

$$J^a \Phi_a = \gamma^a_{\ b} \Phi_a J^b \,, \tag{18}$$

with

$$\gamma^{a}_{\ b} = \begin{cases} -\delta^{a}_{\ b}, & \text{a and b are fermionic,} \\ \delta^{a}_{\ b}, & \text{others.} \end{cases}$$
(19)

Inserting Equation (18) into Equation (17) and differentiating both sides of Equation (17) with respect to Φ_a , one is led to

$$\frac{\delta(\Gamma_k[\Phi] + \Delta S_k[\Phi])}{\delta \Phi_a} = \gamma^a_{\ b} J^b \,, \tag{20}$$

whereby, the propagator in Equation (16) is readily written as the inverse of the second-order derivative of $\Gamma_k[\Phi]$ w.r.t. Φ , i.e.,

$$G_{k,ab} = \gamma^{c}_{\ a} \left(\Gamma_{k}^{(2)}[\Phi] + \Delta S_{k}^{(2)}[\Phi] \right)_{cb}^{-1}, \qquad (21)$$

with

$$\left(\Gamma_k^{(2)}[\Phi] + \Delta S_k^{(2)}[\Phi]\right)^{ab} \equiv \frac{\delta^2(\Gamma_k[\Phi] + \Delta S_k[\Phi])}{\delta \Phi_a \delta \Phi_b} \,. \tag{22}$$

We proceed to considering the evolution of Schwinger function with the RG scale, i.e., the flow equation of $W_k[J]$, which is straightforwardly obtained from Eqs. (1) and (14). The resulting flow reads

$$\partial_t W_k[J] = -\frac{1}{2} \mathrm{STr}\Big[\big(\partial_t R_k \big) G_k \Big] - \frac{1}{2} \Phi_a \partial_t R_k^{ab} \Phi_b \,, \quad (23)$$

where we have introduced a notation super trace for compactness, which can also be expressed as

$$\operatorname{STr}\left[\left(\partial_t R_k\right)G_k\right] = \left(\partial_t R_k^{ab}\right)\gamma^c{}_bG_{k,ca}.$$
 (24)

The factor γ in the equation above indicates that the super trace provides an additional minus sign for fermionic degrees of freedom. Note that in deriving Equation (23) we have used the relation in Equation (16). Applying Legendre transformation in Equation (17) to the flow equation of Schwinger function in Equation (23) once more, one immediately arrives at the flow equation of the effective action, as follows

$$\partial_t \Gamma_k[\Phi] = -\partial_t W_k[J] - \partial_t \Delta S_k[\Phi]$$
$$= \frac{1}{2} \mathrm{STr}\Big[(\partial_t R_k) G_k \Big], \qquad (25)$$

which is the Wetterich equation [45]. Note that the flow equation of effective action in Equation (25) would be modified when the dynamical hadronization is encoded, see Equation (80). In Section II C we would like to give an example for the application of fRG, and postpone discussions of the dynamical hadronization in Section II E.

B. From Wilson's RG to Polchinski equation

The idea encoded in the Wetterich equation in Equation (25) is that, integrating out high momentum modes leaves us with a RG rescaled theory, and this theory is invariant at a second-order phase transition. This idea is also reflected in the Wilson's RG and Polchinski equation, to be discussed in this subsection. Here we follow [66] and begin with the Ginzburg-Landau Hamiltonian $\mathcal{K} \equiv H[\sigma]/T$, which reads

$$\mathcal{K} = \int d^d x \left[\frac{1}{2} c \left(\nabla \sigma \right)^2 + U(\sigma) \right].$$
 (26)

Then one separates the field into two parts as follows

$$\sigma = \sigma' + \tilde{\sigma} \,, \tag{27}$$

with

$$\tilde{\sigma}(\boldsymbol{x}) = L^{-d/2} \sum_{\Lambda/2 < q < \Lambda} \sigma_{\boldsymbol{q}} e^{i \boldsymbol{q} \cdot \boldsymbol{x}} , \qquad (28)$$

where L denotes the size of the system, Λ is a UV cutoff scale and Λ^{-1} can be regarded as the lattice spacing. The plane-wave expansion in Equation (28) can also be replaced by that in terms of localized wave packets $W_z(\boldsymbol{x})$, i.e., the Wannier functions for the band of plane waves $\Lambda/2 < q < \Lambda$, that is,

$$\tilde{\sigma}(\boldsymbol{x}) = \sum_{z} \tilde{\sigma}_{z} W_{z}(\boldsymbol{x}) \,. \tag{29}$$

Obviously, the wave packets have the property $W_z(\boldsymbol{x}) \sim 0$, if $|\boldsymbol{x} - \boldsymbol{z}| \gg 2\Lambda^{-1}$, and one also has

$$\int d^d x W_z(\boldsymbol{x}) W_{z'}(\boldsymbol{x}) = \delta_{zz'}, \qquad (30)$$

i.e., they are orthonormal. Substituting Equation (27) into Equation (26) and performing a functional integral over $\tilde{\sigma}(\boldsymbol{x})$ or $\tilde{\sigma}_z$, one arrives at

$$\int (\mathcal{D}\tilde{\sigma})e^{-\mathcal{K}} = \exp\left[-\int d^d x \frac{1}{2}c(\nabla\sigma')^2\right] \prod_z I(\sigma')$$
$$= \exp\left\{-\int d^d x \left[\frac{1}{2}c(\nabla\sigma')^2 + \bar{U}'(\sigma')\right] - AL^d\right\}, \quad (31)$$

with

$$I(\sigma') \equiv \Omega^{\frac{1}{2}} \int dy \exp\left\{-\frac{c}{2}\bar{q}^{2}\Omega y^{2} - \frac{\Omega}{2}\left[U(\sigma'+y) + U(\sigma'-y)\right]\right\}$$
$$\equiv \exp\left[-\Omega\bar{U}'(\sigma') - \Omega A\right], \qquad (32)$$

where Ω is the volume of a block, or the wave packet; the constant A is determined by the condition $\overline{U}'(0) = 0$; The mean square wave vector of the packet reads

$$\bar{q^2} = \int d^d x \left(\nabla W_z(\boldsymbol{x}) \right)^2.$$
(33)

In deriving Equation (31), one has neglected the overlap between wave packets, the variation of $\sigma'(\boldsymbol{x})$ and the absolute value of $W_z(\boldsymbol{x})$ within a block, and see [66–68] for details. Note that Equation (31) is just the first step of the Kadanoff transformation.

The second step of Kadanoff transformation is to make replacement for the remaining field σ' and the coordinate in Equation (31) as follows

$$\sigma'(\boldsymbol{x}) \rightarrow 2^{1-\frac{d}{2}-\frac{\eta}{2}}\sigma(\boldsymbol{x}'), \qquad \boldsymbol{x}' = \frac{\boldsymbol{x}}{2}, \qquad (34)$$

and thus one is left with

$$\mathcal{K}' = \int d^d x' \left[\frac{1}{2} c' \left(\nabla \sigma \right)^2 + U'(\sigma) \right], \qquad (35)$$

with

$$c' = 2^{-\eta} c \,, \tag{36}$$

and

$$U'(\sigma) = -2^{d}\Omega^{-1} \ln \frac{I(2^{1-\frac{d}{2}-\frac{\eta}{2}}\sigma)}{I(0)}.$$
 (37)

In order to make c' = c satisfied, one adopts $\eta = 0$. Choosing an appropriate value of c, such that

$$\frac{c}{2}\bar{q^2}\Omega = 1, \qquad (38)$$

and defining

$$Q(\sigma) \equiv \Omega U(\sigma) \,, \tag{39}$$

one arrives at

$$Q'(\sigma) = -2^d \ln \frac{I(2^{1-\frac{a}{2}}\sigma)}{I(0)}.$$
 (40)

with

$$I(\sigma) = \int dy \exp\left\{-y^2 - \frac{1}{2}\left[Q(\sigma+y) + Q(\sigma-y)\right]\right\},\tag{41}$$

which is the Wilson's recursion formula [67, 68]. Note that the constant prefactor $\Omega^{1/2}$ in Equation (32) is irrelevant.

2. Polchinski equation

In Section IIB1 we have discussed the viewpoint of Wilson's RG, that is, integrating out modes of high scales successively leaves us with a low energy theory that evolves with the RG scale. This idea is also applied to a generic quantum field theory within the formalism of the functional integral, due to Polchinski [69]. We begin

with a generating functional for a scalar field theory in four Euclidean dimensions with a momentum cutoff, i.e.,

$$Z[J] = \int (\mathcal{D}\phi) \exp\left\{\int \frac{d^4p}{(2\pi)^4} \left[-\frac{1}{2}\phi(p)\phi(-p)(p^2 + m^2) \times K^{-1}\left(\frac{p^2}{\Lambda_0^2}\right) + J(p)\phi(-p)\right] + L_{\rm int}(\phi)\right\}, \quad (42)$$

with a cutoff function given by

$$K(p^2/\Lambda_0^2) = \begin{cases} 1, & p^2 < \Lambda_0^2, \\ 0, & p^2 \gg \Lambda_0^2. \end{cases}$$
(43)

Evidently, here Λ_0 plays a role as a UV cutoff scale, and L_{int} in Equation (42) is the interaction Lagrangian at the scale Λ_0 , that for example reads

$$L_{\rm int}(\phi) = \int d^4x \Big[-\frac{1}{2} \rho_1^0 \phi^2(x) - \frac{1}{2} \rho_2^0 (\partial_\mu \phi(x))^2 - \frac{1}{4!} \rho_3^0 \phi^4(x) \Big],$$
(44)

=

where we have used the notation in [69], and ρ_a^0 's stand for bare quantities.

One would like to integrate out the high momentum modes of ϕ and reduce the UV cutoff Λ_0 to a lower value, say Λ . In the meantime, one chooses $|m^2| < \Lambda$ and J(p) = 0 for $p^2 > \Lambda^2$. As we have discussed in Section II B 1, when high momentum modes are integrated out, new effective interactions, included in the potential U' in Equation (35) or the interaction Lagrangian L_{int} in Equation (42), are generated. Thus, one is led to the following functional integral

$$Z[J,L,\Lambda] = \int (\mathcal{D}\phi) \exp\left\{\int \frac{d^4p}{(2\pi)^4} \left[-\frac{1}{2}\phi(p)\phi(-p)(p^2 + m^2)K^{-1}\left(\frac{p^2}{\Lambda^2}\right) + J(p)\phi(-p)\right] + L(\phi,\Lambda)\right\}.$$
(45)

If one wishes to take the generating functional $Z[J, L, \Lambda]$ on the l.h.s. of the equation above to be independent of the scale Λ , i.e.,

$$\Lambda \frac{dZ[J,L,\Lambda]}{d\Lambda} = 0, \qquad (46)$$

the following evolution equation for the interaction Lagrangian in Equation (45) has to be satisfied, to wit,

$$\Lambda \frac{\partial L(\phi, \Lambda)}{\partial \Lambda} = -\int \frac{d^4 p}{(2\pi)^4} \frac{1}{2} \frac{1}{p^2 + m^2} \Lambda \frac{\partial K\left(\frac{p^2}{\Lambda^2}\right)}{\partial \Lambda} \\ \times \left[\frac{\delta^2 L}{\delta \phi(p) \delta \phi(-p)} + \frac{\delta L}{\delta \phi(p)} \frac{\delta L}{\delta \phi(-p)}\right], \quad (47)$$

which is the Polchinski equation [69].



FIG. 2. Diagrammatic representation of the flow equation for QCD effective action. The lines denote full propagators for the gluon, ghost, quark, and meson, respectively. The crossed circles stand for the infrared regulators.

C. Application to QCD

In this section we would like to apply the formalism of fRG discussed above to an effective action of rebosonized QCD in [18]. The truncation for the Euclidean effective action reads

$$\Gamma_{k}[\Phi]$$

$$= \int_{x} \left\{ \frac{1}{4} F^{a}_{\mu\nu} F^{a}_{\mu\nu} + Z_{c,k} (\partial_{\mu} \bar{c}^{a}) D^{ab}_{\mu} c^{b} + \frac{1}{2\xi} (\partial_{\mu} A^{a}_{\mu})^{2} + Z_{q,k} \bar{q} (\gamma_{\mu} D_{\mu} - \gamma_{0} \hat{\mu}) q + m_{s} (\sigma_{s}) \bar{q}_{s} q_{s} - \lambda_{q,k} \Big[(\bar{q}_{l} T^{0} q_{l})^{2} + (\bar{q}_{l} i \gamma_{5} T q_{l})^{2} \Big] + h_{k} \bar{q}_{l} (T^{0} \sigma + i \gamma_{5} T \cdot \pi) q_{l}$$

$$+ \frac{1}{2} Z_{\phi,k} (\partial_{\mu} \phi)^{2} + V_{k} (\rho, A_{0}) - c_{\sigma} \sigma - \frac{1}{\sqrt{2}} c_{\sigma_{s}} \sigma_{s} \Big\}$$

$$+ \Delta \Gamma_{\text{glue}}, \qquad (48)$$

with $\int_x = \int_0^{1/T} dx_0 \int d^3x$, *T* being the temperature. One can see that field contents in Equation (48) include not only the fundamental fields in QCD, i.e., the gluon, Faddeev-Popov ghost, and the quark, but also the composite fields $\phi = (\sigma, \pi)$, the scalar and pseudo-scalar mesons respectively. Note that here the mesonic fields are not added by hands, but rather dynamically generated and transferred from the fundamental degrees of freedom via the dynamical hadronization technique, described in detail in Section II E. Consequently, there is no double counting for the degrees of freedom. In short, one is left with $\Phi = (A, c, \bar{c}, q, \bar{q}, \sigma, \pi)$. The h_k and $\lambda_{q,k}$ in Equation (48) denote the Yukawa coupling and the four-quark coupling, respectively,

The first line on the r.h.s. of Equation (48) denotes the classical action for the glue sector, while its non-classical contributions are collected in $\Delta\Gamma_{\text{glue}}$. The gauge parameter $\xi = 0$, i.e., the Landau gauge, is commonly adopted in the computation of functional approaches. The wave function renormalization $Z_{\Phi,k}$ of field Φ is defined as

$$\bar{\Phi} = Z_{\Phi,k}^{1/2} \Phi \,, \tag{49}$$

with the renormalized field $\overline{\Phi}$. The gluonic field strength

tensor reads

$$F^{a}_{\mu\nu} = Z^{1/2}_{A,k} \big(\partial_{\mu} A^{a}_{\nu} - \partial_{\nu} A^{a}_{\mu} + Z^{1/2}_{A,k} \bar{g}_{\text{glue},k} f^{abc} A^{b}_{\mu} A^{c}_{\nu} \big) \,.$$
(50)

Note that although different strong couplings are identical in the perturbative region, they can deviate from each other in the nonperturbative or even semiperturbative regime [56–58, 61], and see also relevant discussions in Section IV B. Therefore, it is necessary to distinguish different strong couplings. The renormalized strong couplings in the glue sector read

$$\bar{g}_{A^{3},k} = \frac{\lambda_{A^{3},k}}{Z_{A,k}^{3/2}}, \quad \bar{g}_{A^{4},k} = \frac{\lambda_{A^{4},k}^{1/2}}{Z_{A,k}}, \quad \bar{g}_{\bar{c}cA,k} = \frac{\lambda_{\bar{c}cA,k}}{Z_{A,k}^{1/2}Z_{c,k}}, \tag{51}$$

where $\lambda_{A^3,k}$, $\lambda_{A^4,k}$ and $\lambda_{\bar{c}cA,k}$ stand for the three-gluon, four-gluon, ghost-gluon dressing functions, respectively, as shown in Equation (A42), Equation (A48), Equation (A36). In Equation (50) the gluonic strong couplings are denoted collectively as $\bar{g}_{glue,k}$. In the same way, the quark-gluon coupling reads

$$\bar{g}_{\bar{q}qA,k} = \frac{\lambda_{\bar{q}qA,k}}{Z_{A,k}^{1/2} Z_{q,k}}, \qquad (52)$$

with the quark-gluon dressing function $\lambda_{\bar{q}qA,k}$. The covariant derivative in the fundamental and adjoint representations of the color $SU(N_c)$ group reads

$$D_{\mu} = \partial_{\mu} - i Z_{A,k}^{1/2} \bar{g}_{\bar{q}qA,k} A_{\mu}^{a} t^{a} , \qquad (53)$$

$$D^{ab}_{\mu} = \partial_{\mu} \delta^{ab} - Z^{1/2}_{A,k} \bar{g}_{\bar{c}cA,k} f^{abc} A^{c}_{\mu} , \qquad (54)$$

respectively. Here f^{abc} is the antisymmetric structure constant of the $SU(N_c)$ group, determined from its Lie algebra $[t^a, t^b] = i f^{abc} t^c$, where the generators have the normalization Tr $t^a t^b = (1/2) \delta^{ab}$.

In Equation (48) the formalism of $N_f = 3$ flavor quark is built upon that of $N_f = 2$ by means of addition of a dynamical strange quark q_s , whose constituent quark mass $m_s(\sigma_s)$ is determined self-consistently from a extended effective potential of $SU(N_f = 2)$, and see [18] for more details. Therefore, we have the quark field $q = (q_l, q_s)$, where the u and d light quarks are denoted by $q_l = (q_u, q_d)$. The light quarks interact with themself through the four-quark coupling in the $\sigma - \pi$ channel, and they are also coupled with the σ and π mesons via the Yukawa coupling. Here T^i (i = 1, 2, 3) are the generators of the group $SU(N_f = 2)$ in the flavor space with $\operatorname{Tr} T^i T^j = (1/2)\delta^{ij}$ and $T^0 = (1/\sqrt{2N_f})\mathbb{1}_{N_f \times N_f}$ with $N_f = 2$. In Equation (48) $\hat{\mu} = \operatorname{diag}(\mu_u, \mu_d, \mu_s)$ stands for the matrix of quark chemical potentials.

The effective potential in Equation (48) can be decomposed into two parts as follows

$$V_k(\rho, A_0) = V_{\text{glue},k}(A_0) + V_{\text{mat},k}(\rho, A_0).$$
 (55)

The first term on the r.h.s. of equation above is the glue potential, or the Polyakov loop potential. The temporal gluon field A_0 is intimately related to the Polyakov loop $L[A_0]$, see e.g., [70]; the second term is the mesonic effective potential of $N_f = 2$ flavors, which is O(4)-invariant with $\rho = \phi^2/2$. Moreover, in the effective action in Equation (48) c_{σ} and c_{σ_s} are the parameters of explicit chiral symmetry breaking for the light and strange scalars σ , σ_s , respectively.

Applying the fRG flow equation in Equation (25) to the QCD effective action in Equation (48), one immediately arrives at the QCD flow equation, which is depicted in Figure 2. One can see that the flow of effective potential receives contributions from the gluon, ghost, quark, and composite fields separately, each of which is one-loop structure. It should be emphasized that, although it is a one-loop structure, the flow is composed of full propagators which are in turn dependent on the second derivative of the effective action, see Equation (21). Thus, the flow equation in Figure 2 a functional self-consistent differential equation, which will be explored further in the following.

D. Flow equations of correlation functions

Combining Equation (21) one can reformulate Wetterich equation in Equation (25) slightly such that

$$\partial_t \Gamma_k[\Phi] = \frac{1}{2} \operatorname{STr}\left[\tilde{\partial}_t \ln\left(\Gamma_k^{(2)}[\Phi] + R_k\right)\right], \quad (56)$$

where the differential operator with a tilde, ∂_t , hits the RG-scale dependence only through the regulator. Note that $\Gamma_k^{(2)}[\Phi]$ in Equation (56) is a bit different from that in Equation (22), and here the factor $\gamma^a_{\ b}$ is absorbed in $\Gamma_k^{(2)}[\Phi]$. A convenient way to take this into account is to use the definition as follows

$$\left(\Gamma_k^{(2)}[\Phi]\right)^{ab} \equiv \frac{\overrightarrow{\delta}}{\delta\Phi_a} \Gamma_k[\Phi] \frac{\overleftarrow{\delta}}{\delta\Phi_b}, \qquad (57)$$

where the left and right derivatives have been adopted.

In order to derive the flow equations for various correlation functions of different orders, it is useful to express $\Gamma_k^{(2)}$ in Equation (57) in terms of a matrix, and the indices of matrix correspond to different fields involved in the theory concerned, e.g., $\Phi = (A, c, \bar{c}, q, \bar{q}, \sigma, \pi)$ in Section II C. This matrix is also called as the fluctuation matrix [71]. Then, one can make the division as follows

$$\Gamma_k^{(2)} + R_k = \mathcal{P} + \mathcal{F}, \qquad (58)$$

where \mathcal{P} is the matrix of two-point correlation functions including the regulators, and its inverse gives rise to propagators; \mathcal{F} is the matrix of interaction which includes *n*point correlation functions with n > 2, and thus terms in \mathcal{F} have the field dependence. Substituting Equation (58)



FIG. 3. Diagrammatic representation of the flow equation for the gluon self-energy in Yang-Mills theory, where the last diagram arises from the non-classical two-ghost–two-gluon vertex.

into Equation (56) and making the Taylor expansion in order of \mathcal{F}/\mathcal{P} , one arrives at

$$\partial_{t}\Gamma_{k} = \frac{1}{2} \operatorname{STr}\left[\tilde{\partial}_{t} \ln(\mathcal{P} + \mathcal{F})\right]$$
$$= \frac{1}{2} \operatorname{STr}\tilde{\partial}_{t} \ln \mathcal{P} + \frac{1}{2} \operatorname{STr}\tilde{\partial}_{t} \left(\frac{1}{\mathcal{P}}\mathcal{F}\right) - \frac{1}{4} \operatorname{STr}\tilde{\partial}_{t} \left(\frac{1}{\mathcal{P}}\mathcal{F}\right)^{2}$$
$$+ \frac{1}{6} \operatorname{STr}\tilde{\partial}_{t} \left(\frac{1}{\mathcal{P}}\mathcal{F}\right)^{3} - \frac{1}{8} \operatorname{STr}\tilde{\partial}_{t} \left(\frac{1}{\mathcal{P}}\mathcal{F}\right)^{4} + \cdots,$$
(59)

from which it is straightforward to obtain the flow equations for various inverse propagators and vertices at some appropriate orders.

Moreover, one can also employ some well-developed Mathematica packages, e.g., DoFun [72, 73], QMeS-Derivation [74], to derive the flow equations for correlation functions. We refrain from elaborating on details about usage of these Mathematica packages in this review, which interested readers can find in the references above, but rather would like to introduce another easyto-use approach to derive the flow equations described in detail in Section II D 1.

1. A simple approach to derivation of flow equations of correlation functions

We proceed with defining a generic 1PI n-point correlation function or vertex, as follows

$$V_{k,\Phi_{a_1}\cdots\Phi_{a_n}}^{(n)} \equiv -\Gamma_{k,\Phi_{a_1}\cdots\Phi_{a_n}}^{(n)} = -\left. \left(\frac{\delta^n \Gamma_k[\Phi]}{\delta \Phi_{a_1}\cdots\delta \Phi_{a_n}} \right) \right|_{\substack{\Phi = \langle \Phi \rangle \\ (60)}}$$

where $\langle \Phi \rangle$ denotes the value of Φ on its equation of motion (EoM). The flow equation of vertex $V_k^{(n)}$ in Equation (60) can be represented schematically as the equation as follows

$$\partial_t V_{k,\Phi_{a_1}\cdots\Phi_{a_n}}^{(n)} = \tilde{\partial}_t \left(\begin{array}{c} \text{all one-loop correction} \\ \text{diagrams of } V_{k,\Phi_{a_1}\cdots\Phi_{a_n}}^{(n)} \end{array} \right).$$
(61)

Note that the one-loop diagrams on the r.h.s. are comprised of full propagators and vertices. As we have mentioned above, the partial derivative with a tilde $\tilde{\partial}_t$ hits the RG-scale dependence only through the regulator, and thus its implementation on diagrams would give rise to the insertion of a regulator for each inner propagator. As an example, we present the flow equation of the gluon self-energy in Yang-Mills theory in Figure 3. One can see that it receives contributions from the gluon loop, the tadpole of the gluon, the ghost loop, and the tadpole of the ghost. Note that the last diagram on the r.h.s. of equation in Figure 3 arises from the non-classical two-ghost-two-gluon vertex. Remarkably, the factors in front of each diagram are in agreement with those in the perturbation theory. It, however, should be emphasized once more that although these diagrams are very similar with the formalism of perturbation theory, they are essentially nonperturbative, since both propagators and vertices in these diagrams are the full ones.

In order to let readers be familiar with the computation in fRG, we present some details about the flow equations of the gluon and ghost self-energies in Yang-Mills theory at finite temperature in Appendix A.

E. Dynamical hadronization

In Section II C we have mentioned that the mesonic fields in Equation (48) are not added by hands. On the contrary, these composite degrees of freedom are dynamically generated from fundamental ones with the evolution of the RG scale from the ultraviolet (UV) toward infrared (IR) limit. This is done via a technique called the dynamical hadronization, which was proposed in [71, 75], and subsequently the formalism was further developed in [49]. Notably, recently the explicit chiral symmetry breaking and its role within the dynamical hadronization have been investigated in detail in [18], and a flow of dynamical hadronization with manifest chiral symmetry is put forward therein. In this section, we follow [18] and present the derivation of flow equation of the dynamical hadronization.

We denote the original or fundamental degrees of freedom in QCD as $\hat{\varphi} = (\hat{A}, \hat{c}, \hat{c}, \hat{q}, \hat{q})$ with the expected value $\varphi = \langle \hat{\varphi} \rangle$, whereas composite degrees of freedom are introduced via a RG scale k-dependent composite field $\hat{\phi}_k(\hat{\varphi})$ [49, 71, 75], which is a function of the fundamental field $\hat{\varphi}$. Then the superfield reads

$$\Phi = (\varphi, \phi_k) = (A, c, \overline{c}, q, \overline{q}, \phi_k), \qquad (62)$$

with

$$\phi_k = \langle \hat{\phi}_k(\hat{\varphi}) \rangle \,. \tag{63}$$

The generating functional in Equation (1) is modified a bit such that

$$Z_{k}[J] = \exp\left(W_{k}[J]\right)$$
$$= \int (\mathcal{D}\hat{\varphi}) \exp\left\{-S_{\text{QCD}}[\hat{\varphi}] - \Delta S_{k}[\hat{\varphi}, \hat{\phi}_{k}] + J_{\varphi} \cdot \hat{\varphi} + J_{\phi} \cdot \hat{\phi}_{k}\right\},$$
(64)

where the external source $J = (J_{\varphi}, J_{\phi})$ with $J_{\varphi} = (J_A, J_c, J_{\bar{c}}, J_q, J_{\bar{q}})$ is conjugated to the field $\Phi = (\varphi, \phi_k)$, distinguished with different labels of indices, i.e.,

$$J \cdot \hat{\Phi} = J^a \hat{\Phi}_a, \quad J_{\varphi} \cdot \hat{\varphi} = J^{\alpha}_{\varphi} \hat{\varphi}_{\alpha}, \quad J_{\phi} \cdot \hat{\phi}_k = J^i_{\phi} \hat{\phi}_{k,i}.$$
(65)

The regulator of bilinear fields in Equation (64) reads

$$\Delta S_k[\hat{\varphi}, \hat{\phi}_k] = \Delta S_k[\hat{\Phi}] = \frac{1}{2} \hat{\Phi}_a R_k^{ab} \hat{\Phi}_b \,. \tag{66}$$

The effective action is obtained via a Legendre transformation to the Schwinger function as shown in Equation (17). Note that the term of explicit chiral symmetry breaking in the effective action, e.g., $-c_{\sigma}\sigma$ or $-c_{\sigma_s}\sigma_s/\sqrt{2}$ in Equation (48), does not contribute to the flow of effective action, and thus the effective action can always be decomposed into that in the case of chiral limit plus an explicit chiral symmetry breaking term. We follow [18] and separate the explicit breaking out, such that

$$\Gamma_k[\Phi] = \bar{\Gamma}_k[\Phi] - c_\sigma \sigma \,, \tag{67}$$

where we have concentrated on the case of $N_f = 2$, that can be easily extended to include the strange quark. $\bar{\Gamma}_k$ in Equation (67) stands for the effective action without the explicit chiral symmetry breaking. From Equation (67), one arrives at

$$\Gamma_k[\Phi] - J \cdot \Phi = \bar{\Gamma}_k[\Phi] - c_\sigma \sigma - J \cdot \Phi$$
$$= \bar{\Gamma}_k[\Phi] - \bar{J} \cdot \Phi, \qquad (68)$$

with

$$\bar{J} = (J_{\varphi}, J_{\sigma} + c_{\sigma}, J_{\pi}), \qquad (69)$$

i.e.,

$$\bar{J}_{\sigma} = J_{\sigma} + c_{\sigma}, \quad \bar{J}_{\varphi} = J_{\varphi}, \quad \bar{J}_{\pi} = J_{\pi}.$$
 (70)

Equation (68) combined with Equation (17) leaves us with the relation for Schwinger functions as follows

$$W_k[J] = \bar{W}_k[\bar{J}], \qquad (71)$$

where one has

$$\bar{W}_k[J] = W_k[J]\Big|_{c_\sigma \to 0}, \qquad (72)$$

that is, \overline{W}_k denotes the Schwinger function in the absence of the explicit chiral symmetry breaking. Similar with Equation (25), one arrives at

$$\partial_t \bar{\Gamma}_k[\Phi] = -\partial_t \bar{W}_k[\bar{J}] - \partial_t \Delta S_k[\Phi] , \qquad (73)$$

where $\overline{W}_k[\overline{J}] = \ln \overline{Z}_k[\overline{J}]$ can be obtained in Equation (64) with \overline{J} in lieu of J and a chiral symmetric $S_{\text{QCD}}[\hat{\varphi}]$. Subsequently, one arrives at

$$\partial_t \bar{W}_k[\bar{J}] = \frac{1}{\bar{Z}_k[\bar{J}]} \int (\mathcal{D}\hat{\varphi}) \left(-\partial_t \Delta S_k[\hat{\Phi}] + \bar{J}_\phi \cdot \partial_t \hat{\phi}_k \right) \\ \times \exp\left\{ -S_{\text{QCD}}[\hat{\varphi}] - \Delta S_k[\hat{\Phi}] + \bar{J}_\varphi \cdot \hat{\varphi} + \bar{J}_\phi \cdot \hat{\phi}_k \right\}.$$
(74)

It is straightforward to obtain

$$\partial_t \Delta S_k[\hat{\Phi}] = \frac{1}{2} \hat{\Phi}_a \left(\partial_t R_k^{ab} \right) \hat{\Phi}_b + \hat{\phi}_{k,i} R_{k,\phi}^{ij} \left(\partial_t \hat{\phi}_{k,j} \right).$$
(75)

Inserting Equation (75) into Equation (74) and then to Equation (73), one is led to

$$\partial_t \bar{\Gamma}_k[\Phi] = \frac{1}{2} G_{k,ab} \partial_t R_k^{ab} + \langle \hat{\phi}_{k,i} R_{k,\phi}^{ij} (\partial_t \hat{\phi}_{k,j}) \rangle - \bar{J}_{\phi}^i \langle \partial_t \hat{\phi}_{k,i} \rangle , \qquad (76)$$

where Equation (16) has been used. Employing

$$\langle \hat{\phi}_{k,i} R_{k,\phi}^{ij} \left(\partial_t \hat{\phi}_{k,j} \right) \rangle = \left(G_{k,ia} \frac{\delta}{\delta \Phi_a} + \phi_{k,i} \right) R_{k,\phi}^{ij} \left\langle \partial_t \hat{\phi}_{k,j} \right\rangle,$$
(77)

and

$$\bar{J}^{i}_{\phi} = \frac{\delta(\bar{\Gamma}_{k}[\Phi] + \Delta S_{k}[\Phi])}{\delta\phi_{k,i}}, \qquad (78)$$

one arrives at

$$\partial_t \bar{\Gamma}_k[\Phi] = \frac{1}{2} G_{k,ab} \partial_t R_k^{ab} + G_{k,ia} \left(\frac{\delta}{\delta \Phi_a} \langle \partial_t \hat{\phi}_{k,j} \rangle \right) R_{k,\phi}^{ij} - \langle \partial_t \hat{\phi}_{k,i} \rangle \frac{\delta \bar{\Gamma}_k[\Phi]}{\delta \phi_{k,i}} \,. \tag{79}$$

Given the relation in Equation (68) and the fact that c_{σ} is independent of the RG scale k, we finally obtain the flow equation of effective action with dynamical hadronization, to wit,

$$\partial_{t}\Gamma_{k}[\Phi]$$

$$=\frac{1}{2}\mathrm{STr}(G_{k}[\Phi] \partial_{t}R_{k}) + \mathrm{Tr}\left(G_{\phi\Phi_{a}}[\Phi]\frac{\delta\langle\partial_{t}\hat{\phi}_{k}\rangle}{\delta\Phi_{a}}R_{\phi}\right)$$

$$-\int\langle\partial_{t}\hat{\phi}_{k,i}\rangle \left(\frac{\delta\Gamma_{k}[\Phi]}{\delta\phi_{i}} + c_{\sigma}\delta_{i\,\sigma}\right), \qquad (80)$$

where some summations for the indices $\{a\}$ and $\{i\}$ as shown in Equation (65) have been replaced with the super trace and trace, respectively; the integral over the spacetime coordinate is recovered for the last term on the r.h.s. of Equation (80). The propagator $G_{k,ia}$ in

$$\partial_t$$
 = $\tilde{\partial}_t \left(\underbrace{\begin{array}{c} \bullet \bullet \bullet \bullet \\ \bullet \bullet \bullet \bullet \\ \bullet \bullet \bullet \\ \bullet \bullet \bullet \\ \bullet \bullet \\ \bullet$

FIG. 4. Schematic representation of the flow equation for the four-quark coupling. Those on the r.h.s. of equation stand for three classes of diagrams contributing to the flow of four-quark interaction, that is, the two-gluon exchange, purely self-interacting four-quark coupling, and mixture of the quark-gluon and four-quark interactions, respectively. Here, diagrams of different channels of momenta are not distinguished and prefactors for each diagram are not shown.

Equation (79) is relabeled with $G_{k,\phi_i\Phi_a}$ that has a clearer physical meaning. One can see that in comparison to Equation (25), there are two additional terms, i.e., the last two on the r.h.s. of Equation (80), in the flow equation of the effective action. These additional terms arise from the RG scale dependent composite field in Equation (63), and they can be employed to implement the Hubbard-Stratonovich transformation for every value of the RG scale, which eventually transfers the degrees of freedom from quarks to bound states.

III. LOW ENERGY EFFECTIVE FIELD THEORIES

Prior to discussing properties of the QCD matter at finite temperature and densities in Section IV, in this section we would like to apply the formalism of fRG in Section II to low energy effective field theories (LEFTs) firstly. We adopt two commonly used formalisms of LEFTs, i.e., the purely fermionic Nambu–Jona-Lasinio (NJL) model in Section III A and the quark-meson (QM) model in Section III B, respectively.

A. Nambu–Jona-Lasinio model

One prominent feature characteristic to the nonperturbative QCD is the dynamical chiral symmetry breaking, which is regarded as being responsible for the origin of the $\sim 98\%$ mass of visible matter in the universe [78–81], in contradistinction to the $\sim 2\%$ electroweak mass. Within the fRG approach, the dynamical breaking or restoration of the chiral symmetry is well encoded in the four-fermion flows, that is illustrated briefly in what follows. For more details, see, e.g., [77, 82–90] and a related review [53].

Using the method to derive the flow equation for a generic vertex as shown in Equation (61), one is able to obtain the flow equation of four-quark coupling, depicted schematically in Figure 4. Here we refrain from going into the details of a realistic calculation, but rather try to infer behaviors of the four-quark flow connected to breaking or restoration of the chiral symmetry. It follows from Figure 4 that the β function for the dimensionless

four-quark coupling $\bar{\lambda} \equiv k^2 \lambda$ reads

$$\beta \equiv \partial_t \bar{\lambda} = (d-2)\bar{\lambda} - a\bar{\lambda}^2 - b\bar{\lambda}g^2 - cg^4, \qquad (81)$$

with the dimension of spacetime d = 4 and the strong coupling g. Note that apart from the first term on the r.h.s. of Equation (81) arising from the dimension of λ , the remaining three terms corresponds to the three classes of diagrams in Figure 5 one by one, and their coefficients are denoted by a, b, c, respectively. Further computation indicates one has a > 0 and c > 0 [76].

In the left panel of Figure 5, a typical β function is plotted as a function of the dimensionless four-quark coupling schematically in different cases. When the gauge coupling g is vanishing and at zero temperature, there are two fixed points: One is the Gaussian IR fixed point $\lambda = 0$, the other the UV attractive fixed point at a nonvanishing $\overline{\lambda}$, and they are shown in the plot by red and purple dots, respectively. The position of the UV fixed point determines a critical value λ_c , which is necessitated in order to break the chiral symmetry, since only when $\bar{\lambda} > \bar{\lambda}_c$, the four-quark coupling grows large and eventually diverges with the decreasing RG scale. When the temperature is turned on, the IR fixed point remains at the origin while the UV fixed point move towards right, as shown by the red dashed line. As a consequence, the broken chiral symmetry in the vacuum is restored at a finite T, if one has a value of $\overline{\lambda}$ with $\overline{\lambda}_c(T=0) < \overline{\lambda} < \overline{\lambda}_c(T)$. When the strong coupling is nonzero, the parabola of β function moves downwards globally as shown by the blue curve in the left panel of Figure 5. There is a critical value of the strong coupling, say q_c , once one has $q > q_c$, the whole curve of the beta function is below the line $\beta = 0$, which implies that the chiral symmetry breaking is bound to occur, no matter how large the initial value of λ is.

The four-fermion flow is also well suited for an analysis of the chiral symmetry breaking in an external magnetic field. The inclusion of a magnetic field would modify the four-quark flows as well as the fixed-point structure [77, 84]. The plot in the right panel of Figure 5 is obtained in [77], which demonstrates that in the case with a magnetic field the flow pattern of the four-quark coupling has been changed and the chiral symmetry is always broken. This is in fact due to the dimensional reduction under a finite external magnetic field. Moreover, it is found that once the in-medium effects of temperature and densities are implemented, long-range correlations are screened and the vanishing critical coupling shown by the red line in the right panel of Figure 5 is not zero anymore [77].

Recently, a Fierz-complete four-fermion model is employed to investigate the phase structure at finite temperature and quark chemical potential, and it is found that the inclusion of four-quark channels other than the conventionally used scalar-pseudoscalar ones not only plays an important role in the phase diagram at large chemical potential, but also affects the dynamics at small chemical potential [86]. The related fixed-point structure is analyzed at finite chemical potential in the Fierz-complete

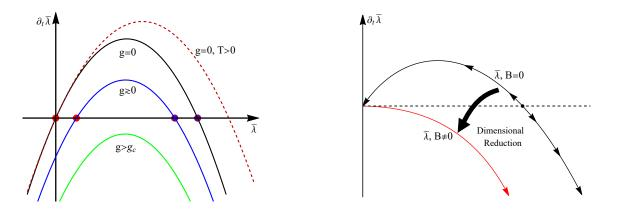


FIG. 5. Left panel: Sketch of a typical β function for the dimensionless four-quark coupling $\bar{\lambda} \equiv k^2 \lambda$ in different cases, where g is the gauge coupling and T is the temperature. The plot is adopted from [76]. Right panel: Comparison between the β functions of $\bar{\lambda}$ with and without an external magnetic field. The inclusion of a magnetic field results in that the chiral symmetry is always broken due to the dimensional reduction. The plot is adopted from [77].

NJL model, and it is found the dynamics is dominated by diquarks at large chemical potential [87]. Resorting to the fRG flows of four-quark interactions, one is able to observe the natural emergence of the NJL model at intermediate and low energy scales from fundamental quark-gluon interactions [88]. Equation of state of nuclear matter at supranuclear densities is also studied in the Fierz-complete setting [89], and a maximal speed of sound is found at supranuclear densities, that is related to the emergence of color superconductivity in the regime of high densities, i.e., the formation of a diquark gap, see also [90] for details. Moreover, the $U_A(1)$ symmetry and its effect on the chiral phase transition are investigated in the Fierz-complete basis [91].

Up to now, we have only discussed the chiral symmetry and its breaking by means of the four-fermion flows. As mentioned in the beginning of Section III A, a direct consequence of the dynamical chiral symmetry breaking is the production of mass, that is our central concern in the following. Here, we discuss a recent progress in understanding the quark mass generation and the emergence of bound states in terms of RG flows [92]. Considering only the quark degrees of freedom in Equation (48) and extending the scalar-pseudoscalar four-quark interaction to a Fierz-complete set of $N_f = 2$ flavors, denoted by \mathcal{B} in the following, one arrives at a RG-scale dependent effective action, given by

$$\Gamma_{k}[\Phi]$$

$$= \int_{x,y} \left[Z_{q,k}(x,y)\bar{q}(x)\gamma_{\mu}\partial_{\mu}q(y) + m_{q,k}(x,y)\bar{q}(x)q(y) \right]$$

$$- \int_{x,y,w,z} \sum_{\alpha \in \mathcal{B}} \lambda_{\alpha,k}(x,y,w,z) \mathcal{O}_{ijlm}^{\alpha}\bar{q}_{i}(x)q_{j}(y)\bar{q}_{l}(w)q_{m}(z) ,$$
(82)

with $\Phi = (q, \bar{q})$ and $\int_{x,\dots} \equiv \int d^4x \int \cdots$. Here $\mathcal{O}^{\alpha}_{ijlm}$ stands for the four-quark operator of channel α , where

the indices i, j, l, m run over the Dirac, flavor and color $(N_c = 3)$ spaces, and the related coupling strength is given by $\lambda_{\alpha,k}$. In the same way, summation is assumed for repeated indices. In Appendix B ten independent Fierz-complete channels of four-quark interactions of $N_f = 2$ flavors are presented.

The two-quark correlation function reads

$$- \underbrace{\stackrel{p}{\longleftarrow}_{i} \underbrace{\bigcirc}_{j} \stackrel{p}{\longleftarrow}_{j} \equiv - \Gamma_{k,ij}^{(2)\bar{q}q}(p',p) , \qquad (83)$$

with

$$\Gamma_{k,ij}^{(2)\bar{q}q}(p',p) \equiv -\frac{\delta^2 \Gamma_k}{\delta \bar{q}_i(p') \delta q_j(p)} \bigg|_{\Phi=0}$$
$$= \Big[Z_{q,k}(p) i(\gamma \cdot p)_{ij} + m_{q,k}(p) \delta_{ij} \Big] (2\pi)^4 \delta^4(p'+p) \,. \tag{84}$$

Then one arrives at the quark propagator with an IR regulator, viz.,

$$G_k^{q\bar{q}}(p,p') = \left[\Gamma_k^{(2)\bar{q}q} + R_k^{\bar{q}q}\right]^{-1}$$
$$= G_k^q(p)(2\pi)^4 \delta^4(p'+p), \qquad (85)$$

with a fermionic regulator given by

$$R_k^{\bar{q}q} = Z_{q,k} r_F(p^2/k^2) i\gamma \cdot p , \qquad (86)$$

and

$$G_k^q(p) = \frac{1}{Z_{q,k}(p)i\gamma \cdot p + Z_{q,k}r_F(p^2/k^2)i\gamma \cdot p + m_{q,k}(p)}.$$
(87)

Note that the fermionic regulator in Equation (86), in comparison to the bosonic one in Eqs. (9) and (11), is implemented in the vector channel rather than the scalar one, which guarantees that the chiral symmetry is not

broken by the regulator. In the same way, one is allowed to make a choice for the specific formalism of the fermionic regulator, e.g., the optimized one,

$$r_{F,\text{opt}}(x) = \left(\frac{1}{\sqrt{x}} - 1\right)\Theta(1-x), \qquad (88)$$

or the exponential one in Equation (10),

$$r_F(x) = r_{\exp,n}(x) = \frac{x^{n-1}}{e^{x^n} - 1},$$
 (89)

and even the simplest exponential regulator as follows

$$r_{F,\exp}(x) = \frac{1}{x}e^{-x}$$
. (90)

The four-quark correlation function reads

$$\prod_{q}^{p} \prod_{j=m-s}^{i} = -\Gamma_{k,ijlm}^{(4)\bar{q}q\bar{q}q}(p,q,r,s).$$
(91)

with

$$\Gamma_{k,ijlm}^{(4)\bar{q}q\bar{q}q}(p,q,r,s) \equiv \frac{\delta^4 \Gamma_k}{\delta \bar{q}_i(p) \delta q_j(q) \delta \bar{q}_l(r) \delta q_m(s)} \bigg|_{\Phi=0}$$
$$= 2 \sum_{\alpha \in \mathcal{B}} \left(\lambda_{\alpha,k}^S(p,q,r,s) (\mathcal{O}_{ijlm}^{\alpha} - \mathcal{O}_{ljim}^{\alpha}) + \lambda_{\alpha,k}^A(p,q,r,s) (\mathcal{O}_{ijlm}^{\alpha} + \mathcal{O}_{ljim}^{\alpha}) \right) \times (2\pi)^4 \delta^4(p+q+r+s), \qquad (92)$$

where the symmetric and antisymmetric four-quark couplings read

$$\lambda_{\alpha,k}^{S}(p,q,r,s) \equiv \left(\lambda_{\alpha,k}(p,q,r,s) + \lambda_{\alpha,k}(r,q,p,s)\right)/2,$$
(93)

$$\lambda_{\alpha,k}^{A}(p,q,r,s) \equiv \left(\lambda_{\alpha,k}(p,q,r,s) - \lambda_{\alpha,k}(r,q,p,s)\right)/2.$$
(94)

Neglecting the diagrams including the quark-gluon interaction in Figure 4 and showing explicitly different channels of momenta, one is able to obtain the flow equation of four-quark coupling within the purely fermionic effective action in Equation (82), shown diagrammatically in the second line of Figure 6. We also depict the flow equation of the two-quark correlation function, i.e., the quark self-energy, in Figure 6.

1. Quark mass production

Following [92] we assume that the antisymmetric fourquark couplings $\lambda_{\alpha,k}^{A}$'s in Equation (94) are vanishing in

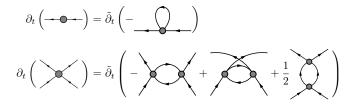


FIG. 6. Diagrammatic representation of the flow equations for the two- and four-quark correlation functions, where prefactors and signs for each diagram are also included. The three diagrams on the r.h.s. of the flow equation of four-quark coupling stand for the t-, u-, and s-channels, respectively.

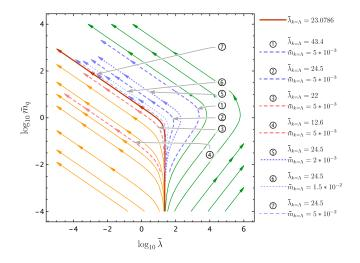


FIG. 7. RG flows in the plane spanned by the dimensionless quark mass \bar{m}_q and the four-quark coupling of σ - π channel $\bar{\lambda}_{\sigma-\pi}$, where logarithmic values of these two variables are used. Several evolutional trajectories with different initial conditions are labeled with numbers in circles, and arrows on trajectories point towards the IR direction. Plot is adopted from [92].

order to simplify calculations. Then, Eqs. (93) and (94) leaves us with

$$\lambda_{\alpha,k}^S(p,q,r,s) = \lambda_{\alpha,k}(p,q,r,s) = \lambda_{\alpha,k}(r,q,p,s), \quad (95)$$

and its flow equation reads

$$\partial_t \lambda_{\alpha,k}(p_1, p_2, p_3, p_4) = \sum_{\alpha',\alpha'' \in \mathcal{B}} \int \frac{d^4q}{(2\pi)^4} \Big[\lambda_{\alpha',k}(p_1, p_2, q + p_2 - p_1, q) \\ \times \lambda_{\alpha'',k}(p_3, p_4, q, q + p_2 - p_1) \mathcal{F}^t_{\alpha'\alpha'',\alpha} \\ + \lambda_{\alpha',k}(p_3, p_2, q + p_2 - p_3, q) \\ \times \lambda_{\alpha'',k}(p_1, p_4, q, q + p_2 - p_3) \mathcal{F}^u_{\alpha'\alpha'',\alpha} \\ + \lambda_{\alpha',k}(p_1, q, p_3, -q + p_1 + p_3) \Big]$$

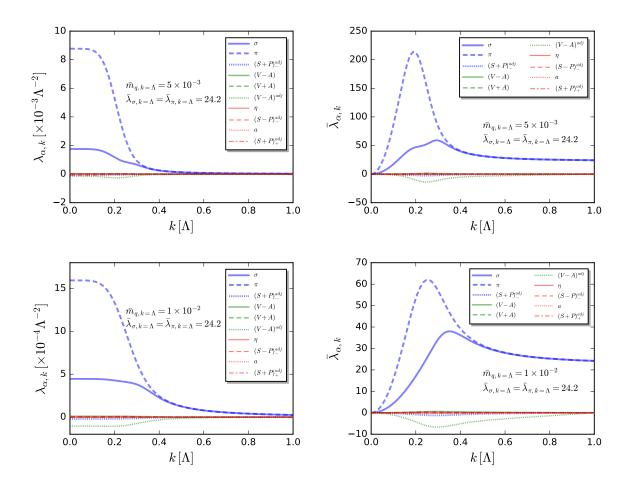


FIG. 8. Four-quark couplings $\lambda_{\alpha,k}$ and their dimensionless counterparts $\bar{\lambda}_{\alpha,k} = \lambda_{\alpha,k}k^2$ for the ten Fierz-complete channels as functions of the RG scale k. Initial values of couplings are chosen as follows, $\bar{\lambda}_{\pi,k=\Lambda} = \bar{\lambda}_{\sigma,k=\Lambda} = 24.2$ and $\bar{\lambda}_{\alpha,k=\Lambda} = 0$ $(\alpha \notin \{\sigma,\pi\})$ for other channels. $\bar{m}_{q,k=\Lambda} = 5 \times 10^{-3}$ (top panels) and 1×10^{-2} (bottom panels) are adopted for the initial value of quark mass. Plot is adopted from [92].

$$\times \lambda_{\alpha^{\prime\prime},k}(q,p_2,-q+p_1+p_3,p_4)\mathcal{F}^s_{\alpha^{\prime}\alpha^{\prime\prime},\alpha}\Big],\qquad(96)$$

where the superscripts t, u, and s of coefficient \mathcal{F} 's indicate that the relevant terms in Equation (96) arise from the corresponding loop diagrams in the flow of four-quark coupling in Figure 6. The coefficient \mathcal{F} 's depend on the quark propagators and regulators, and see [92] for their explicit expressions. The flow of quark mass is readily obtained by projecting the flow equation of the quark self-energy in the first line in Figure 6 onto the scalar channel, which reads

$$\partial_t m_{q,k}(p)$$

$$= \int \frac{d^4 q}{(2\pi)^4} \left(\tilde{\partial}_t \bar{G}^q_k(q) \right) m_{q,k}(q) \left[\frac{3}{2} \lambda_{\pi,k}(p,p,q,q) + \frac{23}{2} \lambda_{\sigma,k}(p,p,q,q) - \frac{3}{2} \lambda_{a,k}(p,p,q,q) \right]$$

$$+\frac{1}{2}\lambda_{\eta,k}(p,p,q,q) + \frac{8}{3}\lambda_{(S+P)_{-}^{\mathrm{adj}},k}(p,p,q,q) \\ -\frac{16}{3}\lambda_{(S+P)_{+}^{\mathrm{adj}},k}(p,p,q,q) - 4\lambda_{(V+A),k}(p,p,q,q)\Big],$$
(97)

with

$$\tilde{\partial}_t \bar{G}_k^q(q) = -2 \left(\bar{G}_k^q(q) \right)^2 Z_{q,k}^R(q) q^2 \partial_t R_{F,k}(q) \,. \tag{98}$$

Here one has $Z_{q,k}^R(q) = Z_{q,k}(q) + R_{F,k}(q)$ with $R_{F,k}(q) = Z_{q,k}r_F(q^2/k^2)$, and

$$\bar{G}_{k}^{q}(q) = \frac{1}{\left(Z_{q,k}^{R}(q)\right)^{2}q^{2} + m_{q,k}^{2}(q)}.$$
(99)

For the moment, we assume $Z_{q,k} = 1$ and use the truncation as follows

$$\lambda_{\alpha,k} = \lambda_{\alpha,k}(p_i = 0), \qquad (i = 1, \cdots, 4), \qquad (100)$$

$$m_{q,k} = m_{q,k}(p=0),$$
 (101)

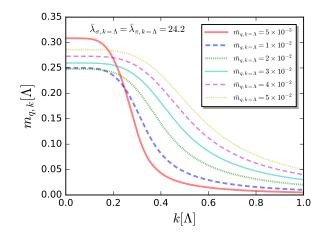


FIG. 9. Evolution of the quark mass with the RG scale obtained within the Fierz-complete basis of four-quark interactions. Initial values of couplings are chosen as follows, $\bar{\lambda}_{\pi,k=\Lambda} = \bar{\lambda}_{\sigma,k=\Lambda} = 24.2$ and $\bar{\lambda}_{\alpha,k=\Lambda} = 0$ ($\alpha \notin \{\sigma,\pi\}$) for other channels. Results obtained from several different initial values of $\bar{m}_{q,k=\Lambda}$ are compared. Plot is adopted from [92].

that is, neglecting the momentum dependence of the fourquark coupling and quark mass. The dimensionless fourquark coupling $\bar{\lambda}_{\alpha,k} = \lambda_{\alpha,k}k^2$ and quark mass $\bar{m}_{q,k} = m_{q,k}/k$ are also very useful in the following.

In order to focus on the mechanism of quark mass production, we make a further approximation as follows

$$\lambda_{\alpha,k} = 0, \qquad (\alpha \notin \{\sigma,\pi\}), \qquad (102)$$

$$\lambda_{\sigma-\pi,k} \equiv \lambda_{\sigma,k} = \lambda_{\pi,k} \,, \tag{103}$$

i.e., only keeping the scalar-pseudoscalar σ and π channel. Then the flow equations in Eqs. (96) and (97) are simplified as

$$\partial_t \bar{\lambda}_{\sigma-\pi} = 2\bar{\lambda}_{\sigma-\pi} + \frac{\bar{\lambda}_{\sigma-\pi}^2}{2\pi^2} \int_0^\infty dx \, x^3 r_F'(x) \\ \times \left[-4\bar{m}_q^2 + 7x \big(1 + r_F(x)\big)^2 \right] \\ \times \frac{1 + r_F(x)}{\left[\big(1 + r_F(x)\big)^2 x + \bar{m}_q^2 \right]^3}, \qquad (104)$$

and

$$\partial_t \bar{m}_q = -\bar{m}_q + \bar{m}_q \bar{\lambda}_{\sigma-\pi} \frac{13}{4\pi^2} \int_0^\infty dx \, x^3 r_F'(x) \\ \times \frac{1 + r_F(x)}{\left[\left(1 + r_F(x) \right)^2 x + \bar{m}_q^2 \right]^2} \,, \tag{105}$$

respectively. Here we have used the dimensionless variables, which entails that the RG scale k-dependence for

these equations is removed. RG flows of $\bar{\lambda}_{\sigma-\pi}$ and \bar{m}_q in Eqs. (104) and (105) are depicted in Figure 7.

The plane in Figure 7 is segmented into two parts by the red solid line. In the chiral limit the red line crosses the x-axis at the UV fixed point, as shown in Figure 5, and the critical value here is $\bar{\lambda}^c_{\sigma-\pi} = 23.08$. Interestingly, the UV critical point is extended to being an approximate critical line in the flow diagram in Figure 7, where the word "approximate" is used because the exact chiral symmetry is lost once the quark mass is nonzero. On the l.h.s. of the critical line, there is little dynamical chiral symmetry breaking and the quark mass is dominated by the current mass, while on the r.h.s. the dynamical chiral symmetry breaking plays a dominant role. Furthermore, it is observed that in the regime of dynamical chiral symmetry breaking, that is, on the r.h.s. of the red line, the dimensionless four-quark coupling increases firstly and then decreases. This is due to the competition between the flow equations of the quark self-energy and the four-quark coupling shown in Figure 6, where the fish diagrams drive the dynamical breaking of chiral symmetry and result in the increase of the quark mass via the flow of quark self-energy, and in turn the increase of quark mass suppresses fluctuations of the four-quark flow. Finally, a balance is obtained with the decrease of RG scale, where the dimensional $m_{q,k}$ and $\lambda_{\sigma-\pi,k}$ are not dependent on k any more.

In Figure 8 the evolution of four-quark couplings $\lambda_{\alpha,k}$ and their dimensionless counterparts $\bar{\lambda}_{\alpha,k} = \lambda_{\alpha,k} k^2$ with the RG scale for ten Fierz-complete channels is shown. The results are obtained from calculations, in which the initial values of couplings are chosen to be $\bar{\lambda}_{\pi,k=\Lambda}$ = $\overline{\lambda}_{\sigma,k=\Lambda} = 24.2$ and $\overline{\lambda}_{\alpha,k=\Lambda} = 0$ ($\alpha \notin \{\sigma,\pi\}$) for other channels, i.e., the coupling strength of channels except the σ and π ones is assumed to be vanishing at the UV cutoff. In the meantime, results obtained from two initial values of quark mass, viz., $\bar{m}_{q,k=\Lambda} = 5 \times 10^{-3}$ (top panels) and 1×10^{-2} (bottom panels), are compared. In both cases one finds that the π and σ channels play a dominant role in the whole range of RG scale, and they are no longer degenerate with the scale evolving towards the IR limit. The strength of the π channel is larger than that of the σ channel. Moreover, one observes that the interaction strength of channels $(V - A)^{adj}$ in Equation (B4) and $(S+P)^{\text{adj}}_{-}$ in Equation (B6) are also excited to some values, though they are significantly smaller than those of the π and σ channels. On the contrary, magnitudes of the remaining channels are very small, and they could be neglected in the whole range of RG scale. In Figure 9 dependence of the quark mass on the RG scale is shown, and in the same way calculations are done with the Fierzcomplete basis of four-quark interactions. Same initial values of the four-quark couplings as those in Figure 8 are employed, and results obtained from different initial values of the quark mass are compared.

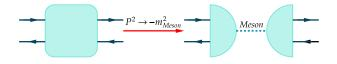


FIG. 10. Schematic diagram showing emergence of a resonance at the pole of relevant meson mass from the fourquark vertex, where the square and half-circles stand for the full four-quark and quark-meson vertices, respectively. The dashed line denotes the meson propagator.

2. Natural emergence of bound states

Properties of bound states of quarks or antiquarks, e.g., the pions and nucleons, in principle can be inferred from the relevant four-point and six-point vertices of quarks, in some specific channels and regimes of momenta [93]. In Figure 10 a sketch map shows how this happens at the example of mesons. The square denotes a four-point vertex of quark and antiquark. If the total momentum of a quark and an antiquark, denoted by Phere, is in the Minkowski spacetime and in the vicinity of the on-shell pole mass of a meson in some channel, i.e., $P^2 \sim -m_{\rm meson}^2$, the full four-quark vertex can be well described by a resonance of the meson, as shown on the r.h.s. of Figure 10, where two quark-meson vertices are connected with the propagator of meson. Therefore, one has to calculate the full four-quark vertex or quark-meson vertex in some specific regime of momentum, which is usually realized by resuming a four-quark kernel to the order of infinity in the formalism of Bethe-Salpeter equations [94, 95]. Note that the necessary resummation for the four-quark vertex is well included in the flow equation of four-quark couplings in Equation (96), and it is, therefore, natural to expect that the RG flows are also well-suited for the description of bound states as same as the quark mass production in Section III A 1. Moreover, the advantage of RG flows is evident, that is, the self-consistency between the bound states encoded in the flow of four-quark vertices in Equation (96) and that of quark mass gap in Equation (97) can be well guaranteed, once a truncation is made on the level of the effective action, such as that in Equation (82).

In order to investigate the resonance behavior of fourquark vertices in Equation (96), one has to go beyond the truncation in Equation (100) and include appropriate momentum dependence for the four-quark vertices. The external momenta of couplings in Equation (96) are parameterized as follows

$$p_1 = p + \frac{P}{2}, \qquad p_2 = p - \frac{P}{2}, \qquad (106)$$

$$p_3 = p' - \frac{P}{2}, \qquad p_4 = p' + \frac{P}{2}.$$
 (107)

Then, one is left with the relevant Mandelstam variables

given by

$$s = (p_1 + p_3)^2 = (p + p')^2,$$
 (108)

$$t = (p_1 - p_2)^2 = P^2, \qquad (109)$$

$$u = (p_1 - p_4)^2 = (p - p')^2.$$
(110)

In the following, we focus on the π meson and assume, that the total momentum of quark and antiquark in the *t*channel is near the regime of on-shell pion mass, viz., one has the *t*-variable $P^2 \sim -m_{\pi}^2$ in Equation (109). Consequently, the four-quark coupling of the pion channel would be significantly larger than those of other channels, and its dependence on external momenta would be dominated by the *t*-variable. Thus, one is allowed to make the approximation as follows

$$\lambda_{\pi,k}(p_1, p_2, p_3, p_4) \simeq \lambda_{\pi,k}(P^2),$$
(111)

$$\lambda_{\alpha,k}(p_1, p_2, p_3, p_4) \simeq \lambda_{\alpha,k}(0), \qquad \alpha \neq \pi.$$
(112)

Furthermore, insofar as the four-quark vertices on the r.h.s. of the flow of coupling in the second line of Figure 6, a simple analysis of relevant momenta for each vertex indicates, that the *t*-variable dependence is only required to be kept for the vertices in the diagram of *t* channel, i.e., the first diagram. One is thus allowed to simplify the flow equation of $\lambda_{\pi,k}$ in Equation (96) as

$$\partial_t \lambda_{\pi,k}(P^2) = \mathcal{C}_k(P^2) \lambda_{\pi,k}^2(P^2) + \mathcal{A}_k(t, u, s), \qquad (113)$$

with two coefficients given by

$$C_k(P^2) = \int \frac{d^4q}{(2\pi)^4} \mathcal{F}^t_{\pi\pi,\pi}, \qquad (114)$$

and

$$\mathcal{A}_{k}(t, u, s) = \int \frac{d^{4}q}{(2\pi)^{4}} \bigg\{ \sum_{\alpha', \alpha'' \in \mathcal{B}} \bigg[\lambda_{\alpha', k} \lambda_{\alpha'', k} \big(\mathcal{F}_{\alpha' \alpha'', \pi}^{t} + \mathcal{F}_{\alpha' \alpha'', \pi}^{u} + \mathcal{F}_{\alpha' \alpha'', \pi}^{s} \big) \bigg] - \lambda_{\pi, k}^{2} \mathcal{F}_{\pi\pi, \pi}^{t} \bigg\}.$$
(115)

Note that all the four-quark couplings in Equation (115) are momentum independent. If one adopts further p = p' = 0 in Eqs. (106) and (107), two Mandelstam variables are vanishing, i.e., s = u = 0, and one arrives at

$$\mathcal{A}_k(t, u, s) \to \mathcal{A}_k(P^2)$$
. (116)

One is able to observe the natural emergence of a bound state arising from resummation of the four-quark vertex from Equation (113), whose solution is readily obtained once the last term on the r.h.s. is ignored. One has

$$\lambda_{\pi,k=0}(P^2) = \frac{\lambda_{\pi,k=\Lambda}}{1 - \lambda_{\pi,k=\Lambda} \int_{\Lambda}^{0} \mathcal{C}_k(P^2) \frac{dk}{k}}, \qquad (117)$$

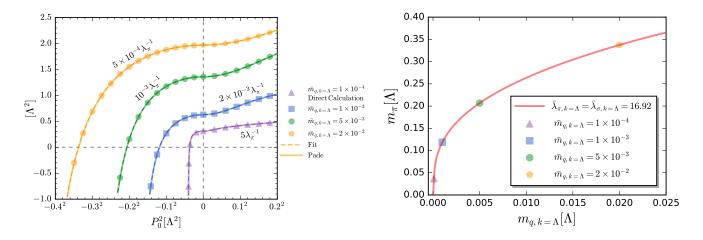


FIG. 11. Left panel: Dependence of $1/\lambda_{\pi,k=0}$, i.e., the inverse four-quark coupling of the pion channel, on the Mandelstam variable $t = P^2 = P_0^2 + \vec{P}^2$ with $\vec{P} = 0$, where a 3*d* regulator is used. Data points stand for results computed directly from the analytic flow equation in Equation (113) both in the Euclidean $(P_0^2 > 0)$ and Minkowski $(P_0^2 < 0)$ regimes. The solid and dashed lines show results of analytic continuation from $P_0^2 > 0$ to $P_0^2 < 0$ based on the Padé approximation and the fitting function in Equation (120), respectively. Several different values of the quark mass at the UV cutoff $\bar{m}_{q,k=\Lambda} = 0$ ($\alpha \notin \{\sigma,\pi\}$). Right panel: Pion mass as a function of the quark mass at the UV cutoff $\bar{m}_{q,k=\Lambda}$, where the flow equation of four-quark coupling in Equation (113) is solved directly in the Minkowski spacetime with a 3*d* regulator. Here same initial values of four-quark couplings as those in the left panel are used. The several values of the pion mass extracted in the left panel are also shown on the curve in scattering points. Plots are adopted from [92].

with $\lambda_{\pi,k=\Lambda}$ the four-quark coupling strength of the pion channel at the UV cutoff, that is independent of external momenta. Evidently, when a value of P^2 is chosen appropriately, such that the denominator in Equation (117) is vanishing, the four-quark coupling in the IR $\lambda_{\pi,k=0}$ is divergent. As a consequence, one can employ this condition to determine the pole mass of the bound state, i.e., the pion mass, which reads

$$1 - \lambda_{\pi,k=\Lambda} \int_{\Lambda}^{0} C_k (P^2 = -m_{\pi}^2) \frac{dk}{k} = 0.$$
 (118)

When the coefficient $\mathcal{A}_k(P^2)$ in Equation (113) is taken into account, there is no analytic solution anymore. However, as would be shown in the following, direct numerical calculation of Equation (113) indicates that the qualitative behavior of pole displayed by Equation (117) is not changed.

In the left panel of Figure 11 the inverse four-quark coupling of the pion channel in the IR limit, i.e., $1/\lambda_{\pi,k=0}$, is shown as a function of the Mandelstam variable $t = P^2 = P_0^2 + \vec{P}^2$ with $\vec{P} = 0$. In order to solve the flow equation of four-quark coupling in Equation (113) directly in the Minkowski spacetime with $P^2 < 0$, one has employed the 3*d* regulator as follows

$$R_k^{\bar{q}q} = Z_{q,k} r_F(\vec{p}^2/k^2) i \vec{\gamma} \cdot \vec{p} \,, \tag{119}$$

in lieu of the 4d one in Equation (86). Relevant results are shown in the plot by scattering points, where different symbols correspond to several different values of the quark mass at the UV cutoff scale $\bar{m}_{q,k=\Lambda}$. The 3*d* regulator allows one to compute the flow equation of the four-quark coupling not only in the Euclidean $(P^2 > 0)$ but also Minkowski $(P^2 < 0)$ regimes, viz., the part on the r.h.s. of the dashed vertical line in the plot and that on the l.h.s., respectively. As shown in Eqs. (117) and (118), the pole mass of pion is determined from position of the zero point of $1/\lambda_{\pi,k=0}$, that is, the crossing point between the horizontal dashed line and those of $1/\lambda_{\pi,k=0}$ in the left panel of Figure 11. Besides the direct calculations, results of analytic continuation from the Euclidean to Minkowski regimes are also presented in the left panel of Figure 11. Two methods of analytic continuation are employed. One is to fit a simple function which reads

$$\lambda_{\pi,k=0}(P^2) \approx \frac{a_0 + a_2 P^2 + a_4 P^4}{c_0 + P^2 + c_4 P^4} \,. \tag{120}$$

Here the coefficients a_0 , a_2 , a_4 , c_0 , and c_4 are determined by fitting the numerical results of $P_0^2 > 0$ from Equation (113), and then results of $P_0^2 < 0$ are predicted by Equation (120). The other is the Padé approximation, where the simple function on the r.h.s. of Equation (120) is replaced by a Padé fraction, to wit,

$$\lambda_{\pi,k=0}[n,n](P^2) \approx \lambda_{\pi,k=0}(P^2), \qquad P^2 > 0.$$
 (121)

Here, a diagonal fraction with the same order of the polynomials n in the numerator and denominator is used. Note that the simple function in Equation (120) is in fact a Padé fraction of order n = 2. The order of Padé fraction is varied with $n = 25 \sim 100$ in the calculations.

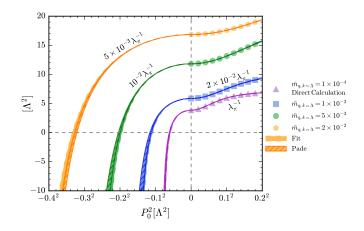


FIG. 12. Dependence of $1/\lambda_{\pi,k=0}$, i.e., the inverse fourquark coupling of the π channel, on the Mandelstam variable $t = P^2 = P_0^2 + \vec{P}^2$ with $\vec{P} = 0$, obtained with the 4*d* regulator. Data points stand for the results calculated in the flow equation in the Euclidean $(P_0^2 > 0)$ region. The solid and dashed lines show analytically continued results from $P_0^2 > 0$ to $P_0^2 < 0$ based on the Padé approximation and the fitting function in Equation (120), respectively. Several different values of the quark mass at the UV cutoff $\bar{m}_{q,k=\Lambda}$ are adopted, while the initial values of four-quark couplings are fixed with $\bar{\lambda}_{\pi,k=\Lambda} = \bar{\lambda}_{\sigma,k=\Lambda} = 22.55$ and $\bar{\lambda}_{\alpha,k=\Lambda} = 0$ ($\alpha \notin \{\sigma,\pi\}$). The plot is adopted from [92].

$m_{q,k=\Lambda}[\Lambda]$	10^{-4}	10^{-3}	5×10^{-3}	2×10^{-2}
Fit	0.0597(15)	0.1107(17)	0.1971(23)	0.330(4)
Padé	0.0607(10)	0.1140(22)	0.2021(26)	0.3242(33)

TABLE I. Analytically continued results of the pole mass of pion (in unit of Λ) for different values of the quark mass at the UV cutoff $k = \Lambda$, where a 4d regulator is used. "Fit" and "Padé" stand for the method used to do the analytic continuation, i.e., the fit of a simple rational function in Equation (120) and the Padé approximation in Equation (121), respectively. The initial values of four-quark couplings are fixed with $\bar{\lambda}_{\pi,k=\Lambda} = \bar{\lambda}_{\sigma,k=\Lambda} = 22.55$ and $\bar{\lambda}_{\alpha,k=\Lambda} = 0$ ($\alpha \notin \{\sigma,\pi\}$). The table is adopted from [92].

In the left panel of Figure 11 the analytically continued results based on the two methods are in comparison to those of direct computation in the Minkowski region with $P^2 < 0$. Remarkably, it is found that both the analytically continued results are in excellent agreement with the data points obtained from Equation (113). Moreover, in order to verify Goldstone theorem and the nature of Goldstone boson of the pion in the RG flow, one shows the extracted pion mass as a function of the quark mass at the UV cutoff in the right panel of Figure 11. Evidently, the pion mass is found to decrease with the decreasing current quark mass, and it is exactly massless in the chiral limit.

In Figure 12 one shows the same physical quantities as the left panel of Figure 11, but obtained with the 4d reg-

ulator. Quite apparently, in the 4d case direct calculation of the flow equation in Equation (113) is only accessible in the Euclidean region, as shown in the scattering points in Figure 12. Thus one has to rely on the analytic continuation to infer the pole mass of pion, and the relevant results are also presented in the plot, where the same two methods of analytic continuation as the case of 3dregulator is used. It is found that, in comparison to the analytically continued results of the 3d regulator, those of the 4d case have significant larger errors, as shown by the bands in Figure 12. The errors are inferred from varying the range of P_0 , i.e., $(0, 0.1\Lambda)$, $(0, 0.2\Lambda)$, $(0, 0.3\Lambda)$, that is used to fix the analytically continued functions in Equation (120) or Equation (121). In Table I one shows the analytically continued values of the pole mass of pion.

B. Quark-meson model

In this section we discuss another formalism of the low energy effective field theories, i.e., the quark-meson model, which in principle can be obtained from the NJL model via the bosonization with the Hubbard-Stratonovich transformation. The effective interactions between quarks and mesons in the rebosonized QCD effective action in Equation (48), and their natural emergence resulting from the RG evolution of fundamental degrees of freedom will be discussed in detail in Section IV D. There is a wealth of studies in the literature relevant to the QM model within the fRG approach, see, e.g., [50, 96–151].

For the moment, we only consider the degrees of freedom of quarks and mesons and their interactions via the Yukawa coupling in Equation (48). The $N_f = 2$ flavor QM effective action reads

$$\Gamma_{k} = \int_{x} \left\{ Z_{q,k} \bar{q} \Big[\gamma_{\mu} \partial_{\mu} - \gamma_{0} (\hat{\mu} + igA_{0}) \Big] q + \frac{1}{2} Z_{\phi,k} (\partial_{\mu} \phi)^{2} \right. \\ \left. + h_{k} \bar{q} \big(T^{0} \sigma + i\gamma_{5} \boldsymbol{T} \cdot \boldsymbol{\pi} \big) q + V_{k} (\rho, A_{0}) - c\sigma \right\},$$

$$(122)$$

Note that explanations for most notations in Equation (122) can be found in Section IIC below Equation (48). The effective potential in Equation (122) can be decomposed into a sum of the contribution from the glue sector and that from the matter sector, which corresponds to the first and last two loops of the flow in Figure 2, respectively. Thus, one is led to

$$V_k(\rho, A_0) = V_{\text{glue},k}(A_0) + V_{\text{mat},k}(\rho, A_0), \qquad (123)$$

where the first term on the r.h.s. is the glue potential or the Polyakov loop potential, since it is usually reformulated by means of the Polyakov loop $L(A_0)$, and the latter can be calculated through the flow equation within the QM model. In the following, we still use $V_k(\rho)$ to stand for $V_{\text{mat},k}$ for simplicity in a slight abuse of notation. The flow equation of the effective potential reads

$$\partial_t V_k(\rho) = \frac{k^4}{4\pi^2} \left[\left(N_f^2 - 1 \right) l_0^{(B,4)}(\tilde{m}_{\pi,k}^2, \eta_{\phi,k}; T) + l_0^{(B,4)}(\tilde{m}_{\sigma,k}^2, \eta_{\phi,k}; T) - 4N_c N_f l_0^{(F,4)}(\tilde{m}_{q,k}^2, \eta_{q,k}; T, \mu) \right], \quad (124)$$

with the threshold functions given by

$$l_0^{(B,4)}(\tilde{m}_{\phi,k}^2, \eta_{\phi,k}; T) = \frac{2}{3} \left(1 - \frac{\eta_{\phi,k}}{5} \right) \frac{1}{\sqrt{1 + \tilde{m}_{\phi,k}^2}} \left(\frac{1}{2} + n_B(\tilde{m}_{\phi,k}^2; T) \right) , \quad (125)$$

and

 (F_4) . 0

$$l_{0}^{(\Gamma,4)}(\tilde{m}_{q,k}^{2},\eta_{q,k};T,\mu)$$

$$=\frac{2}{3}\left(1-\frac{\eta_{q,k}}{4}\right)\frac{1}{2\sqrt{1+\tilde{m}_{q,k}^{2}}}$$

$$\times\left(1-n_{F}(\tilde{m}_{q,k}^{2};T,\mu,L,\bar{L})-n_{F}(\tilde{m}_{q,k}^{2};T,-\mu,\bar{L},L)\right),$$
(126)

where the bosonic distribution function reads

$$n_B(\tilde{m}_{\phi,k}^2;T) = \frac{1}{\exp\left\{\frac{k}{T}\sqrt{1+\tilde{m}_{\phi,k}^2}\right\} - 1},\qquad(127)$$

and the fermionic one

$$n_F(\tilde{m}_{q,k}^2; T, \mu, L, \bar{L}) = \frac{1 + 2Le^{x/T} + Le^{2x/T}}{1 + 3\bar{L}e^{x/T} + 3Le^{2x/T} + e^{3x/T}},$$
(128)

with $x = k\sqrt{1 + \tilde{m}_{q,k}^2} - \mu$. Here, L and \bar{L} are the Polyakov loop and its conjugate. The dimensionless, renormalized meson and quark masses squared in Equation (124) read

$$\tilde{m}_{\pi,k}^2 = \frac{V_k'(\rho)}{k^2 Z_{\phi,k}}, \qquad \tilde{m}_{\sigma,k}^2 = \frac{V_k'(\rho) + 2\rho V_k''(\rho)}{k^2 Z_{\phi,k}}, \quad (129)$$

$$\tilde{m}_{q,k}^2 = \frac{h_k^2 \rho}{2k^2 Z_{q,k}^2} \,. \tag{130}$$

The quark and meson anomalous dimensions in Equation (124) are given by

$$\eta_{q,k} = -\frac{\partial_t Z_{q,k}}{Z_{q,k}}, \qquad \eta_{\phi,k} = -\frac{\partial_t Z_{\phi,k}}{Z_{\phi,k}}, \qquad (131)$$

computation of which can be found in Section IVA.

There are two classes of methods to solve the flow equation of the effective potential in Equation (124). The methods of the first class capture local properties of the potential and are very convenient for numerical calculations, but fail to obtain global properties of the potential. A typical method in this class is the Taylor expansion of the effective potential. On the contrary, the methods in the other class are able to provide us with the global properties of the potential, but usually their numerical implements are relatively more difficult. The second class includes the discretization of the potential on a grid [97], the pseudo-spectral methods [152–155], e.g., the Chebyshev expansion of the potential [151], the discontinuous Galerkin method [156, 157], etc. In what follows we give a brief discussion about the Taylor expansion and the Chebyshev expansion of the potential.

The Taylor expansion of the effective potential reads

$$V_k(\rho) = \sum_{n=0}^{N_v} \frac{\lambda_{n,k}}{n!} (\rho - \kappa_k)^n , \qquad (132)$$

with the expansion coefficients $\lambda_{n,k}$ and the expansion point κ_k that might be k-dependent, where N_v is the maximal expanding order in the calculations. Reformulating Equation (132) in terms of the renormalized variables, one is led to

$$\bar{V}_k(\bar{\rho}) = \sum_{n=0}^{N_v} \frac{\bar{\lambda}_{n,k}}{n!} (\bar{\rho} - \bar{\kappa}_k)^n , \qquad (133)$$

with

$$\bar{V}_k(\bar{\rho}) = V_{\mathrm{mat},k}(\rho), \qquad \bar{\rho} = Z_{\phi,k}\rho, \qquad (134)$$

$$\bar{\kappa}_k = Z_{\phi,k} \kappa_k, \qquad \bar{\lambda}_{n,k} = \frac{\lambda_{n,k}}{(Z_{\phi,k})^n}, \qquad (135)$$

Substituting Equation (133) into the left hand side of Equation (124), one arrives at

$$\left. \begin{array}{l} \left. \partial_{\bar{\rho}}^{n} \left(\partial_{t} \right|_{\rho} \bar{V}_{k}(\bar{\rho}) \right) \right|_{\bar{\rho} = \bar{\kappa}_{k}} \\ = \left(\partial_{t} - n\eta_{\phi,k} \right) \bar{\lambda}_{n,k} - \left(\partial_{t} \bar{\kappa}_{k} + \eta_{\phi,k} \bar{\kappa}_{k} \right) \bar{\lambda}_{n+1,k} \,. \quad (136)$$

If the expansion point κ_k is independent of k, i.e., $\partial_t \kappa_k = 0$, which is usually called as the fixed point expansion, the expression in the second bracket on the r.h.s. of Equation (136) is vanishing. One can see that in this case the expansion coefficients of different orders in Equation (133) decouples from each other in the flow equations, which results in an improved convergence for the Taylor expansion and a better numerical stability [116]. Another commonly used choice is the running expansion, whereof one expands the potential around the field on the EoS for every value of k, that is,

$$\left. \frac{\partial}{\partial \bar{\rho}} \Big(\bar{V}_k(\bar{\rho}) - \bar{c}_k \bar{\sigma} \Big) \right|_{\bar{\rho} = \bar{\kappa}_k} = 0, \qquad (137)$$

with

$$\bar{\sigma} = Z_{\phi,k}^{1/2} \sigma, \qquad \bar{c}_k = Z_{\phi,k}^{-1/2} c.$$
 (138)

Here c is independent of k. Then one arrives at the flow of the expansion point, as follows

$$\partial_t \bar{\kappa}_k = -\frac{\bar{c}_k^2}{\bar{\lambda}_{1,k}^3 + \bar{c}_k^2 \bar{\lambda}_{2,k}} \left[\partial_{\bar{\rho}} \left(\partial_t \big|_{\rho} \bar{V}_k(\bar{\rho}) \right) \Big|_{\bar{\rho} = \bar{\kappa}_k} + \eta_{\phi,k} \left(\frac{\bar{\lambda}_{1,k}}{2} + \bar{\kappa}_k \bar{\lambda}_{2,k} \right) \right].$$
(139)

For more discussions about the fixed and running expansions, see, e.g., [59, 116, 118, 128, 148, 158]. In the same way, the field dependence of the Yukawa coupling, i.e., $h_k(\rho)$ can also be studied within a similar Taylor expansion [116, 148], which encodes higher-order quark-meson interactions. Moreover, effects of the thermal splitting for the mesonic wave function renormalization in the heat bath are also investigated in [148].

As for the Chebyshev expansion, the effective potential reads

$$\bar{V}_k(\bar{\rho}) = \sum_{n=1}^{N_v} c_{n,k} T_n(\bar{\rho}) + \frac{1}{2} c_{0,k} , \qquad (140)$$

with the Chebyshev polynomials $T_n(\bar{\rho})$ and the respective expansion coefficients $c_{n,k}$. Then, one arrives at the flow of the effective potential as follows

$$\partial_t \big|_{\rho} \bar{V}_k(\bar{\rho}) = \sum_{n=1}^{N_v} \left(\partial_t c_{n,k} - d_{n,k} \eta_{\phi,k}(\bar{\rho}) \bar{\rho} \right) T_n(\bar{\rho}) \\ + \frac{1}{2} \left(\partial_t c_{0,k} - d_{0,k} \eta_{\phi,k}(\bar{\rho}) \bar{\rho} \right), \quad (141)$$

where the field dependence of the meson wave function renormalization $Z_{\phi,k}(\rho)$ as well as the meson anomalous dimension $\eta_{\phi,k}(\bar{\rho})$ is taken into account. Note that the coefficients $d_{n,k}$ are related to $c_{n,k}$ through a recursion relation as shown in [151]. The flow equations of the coefficients in Equation (140) are given by

$$\partial_t c_{m,k} = \frac{2}{N+1} \sum_{i=0}^N \left(\partial_t \big|_{\rho} \bar{V}_k(\bar{\rho}_i) \right) T_m(\bar{\rho}_i) + \frac{2}{N+1} \sum_{n=1}^{N_v} \sum_{i=0}^N d_{n,k} T_m(\bar{\rho}_i) T_n(\bar{\rho}_i) \eta_{\phi,k}(\bar{\rho}_i) \bar{\rho}_i + \frac{1}{N+1} d_{0,k} \sum_{i=0}^N T_m(\bar{\rho}_i) \eta_{\phi,k}(\bar{\rho}_i) \bar{\rho}_i , \qquad (142)$$

where the summation for *i* is performed on N + 1 zeros of the polynomial $T_{N+1}(\bar{\rho})$.

2. Quark-meson model of $N_f = 2 + 1$ flavors

The effective action for the $N_f = 2 + 1$ flavor QM model, see, e.g., [109, 110, 128, 140, 143, 147], reads

$$\Gamma_{k} = \int_{x} \left\{ Z_{q,k} \bar{q} \Big[\gamma_{\mu} \partial_{\mu} - \gamma_{0} (\hat{\mu} + igA_{0}) \Big] q + h_{k} \bar{q} \Sigma_{5} q \right.$$
$$\left. + Z_{\phi,k} \operatorname{tr}(\bar{D}_{\mu} \Sigma \cdot \bar{D}_{\mu} \Sigma^{\dagger}) + V_{\mathrm{glue}}(L,\bar{L}) + V_{k}(\rho_{1},\rho_{2}) \right.$$
$$\left. - c_{A} \xi - c_{l} \sigma_{l} - \frac{1}{\sqrt{2}} c_{s} \sigma_{s} \right\},$$
(143)

where the scalar and pseudoscalar mesonic fields of nonets are in the adjoint representation of the $U(N_f = 3)$ group, i.e.,

$$\Sigma = T^a(\sigma^a + i\pi^a), \quad a = 0, 1, ..., 8.$$
(144)

with $T^0 = 1/\sqrt{2N_f} \mathbb{1}_{N_f \times N_f}$ and $T^a = \lambda^a/2$ for a = 1, ..., 8. Here λ^a are the Gell-Mann matrices. The covariant derivative on the mesonic fields is given by

$$\bar{D}_{\mu}\Sigma = \partial_{\mu} + \delta_{\mu 0} \left[\hat{\mu}, \Sigma\right]. \tag{145}$$

where $[\hat{\mu}, \Sigma]$ denotes the commutator between the matrix of chemical potentials and the meson matrix in Equation (144). Note that although mesons do not carry the baryon chemical potential, they might have chemical potentials for the electric charge and the strangeness. The quark chemical potentials are related to those of conserved charges through the relations as follows

$$\mu_u = \frac{1}{3}\mu_B + \frac{2}{3}\mu_Q \,, \tag{146}$$

$$\mu_d = \frac{1}{3}\mu_B - \frac{1}{3}\mu_Q \,, \tag{147}$$

$$\mu_s = \frac{1}{3}\mu_B - \frac{1}{3}\mu_Q - \mu_S \,. \tag{148}$$

For the Yukawa coupling, one has

$$\Sigma_5 = T^a (\sigma^a + i\gamma_5 \pi^a). \tag{149}$$

In contradistinction to the two-flavor case, the effective potential in Equation (143) is a function of two chiral invariants, to wit,

$$\rho_1 = \operatorname{tr}(\Sigma \cdot \Sigma^{\dagger}), \qquad (150)$$

$$\rho_2 = \operatorname{tr}\left(\Sigma \cdot \Sigma^{\dagger} - \frac{1}{3} \rho_1 \,\mathbb{1}_{3 \times 3}\right)^2. \tag{151}$$

which are both invariant not only under $SU_A(3)$ but also $U_A(1)$. On the EoM these two invariants read

$$\left. \rho_1 \right|_{\text{EoM}} = \frac{1}{2} (\sigma_l^2 + \sigma_s^2) \,,$$
(152)

$$\rho_2 \big|_{\text{EoM}} = \frac{1}{24} (\sigma_l^2 - 2\sigma_s^2)^2 \,, \tag{153}$$

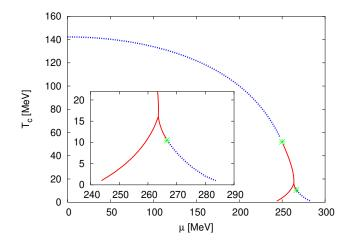


FIG. 13. Phase diagram of the $N_f = 2$ flavor QM model in the chiral limit in the plane of the temperature and quark chemical potential obtained with discretization of the potential on a grid in [97]. The plot is adopted from [97].

where the light and strange fields are related to the zeroth and eighth components in Equation (144) through the relation as follows

$$\begin{pmatrix} \phi_l \\ \phi_s \end{pmatrix} = \frac{1}{\sqrt{3}} \begin{pmatrix} 1 & \sqrt{2} \\ -\sqrt{2} & 1 \end{pmatrix} \begin{pmatrix} \phi_8 \\ \phi_0 \end{pmatrix} .$$
(154)

The term of Kobayashi-Maskawa-'t Hooft determinant in Equation (143) preserves $SU_A(3)$ while breaks $U_A(1)$ with

$$\xi = \det(\Sigma) + \det(\Sigma^{\dagger}), \qquad (155)$$

and the breaking strength is described by the coefficient c_A . The light and strange quark masses read

$$m_{l,k} = \frac{h_k}{2} \sigma_l, \qquad m_{s,k} = \frac{h_k}{\sqrt{2}} \sigma_s \,, \tag{156}$$

and the pion and kaon decay constants are given by

$$f_{\pi} = \sigma_l, \quad f_K = \frac{\sigma_l + \sqrt{2}\,\sigma_s}{2}\,, \tag{157}$$

where σ_l and σ_s are on their respective equations of motion. For more discussions about the flow equations in the $N_f = 2 + 1$ flavor QM model, see the aforementioned references in this section.

3. Phase structure

In Figure 13 the phase diagram of the $N_f = 2$ flavor QM model in the chiral limit obtained in [97] is shown. In order to investigate the phase structure, especially in the regime of large chemical potential, the global information of the effective potential in Equation (124) is indispensable. Thus, the potential is discretized on a grid to resolve the flow equation, and see [97] for more details. One

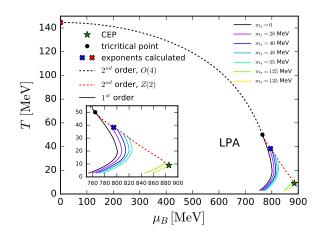


FIG. 14. Phase diagram of the $N_f = 2$ flavor QM model in the $T - \mu_B$ plane obtained with the Chebyshev expansion of the potential in [151]. The plot is adopted from [151].

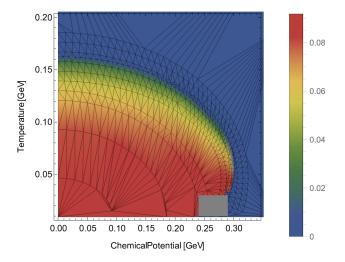


FIG. 15. Phase diagram of the $N_f = 2$ flavor QM model in the $T - \mu_q$ plane obtained with a discontinuous Galerkin method in [157], where the color stands for the value of the order parameter. The plot is adopted from [157].

can see that in the region of small chemical potentials, there is a second-order chiral phase transition denoted by the blue dashed line. With the decrease of the temperature, the second-order phase transition is changed into the first-order one at the tricritical point denoted by a green asterisk. The red solid lines stand for the first-order phase transition. Moreover, with the further decrease of the temperature, one observes that the firstorder phase transition splits into two phase transition lines, one of which even evolves again into the secondorder phase transition at high chemical potentials. Note that the first-order phase transition line backbends at high chemical potentials [135].

In Figure 14 the phase diagram of the $N_f = 2$ flavor

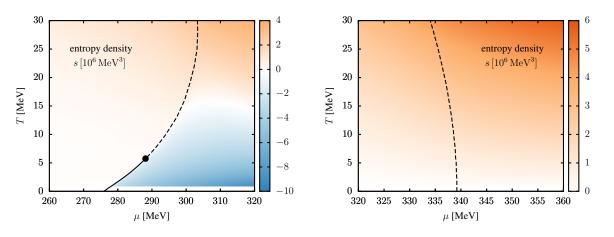


FIG. 16. Entropy density for the 3d flat regulator (left panel) and 3d mass-like regulator (right panel) close to the zero temperature chiral phase boundary obtained in the QM model in LPA [159], where the solid and dashed lines denote the first-order phase transition and the crossover, respectively, and the black dot stands for the CEP. The blue region shows a negative entropy density. The plots are adopted from [159].

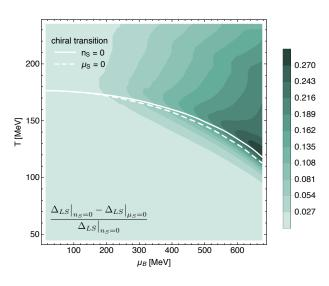


FIG. 17. Phase diagram of the $N_f = 2 + 1$ flavor QM model in the $T - \mu_B$ plane obtained in [140], where the phase boundaries in the regime of crossover for the two cases: $\mu_S = 0$ and the strangeness neutrality $n_S = 0$ are compared. The color stands for the relative error of the reduced condensate (see Section IV E) for the two cases. The plot is adopted from [140].

QM model obtained with the Chebyshev expansion in [151] is shown. The black dashed line denotes the O(4) second-order phase transition in the chiral limit, and the black dot stands for the tricritical point. The back solid line is the first-order phase transition in the chiral limit, where the splitting at large baryon chemical potential as shown in Figure 13 is not shown explicitly here, and only the left branch is depicted. The solid lines of different colors in Figure 14 correspond to different strengths of the explicit chiral symmetry breaking, i.e., different pion masses, and their end points, that is, the critical end points (CEP) comprise a Z(2) second-order phase transition.

sition line, which is denoted by the red dashed line.

As we have mentioned above, the first-order phase transition line backbends at large chemical potential. It is conjectured that this artifact might arise from the defect that the discontinuity for the potential at high baryon chemical potential is not well dealt with within the grid or pseudo-spectral methods. Recently, a discontinuous Galerkin method has been developed to resolve the flow equation of the effective potential [156, 157], and the relevant result for the two-flavor phase diagram is shown in Figure 15 [157]. Within this approach, the formation and propagation of shocks are allowed, and see [156, 157] for a detailed discussion.

However, very recently another research in [159] finds that the back-bending behavior of the chiral phase boundary at large chemical potential has another different origin. It is found that the appearance of the back-bending behavior depends on the employed regulator [159]. In Figure 16 results of the chiral phase boundary and the entropy density obtained with two different regulators are compared. The left panel corresponds to the usually used 3d flat or optimized regulator, cf. Equation (12) and Equation (88), and the right is obtained with a 3d mass-like regulator, see [159] for more details. The same truncation, i.e., the LPA approximation, is used in both calculations. It is observed that the usually used flat (Litim) regulator results in a back-bending of the chiral phase line at large chemical potential, which is also accompanied by a region of negative entropy density in the chirally symmetric phase, as shown by the blue area in the left panel of Figure 16. On the contrary, in the right panel one finds that the chiral phase line shows no back-bending behavior and the entropy density stays positive if a mass-like regulator is used. See [159] for a more detailed discussion.

In heavy-ion collisions since the incident nuclei do not carry the strangeness, the produced QCD matter af-

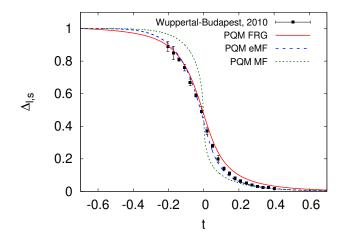


FIG. 18. Reduced chiral condensate as a function of the reduced temperature in the $N_f = 2 + 1$ flavor QM model obtained in [110]. The fRG result (red solid line) is compared with the lattice result [160] as well as the mean-field ones. The plot is adopted from [110].

ter collisions is of strangeness neutrality, that is, the strangeness density n_S is vanishing. Usually, the condition of strangeness neutrality requires that the chemical potential of strangeness μ_S in Equation (148) is nonvanishing with $\mu_B \neq 0$ [140, 141]. The influence of the strangeness neutrality on the phase boundary is investigated in [140], which is presented in Figure 17. One can see in comparison to the case of $\mu_S = 0$, the phase boundary moves up slightly due to the strangeness neutrality. In another words, the curvature of the phase boundary is decreased a bit by the condition of strangeness neutrality, and see Section IV F for more discussions about the curvature of phase boundary.

4. Equation of state

From the effective action in Equation (122) or Equation (143), one is able to obtain the thermodynamic potential density, as follows

$$\Omega[T,\mu] = \frac{T}{V} \left(\Gamma_{k=0}[\Phi_{\rm EoM}] \Big|_{T,\mu} - \Gamma_{k=0}[\Phi_{\rm EoM}] \Big|_{T=\mu=0} \right),$$
(158)

where Φ_{EoM} denotes the fields on the equations of motion. Then the pressure and the entropy density read

$$p = -\Omega[T,\mu], \qquad (159)$$

and

$$s = \frac{\partial p}{\partial T} \,. \tag{160}$$

Moreover, the trace anomaly that is also called as the interaction measure is given by

$$\Delta = \epsilon - 3p, \qquad (161)$$

where the energy density reads

$$\epsilon = -p + Ts + \sum_{f=u,d,s} \mu_f n_f , \qquad (162)$$

with the number density for quark of flavor f

$$n_f = \frac{\partial p}{\partial \mu_f} \,. \tag{163}$$

In Figure 18 the reduced condensate, cf. Equation (232) and the relevant discussions in Section IVE, is shown as a function of the reduced temperature t = $(T - T_{\rm pc})/T_{\rm pc}$ obtained in [110], where $T_{\rm pc}$ denotes the pseudocritical temperature for the chiral crossover. The fRG calculations are in agreement with the lattice simulations [160]. Furthermore, the mean-field results are also presented for comparison, where those labelled with "eMF" and "MF" are obtained by taking into account or not the fermionic vacuum loop contribution in the calculations, respectively, and see, e.g., [104] for more discussions. In Figure 19 the pressure and the trace anomaly in the $N_f = 2 + 1$ flavor QM model obtained in [110] are shown as functions of the reduced temperature. The fRG results are compared with the lattice results [161, 162], and it is observed that the fRG results are consistent with the lattice results from the Wuppertal-Budapest collaboration (WB), except that the trace anomaly from fRG is a bit larger than that from WB in the regime of high temperature with $t \gtrsim 0.3$. Moreover, the mean-field results as well as those including a contribution of the thermal pion gas, are also presented for comparison.

The equations of state in Figure 19 are obtained in fRG within the local potential approximation (LPA), where the RG-scale dependence only enters the effective potential in Equation (122). The equations of state are also calculated beyond the LPA approximation in [118]. The relevant results are presented in Figure 20. In the calculations the wave function renormalizations for the mesons and quarks, and the RG scale dependence of the Yukawa coupling are taken into account. In Figure 20 the results beyond LPA are in comparison to the lattice and LPA results. One can see that the trace anomaly is decreased a bit beyond LPA in the regime of $T \gtrsim 1.1T_c$. In Figure 21 the influence of the strangeness neutrality on the isentropes is presented obtained in [140]. It is found that, in comparison to the case of $\mu_S = 0$, the isentropes with $n_S = 0$ move towards the r.h.s. a bit, and their turning around in the regime of crossover becomes more abruptly. Moreover, isentropes obtained from the Taylor expansion and the grid method for the effective potential are compared, and consistent results are found [163].

Note that calculations of the equations of state at high baryon densities within the fRG approach have also made progress recently, see, e.g., [89, 164, 165], and the obtained EoS has been employed to study the phenomenology of compact stars [164, 165].

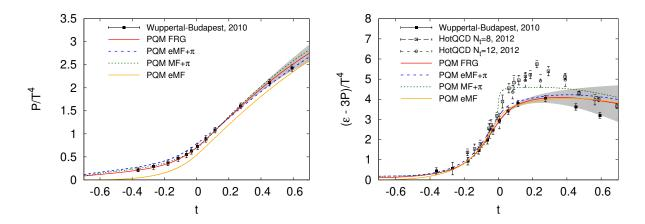


FIG. 19. Pressure (left panel) and trace anomaly (right panel) as functions of the reduced temperature in the $N_f = 2 + 1$ flavor QM model obtained in [110]. The fRG results are in comparison to the lattice [161, 162] and mean-field results. The plots are adopted from [110].

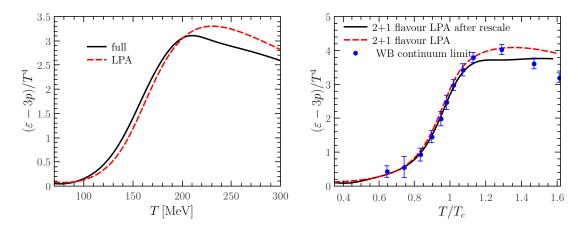


FIG. 20. Left panel: Trace anomaly of the $N_f = 2$ QM model as a function of the temperature. Here the LPA result is compared with that beyond LPA, denoted by "full", in which the wave function renormalizations for the mesons and quarks, the RG scale dependence of the Yukawa coupling are taken into account. Right panel: Trace anomaly of the $N_f = 2 + 1$ QM model obtained beyond LPA (labelled with "LPA after rescale") as a function of the temperature, in comparison to the LPA result [110] and the lattice result from Wuppertal-Budapest collaboration [162]. Plots are adopted from [118].

5. Baryon number fluctuations

Differentiating the pressure in Equation (159) with respect to the baryon chemical potential n times, one is led to the n-th order generalized susceptibility of the baryon number, i.e.,

$$\chi_n^B = \frac{\partial^n}{\partial (\mu_B/T)^n} \frac{p}{T^4} , \qquad (164)$$

which is also related to the n-th order cumulant of the net baryon number distributions, that is,

$$\langle (\delta N_B)^n \rangle = \sum_{N_B = -\infty}^{\infty} (\delta N_B)^n P(N_B).$$
 (165)

with $\delta N_B = N_B - \langle N_B \rangle$. Here $P(N_B)$ denotes the probability distribution of the net baryon number, which can

be calculated theoretically from the canonical ensemble with an imaginary chemical potential, and see, e.g., [115, 142] for a detailed discussion. In experimental measurements, since neutrons are difficult to detect, the net proton number distribution is measured, as a proxy for the net baryon number distribution, and see, e.g., [22] for more details. Evidently, $\langle N_B \rangle$ is the ensemble average of the net baryon number.

The relations between the generalized susceptibilities in Equation (164) and the cumulants in Equation (165)for the lowest four orders read

$$\chi_1^B = \frac{1}{VT^3} \left\langle N_B \right\rangle \,, \tag{166}$$

$$\chi_2^B = \frac{1}{VT^3} \left\langle (\delta N_B)^2 \right\rangle \,, \tag{167}$$

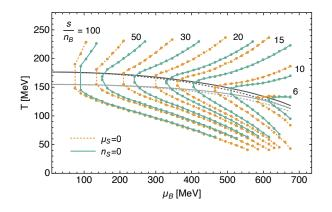


FIG. 21. Isentropes for different ratios of s/n_B in the phase diagram in the $N_f = 2+1$ flavor QM model obtained in [140]. Two cases with $\mu_S = 0$ and the strangeness neutrality $n_S = 0$ are compared. The black and gray lines stand for the chiral and deconfinement crossover lines, respectively. The plot is adopted from [140].

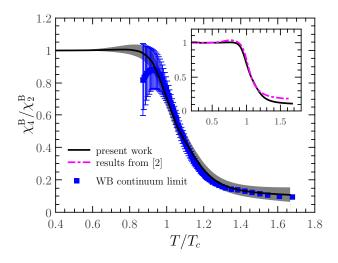


FIG. 22. Kurtosis of the baryon number distributions as a function of the temperature obtained within the fRG approach to LEFTs [127]. In the calculations the frequency dependence for the quark wave function renormalization is taken into account, and the relevant results (black solid line) are compared with those without the frequency dependence (pink dashed line) in [119]. The continuum-extrapolated lattice results from the Wuppertal-Budapest collaboration [6] are also presented for comparison. The plot is adopted from [127].

$$\chi_3^B = \frac{1}{VT^3} \left\langle (\delta N_B)^3 \right\rangle \,, \tag{168}$$

$$\chi_4^B = \frac{1}{VT^3} \left(\left\langle (\delta N_B)^4 \right\rangle - 3 \left\langle (\delta N_B)^2 \right\rangle^2 \right), \qquad (169)$$

which leaves us with the experimental observables as

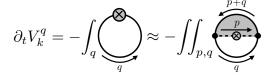


FIG. 23. Schematic diagram of the frequency dependence of the quark anomalous dimension to the flow equation of the effective potential. The gray area stands for the contribution of the quark anomalous dimension, where a summation for the quark external frequency has been done. The plot is adopted from [127].

follows

$$M = VT^{3}\chi_{1}^{\mathrm{B}}, \qquad \sigma^{2} = VT^{3}\chi_{2}^{\mathrm{B}},$$
$$S = \frac{\chi_{3}^{\mathrm{B}}}{\chi_{2}^{\mathrm{B}}\sigma}, \qquad \kappa = \frac{\chi_{4}^{\mathrm{B}}}{\chi_{2}^{\mathrm{B}}\sigma^{2}}.$$
(170)

Here M, σ^2 , S, κ stand for the mean value, the variance, the skewness, and the kurtosis of the net baryon or proton number distributions. In the same way, calculations can also be extended to the hyper-order baryon number fluctuations, i.e., $\chi^B_{n>4}$ [104, 150, 166–168]. The relations between the hyper-order susceptibilities and the cumulants are given by [150]

$$\chi_{5}^{B} = \frac{1}{VT^{3}} \left(\left\langle (\delta N_{B})^{5} \right\rangle - 10 \left\langle (\delta N_{B})^{2} \right\rangle \left\langle (\delta N_{B})^{3} \right\rangle \right), \quad (171)$$
$$\chi_{6}^{B} = \frac{1}{VT^{3}} \left(\left\langle (\delta N_{B})^{6} \right\rangle - 15 \left\langle (\delta N_{B})^{4} \right\rangle \left\langle (\delta N_{B})^{2} \right\rangle - 10 \left\langle (\delta N_{B})^{3} \right\rangle^{2} + 30 \left\langle (\delta N_{B})^{2} \right\rangle^{3} \right), \quad (172)$$
$$\chi_{7}^{B} = \frac{1}{VT^{3}} \left(\left\langle (\delta N_{B})^{7} \right\rangle - 21 \left\langle (\delta N_{B})^{5} \right\rangle \left\langle (\delta N_{B})^{2} \right\rangle$$

$$-35 \langle (\delta N_B)^4 \rangle \langle (\delta N_B)^3 \rangle + 210 \langle (\delta N_B)^3 \rangle \langle (\delta N_B)^2 \rangle^2 \Big), \qquad (173)$$

$$\chi_8^B = \frac{1}{VT^3} \Big(\langle (\delta N_B)^8 \rangle - 28 \langle (\delta N_B)^6 \rangle \langle (\delta N_B)^2 \rangle - 56 \langle (\delta N_B)^5 \rangle \langle (\delta N_B)^3 \rangle - 35 \langle (\delta N_B)^4 \rangle^2 + 420 \langle (\delta N_B)^4 \rangle \langle (\delta N_B)^2 \rangle^2 + 560 \langle (\delta N_B)^3 \rangle^2 \langle (\delta N_B)^2 \rangle - 630 \langle (\delta N_B)^2 \rangle^4 \Big).$$
(174)

It is more convenient to adopt the ratio between two susceptibilities of different orders, say

$$R^B_{nm} = \frac{\chi^B_n}{\chi^B_m}, \qquad (175)$$

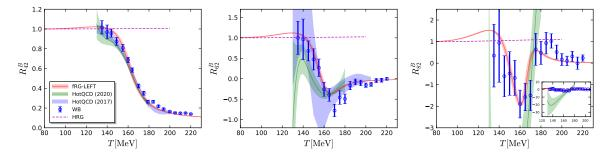


FIG. 24. Baryon number fluctuations R_{42}^B (left panel), R_{62}^B (middle panel), and R_{82}^B (right panel) as functions of the temperature at $\mu_B = 0$, obtained within the fRG approach to a QCD-assisted LEFT in [150]. The fRG results are compared with lattice results from the HotQCD collaboration [9, 10, 15] and the Wuppertal-Budapest collaboration [11]. The inlay in the right panel shows the zoomed-out view of R_{82}^B . The plots are adopted from [150].

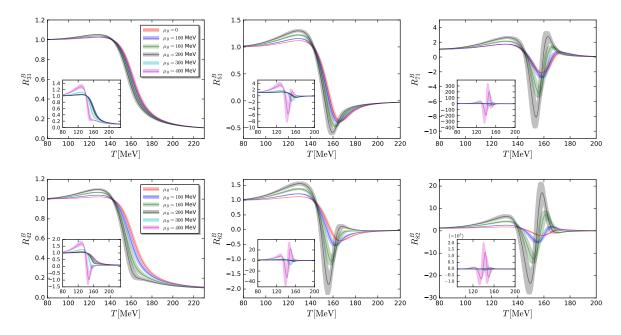


FIG. 25. Baryon number fluctuations R_{31}^B (top-left), R_{42}^B (bottom-left), R_{51}^B (top-middle), R_{62}^B (bottom-middle), R_{71}^B (top-right) and R_{82}^B (bottom-right) as functions of the temperature with several different values of the baryon chemical potential, obtained within the fRG approach to a QCD-assisted LEFT in [150]. The inlays in each plot show the zoomed-out views. The plots are adopted from [150].

where the explicit volume dependence is removed. The baryon number fluctuations as well as fluctuations of other conserved charges, e.g., the electric charge and the strangeness, and correlations among these conserved charges, have been widely studied in literatures. For lattice simulations, see, e.g., [5–7, 9–11, 15]. Investigations of fluctuations and correlations within the fRG approach to LEFTs can be found in, e.g., [99, 101, 118, 119, 127, 138, 140, 141, 143, 147, 150, 168, 169], and within the mean-field approximations in, e.g., [104, 167, 170–172]. For the relevant studies from Dyson-Schwinger Equations, see, e.g., [173, 174]. Remarkably, recently QCDassisted LEFTs with the fRG approach have been developed and used to study the skewness and kurtosis of the baryon number distributions [118, 119, 127], the baryonstrangeness correlations [140, 141], and the hyper-order baryon number fluctuations [150].

In Figure 22 the kurtosis of the baryon number distributions is shown as a function of the temperature at vanishing chemical potential. In the calculations the frequency dependence of the quark wave function renormalization is taken into account [127], whose contribution to the flow of the effective potential is shown schematically in Figure 23. It is found that a summation for the quark external frequency is indispensable to the Silver Blaze property at finite chemical potential, see [127] for a more detailed discussion. From Figure 22, one can see that the summation for the external frequency of the quark

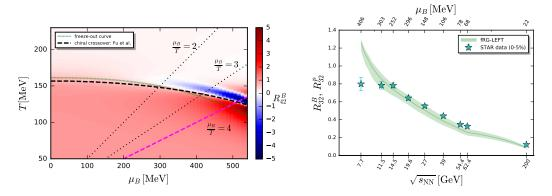


FIG. 26. Left panel: kurtosis of the baryon number distributions $R_{42}^B(T,\mu_B)$ in the phase diagram, obtained within the fRG approach to a QCD-assisted LEFT in [150]. The black dashed line stands for the chiral phase boundary in the crossover regime obtained from QCD calculations [18]. The green dotted line denotes the chemical freeze-out curve. Right panel: Skewness of the baryon number distributions as a function of the collision energy, obtained within the fRG approach to a QCD-assisted LEFT in [150]. The fRG results are compared with the experimental measurements of the skewness of the net-proton number distributions R_{32}^p with centrality 0-5% [42]. The plots are adopted from [150].

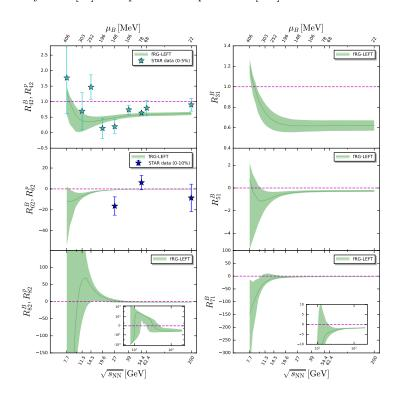


FIG. 27. Baryon number fluctuations R_{42}^B (top-left), R_{62}^B (middle-left), R_{82}^B (bottom-left), R_{31}^B (top-right), R_{51}^B (middle-right), R_{71}^B (bottom-right) as functions of the collision energy, obtained within the fRG approach to a QCD-assisted LEFT in [150]. Experimental data of the kurtosis of the net-proton number distributions R_{42}^p with centrality 0-5% [42], and the sixth-order cumulant R_{62}^p with centrality 0-10% [43] are presented for comparison. The plots are adopted from [150].

wave function renormalization improves the agreement between the fRG results and the lattice ones.

In Figure 24 the fourth-, sixth-, and eighth-order baryon number fluctuations divided by the quadratic one are shown as functions of the temperature at vanishing baryon chemical potential. The fRG results [150] are compared with lattice results from the HotQCD collaboration [9, 10, 15] and the Wuppertal-Budapest collaboration (WB) [11]. It is observed that the fRG results are in quantitative, qualitative agreement with the WB and HotQCD results, respectively. In Figure 25 the baryon number fluctuations of different orders, R_{31}^B , R_{42}^B , R_{51}^B , R_{62}^B , R_{71}^B and R_{82}^B , are shown as functions of the temperature with several different values of the baryon chemical potential from 0 to 400 MeV. One finds that the dependence of fluctuations on the temperature oscillates

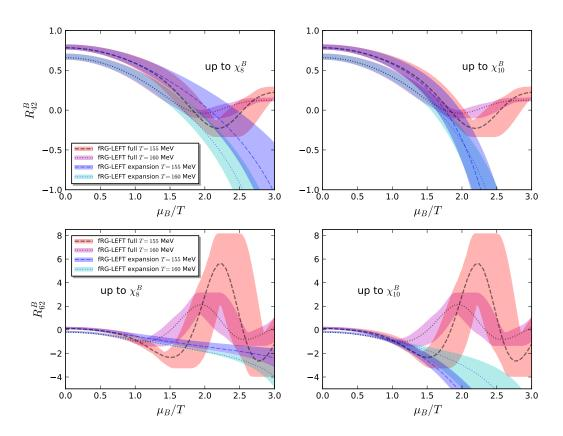


FIG. 28. Full results of the baryon number fluctuations R_{42}^B (upper panels) and R_{62}^B (lower panels) as functions of μ_B/T with two fixed values of the temperature, in comparison to the results of Taylor expansion up to order of $\chi_8^B(0)$ (left panels) and $\chi_{10}^B(0)$ (right panels). Both results are obtained within the fRG approach to a QCD-assisted LEFT in [150]. The plots are adopted from [150].

more pronouncedly with the increasing order of cumulants. Moreover, with the increase of the baryon chemical potential the chiral crossover grows sharper, which leads to the increase of the magnitude of fluctuations significantly.

In the left panel of Figure 26 the kurtosis of the baryon number distributions is depicted in the phase diagram [150]. The black dashed line denotes the chiral phase boundary in the crossover regime. The green dotted line stands for the chemical freeze-out curve obtained from the STAR freeze-out data [175], see [150] for a more detailed discussion. One can see that there is narrow blue area near the phase boundary with $\mu_B \gtrsim 300$ MeV, which indicates that the kurtosis becomes negative in this area. Moreover, it is found that with the increase of the baryon chemical potential, the freeze-out curve moves towards the blue area firstly, and then deviates from it a bit at large baryon chemical potential. The skewness of the baryon number distributions as a function of the collision energy calculated in the fRG approach is presented in the right panel of Figure 26 [150], which is in comparison to the STAR data of the skewness of the net-proton number distributions R^p_{32} with centrality 0-5% [176]. It is found that the fRG results are in good agreement with the

experimental data except the two lowest energy points, which is attributed to the fact that other effects, e.g., volume fluctuations [177–179], the global baryon number conservation [180–182], become important when the beam collision energy is low.

In Figure 27 baryon number fluctuations R_{42}^B , R_{62}^B , R_{82}^B , R_{31}^B , R_{51}^B , and R_{71}^B are shown as functions of the collision energy obtained within the fRG approach [150], where the chemical freeze-out curve obtained from STAR data as shown in the left panel of Figure 26 is used. The fRG results are compared with experimental data of the kurtosis of the net-proton number distributions R_{42}^p with centrality 0-5% [42], and the sixth-order cumulant R_{62}^p with centrality 0-10% [43]. A non-monotonic dependence of the kurtosis R_{42}^B on the collision energy is also observed in the fRG calculations, which is consistent with the experimental measurements of R_{42}^p . Moreover, it is found that this non-monotonicity arises from the increasingly sharp crossover with the decrease of the collision energy, which is also reflected in the heat map of the kurtosis in the phase diagram in the left panel of Figure 26. The fRG results of R_{62}^B are also qualitatively consistent with the experimental data of R_{62}^p .

In Figure 28 the full results of the baryon number fluc-

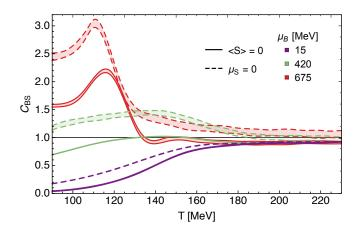


FIG. 29. Correlation between the baryon number and the strangeness C_{BS} as a function of the temperature with several different values of the baryon chemical potential, obtained within the fRG approach in [141]. Two cases with $\mu_S = 0$ (dashed lines) and the strangeness neutrality $n_S = 0$ (solid lines) are compared. The plot is adopted from [141].

tuations R_{42}^B and R_{62}^B are compared with those of Taylor expansion for the baryon chemical potential up to the eighth and tenth orders, which can be used to investigate the convergence properties of the Taylor expansion for the baryon chemical potential. For the two values of the temperature, T = 155 MeV and 160 MeV, it is found that the full results deviate from those of Taylor expansion significantly with $\mu_B/T \gtrsim 1.2 \sim 1.5$. The oscillating behavior of the full results at large baryon chemical potential is not captured by the Taylor expansion, which hints that the convergence radius of the Taylor expansion for the baryon chemical potential might be restricted by some singularity, e.g., the Yang–Lee edge singularity, and see, e.g., [183–186] for more discussions.

We close this subsection with a discussion about the correlation between the baryon number and the strangeness, i.e.,

$$C_{BS} = -3\frac{\chi_{11}^{BS}}{\chi_2^S}, \qquad (176)$$

which is calculated within the fRG approach in [141]. There, the influence of the strangeness neutrality on C_{BS} is investigated, and the relevant results are presented in Figure 29. One can see that the correlation between the baryon number and the strangeness is suppressed by the condition of the strangeness neutrality.

6. Critical exponents

According the scaling argument, when a system is in the critical regime, its thermodynamic potential density can be decomposed into a sum of a singular and a regular

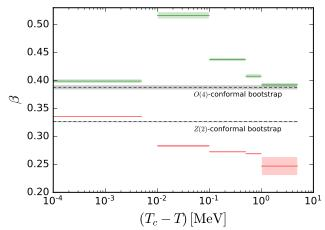


FIG. 30. Critical exponent β for the 3*d* O(4) (green lines) and Z(2) (red lines) symmetry universality classes extracted from different ranges of the temperature, obtained within the fRG approach in [151]. The conformal bootstrap results (gray dashed lines) [195, 196] are also presented for comparison. The plot is adopted from [151].

part [66], viz.,

$$\Omega(t,h) = f_s(t,h) + f_{\rm reg}(t,h), \qquad (177)$$

whereof, the singular part satisfies the scaling relation to the leading order as follows

$$f_s(t,h) = \ell^{-d} f_s(t\,\ell^{y_t},\,h\,\ell^{y_h})\,,\tag{178}$$

with a dimensionless rescaling factor ℓ and the spacial dimension d. In Eqs. (177) and (178) t and h stand for the reduced temperature and magnetic field, respectively. They are given by

$$t = \frac{T - T_c}{T_0}, \qquad h = \frac{c}{c_0},$$
 (179)

where T_c is the critical temperature in the chiral limit, and T_0 and c_0 are some normalization values for the temperature T and the strength of the explicit chiral symmetry breaking c as shown in Equation (122), respectively. In the following, the order parameter will be denoted as the magnetization density, and c as the magnetic field strength, i.e.,

$$M \equiv \sigma \,, \qquad H \equiv c \,. \tag{180}$$

The scaling relation in Equation (178) leaves us with a set of scaling relations for various critical exponents, cf.[66, 190], such as,

$$y_{t} = \frac{1}{\nu}, \quad y_{h} = \frac{\beta\delta}{\nu}, \quad \beta = \frac{\nu}{2}(d-2+\eta), \quad \gamma = \beta(\delta-1),$$

$$\gamma = (2-\eta)\nu, \quad \delta = \frac{d+2-\eta}{d-2+\eta}, \quad \nu d = \beta(1+\delta).$$

(181)

	Method	β	δ	γ	ν	$ u_c $	η
O(4) QM LPA [151]	fRG Chebyshev	0.3989(41)	4.975(57)	1.5458(68)	0.7878(25)	0.3982(17)	0
O(4) QM LPA' [151]	fRG Chebyshev	0.3832(31)	4.859(37)	1.4765(76)	0.7475(27)	0.4056(19)	$0.0252(91)^*$
Z(2) QM LPA [151]	fRG Chebyshev	0.3352(12)	4.941(22)	1.3313(96)	0.6635(17)	0.4007(45)	0
Z(2) QM LPA' [151]	fRG Chebyshev	0.3259(01)	4.808(14)	1.2362(77)	0.6305(23)	0.4021(43)	$0.0337(38)^*$
O(4) scalar theories [187]	fRG Taylor	0.409	4.80^{*}	1.556	0.791		0.034
O(4) KT phase transition [188]	fRG Taylor	0.387^{*}	4.73*		0.739		0.047
Z(2) KT phase transition [188]	fRG Taylor				0.6307		0.0467
O(4) scalar theories [189]	fRG Taylor	0.4022^{*}	5.00^{*}		0.8043		
O(4) scalar theories LPA[190]	fRG Taylor	0.4030(30)	4.973(30)		0.8053(60)		
O(4) QM LPA [191]	fRG Taylor	0.402	4.818	1.575	0.787	0.396	
O(4) scalar theories [192]	fRG Grid	0.40	4.79		0.78		0.037
Z(2) scalar theories [192]	fRG Grid	0.32	4.75		0.64		0.044
O(4) scalar theories [193]	fRG DE $\mathcal{O}(\partial^4)$				0.7478(9)		0.0360(12)
Z(2) scalar theories [193, 194]	fRG DE $\mathcal{O}(\partial^6)$				0.63012(5)		0.0361(3)
O(4) CFTs [195]	conformal bootstrap				0.7472(87)		0.0378(32)
Z(2) CFTs [196]	conformal bootstrap				0.629971(4)		0.0362978(20)
O(4) spin model [197]	Monte Carlo	0.3836(46)	4.851(22)	1.477(18)	0.7479(90)	0.4019(71)*	$0.025(24)^*$
$Z(2) \ d = 3 \text{ expansion } [198]$	summed perturbation	0.3258(14)	4.805(17)*	1.2396(13)	0.6304(13)	0.4027(23)	0.0335(25)
Mean Field		1/2	3	1	1/2	1/3	0

TABLE II. Comparison of the critical exponents for the 3d O(4) and Z(2) symmetry universality classes from different approaches. The values with an asterisk are derived from the scaling relations in Equation (181). The table is adopted from [151].

The critical behavior of the order parameter is described by the critical exponents β and δ , which read

$$M(t, h = 0) \sim (-t)^{\beta}$$
, (182)

with t < 0, and

$$M(t=0,h) \sim h^{1/\delta}$$
. (183)

Moreover, one has the susceptibility of the order parameter χ and the correlation length ξ , which scale as

 $\chi \sim |t|^{-\gamma}$, and $\xi \sim |t|^{-\nu}$. (184)

Recently, the pseudo-spectral method of the Chebyshev expansion for the effective potential has been used to calculate the critical exponents [151]. In the $N_f = 2$ QM model within the fRG approach, the critical exponents for the 3d O(4) and Z(2) symmetry universality classes, which correspond to the black dashed O(4) phase transition line and the red dashed Z(2) phase transition line as shown in Figure 14 respectively, are calculated with the Chebyshev expansion of the effective potential. Both the LPA and LPA' approximations are used in the calculations. In the LPA' approximation a field-dependent mesonic wave function renormalization is taken into account. The relevant results are show in Table II, which are also compared with results of critical exponents from other approaches, e.g., Taylor expansion of the effective potential [187–191] and the grid method [192] within the fRG approach, the derivative expansions (DE) up to orders of $\mathcal{O}(\partial^4)$ and $\mathcal{O}(\partial^6)$ with the fRG approach [193, 194], the conformal bootstrap for the 3*d* conformal field theories (CFTs) [195, 196], Monte Carlo simulations [197], and the d = 3 perturbation expansion [198]. In the mean time, the mean-field values of the critical exponents are also shown in the last line of Table II.

In Figure 30 the critical exponent β for the 3d O(4)and Z(2) symmetry universality classes extracted from different ranges of the temperature is shown, which is obtained with the Chebyshev expansion for the effective potential in the fRG [151]. It is found that only when the temperature is very close to the critical temperature, say $|T-T_c| \leq 0.01$ MeV, the fRG results of both the O(4) and Z(2) symmetry universality classes are consistent with the conformal bootstrap results. This indicates that the size of the critical region is extremely small, far smaller than ~ 1 MeV. Similar estimates for the size of the critical region are also found in, e.g., [98, 190, 199, 200].

$$\partial_t \left(\underbrace{- \bullet \bullet \bullet} \right) = \tilde{\partial}_t \left(\underbrace{1}_2 \underbrace{- \bullet \bullet \bullet}_{- \bullet \bullet} + \underbrace{1}_2 \underbrace{- \bullet \bullet \bullet}_{- \bullet \bullet} \right)$$

$$\partial_t \left(\underbrace{- \bullet \bullet \bullet}_{- \bullet \bullet} \right) = \tilde{\partial}_t \left(\underbrace{- \bullet \bullet \bullet}_{- \bullet \bullet} + \underbrace{1}_2 \underbrace{- \bullet \bullet \bullet}_{- \bullet \bullet} + \underbrace{1}_2 \underbrace{- \bullet \bullet \bullet}_{- \bullet \bullet} \right)$$

FIG. 31. Diagrammatic representation of the flow equations for the inverse quark, gluon and meson propagators, respectively, where the dashed lines stand for the mesons and the dotted lines denote the ghost.

IV. QCD AT FINITE TEMPERATURE AND DENSITY

In this section we would like to present a brief review on recent progresses in studies of QCD at finite temperature and densities within the fRG approach to the first-principle QCD, which are mainly based on the work in [18, 62]. The relevant fRG flows at finite temperature and densities there have been developed from the counterparts in the vacuum in [59, 60]. Furthermore, these flows are also built upon the state-of-the-art quantitative fRG results for Yang-Mills theory in the vacuum [56] and at finite temperature [57], QCD in the vacuum [58, 61].

In the following we focus on the chiral phase transition. As mentioned above, the QCD phase transitions involve both the chiral phase transition and the confinementdeconfinement phase transition. In fact, related subjects of the deconfinement phase transition, such as the Wilson loop, the Polyakov loop, the flows of the effective action of a background gauge field, the relation between the confinement and correlation functions, etc., have been widely studied within the fRG approach to Yang-Mills theory and QCD. Significant progresses have been made in relevant studies, see [55] for a recent overview, and also e.g. [70, 108, 201–216].

A. Propagators and anomalous dimensions

The flow equations of inverse propagators are obtained by taking the second derivative of the Wetterich equation in Equation (80) with respect to respective fields. The resulting flow equations of the inverse quark, gluon and meson propagators are shown diagrammatically in Figure 31. Making appropriate projections for these flow equations, one is able to arrive at the flow of the wave function renormalization $Z_{\Phi,k}$ as shown in Equation (49) for a given field Φ , which includes nontrivial dispersion relation for the field, and is more conveniently reformulated as the anomalous dimension as follows

$$\eta_{\Phi,k} = -\frac{\partial_t Z_{\Phi,k}}{Z_{\Phi,k}} \,. \tag{185}$$

The quark two-point correlation function defined in Equation (84), see also Equation (A24), reads

$$\Gamma_{k}^{(2)\bar{q}q}(p) = -\left.\frac{\delta^{2}\Gamma_{k}[\Phi]}{\delta\bar{q}(-p)\delta q(p)}\right|_{\Phi=\Phi_{\rm EoM}}$$
$$= Z_{q,k}(p)i\gamma \cdot p + m_{q,k}(p), \qquad (186)$$

where Φ_{EoM} denotes the fields in Equation (62) on their respective equations of motion, that are vanishing except the σ field and the temporal gluon field A_0 . Note that the minus sign on the r.h.s. of Equation (186), while not appearing in Equation (A24), is due to the fact that the right derivative is used in Equation (A24). Moreover, the quark chemical potentials in Equation (48) have been assumed to be vanishing in Equation (186). Apparently, the quark wave function renormalization and mass are readily obtained by projecting Equation (186) onto the vector and scalar channels, respectively, which read

$$Z_{q,k}(p) = \frac{1}{4i} \frac{1}{p^2} \operatorname{tr} \left(\gamma \cdot p \, \Gamma_k^{(2)\bar{q}q}(p) \right)$$
$$m_{q,k}(p) = \frac{1}{4} \operatorname{tr} \left(\Gamma_k^{(2)\bar{q}q}(p) \right), \qquad (187)$$

where the trace runs only in the Dirac space. Neglecting the dependence of the quark wave function renormalization on the spacial momentum p, one arrives at the quark anomalous dimension as follows

$$\eta_{q,k}(p_0) = \frac{1}{4Z_{q,k}(p_0)} \times \operatorname{Re}\left[\frac{\partial}{\partial(|\boldsymbol{p}|^2)} \operatorname{tr}\left(i\boldsymbol{\gamma}\cdot\boldsymbol{p}\left(\partial_t\Gamma_k^{(2)\bar{q}q}(\boldsymbol{p})\right)\right)\right]_{\boldsymbol{p}=0},$$
(188)

where the computation is done at p = 0, and p_0 is a small, but nonvanishing frequency. The nontrivial choice of p_0 and the fact that the expression in the square bracket in Equation (188) is complex-valued at nonzero chemical potentials, are both related to constraints from the Silver-Blaze property for the correlation functions at finite chemical potentials, and see, e.g., [18, 119, 120, 127, 222] for more details. In Equation (188) Re denotes that the real part of the expression in the square bracket is adopted. Note that in Equation (188) the difference between the parts of the quark wave function renormalization longitudinal and transversal to the heat bath is ignored, where the projection is done on the spacial component, and thus the transversal anomalous dimension is used. The explicit expression of $\eta_{q,k}$ is given in Equation (C1). In the left panel of Figure 32, the quark wave function renormalization $Z_{q,k=0}(p_0, \boldsymbol{p}=0)$ is depicted as a function of the temperature with different values of the baryon chemical potential.

The mesonic two-point correlation functions, i.e., those

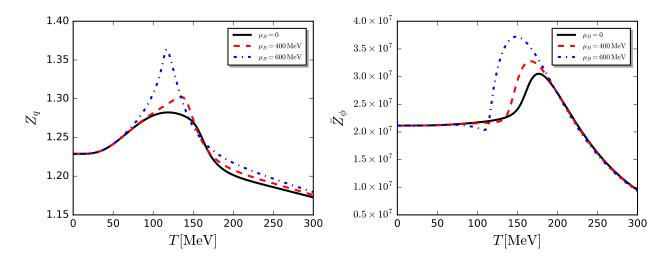


FIG. 32. Quark (left panel, Z_q) and mesonic (right panel, \overline{Z}_{ϕ}) wave function renormalizations of $N_f = 2+1$ flavor QCD obtained in the fRG with RG scale k = 0, as functions of the temperature with different values of the baryon chemical potential. The plot is adopted from [18].

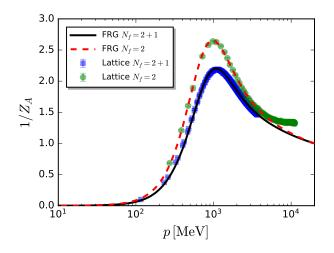


FIG. 33. Gluon dressing functions $1/Z_A(p)$ of $N_f = 2$ and $N_f = 2 + 1$ flavor QCD in the vacuum as functions of the momentum, where the fRG results are in comparison to lattice calculations of $N_f = 2$ flavors [217] and $N_f = 2 + 1$ flavors [218, 219]. The plot is adopted from [18].

 $\Gamma_k^{(2)\pi\pi}(p) = \frac{\delta^2 \Gamma_k[\Phi]}{\delta \pi_i(-p) \delta \pi_j(p)} \bigg|_{\Phi = \Phi_{\rm EoM}}$

 $= (Z_{\pi,k}(p)p^2 + m_{\pi,k}^2)\delta_{ij},$

of the π and σ fields, are given by

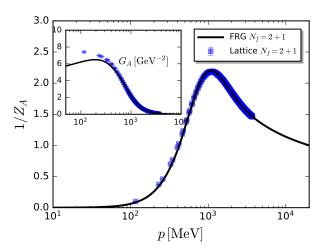


FIG. 34. Gluon dressing function $1/Z_A(p)$ and the gluon propagator $G_A = 1/[Z_A(p) p^2]$ (inlay) as functions of momenta for QCD of $N_f = 2 + 1$ flavors in the vacuum, where the fRG results denoted by the black lines are compared with the continuum extrapolated lattice results by the RBC/UKQCD collaboration, see e.g., [218–220]. For the fRG results the momentum dependence is given by $p^2 = k^2$. The plot is adopted from [18].

and

(189)

$$\Gamma_{k}^{(2)\sigma\sigma}(p) = \frac{\delta^{2}\Gamma_{k}[\Phi]}{\delta\sigma(-p)\delta\sigma(p)} \bigg|_{\Phi=\Phi_{\rm EoM}}$$
$$= Z_{\sigma,k}(p)p^{2} + m_{\sigma,k}^{2}, \qquad (190)$$

respectively, where the curvature masses of the mesons

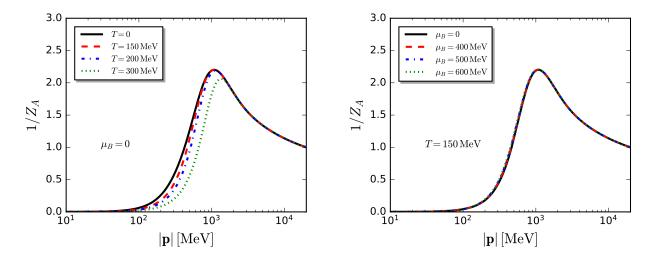


FIG. 35. Gluon dressing function $1/Z_A$ of the $N_f = 2 + 1$ QCD as a function of spatial momenta $|\mathbf{p}|$ with several different values of temperature (left panel) and baryon chemical potential (right panel), where the Matsubara frequency p_0 is chosen to be vanishing. The identification $\mathbf{p}^2 = k^2$ is used. The plot is adopted from [18].

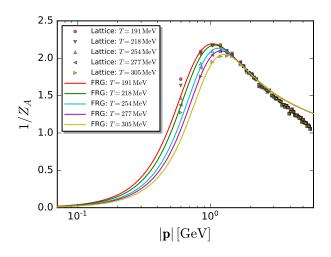


FIG. 36. Gluon dressing function $1/Z_A$ of $N_f = 2 + 1$ flavors as a function of spatial momenta $|\mathbf{p}|$ at several values of temperature obtained in fRG, which is also compared with the lattice results of $N_f = 2 + 1 + 1$ in [221]. The plot is adopted from [18].

read

$$m_{\pi,k}^2 = V'_k(\rho), \qquad m_{\sigma,k}^2 = V'_k(\rho) + 2\rho V_k^{(2)}(\rho).$$
 (191)

As same as the quark wave function renormalization, the thermal splitting of the mesonic wave function renormalization in parts longitudinal and transversal to the heat bath is neglected. Moreover, one has assumed a unique renormalization for both the pion and sigma fields, viz., $Z_{\phi,k} = Z_{\pi,k} = Z_{\sigma,k}$. The validity of these approximations have been verified seriously in [148]. The anomalous dimension of mesons at vanishing frequency $p_0 = 0$

and a finite spacial momentum p is given by

$$\eta_{\phi}(0, \boldsymbol{p}) = -\frac{\delta_{ij}}{3Z_{\phi}(0, \boldsymbol{p})} \frac{\partial_t \Gamma_{\pi_i \pi_j}^{(2)}(0, \boldsymbol{p}) - \partial_t \Gamma_{\pi_i \pi_j}^{(2)}(0, 0)}{\boldsymbol{p}^2},$$
(192)

Two cases are of special interest: One is the choice $p^2 = k^2$, i.e., $\eta_{\phi}(0, k)$, which captures the most momentum dependence of the mesonic two-point correlation functions, and thus is usually used in the r.h.s. of flow equations involving mesonic degrees of freedom, for more detailed discussions see [18]. The anomalous dimension $\eta_{\phi}(0, k)$ leaves us with the renormalization constant defined as follows

$$\frac{1}{\bar{Z}_{\phi,k}}\partial_t \bar{Z}_{\phi,k} \equiv -\eta_\phi(0,k), \quad \text{with} \quad \bar{Z}_{\phi,k=\Lambda} = 1.$$
(193)

In the right panel of Figure 32, $\bar{Z}_{\phi,k=0}$ is depicted as a function of the temperature with different values of the baryon chemical potentials. The other is the case $\boldsymbol{p} = 0$, and Equation (192) is reduced the equation as follows

$$\eta_{\phi}(0) = -\frac{1}{3Z_{\phi}(0)} \delta_{ij} \left[\frac{\partial}{\partial \boldsymbol{p}^2} \partial_t \Gamma^{(2)}_{\pi_i \pi_j} \right]_{\boldsymbol{p}=0} .$$
(194)

The related wave function renormalization $Z_{\phi,k}(0)$ is used to extract the renormalized meson mass as

$$\bar{m}_{\pi} = \frac{m_{\pi,k=0}}{\sqrt{Z_{\phi,k=0}(0)}}, \qquad \bar{m}_{\sigma} = \frac{m_{\sigma,k=0}}{\sqrt{Z_{\phi,k=0}(0)}}, \quad (195)$$

where \bar{m}_{π} and \bar{m}_{σ} are approximately equal to their pole masses, respectively. The explicit expressions for Equation (194) and Equation (192) are presented in Equation (C2) and Equation (C3), respectively. For the ghost anomalous dimension, one extracts it from the relation as follows

$$\eta_c = - \left. \frac{p \partial_p Z_{c,k=0}^{\text{QCD}}(p)}{Z_{c,k=0}^{\text{QCD}}(p)} \right|_{p=k}, \tag{196}$$

where $Z_{c,k=0}^{\text{QCD}}(p)$ denotes the momentum-dependent ghost wave function renormalization in QCD with $N_f = 2$ flavors in the vacuum obtained in [61]. Note that the ghost propagator is found to be very insensitive to the effects of finite temperature as well as the quark contributions for $N_f = 2$ and $N_f = 2 + 1$ flavors, see e.g. [57].

The gluon anomalous dimension is decomposed into a sum of three parts, as follows

$$\eta_A = \eta_{A,\text{vac}}^{\text{QCD}} + \Delta \eta_A^{\text{glue}} + \Delta \eta_A^q \,, \tag{197}$$

where the first term on the r.h.s. denotes the gluon anomalous dimension in the vacuum, and the other two terms stand for the medium contributions to the gluon anomalous dimension from the glue (gluons and ghosts) and quark loops, respectively. The vacuum contribution in Equation (197) is further expressed as

$$\eta_{A,\text{vac}}^{\text{QCD}} = \eta_{A,\text{vac}}^{\text{QCD}} \Big|_{N_f = 2} + \eta_{A,\text{vac}}^s \,, \tag{198}$$

where the two terms on the r.h.s. denote the contributions from the light quarks of $N_f = 2$ flavors and the strange quark. The former one is inferred from the gluon dressing function $Z_{A,k=0}^{\text{QCD}}(p)$ for the $N_f = 2$ flavor QCD in [61], which reads

$$\eta_{A,\text{vac}}^{\text{QCD}}\Big|_{N_f=2} = -\left.\frac{p\partial_p Z_{A,k=0}^{\text{QCD}}(p)}{Z_{A,k=0}^{\text{QCD}}(p)}\right|_{p=k}.$$
(199)

The explicit expressions of $\Delta \eta_A^q$ in Equation (197) and $\eta_{A,\text{vac}}^s$ in Equation (198) can be found in Equation (C4), Equation (C5), Equation (C6). Moreover, the in-medium contribution to the gluon anomalous dimension resulting from the glue sector, i.e., the second term on the r.h.s. of Equation (197), is taken into account in Equation (C7). In Figure 33 the gluon dressing functions $1/Z_A(p)$ of $N_f = 2$ and $N_f = 2 + 1$ flavor QCD in the vacuum are shown. The fRG and lattice results are presented. Here the fRG gluon dressing of $N_f = 2$ flavors is inputted from [61], as shown in Equation (199), which is also in quantitative agreement with the lattice result in [217]. Note that the gluon dressing of $N_f = 2 + 1$ flavors here is a genuine prediction, which is in good agreement with the respective lattice results [218, 219]. In Figure 34 both the gluon dressing function and the gluon propagator of $N_f = 2 + 1$ flavors are presented. The calculated gluon dressing functions at finite temperature and baryon chemical potential in fRG are shown in Figure 35. In the left panel of Figure 35 several different values of temperature are chosen with $\mu_B = 0$, and it is found that the gluon dressing function $1/Z_A$ decreases with the increase

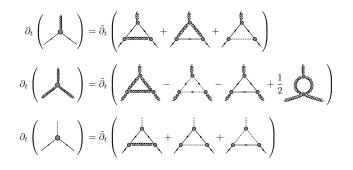


FIG. 37. Diagrammatic representation of the flow equations for the quark-gluon, three-gluon, and the quark-meson vertices, respectively.

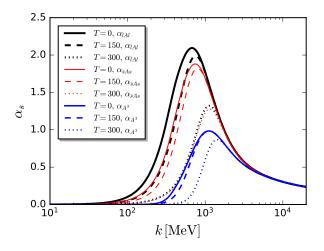


FIG. 38. Quark-gluon couplings for light quarks $(\alpha_{\bar{l}lA})$ and strange quarks $(\alpha_{\bar{s}sA})$, and the three-gluon coupling (α_{A^3}) of $N_f = 2 + 1$ flavor QCD as functions of the RG scale k at several values of the temperature and vanishing baryon chemical potential. The plot is adopted from [18].

of temperature. In the right panel, several different values of μ_B are adopted while with T = 150 MeV fixed. It is observed that the dependence of the gluon dressing function on the baryon chemical potential is very small. The gluon dressing functions at finite temperature obtained in fRG are compared with the relevant lattice results from [221] in Figure 36, where several different values of temperature are chosen. One can see that the gluon dressing at finite temperature in fRG is comparable to that of lattice QCD.

B. Strong couplings

The quark-gluon coupling in Equation (53), the ghostgluon coupling in Equation (54), and the three-gluon or four-gluon coupling in Equation (50), etc., are consistent with one another in the perturbative regime of high energy, due to the Slavnov-Taylor identities (STIs) resulting from the gauge symmetry. However, when the momenta or the RG scale are decreased to $k \leq 1 \sim 3$ GeV, the gluon mass gap begins to affect the running of strong couplings, and also the transversal strong couplings can not be identified with the longitudinal ones via the modified STIs, see, e.g., [56, 216, 223, 224] for more details. Consequently, different strong couplings deviate from one another in the low energy regime of $k \leq 1 \sim 3$ GeV [56– 58, 61], and thus it is necessary to distinguish them by adding appropriate suffixes. The couplings of the purely gluonic sector read

$$\alpha_{A^3,k} = \frac{1}{4\pi} \frac{\lambda_{A^3,k}^2}{Z_{A,k}^3}, \qquad \alpha_{A^4,k} = \frac{1}{4\pi} \frac{\lambda_{A^4,k}}{Z_{A,k}^2}, \qquad (200)$$

$$\alpha_{\bar{c}cA,k} = \frac{1}{4\pi} \frac{\lambda_{\bar{c}cA,k}^2}{Z_{A,k} Z_{c,k}^2}, \qquad (201)$$

where $\lambda_{A^3,k}$, $\lambda_{A^4,k}$ and $\lambda_{\bar{c}cA,k}$ denote the three-gluon, four-gluon, ghost-gluon dressing functions, respectively, as shown in Equation (A42), Equation (A48), Equation (A36). The couplings of the matter sector read

$$\alpha_{\bar{l}lA,k} = \frac{1}{4\pi} \frac{\lambda_{\bar{l}lA,k}^2}{Z_{A,k} Z_{q,k}^2}, \qquad \alpha_{\bar{s}sA,k} = \frac{1}{4\pi} \frac{\lambda_{\bar{s}sA,k}^2}{Z_{A,k} Z_{q,k}^2},$$
(202)

where the light-quark-gluon coupling and the strangequark-gluon coupling have been distinguished. From the calculated results in, e.g., [59, 61], it is reasonable to adopt the approximation as follows

$$\alpha_{A^4,k} = \alpha_{A^3,k} \,, \qquad \alpha_{\bar{c}cA,k} \simeq \alpha_{\bar{l}lA,k} \,. \tag{203}$$

The flow equation of the quark-gluon vertex is presented in the first line of Figure 37. Projecting onto the classical tensor structure of the quark-gluon vertex, denoted by

$$\left(S^{(3)}_{\bar{q}qA}\right)^a_\mu \equiv -i\gamma_\mu t^a \,, \tag{204}$$

one is led to the flow of the quark-gluon coupling as follows

$$\partial_t \bar{g}_{\bar{q}qA,k} = \left(\frac{1}{2}\eta_A + \eta_q\right) \bar{g}_{\bar{q}qA,k} + \frac{1}{8(N_c^2 - 1)}$$
$$\times \operatorname{tr}\left[\left(\overline{\operatorname{Flow}}_{\bar{q}qA}^{(3)}\right)^a_\mu \left(S_{\bar{q}qA}^{(3)}\right)^a_\mu\right] \left(\{p\}\right), \quad (205)$$

where the trace sums over the Dirac and color spaces, and $\{p\}$ stands for the set of external momenta for the vertex. Here $g_{\bar{q}qA,k} \equiv \lambda_{\bar{q}qA,k}$ is used. In Equation (205) the flow of quark-gluon vertex, i.e., the r.h.s. of the first line in Figure 37, is denoted by

$$\left(\overline{\text{Flow}}_{\bar{q}qA}^{(3)}\right)_{\mu}^{a} = -\frac{1}{Z_{A,k}^{1/2}Z_{q,k}} \left(\partial_{t}\Gamma_{k}^{(3)\bar{q}qA}\right)_{\mu}^{a}, \qquad (206)$$

with

$$\left(\Gamma_k^{(3)\bar{q}qA}\right)_{\mu}^a \equiv \frac{\delta}{\delta A_{\mu}^c} \frac{\overline{\delta}}{\delta \bar{q}} \Gamma_k \frac{\overline{\delta}}{\delta q} \,. \tag{207}$$

Note that besides the classical tensor structure of the quark-gluon vertex in Equation (204), some nonclassical tensor structures also play a sizable role in the dynamical breaking of the chiral symmetry [58, 61, 225], see, e.g., [18] for more detailed discussions. From Equation (205) one formulates the flow of the light-quark–gluon coupling as

$$\partial_t \bar{g}_{\bar{l}lA,k} = \left(\frac{1}{2}\eta_A + \eta_q\right) \bar{g}_{\bar{l}lA,k} + \overline{\mathrm{Flow}}_{(\bar{l}lA)}^{(3),A} + \overline{\mathrm{Flow}}_{(\bar{l}lA)}^{(3),\phi},$$
(208)

where the second term on the r.h.s. corresponds to the two diagrams on the r.h.s. of the flow equation for the quark-gluon vertex as shown in the first line of Figure 37, and the last term to the last diagram, which arise from the quark-gluon, quark-meson fluctuations, respectively. For the strange-quark–gluon coupling, one has

$$\partial_t \bar{g}_{\bar{s}sA,k} = \left(\frac{1}{2}\eta_A + \eta_q\right) \bar{g}_{\bar{s}sA,k} + \overline{\text{Flow}}^{(3),A}_{(\bar{s}sA)}, \qquad (209)$$

where the contribution from the strange-quark-meson interactions are neglected, that is reasonable due to relatively larger masses of the strange quark and strange mesons. The explicit expressions in Eqs. (208) and (209) can be found in Equation (C9) and Equation (C10).

In the same way, the flow equation of the three-gluon coupling, $g_{A^3,k} \equiv \lambda_{A^3,k}$, is readily obtained from the flow of the three-gluon vertex in the second line of Figure 37. The flow of the three-gluon coupling is decomposed into a sum of the vacuum part and the in-medium contribution, as follows

$$\partial_t \bar{g}_{A^3,k} = \partial_t \bar{g}_{A^3,k}^{\text{vac}} + \partial_t \Delta \bar{g}_{A^3,k} , \qquad (210)$$

where the vacuum part, i.e., the first term on the r.h.s. is computed in [59], and the second term is identified with the in-medium contribution of the quark-gluon coupling, to wit,

$$\partial_t \Delta \bar{g}_{A^3,k} = \partial_t \Delta \bar{g}_{\bar{l}lA,k} \,. \tag{211}$$

In Figure 38 the light-quark-gluon coupling, the strange-quark-gluon coupling, and the three-gluon coupling are depicted as functions of the RG scale for several different values of the temperature. It is observed that different couplings are consistent with one another in the regime of $k \gtrsim 3$ GeV, while deviations develop in the nonperturbative or even semiperturbative scale. Moreover, one can see that the strong couplings decrease with the increasing temperature.

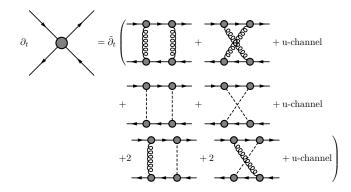


FIG. 39. Diagrammatic representation of the flow equation for the four-quark vertex. The first line on the r.h.s. denotes the contributions from two gluon exchanges and the second line those from two meson exchanges. The last line stands for the contributions from the mixed diagrams with one gluon exchange and one meson exchange.

C. Dynamical hadronization, four-quark couplings and Yukawa couplings

Following Section IIE, one performs the dynamical hadronization for the $\sigma - \pi$ channel, and use

$$\langle \partial_t \phi_k \rangle = \dot{A}_k \, \bar{q} \tau q \,, \tag{212}$$

with $\tau = (T^0, i\gamma_5 T)$ as shown in Equation (48), where \dot{A}_k is called as the hadronization function. It is more convenient to adopt the dimensionless, renormalized hadronization function and four-quark coupling

$$\dot{\tilde{A}} = \frac{Z_{\phi,k}^{1/2}}{Z_{q,k}} k^2 \dot{A}_k , \qquad \tilde{\lambda}_{q,k} = \frac{k^2 \lambda_{q,k}}{Z_{q,k}^2} , \qquad (213)$$

and the renormalized Yukawa coupling,

$$\bar{h}_k = \frac{h_k}{Z_{\phi k}^{1/2} Z_{q,k}}.$$
(214)

Inserting the effective action in Equation (48) into Equation (80) and performing a projection on the fourquark interaction in the $\sigma - \pi$ channel, one is left with

$$\partial_t \tilde{\lambda}_{q,k} = 2(1+\eta_{q,k})\tilde{\lambda}_{q,k} + \overline{\text{Flow}}^{(4)}_{(\bar{q}\tau q)^2} + \dot{\tilde{A}}\,\bar{h}_k\,,\qquad(215)$$

where

$$\overline{\text{Flow}}_{(\bar{q}\tau q)^2}^{(4)} \equiv -\frac{k^2}{Z_{q,k}^2} \left(\partial_t \Gamma_{k,(\bar{q}\tau q)^2}^{(4)}\right)_{\dot{A}_k=0} ,\qquad(216)$$

is the flow of the four-quark coupling in the $\sigma - \pi$ channel, whose contributions have been depicted in Figure 39. One can see that the contributed diagrams can be classified into three sets, which correspond to the three lines on the r.h.s. of the flow equation in Figure 39. The first line is comprised of diagrams with two gluon exchanges, and the second line with two meson exchanges. The last

line denotes the contributions from the mixed diagrams with one gluon exchange and one meson exchange. The mixed diagrams are negligible, since the dynamics of gluons and mesons dominate in different regimes of the RG scale, as shown in Figure 40. Therefore, the four-quark flow in Equation (216) can be further written as

$$\overline{\operatorname{Flow}}_{(\bar{q}\tau q)^2}^{(4)} = \overline{\operatorname{Flow}}_{(\bar{q}\tau q)^2}^{(4),A} + \overline{\operatorname{Flow}}_{(\bar{q}\tau q)^2}^{(4),\phi}, \qquad (217)$$

where the two terms on the r.h.s. correspond to the contributions from the two gluon exchanges and two meson exchanges, respectivley. Their explicit expressions are presented in Equation (C11) and Equation (C12). In Figure 40 the two terms on the r.h.s. of Equation (217) and their ratios with respect to the total flow of the fourquark coupling are depicted as functions of the RG scale with T = 0 and $\mu_B = 0$. It is observed that the flow resulting from the gluon exchange is dominant in the region of high energy, while that from the meson exchange plays a significant role in lower energy.

The dynamical hadronization is done by demanding

$$\hat{\lambda}_{q,k} = 0, \qquad (218)$$

for every value of the RG scale k, which is equivalent to the fact that the Hubbard-Stratonovich transformation is performed for every value of k. Thus from Equation (215) one arrives at the hadronization function as follows

$$\dot{\tilde{A}} = -\frac{1}{\bar{h}_k} \overline{\text{Flow}}_{(\bar{q}\tau q)^2}^{(4)} .$$
(219)

Inserting the effective action in Equation (48) into Equation (80) and performing a projection on the Yukawa interactions between quarks and σ - π mesons, i.e., $\bar{q}\tau \cdot \phi q$, one is led to

$$\partial_t \bar{h}_k = \left(\frac{1}{2}\eta_{\phi,k} + \eta_{q,k}\right) \bar{h}_k + \overline{\mathrm{Flow}}^{(3)}_{(\bar{q}\boldsymbol{\tau}q)\boldsymbol{\pi}} - \tilde{m}^2_{\pi,k}\dot{\tilde{A}},$$
(220)

with the dimensionless and renormalized pion mass as follows

r

$$\tilde{n}_{\pi,k}^2 = \frac{m_{\pi,k}^2}{Z_{\phi,k}k^2} \,. \tag{221}$$

Here in Equation (220)

$$\overline{\text{Flow}}_{(\bar{q}\boldsymbol{\tau}q)\boldsymbol{\pi}}^{(3)} \equiv \frac{1}{Z_{\phi,k}^{1/2} Z_{q,k}} \left(\partial_t \Gamma_{k,(\bar{q}\boldsymbol{\tau}q)\boldsymbol{\pi}}^{(3)} \right)_{\dot{A}_k=0} , \qquad (222)$$

is the flow of the Yukawa coupling between the pion and quarks, which is shown in the third line of Figure 37. Its explicit expression is presented in Equation (C13). Therefore, substituting the hadronization function in Equation (219) into Equation (220), one obtains the total flow of the Yukawa coupling finally. Evidently, the dynamics of resonance of quarks are stored in

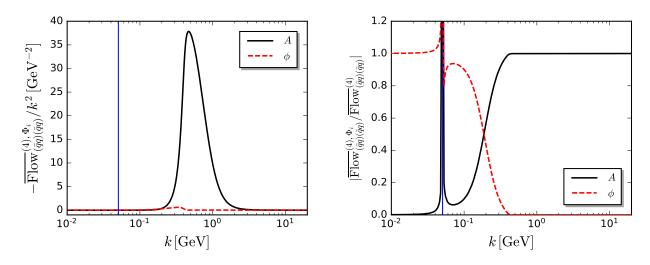


FIG. 40. Left panel: Comparison between the flow of the four-quark coupling in the $\sigma - \pi$ channel from two gluon exchanges, $\overline{\text{Flow}}_{(\bar{q}\tau q)^2}^{(4),A}$ in Equation (217), as shown in the first line in Figure 39, and that from two meson exchanges, $\overline{\text{Flow}}_{(\bar{q}\tau q)^2}^{(4),A}$, in the second line. The flows are depicted as functions of the RG scale with T = 0 and $\mu_B = 0$. Right panel: Absolute values of the ratios $\overline{\text{Flow}}_{(\bar{q}\tau q)^2}^{(4),A}/\overline{\text{Flow}}_{(\bar{q}\tau q)^2}^{(4),\phi}$ and $\overline{\text{Flow}}_{(\bar{q}\tau q)^2}^{(4),\phi}/\overline{\text{Flow}}_{(\bar{q}\tau q)^2}^{(4),\phi}$ as functions of the RG scale. The position where $\overline{\text{Flow}}_{(\bar{q}\tau q)^2}^{(4),\phi}$ changes sign is labeled by the blue vertical line in both plots. The plots are adopted from [18].

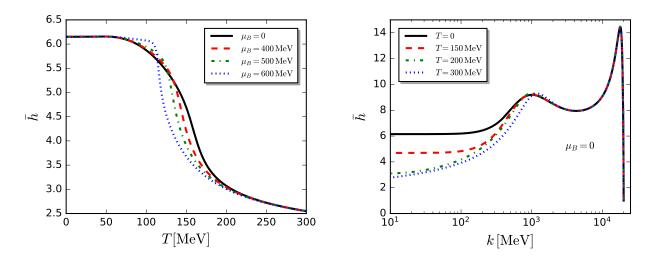


FIG. 41. Left panel: Renormalized Yukawa coupling of $N_f = 2 + 1$ flavor QCD at vanishing RG scale k = 0 as a function of the temperature with several different values of μ_B obtained in fRG. Right panel: Renormalized Yukawa coupling of $N_f = 2 + 1$ flavor QCD as a function of the RG scale with several different values of T and $\mu_B = 0$. The plots are adopted from [18].

the interactions between quarks and mesons through the dynamic hadronization.

In the left panel of Figure 41 the renormalized Yukawa coupling with k = 0 is shown as a function of the temperature with several different values of baryon chemical potential. It is observed that with the increase of T or μ_B , the Yukawa coupling decays rapidly due to the restoration of the chiral symmetry. In the right panel of Figure 41 the dependence of the renormalized Yukawa coupling on the RG scale for different values of temperature is investigated. One can see that the Yukawa cou-

pling is stable in the region of $k \gtrsim 1$ GeV, and the effects of temperature play a role approximately in $k \lesssim 2\pi T$. The effective four-quark coupling in the σ - π channel can be described by the ratio $\bar{h}_k^2/(2\bar{m}_{\pi,k}^2)$ [18, 59], which is shown as a function of the RG scale with several different values of temperature and $\mu_B = 0$ in Figure 42. It is observed that with the decrease of k and entering the regime of the chiral symmetry breaking, a resonance occurs in the scalar-pseudoscalar channel, which results in a rapid increase of the effective four-quark coupling. Moreover, the dependence of the effective four-quark coupling

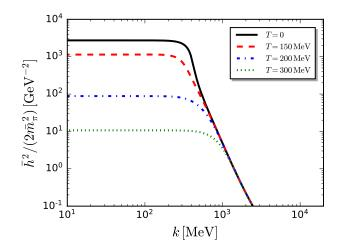


FIG. 42. Effective four-quark coupling of $N_f = 2 + 1$ flavor QCD in the pseudoscalar channel $\bar{h}_k^2/(2\bar{m}_{\pi,k}^2)$ as a function of the RG scale with several different values of temperature and $\mu_B = 0$. The plot is adopted from [18].

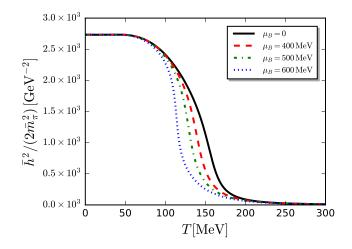


FIG. 43. Effective four-quark coupling of $N_f = 2 + 1$ flavor QCD in the pseudoscalar channel at vanishing RG scale $\bar{h}_{k=0}^2/(2\bar{m}_{\pi,k=0}^2)$ as a function of the temperature with several different values of baryon chemical potential. The plot is adopted from [18].

on the baryon chemical potential is shown in Figure 43. One finds that the effective four-quark coupling decrease with the increasing temperature or baryon chemical potential.

D. Natural emergence of LEFTs from QCD

The fRG approach to QCD with the dynamical hadronization discussed above, provide us with a method to study the transition of degrees of freedom from fundamental to composite ones. One is also able to observe

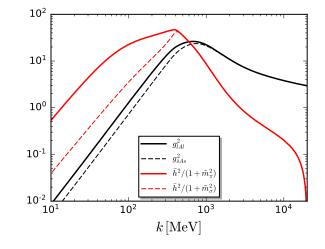


FIG. 44. Four-quark single gluon exchange coupling for light quarks $\bar{g}_{llA,k}^2$ and strange quarks $\bar{g}_{\bar{s}sA,k}^2$, dimensionless fourquark single meson exchange coupling $\bar{h}_k^2/(1 + \tilde{m}_{\pi,k}^2)$ and $\bar{h}_k^2/(1 + \tilde{m}_{\sigma,k}^2)$ as functions of the RG scale, obtained in fRG for the $N_f = 2 + 1$ flavor QCD in the vacuum. The plot is adopted from [18].

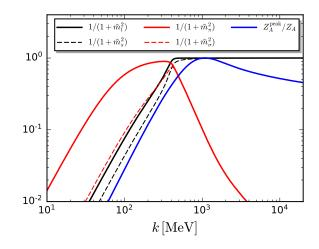


FIG. 45. Dimensionless propagator gappings $1/(1 + \tilde{m}_{\Phi_i,k}^2)$ for $\Phi_i = l, s, \sigma, \pi$ as functions of the RG scale. The gluon dressing function $1/Z_{A,k}$ is also shown for comparison, which is normalized by its peak value $1/Z_A^{\text{peak}}$ at $k = k_{\text{peak}}$. The plot is adopted from [18].

a natural emergence of LEFTs from original QCD. To that end, in Figure 44 one shows the four-quark single gluon exchange coupling for light quarks $\bar{g}_{\bar{l}lA,k}^2$ and strange quarks $\bar{g}_{\bar{s}sA,k}^2$, dimensionless four-quark single meson exchange coupling $\bar{h}_k^2/(1+\tilde{m}_{\pi,k}^2)$ and $\bar{h}_k^2/(1+\tilde{m}_{\sigma,k}^2)$ as functions of the RG scale in the vacuum. Evidently, it is found that the gluonic exchange couplings are dominant in the perturbative regime of $k \gtrsim 1$ GeV. However, with the decrease of the RG scale the active dynamic is taken over gradually by the mesonic degrees of freedom, and one can see that the gluonic couplings and the Yukawa couplings are comparable to each other at $k \approx 600$. In Figure 45 dimensionless propagator gappings $1/(1 + \tilde{m}_{\Phi_i,k}^2)$ for $\Phi_i = l, s, \sigma, \pi$ are shown as functions of the RG scale. The gluon dressing function is also show there for comparison. In Figure 45 one observes the same information on decouplings as in Figure 44, that is, as the RG scale evolves from the UV towards IR, the gluons decouple from the matter at first, then the quarks, and the mesons finally. For more related discussions see [18].

E. Chiral condensate

The chiral condensate of quark $q_i = u, d, s$ reads

$$\Delta_{q_i} = -m_{q_i}^0 T \sum_{n \in \mathbb{Z}} \int \frac{d^3 q}{(2\pi)^3} \operatorname{tr} G_{q_i \bar{q}_i}(q) , \qquad (223)$$

up to a renormalization term, where no summation for the index *i* is assumed, and $m_{q_i}^0$ is the current quark mass. Obviously, the light quark condensate is given by $\Delta_l = \Delta_u = \Delta_d$ with $m_l^0 = m_u^0 = m_d^0$. The renormalized condensate as follows

$$\Delta_{q_i,R} = \frac{1}{\mathcal{N}_R} \left[\Delta_{q_i}(T,\mu_q) - \Delta_{q_i}(0,0) \right] , \qquad (224)$$

renders the vacuum part of the chiral condensate in Equation (223) to be subtracted, where the dimensionless $\Delta_{q_i,R}$ is normalized by a constant \mathcal{N}_R , e.g., $\mathcal{N}_R \sim f_{\pi}^4$. In the present fRG approach to QCD, the light quark condensate is given by

$$\Delta_l = \frac{1}{2} m_l^0 \frac{\partial \Omega[\Phi_{\rm EoM}; T, \mu_q]}{\partial m_l^0} = \frac{1}{2} c_\sigma \frac{\partial \Omega[\Phi_{\rm EoM}; T, \mu_q]}{\partial c_\sigma},$$
(225)

where Ω is the thermodynamic potential with the field Φ_{EoM} being on is equation of motion. From Equation (48), one is led to

$$\Delta_l(T,\mu_q) = -\frac{1}{2}c_\sigma \,\sigma_{\rm EoM}(T,\mu_q)\,,\qquad(226)$$

and

$$\Delta_{l,R}(T,\mu_q) = -\frac{c_{\sigma}}{2\mathcal{N}_R} \Big[\sigma_{\rm EoM}(T,\mu_q) - \sigma_{\rm EoM}(0,0)\Big].$$
(227)

The reduced condensate $\Delta_{l,s}$ is defined as the weighted difference between the light and strange quark condensates as follows,

$$\Delta_{l,s}(T,\mu_q) = \frac{1}{\mathcal{N}_{l,s}} \left[\Delta_l(T,\mu_q) - \left(\frac{m_l^0}{m_s^0}\right)^2 \Delta_s(T,\mu_q) \right],$$
(228)

which is usually normalized with its value in the vacuum, i.e.,

$$\Delta_{l,s}(T,\mu_q) = \frac{\Delta_l(T,\mu_q) - \left(\frac{m_l^0}{m_s^0}\right)^2 \Delta_s(T,\mu_q)}{\Delta_l(0,0) - \left(\frac{m_l^0}{m_s^0}\right)^2 \Delta_s(0,0)} .$$
 (229)

Similar with Equation (225), one arrives at

$$\Delta_s = m_s^0 \frac{\partial \Omega[\Phi_{\rm EoM}; T, \mu_q]}{\partial m_s^0} = c_{\sigma_s} \frac{\partial \Omega[\Phi_{\rm EoM}; T, \mu_q]}{\partial c_{\sigma_s}} , \quad (230)$$

and thus

$$\Delta_s(T,\mu_q) = -\frac{1}{\sqrt{2}} c_{\sigma_s} \sigma_{s,\text{EoM}}(T,\mu_q) \,. \tag{231}$$

Finally, one is led to

$$\Delta_{l,s}(T,\mu_q) = \frac{\left(\sigma - \sqrt{2}\frac{c_{\sigma}}{c_{\sigma_s}}\sigma_s\right)_{T,\mu_q}}{\left(\sigma - \sqrt{2}\frac{c_{\sigma}}{c_{\sigma_s}}\sigma_s\right)_{0,0}},\qquad(232)$$

where one has used

$$\frac{m_l^0}{m_s^0} = \frac{c_\sigma}{c_{\sigma_s}} \,, \tag{233}$$

In the left panel Figure 46, the renormalized light quark condensate is shown as a function of the temperature with several different values of baryon chemical potential. In the case of vanishing baryon chemical potential, the fRG result is compared with the continuum extrapolated result of lattice QCD [160], and excellent agreement is found. In the right panel of Figure 46, the derivative of $\Delta_{l,R}$ with respect to the temperature, i.e., the thermal susceptibility of the renormalized light quark condensate, are shown. The peak position of the thermal susceptibility can be used to define the pseudocritical temperature, which is found to be $T_c = 156 \text{ MeV}$ for $\mu_B = 0$, in good agreement with the lattice result. In Figure 47 one shows the reduced condensate as a function of the temperature with $\mu_B = 0$, in comparison to the lattice simulations. One finds that for the physical current quark mass ratio, i.e., $m_s^0/m_l^0 = c_{\sigma_s}/c_{\sigma} \approx 27$ [226], the fRG results are in quantitative agreement with the lattice ones.

F. Phase structure

The QCD phase diagram in the plane of T and μ_B is shown in Figure 48. The first-principle fRG results in [18] are in comparison to state-of-the-art calculations of other functional approach, e.g., the Dyson-Schwinger Equations (DSE) [19, 20], and lattice QCD [8, 12]. The phase boundary in the regime of continuous crossover at small or medium μ_B shows the dependence of the pseudocritical temperature on the value of the baryon chemical

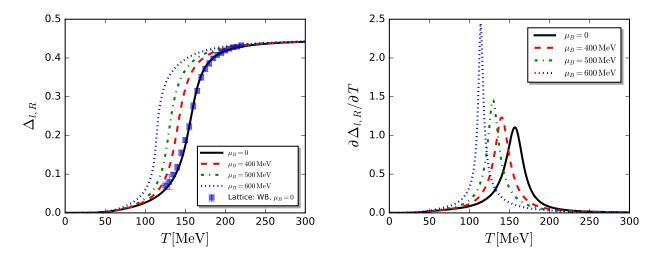


FIG. 46. Left panel: Renormalized light quark chiral condensate $\Delta_{l,R}$ of $N_f = 2+1$ flavor QCD as a function of the temperature with several different values of baryon chemical potential obtained in fRG, in comparison to the lattice results at vanishing μ_B [160]. Right panel: Derivative of $\Delta_{l,R}$ with respect to the temperature, i.e., the thermal susceptibility of the renormalized light quark condensate, as a function of the temperature with several different values of baryon chemical potential. The plots are adopted from [18].

	fRG: [18]	DSE: [19]	DSE: [20]	Lattice (HotQCD): [12]	Lattice (WB): [8]	Lattice (WB): $[16]$	Lattice: [227]
κ	0.0142(2)	0.0147(5)	0.0173	0.015(4)	0.0149(21)	0.0153(18)	0.0144(26)
$(T, \mu_B)_{CEP}$ [MeV] (107, 635) (109, 610) (112, 636)							

TABLE III. Curvature κ of the phase boundary (second line) and location of CEP (third line) for $N_f = 2 + 1$ flavor QCD, obtained from different approaches. fRG: [18] (Fu *et al.*); DSE: [19] (Gao *et al.*), [20] (Gunkel *et al.*); Lattice QCD: [12] (HotQCD), [8, 16] (WB), [227] (Bonati *et al.*); .

potential. In the calculations of fRG, this pseudocritical temperature is determined by the thermal susceptibility of the renormalized light quark chiral condensate, $\partial \Delta_{l,R}/\partial T$, as discussed in Section IV E. Expanding the pseudocritical temperature around $\mu_B = 0$, one arrives at

$$\frac{T_c(\mu_B)}{T_c} = 1 - \kappa \left(\frac{\mu_B}{T_c}\right)^2 + \lambda \left(\frac{\mu_B}{T_c}\right)^4 + \cdots, \quad (234)$$

with $T_c = T_c(\mu_B = 0)$, where the quadratic expansion coefficient κ is usually called as the curvature of the phase boundary. It is a sensitive measure for the QCD dynamics at finite temperature and densities. Therefore, it provides a benchmark test for functional approaches to make a comparison of the curvature at small baryon chemical potential with lattice simulations. The curvature values of the phase boundary obtained from fRG, DSE, and lattice QCD are summarized in the second line of Table III. It is found recent results of the curvature from state-of-the-art functional approaches, e.g., fRG [18], DSE [19, 20], have already been comparable to the lattice results. By contrast, those obtained from relatively former calculations of functional methods, e.g., [21, 232, 233], are significantly larger than the values of the curvature obtained from lattice simulations.

Besides the curvature of the phase boundary, another key ingredient of the QCD phase structure is the critical end point (CEP) of the first-order phase transition line at large baryon chemical potential, which is currently searched for with lots of efforts in experiments [22, 37–41, 43, 176]. Lattice simulations, however, are restricted in the region of $\mu_B/T \lesssim 2 \sim 3$ because of the sign problem at finite chemical potentials, and in this region no signal of CEP is observed [17]. Passing lattice benchmark tests at small baryon chemical potentials, functional approaches are able to provide relatively reliable estimates for the location of the CEP. The recent results of CEP after benchmark testing are presented in the third line of Table III, and also depicted in the phase diagram in Figure 48. Remarkably, estimates of CEP from fRG and DSE converge in a rather small region at baryon chemical potentials of about 600 MeV. Note that results of [20] in Table III are obtained without the dynamics of sigma and pion, and the relevant results are $\kappa = 0.0167$ and $(T, \mu_B)_{\text{\tiny CEP}} = (117, 600)$ MeV when they are included, and see also, e.g., [21, 232, 234] for related discussions. It should be reminded that errors of functional approaches increase significantly when $\mu_B/T \gtrsim 4$,

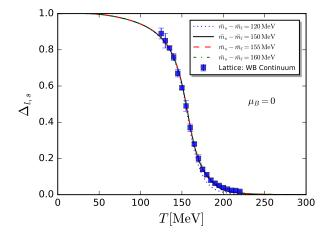


FIG. 47. Reduced condensate of $N_f = 2 + 1$ flavor QCD as a function of the temperature with $\mu_B = 0$ obtained in fRG, where the constituent quark mass differences are $\Delta \bar{m}_{sl} = \bar{m}_s - \bar{m}_l = 120, 150, 155, 160 \text{ MeV}$, corresponding to the current quark mass ratios of $m_s^0/m_l^0 = c_{\sigma_s}/c_{\sigma} \approx 14, 27, 30, 34$. The fRG results are compared with the lattice ones in [160]. The plot is adopted from [18].

for a detailed discussion see [18, 235], and thus one arrives at a more reasonable estimation for the location of CEP as $450 \text{ MeV} \lesssim \mu_{BCEP} \lesssim 650 \text{ MeV}$.

1. Region of inhomogeneous instability at large baryon chemical potential

At large baryon chemical potentials, it is found within the fRG approach to QCD, that the mesonic wave function renormalization in Equation (189) and Equation (190) develops negative values at small momenta [18]. As shown in Figure 49 the mesonic wave function renormalization at vanishing external momenta $Z_{\phi,k=0}(0)$ is depicted as a function of the temperature with several different values of μ_B . One can see a negative $Z_{\phi,k=0}(0)$ begins to appear for a temperature region when $\mu_B \gtrsim 420$ MeV. The negative regime is clearly shown in the right plot of $|1/Z_{\phi,k=0}(0)|$ between the two spikes, and it widens with the increase of the baryon chemical potential. From the two-point correlation functions of mesons as shown in Eqs. (189) and (190), the negative $Z_{\phi,k=0}(0)$ implies that, for the dispersion relations of mesons, there is a minimum at a finite $p^2 \neq 0$. This nontrivial behavior that the minimum of dispersion is located at a finite momentum is indicative of an inhomogeneous instability, for instance, the formation of a spatially modulated chiral condensate. However, it should be reminded that a negative $Z_{\phi,k=0}(0)$ is not bound to the formation of an inhomogeneous phase, it can also serve as an precursor for the inhomogeneous phase. See, e.g., [135, 137, 236–245] for more related discussions. Most notably, very recently consequence of

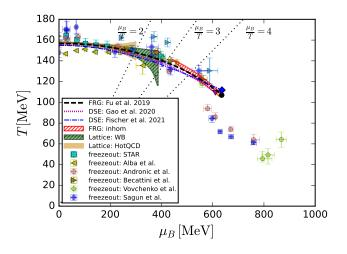


FIG. 48. Phase diagram of $N_f = 2 + 1$ flavor QCD in the plane of the temperature and the baryon chemical potential. The fRG results [18] are compared with those from Dyson-Schwinger Equations [19, 20], lattice QCD [8, 12]. The hatched red area denotes the region of inhomogeneous instability for the chiral condensate found in the calculations of fRG. Some freeze-out data are also shown in the phase diagram: [175] (STAR), [228] (Alba *et al.*), [4] (Andronic *et al.*), [229] (Becattini *et al.*), [230] (Vovchenko *et al.*), and [231] (Sagun *et al.*).

the inhomogeneous instability indicated by the negative wave function renormalization on the phenomenology of heavy-ion collisions has been studied. It is found that this inhomogeneous instability would result in a moat regime in both the particle p_T spectrum and the two-particle correlation, where the peaks are located at nonzero momenta [244, 245]. The region of negative $Z_{\phi,k=0}(0)$ is shown in Figure 50 by the blue area, while the red hatched area shows where this region overlaps with a sizable chiral condensate.

G. Magnetic equation of state

From Equation (225), Equation (227), and Equation (228), it is convenient to define the corresponding susceptibilities for the light quark condensate, the renormalized light quark condensate, and the reduced condensate, i.e.,

$$\chi_M^{(i)}(T) = -\frac{\partial}{\partial m_l^0} \left(\frac{\Delta_i(T)}{m_l^0}\right) , \qquad (235)$$

with (i) = (l), (l, R), (l, s) [62]. Similar with the difference between the light quark condensate and the renormalized light quark condensate, the susceptibilities for them differ by the vacuum contribution. Among these three susceptibilities, the reduce susceptibility for the reduced condensate defined in fRG and lattice QCD, e.g., [13], matches better.

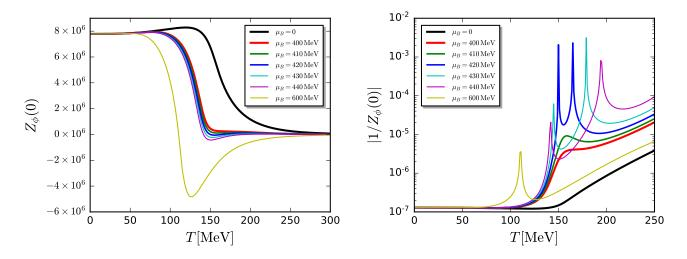


FIG. 49. Left panel: Mesonic wave function renormalization at vanishing external momenta $Z_{\phi,k=0}(0)$ as a function of the temperature with several different values of the baryon chemical potential, obtained in the fRG approach to $N_f = 2 + 1$ flavor QCD. Right panel: $|1/Z_{\phi,k=0}(0)|$ for the data in the left panel. The spikes are used to locate the region of negative $Z_{\phi,k=0}(0)$. The plots are adopted from [18].

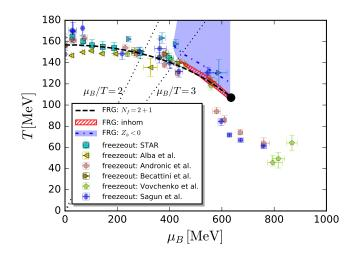


FIG. 50. Phase diagram of $N_f = 2+1$ flavor QCD obtained in the fRG approach to QCD in comparison to freeze-out data. See also the caption of Figure 48. The blue area denotes the region of negative mesonic wave function renormalization at vanishing external momenta $Z_{\phi,k=0}(0)$, which is an indicator for the inhomogeneous instability. The red hatched area stands for the regime with negative $Z_{\phi,k=0}(0)$ and also sizable chiral condensate. The plot is adopted from [18].

In Figure 51 the susceptibility obtained from the reduced condensate as a function of the temperature for different pion masses in the fRG approach [62], is compared with the lattice results [13]. One can see that the fRG results are in good agreement with the lattice ones for pion masses $m_{\pi} \gtrsim 100$ MeV. There are some slight deviations from the two approaches for small pion masses. From the dependence of the reduced susceptibility on the

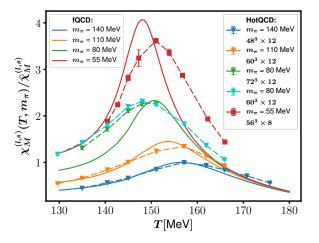


FIG. 51. Susceptibility for the reduced condensate obtained in the fRG approach to $N_f = 2 + 1$ flavor QCD (fQCD) as a function of the temperature, in comparison to the lattice results in [13, 246]. The plot is adopted from [62].

temperature for a fixed pion mass in Figure 51, one is able to define the pseudocritical temperature for the chiral crossover at such value of pion mass, via the peak position of the curves, denoted by $T_{\rm pc}$.

In Figure 52 one shows the dependence of the pseudocritical temperature on the pion mass, obtained both from the fRG approach and the lattice QCD. The values of pseudocritical temperature at finite pion masses are also extrapolated to the chiral limit, i.e., $m_{\pi} \rightarrow 0$, which leaves us with the critical temperature T_c in the chiral limit. One obtains $T_c^{\text{fRG}} \approx 142$ MeV from the fRG approach [62], and $T_c^{\text{lattice}} = 132^{+3}_{-6}$ MeV from the lattice QCD [13], that is, the critical temperature obtained in

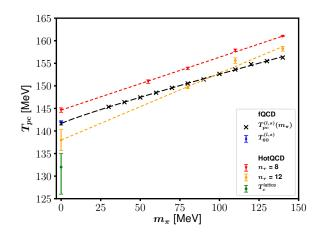


FIG. 52. Pseudocritical temperature as a function of the pion mass obtained in fRG (fQCD) in comparison to the lattice results [13]. The critical temperature in the chiral limit T_c has been obtained from an extrapolation of the pseudocritical temperature $T_{\rm pc}$ to $m_{\pi} \rightarrow 0$. The plot is adopted from [62].

fRG is a bit larger than the lattice result. Recently, the critical temperature in the chiral limit from DSE is found to be $T_c^{\text{DSE}} \approx 141 \text{ MeV} [247]$.

From the general scaling hypothesis, see e.g., [66], in the critical regime the pseudocritical temperature scales with the pion mass as

$$T_{\rm pc}(m_\pi) \approx T_{\rm c} + c \, m_\pi^p \,, \tag{236}$$

where c is a non-universal coefficient, while the exponent p is related to the critical exponents β and δ through $p = 2/(\beta\delta)$ [62]. Inputting the values of β and δ for the 3-d O(4) universality class [197, 248, 249], one arrives at $p \approx 1.08$. On the contrary, fitting of the fRG data in Figure 52 leads to $p \approx 0.91^{+0.03}_{-0.03}$ [62]. This discrepancy indicates that the pion masses under investigation in [62], i.e., $m_{\pi} \gtrsim 30$ MeV are beyond the critical regime. In fact, the critical regime is found to be extremely small, $m_{\pi} \lesssim 1$ MeV, in fRG studies of LEFTs, and see, e.g., [98, 151, 190, 199] for a more detailed discussion.

V. REAL-TIME FRG

In this section we would like to give a brief introduction about the real-time fRG, based on a combination of the fRG approach and the formalism of Schwinger-Keldysh path integral, where the flow equations are formulated on the closed time path. The Schwinger-Keldysh path integral is devised to study real-time quantum dynamics [250, 251], which has been proved be very powerful to cope with problems of both equilibrium and nonequilibrium many-body systems, see, e.g., [252–255] for relevant reviews.

Within the fRG approach on the closed time path, nonthermal fixed points of the O(N) scalar theory are investigated [256, 257]. The transition from unitary to dissipative dynamics is studied [258]. Spectral functions in a scalar field theory with d=0+1 dimensions are computed within the real-time fRG approach [259]. Moreover, it has also been employed to study the nonequilibrium transport, dynamical critical behavior, etc. in open quantum systems [260, 261], see also [55, 255] for related reviews. Recently, the real-time fRG is compared with other real-time methods [262].

Furthermore, it should be mentioned that another conceptually new fRG with the Keldysh functional integral is put forward in [263-266], and the regulation of the RG scale there is replaced with that of the time, which is also called as the temporal renormalization group. Noteworthily, recently the Källén-Lehmann spectral representation of correlation functions has been used in the approach of DSE, to study the spectral functions in the ϕ^4 -theory and Yang-Mills theory [267–269]. The spectral functions provide important informations on the timelike properties of correlation functions, see, e.g., [270– 273]. Besides the real-time fRG, another commonly adopted approach is the analytically continued functional renormalization group, where the Euclidean flow equations are analytically continued into the Minkowski spacetime on the level of analytic expressions with some specific truncations, and see, e.g., [112, 129, 274–276] for more details.

In this section we would like to discuss the fRG formulated on the Keldysh path at the example of the O(N) scalar theory [277].

A. fRG with the Keldysh functional integral

On the closed time path the classical action in Equation (1) for a closed system reads

$$S[\hat{\Phi}] = \int_{x} \left(\mathcal{L}[\hat{\Phi}_{+}] - \mathcal{L}[\hat{\Phi}_{-}] \right), \qquad (237)$$

with $\int_x \equiv \int_{-\infty}^{\infty} dt \int d^3x$, where the subscripts \pm denote variables on the forward and backward time branches, respectively [252]. Now the Keldysh generating functional reads

$$Z[J_+, J_-] = \int \left(\mathcal{D}\hat{\Phi}_+ \mathcal{D}\hat{\Phi}_- \right) \exp\left\{ i \left(S[\hat{\Phi}] + \left(J^i_+ \hat{\Phi}_{i,+} - J^i_- \hat{\Phi}_{i,-} \right) \right) \right\}.$$
(238)

It is more convenient to adopt the physical representation in terms of the "classical" and "quantum" variables, denoted by subscripts c and q, respectively, which are related to variables on the two time branches by a Keldysh rotation, that is,

$$\begin{cases} \hat{\Phi}_{i,+} = \frac{1}{\sqrt{2}} (\hat{\Phi}_{i,c} + \hat{\Phi}_{i,q}), \\ \hat{\Phi}_{i,-} = \frac{1}{\sqrt{2}} (\hat{\Phi}_{i,c} - \hat{\Phi}_{i,q}), \end{cases}$$
(239)

$$\begin{cases} J_{+}^{i} = \frac{1}{\sqrt{2}} (J_{c}^{i} + J_{q}^{i}), \\ J_{-}^{i} = \frac{1}{\sqrt{2}} (J_{c}^{i} - J_{q}^{i}), \end{cases}$$
(240)

Then, Equation (238) reads

$$Z[J_c, J_q] = \int \left(\mathcal{D}\hat{\Phi}_c \mathcal{D}\hat{\Phi}_q \right) \exp\left\{ i \left(S[\hat{\Phi}] + \left(J_q^i \hat{\Phi}_{i,c} + J_c^i \hat{\Phi}_{i,q} \right) \right) \right\}.$$
(241)

The bilinear regulator term in Equation (2) can be chosen as

$$\Delta S_{k}[\hat{\Phi}] = \frac{1}{2} (\hat{\Phi}_{i,c}, \hat{\Phi}_{i,q}) \begin{pmatrix} 0 & R_{k}^{ij} \\ (R_{k}^{ij})^{*} & 0 \end{pmatrix} \begin{pmatrix} \bar{\Phi}_{j,c} \\ \hat{\Phi}_{j,q} \end{pmatrix}$$
$$= \frac{1}{2} \left(\hat{\Phi}_{i,c} R_{k}^{ij} \hat{\Phi}_{j,q} + \hat{\Phi}_{i,q} (R_{k}^{ij})^{*} \hat{\Phi}_{j,c} \right).$$
(242)

Then the RG scale k-dependent generating function Equation (1) with the Keldysh functional integral reads

$$Z_k[J_c, J_q] = \int \left(\mathcal{D}\hat{\Phi}_c \mathcal{D}\hat{\Phi}_q \right) \exp\left\{ i \left(S[\hat{\Phi}] + \Delta S_k[\hat{\Phi}] + \left(J_q^i \hat{\Phi}_{i,c} + J_c^i \hat{\Phi}_{i,q} \right) \right) \right\}.$$
 (243)

The Schwinger functional in Equation (14) reads

$$W_k[J_c, J_q] = -i \ln Z_k[J_c, J_q].$$
 (244)

Combining the indices c, q and i for other degrees of freedom into one single label, say a, i.e.,

$$\{\hat{\Phi}_a\} = \left\{\{\hat{\Phi}_{i,c}\}, \{\hat{\Phi}_{i,q}\}\right\}, \qquad (245)$$

$$\{J^a\} = \{\{J^i_q\}, \{J^i_c\}\}.$$
 (246)

one is able to simplify notations significantly, for instance, the regulator term in Equation (242) now reading

$$\Delta S_k[\varphi] = \frac{1}{2} \hat{\Phi}_a R_k^{ab} \hat{\Phi}_b , \qquad (247)$$

with

$$R_k^{ab} \equiv \begin{pmatrix} 0 & R_k^{ij} \\ (R_k^{ij})^* & 0 \end{pmatrix} .$$
 (248)

In the same way, the expectation value of the field reads

$$\Phi_a \equiv \langle \hat{\Phi}_a \rangle = \frac{\delta W_k[J]}{\delta J^a} \,, \tag{249}$$

and the propagator is given by

$$G_{k,ab} \equiv -i\langle \hat{\Phi}_a \hat{\Phi}_b \rangle_c = -i \left[\langle \hat{\Phi}_a \hat{\Phi}_b \rangle - \langle \hat{\Phi}_a \rangle \langle \hat{\Phi}_b \rangle \right]$$
$$= -\frac{\delta^2 W_k[J]}{\delta J^a J^b} \,. \tag{250}$$

$$i(G_{\pi,k}^{R})_{ij} = \frac{i}{c} - \frac{j}{q}, \quad i(G_{\pi,k}^{A})_{ij} = \frac{i}{q} - \frac{j}{c}, \quad i(G_{\pi,k}^{K})_{ij} = \frac{i}{c} - \frac{j}{q} - \frac{j}{c}$$

 iG^A . -

 iG^{K} . –

 iG^R , –

FIG. 53. Diagrammatic representation of the three different propagators for the sigma and pion mesons. A line associated with two end points labelled with "c, q" denotes the retarded propagator, while that with "q, c" denotes the advanced propagator. A line with an empty circle inserted in the middle is used to denote the Keldysh propagator, which results from Equation (280). The plot is adopted from [277].

The effective action is obtained from the Schwinger functional upon a Legendre transformation, viz.,

$$\Gamma_k[\Phi] = W_k[J] - \Delta S_k[\Phi] - J^a \Phi_a \,. \tag{251}$$

Similar with Equation (20) and Equation (21), one has

$$\frac{\delta(\Gamma_k[\Phi] + \Delta S_k[\Phi])}{\delta \Phi_a} = -\gamma^a_{\ b} J^b \,, \tag{252}$$

and

$$G_{k,ab} = \gamma^{c}{}_{a} \left[\left(\Gamma^{(2)}_{k} [\Phi] + \Delta S^{(2)}_{k} [\Phi] \right)^{-1} \right]_{cb}.$$
 (253)

with

$$\left(\Gamma_k^{(2)}[\Phi] + \Delta S_k^{(2)}[\Phi]\right)^{ab} \equiv \frac{\delta^2(\Gamma_k[\Phi] + \Delta S_k[\Phi])}{\delta \Phi_a \delta \Phi_b} \,. \tag{254}$$

Then it is left to specify the flow equation of Schwinger functional with the Keldysh functional integral, that reads

$$\partial_{\tau} W_{k}[J] = \frac{1}{2} i G_{k,ab} \partial_{\tau} R_{k}^{ab} + \frac{1}{2} \Phi_{a} \left(\partial_{\tau} R_{k}^{ab} \right) \Phi_{b}$$
$$= \frac{i}{2} \mathrm{STr} \left[\left(\partial_{\tau} R_{k}^{\mathrm{T}} \right) G_{k} \right] + \frac{1}{2} \Phi_{a} \left(\partial_{\tau} R_{k}^{ab} \right) \Phi_{b} , \quad (255)$$

where the RG time is denoted by $\tau \equiv \ln(k/\Lambda)$, and $R_k^{\rm T}$ stands for the transpose of the regulator only in the *c*-*q* space as shown in Equation (248). Finally, the flow equation of the effective action reads

$$\partial_{\tau} \Gamma_{k}[\Phi] = \partial_{\tau} W_{k}[J] - \partial_{\tau} \Delta S_{k}[\Phi]$$
$$= \frac{i}{2} \mathrm{STr}\left[\left(\partial_{\tau} R_{k}^{\mathrm{T}} \right) G_{k} \right]. \tag{256}$$

B. Real-time O(N) scalar theory

The Keldysh effective action in Equation (251) for the O(N) scalar theory reads

$$\Gamma_k[\phi_c, \phi_q] = \int_x \left[Z_{\phi,k}(\partial_\mu \phi_q) \cdot (\partial^\mu \phi_c) - U_k(\phi_c, \phi_q) \right],$$
(257)

where the potential is given by

$$U_k(\phi_c, \phi_q) = V_k(\rho_+) - V_k(\rho_-), \qquad (258)$$

with $\rho_{\pm} = \phi_{\pm}^2/2$. Here $\phi_{i,\pm}$ and $\phi_{i,c/q}$ (i = 0, 1, ...N - 1) denote the fields of N components on the closed time branches or in the physical representation, respectively, and their relations are given in Equation (239). Note that in Equation (257) a local potential approximation with a k-dependent wave function renormalization $Z_{\phi,k}$ has been adopted, which is usually called the LPA' approximation.

When the O(N) symmetry is broken into the O(N-1)one in the direction of component i = 0, the expectation values of the fields read

$$\bar{\phi}_{i,c} = \bar{\phi}_c \delta_{i0} , \qquad \bar{\phi}_{i,q} = 0 .$$
(259)

Then, the sigma and pion fields are give by

$$\sigma_c = \phi_{0,c} - \bar{\phi}_c , \qquad \sigma_q = \phi_{0,q} , \qquad (260)$$

and

$$\pi_{i,c} = \phi_{i,c}, \qquad \pi_{i,q} = \phi_{i,q}, \qquad (i \neq 0).$$
 (261)

The sigma and pion masses read

$$m_{\sigma,k}^2 \equiv V_k'(\bar{\rho}_c) + 2\bar{\rho}_c V_k^{(2)}(\bar{\rho}_c) ,$$
 (262)

$$m_{\pi,k}^2 \equiv V_k'(\bar{\rho}_c) \,, \tag{263}$$

with $\bar{\rho}_c \equiv \bar{\phi}_c^2/4$.

The regulator in Equation (248) in the case of the O(N) scalar theory reads

$$R_{k}(q) = \begin{pmatrix} 0 & R_{k}^{A}(q) \\ R_{k}^{R}(q) & 0 \end{pmatrix}, \qquad (264)$$

with

$$R_k^R(q) = R_k^A(q) = \begin{pmatrix} R_{\sigma,k}(q) & 0\\ 0 & R_{\pi,k}(q) \end{pmatrix}.$$
 (265)

where one has

$$R_{\sigma,k}(q) = R_{\phi,k}(q), \qquad (R_{\pi,k})_{ij}(q) = R_{\phi,k}(q)\delta_{ij}, \quad (266)$$

with

$$R_{\phi,k}(q) = Z_{\phi,k} \left(-\boldsymbol{q}^2 r_B \left(\frac{\boldsymbol{q}^2}{k^2} \right) \right).$$
 (267)

Here, the 3d flat regulator is used.

The flow equation of effective action in Equation (256) with the regulator in Equation (264) can be reformulated as

$$\partial_{\tau}\Gamma_{k}[\Phi] = \frac{i}{2}\mathrm{STr}\Big[\tilde{\partial}_{\tau}\ln\left(\Gamma_{k}^{(2)}[\Phi] + R_{k}\right)\Big],\qquad(268)$$

with

$$\left(\Gamma_k^{(2)}[\Phi]\right)_{ab} \equiv \frac{\delta^2 \Gamma_k[\Phi]}{\delta \Phi_a \delta \Phi_b},\qquad(269)$$

where the fluctuation matrix can be decomposed into a sum of the inverse propagator \mathcal{P}_k and the interaction \mathcal{F}_k as shown in Equation (58). In thermal equilibrium at a temperature T, the \mathcal{P}_k matrix reads

$$\mathcal{P}_k = \begin{pmatrix} 0 & \mathcal{P}_k^A \\ \mathcal{P}_k^R & \mathcal{P}_k^K \end{pmatrix}, \qquad (270)$$

where the inverse retarded propagator is given by

$$\mathcal{P}_{k}^{R} = \begin{pmatrix} \mathcal{P}_{\sigma,k}^{R} & 0\\ 0 & \mathcal{P}_{\pi,k}^{R} \end{pmatrix}, \qquad (271)$$

with

$$\mathcal{P}_{\sigma,k}^{R} = Z_{\phi,k} \left[q_{0}^{2} - \boldsymbol{q}^{2} \left(1 + r_{B} \left(\frac{\boldsymbol{q}^{2}}{k^{2}} \right) \right) \right] - m_{\sigma,k}^{2} + \operatorname{sgn}(q_{0}) i \epsilon , \qquad (272)$$

$$\left(\mathcal{P}_{\pi,k}^{R}\right)_{ij} = \left\{ Z_{\phi,k} \left[q_{0}^{2} - \boldsymbol{q}^{2} \left(1 + r_{B} \left(\frac{\boldsymbol{q}^{2}}{k^{2}} \right) \right) \right] - m_{\pi,k}^{2} + \operatorname{sgn}(q_{0}) i\epsilon \right\} \delta_{ij} \,.$$

$$(273)$$

The inverse advanced propagator is related to the retarded one through a complex conjugate, to wit,

$$\mathcal{P}_k^A = (\mathcal{P}_k^R)^* \,. \tag{274}$$

The qq component of the inverse propagator in Equation (270), i.e., \mathcal{P}_k^K , reads

$$\mathcal{P}_{k}^{K} = \begin{pmatrix} \mathcal{P}_{\sigma,k}^{K} & 0\\ 0 & \mathcal{P}_{\pi,k}^{K} \end{pmatrix}, \qquad (275)$$

with

$$\mathcal{P}_{\sigma,k}^{K} = 2i\epsilon \operatorname{sgn}(q_0) \operatorname{coth}\left(\frac{q_0}{2T}\right), \qquad (276)$$

$$\left(\mathcal{P}_{\pi,k}^{K}\right)_{ij} = \left[2i\epsilon\operatorname{sgn}(q_0)\coth\left(\frac{q_0}{2T}\right)\right]\delta_{ij}.$$
 (277)

Then, one can obtain the propagator matrix as follows

$$G_k = \left(\mathcal{P}_k\right)^{-1} = \begin{pmatrix} G_k^K & G_k^R \\ G_k^A & 0 \end{pmatrix}, \qquad (278)$$

with the retarded and advanced propagator being

$$G_k^R = (\mathcal{P}_k^R)^{-1}, \qquad G_k^A = (\mathcal{P}_k^A)^{-1}, \qquad (279)$$

$$\partial_{\tau} \left(\begin{array}{c} \bullet \\ \P \end{array} \right) = \frac{1}{2} \tilde{\partial}_{\tau} \left(\begin{array}{c} q \\ c \\ q \end{array} \right) + \begin{array}{c} q \\ q \\ q \end{array} \right)$$
$$= \frac{1}{2} \left(\begin{array}{c} q \\ \bullet \\ q \end{array} \right) + \begin{array}{c} q \\ q \\ q \\ q \end{array} + \begin{array}{c} q \\ q \\ q \\ q \end{array} + \begin{array}{c} q \\ q \\ q \\ q \end{array} \right)$$

FIG. 54. Diagrammatic representation of the flow equation of the effective potential in the real-time O(N) scalar theory. The vertices are denoted by gray blobs, and their legs are distinguished for the "q" and "c" fields. the crossed circles stand for the regulator insertion. The plot is adopted from [277].

and the correlation function or Keldysh propagator being

$$G_k^K = -\left(\mathcal{P}_k^R\right)^{-1} \mathcal{P}_k^K (\mathcal{P}_k^A)^{-1} = -G_k^R \mathcal{P}_k^K G_k^A \,. \tag{280}$$

Finally, one can verify the fluctuation-dissipation relation in thermal equilibrium, as follows

$$G_k^K = \left(G_k^R - G_k^A\right) \coth\left(\frac{q_0}{2T}\right). \tag{281}$$

From Equation (278) one arrives at the three different propagators which read

$$iG^{R}_{\phi,k} = \langle T_{p}\phi_{c}(x)\phi_{q}(y)\rangle, \quad iG^{A}_{\phi,k} = \langle T_{p}\phi_{q}(x)\phi_{c}(y)\rangle,$$

$$(282)$$

$$iG^{K}_{\phi,k} = \langle T_{p}\phi_{c}(x)\phi_{c}(y)\rangle = (iG^{R}_{\phi,k})(i\mathcal{P}^{K}_{\phi,k})(iG^{A}_{\phi,k}),$$

$$(283)$$

where T_p denotes the time ordering from the positive to negative time branch in the Keldysh closed time path, and Equation (283) follows directly from Equation (280). Diagrammatic representation of these propagators is shown in Figure 53.

Projecting the flow equation of the effective action in Equation (268) onto a derivative with respect to the quantum sigma field σ_q , i.e.,

$$\partial_{\tau} \left(\frac{i\delta\Gamma_k[\Phi]}{\delta\sigma_q} \right) \Big|_{\Phi=0} , \qquad (284)$$

with $\Phi = (\sigma_c, \{\pi_{i,c}\}, \sigma_q, \{\pi_{i,q}\})$, one is led to

$$\partial_{\tau} V_{k}'(\bar{\rho}_{c})$$

$$= \frac{i}{4} \int \frac{d^{4}q}{(2\pi)^{4}} \tilde{\partial}_{\tau} \left[\frac{\partial m_{\sigma,k}^{2}}{\partial \bar{\rho}_{c}} G_{\sigma,k}^{K}(q) + \frac{\partial m_{\pi,k}^{2}}{\partial \bar{\rho}_{c}} \left(G_{\pi,k}^{K} \right)_{ii}(q) \right]$$

$$= \frac{\partial}{\partial \bar{\rho}_{c}} \left\{ -\frac{i}{4} \int \frac{d^{4}q}{(2\pi)^{4}} \left(\partial_{\tau} R_{\phi,k}(q) \right) \left[G_{\sigma,k}^{K}(q) + \left(G_{\pi,k}^{K} \right)_{ii}(q) \right] \right\}, \qquad (285)$$

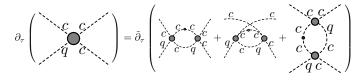


FIG. 55. Diagrammatic representation of the flow equation of the four-point vertex in the symmetric phase. The plot is adopted from [277].

which is diagrammatically shown in Figure 54. Integrating both sides of Equation (285) over $\bar{\rho}_c$, one arrives at

$$\partial_{\tau} V_k(\bar{\rho}_c) = -\frac{i}{4} \int \frac{d^4 q}{(2\pi)^4} \left(\partial_{\tau} R_{\phi,k}(q) \right) \left[G_{\sigma,k}^K(q) + \left(G_{\pi,k}^K \right)_{ii}(q) \right],$$
(286)

up to a term independent of $\bar{\rho}_c$. Inserting Equation (272) and Equation (273), one has

$$\partial_{\tau} V_k(\bar{\rho}_c) = \frac{k^4}{4\pi^2} \left[l_0^{(B,4)}(\tilde{m}_{\sigma,k}^2, \eta_{\phi,k}; T) + (N-1) l_0^{(B,4)}(\tilde{m}_{\pi,k}^2, \eta_{\phi,k}; T) \right], \quad (287)$$

with the threshold function given by

$$l_0^{(B,4)}(\tilde{m}_{\phi,k}^2, \eta_{\phi,k}; T) = \frac{2}{3} \left(1 - \frac{\eta_{\phi,k}}{5} \right) \frac{1}{\sqrt{1 + \tilde{m}_{\phi,k}^2}} \left(\frac{1}{2} + n_B(\tilde{m}_{\phi,k}^2; T) \right), \quad (288)$$

and the renormalized dimensionless meson masses reading

$$\tilde{m}_{\sigma,k}^2 = \frac{m_{\sigma,k}^2}{k^2 Z_{\phi,k}}, \qquad \tilde{m}_{\pi,k}^2 = \frac{m_{\pi,k}^2}{k^2 Z_{\phi,k}}, \qquad (289)$$

where the bosonic distribution function reads

$$n_B(\tilde{m}_{\phi,k}^2;T) = \frac{1}{\exp\left\{\frac{k}{T}\sqrt{1+\tilde{m}_{\phi,k}^2}\right\} - 1} \,.$$
(290)

Note that Equation (287) is just the flow equation of the effective potential in the LPA' approximation obtained in the conventional Euclidean formalism of fRG.

C. Flows of the two- and four-point correlation functions

The 1PI *n*-point correlation function or vertex in the Euclidean field theory is given in Equation (60), and the counterpart in the Keldysh field theory reads

$$i\Gamma_{k,\Phi_{a_1}\cdots\Phi_{a_n}}^{(n)} = \left. \left(\frac{i\delta^n\Gamma_k[\Phi]}{\delta\Phi_{a_1}\cdots\delta\Phi_{a_n}} \right) \right|_{\Phi=\langle\Phi\rangle} \,. \tag{291}$$

Note that a label "c" or "q" is associated with an external leg of the vertex to distinguish the classical or quantum field, as shown in Figure 54. In the following we consider the symmetric phase with $\bar{\phi}_c = 0$ in Equation (259). In this case the pion and sigma fields are degenerate, and they are collectively denoted by ϕ_i (i = 0, 1, ..., N - 1). The diagrammatic representation of the four-point vertex $i\Gamma_{\phi_q\phi_c\phi_c\phi_c}^{(4)}$ reads

$$i\Gamma_{k,\phi_{i,q}\phi_{j,c}\phi_{k,c}\phi_{l,c}}^{(4)}(p_{i},p_{j},p_{k},p_{l}) \equiv \bigcap_{p_{i}}^{l} \bigcap_{q}^{c} \bigcap_{p_{j}}^{c} \bigcap_{p_{j}}^{k} (292)$$

whose flow equation is given in Figure 55. According to the generic interchange symmetry of the external legs, the four-point vertex can be parameterized as

$$i\Gamma_{k,\phi_{i,q}\phi_{j,c}\phi_{k,c}\phi_{l,c}}^{(4)}(p_{i},p_{j},p_{k},p_{l})$$

$$= -\frac{i}{3} \Big[\lambda_{4\pi,k}^{\text{eff}}(p_{i},p_{j},p_{k},p_{l}) \delta_{il}\delta_{jk} + \lambda_{4\pi,k}^{\text{eff}}(p_{i},p_{k},p_{l},p_{j}) \delta_{ij}\delta_{kl}$$

$$+ \lambda_{4\pi,k}^{\text{eff}}(p_{i},p_{l},p_{j},p_{k}) \delta_{ik}\delta_{jl} \Big], \qquad (293)$$

where an effective four-point coupling $\lambda_{4\pi,k}^{\text{eff}}$ is introduced. In the following, one adopts the truncation that the momentum dependence of the four-point vertex on the r.h.s. of the flow equation in Figure 55 is neglected, and the four-point vertex there is identified as

$$\lambda_{4\pi,k} = \lambda_{4\pi,k}^{\text{eff}}(0) \,. \tag{294}$$

Then, from the flow of the four-point vertex in Figure 55, one arrives at

$$\partial_{\tau} \lambda_{4\pi,k}^{\text{eff}}(p_i, p_j, p_k, p_l)$$

$$= \frac{\lambda_{4\pi,k}^2}{3} \Big[(N+4) \tilde{\partial}_{\tau} I_k(-p_i - p_l) + 2 \tilde{\partial}_{\tau} I_k(-p_i - p_k) + 2 \tilde{\partial}_{\tau} I_k(-p_i - p_j) \Big], \qquad (295)$$

with

œ

$$I_k(p) \equiv i \int \frac{d^4q}{(2\pi)^4} G^K_{\pi,k}(q) G^A_{\pi,k}(q-p) \,. \tag{296}$$

Note that the wave function renormalization $Z_{\phi,k} = 1$ is adopted to simplify the calculation of $\tilde{\partial}_{\tau} I_k(p)$ in Equation (295). The explicit expression of $I_k(p)$ can be found in [277].

With the four-point vertex in Equation (293) one is able to obtain the self-energy as follows

$$-i\Sigma_{k,ij}(p) \equiv \frac{1}{2} \underbrace{\begin{pmatrix} q & q \\ \leftarrow q \\ \vdots & \vdots \\ p \leftarrow i, q \end{pmatrix}}_{p \leftarrow i, q}, \qquad (297)$$

which reads

$$-i\Sigma_{k,ij}(p) = \delta_{ij}(-\frac{i}{6})(N+2) \\ \times \int \frac{d^4q}{(2\pi)^4} iG^K_{\pi,k}(q)\bar{\lambda}^{\text{eff}}_{4\pi,k}(p_0, |\mathbf{p}|, q_0, |\mathbf{q}|, \cos\theta) \,.$$
(298)

Here, the function $\bar{\lambda}_{4\pi,k}^{\text{eff}}$ is given by

$$\begin{split} \bar{\lambda}_{4\pi,k}^{\text{eff}}(p_0, |\boldsymbol{p}|, q_0, |\boldsymbol{q}|, \cos \theta) \\ = & \frac{1}{N+2} \Big[N \lambda_{4\pi,k}^{\text{eff}}(-p, -q, q, p) + \lambda_{4\pi,k}^{\text{eff}}(-p, p, -q, q) \\ &+ \lambda_{4\pi,k}^{\text{eff}}(-p, q, p, -q) \Big] \,, \end{split}$$
(299)

with θ being the angle between the two momenta p and q. The inverse retarded propagator, i.e., the two-point correlation function with one q field and one c field, is given by

$$i\Gamma_{k,\phi_{i,q}\phi_{j,c}}^{(2)}(p) \equiv i \frac{\delta^2 \Gamma_k[\phi]}{\delta \phi_{i,q}(p) \delta \phi_{j,c}(-p)}$$
$$= i\delta_{ij} \left(Z_{\phi,k}(p^2)p^2 - m_{\pi,k}^2 \right), \qquad (300)$$

and its flow equation reads

$$\partial_{\tau} \Gamma_{k,\phi_{q}\phi_{c}}^{(2)}(p) = -\tilde{\partial}_{\tau} \Sigma_{k}(p)$$
$$= \left(-\frac{i}{6}\right)(N+2) \int \frac{d^{4}q}{(2\pi)^{4}} \tilde{\partial}_{\tau} \left(G_{\pi,k}^{K}(q)\right)$$
$$\times \bar{\lambda}_{4\pi,k}^{\text{eff}}(p_{0}, |\mathbf{p}|, q_{0}, |\mathbf{q}|, \cos\theta).$$
(301)

Substituting the Keldysh propagator in Equation (280), one arrives at

$$\partial_{\tau} \Gamma_{k,\phi_q\phi_c}^{(2)}(p_0, |\boldsymbol{p}|) = \partial_{\tau} \Gamma_{k,\phi_q\phi_c}^{(2)\mathrm{II}}(p_0, |\boldsymbol{p}|) + \partial_{\tau} \Gamma_{k,\phi_q\phi_c}^{(2)\mathrm{II}}(p_0, |\boldsymbol{p}|).$$
(302)

The first part on the r.h.s. of Equation (302) reads

$$\partial_{\tau} \Gamma_{k,\phi_{q}\phi_{c}}^{(2)\mathrm{I}}(p_{0},|\boldsymbol{p}|)) = -\frac{1}{24} \frac{(N+2)}{(2\pi)^{2}} \left[-\frac{\coth\left(\frac{E_{\pi,k}(k)}{2T}\right)}{\left(E_{\pi,k}(k)\right)^{3}} - \frac{\operatorname{csch}^{2}\left(\frac{E_{\pi,k}(k)}{2T}\right)}{2T\left(E_{\pi,k}(k)\right)^{2}} \right] \times (2k^{2}) \int_{0}^{k} d|\boldsymbol{q}||\boldsymbol{q}|^{2} \int_{-1}^{1} d\cos\theta \left[\bar{\lambda}_{4\pi,k}^{\mathrm{eff}} \right|_{q_{0}=E_{\pi,k}(k)} + \bar{\lambda}_{4\pi,k}^{\mathrm{eff}} \right|_{q_{0}=-E_{\pi,k}(k)} \right],$$
(303)

and the second part is given by

$$\partial_{\tau} \Gamma_{k,\phi_{q}\phi_{c}}^{(2)\Pi}(p_{0},|\boldsymbol{p}|)$$

$$= -\frac{1}{24} \frac{(N+2)}{(2\pi)^{2}} \frac{\coth\left(\frac{E_{\pi,k}(k)}{2T}\right)}{\left(E_{\pi,k}(k)\right)^{2}} (2k^{2}) \int_{0}^{k} d|\boldsymbol{q}||\boldsymbol{q}|^{2}$$

$$\times \int_{-1}^{1} d\cos\theta \left[\frac{\partial}{\partial q_{0}} \bar{\lambda}_{4\pi,k}^{\text{eff}}\right]_{q_{0}=-E_{\pi,k}(k)}$$

$$-\frac{\partial}{\partial q_{0}} \bar{\lambda}_{4\pi,k}^{\text{eff}}\Big|_{q_{0}=-E_{\pi,k}(k)} \left[. \qquad (304)\right]$$

with

$$E_{\pi,k}(k) = \left(k^2 + m_{\pi,k}^2\right)^{1/2}, \qquad (305)$$

where $m_{\pi,k}^2$ can be extracted from the two-point correlation function at vanishing momentum, viz.,

$$m_{\pi,k}^2 = -\Gamma_{k,\phi_q\phi_c}^{(2)}(0).$$
(306)

Note that the second part in Equation (304) is negligible if the momentum dependence of the vertex is mild.

D. Spectral functions and dynamical critical exponent

The retarded propagator in the Källén-Lehmann spectral representation is related to the spectral function ρ via a relation as follows

$$G_R(p_0, |\mathbf{p}|) = -\int_{-\infty}^{\infty} \frac{dp'_0}{2\pi} \frac{\rho(p'_0, |\mathbf{p}|)}{p'_0 - (p_0 + i\epsilon)}.$$
 (307)

Thus, the spectral function is proportional to the imaginary part of the retarded propagator, i.e.,

$$\rho(p_0, |\mathbf{p}|) = -2\Im G_R(p_0, |\mathbf{p}|).$$
(308)

Notice that here the IR limit $k \to 0$ is tacitly assumed. The retarded propagator is just the inverse of the twopoint correlation function, to wit,

$$G_R(p_0, |\mathbf{p}|) = \left[\Gamma^{(2)}_{\phi_q \phi_c}(p_0, |\mathbf{p}|)\right]^{-1} .$$
 (309)

Consequently, the spectral function can be expressed in terms of the real and imaginary parts of the two-point correlation function, that is,

$$\rho(p_0, |\mathbf{p}|) = \frac{2\Im \Gamma_{\phi_q \phi_c}^{(2)}(p_0, |\mathbf{p}|)}{\left[\Re \Gamma_{\phi_q \phi_c}^{(2)}(p_0, |\mathbf{p}|)\right]^2 + \left[\Im \Gamma_{\phi_q \phi_c}^{(2)}(p_0, |\mathbf{p}|)\right]^2}.$$
(310)

Evidently, one has

$$\rho(-p_0, |\mathbf{p}|) = -\rho(p_0, |\mathbf{p}|).$$
(311)

In Figure 56, the spectral function $\rho(p_0, |\mathbf{p}| = 0)$ is shown as a function of p_0 with different values of the temperature. In the left panel, the temperatures are above but close to the critical temperature $T_c = 20.4$ MeV for the phase transition, where the symmetry is broken from O(N) to O(N-1) when $T < T_c$, while in the right panel, the temperatures are far larger than T_c . One can see that when temperature is large, one has a negative spectral function in the regime of small p_0 , and there is a minus peak structure around the pole mass. It is found that the negative spectral function results from the contributions of the Landau damping, and see [277] for a more detailed discussion. Nonetheless, when the temperature is decreased below about 60 MeV, the Landau damping is dominated by the process of creation and annihilation of particles, and the spectral function is positive. Moreover, when the temperature is more and more close to the critical temperature, the peak structure on the spectral function becomes more and more wider, and finally disappears at the critical temperature. The 3D plots of the spectral function as a function of p_0 and $|\mathbf{p}|$ are shown in Figure 57 with two different values of the temperature.

We proceed to the discussion of the dynamical critical exponent, and begin with the kinetic coefficient $\Gamma(|\mathbf{p}|)$ that is defined as

$$\frac{1}{\Gamma(|\boldsymbol{p}|)} = -i \frac{\partial \Gamma_{\phi_q \phi_c}^{(2)}(p_0, |\boldsymbol{p}|)}{\partial p_0} \Big|_{p_0 = 0}$$
$$= \frac{\partial \Im \Gamma_{\phi_q \phi_c}^{(2)}(p_0, |\boldsymbol{p}|)}{\partial p_0} \Big|_{p_0 = 0}, \qquad (312)$$

where the parity properties of the real and imaginary parts of the two-point correlation function have been used, i.e.,

$$\Re \Gamma_{\phi_q \phi_c}^{(2)}(-p_0, |\boldsymbol{p}|) = \Re \Gamma_{\phi_q \phi_c}^{(2)}(p_0, |\boldsymbol{p}|), \qquad (313)$$

$$\Im \Gamma^{(2)}_{\phi_q \phi_c}(-p_0, |\boldsymbol{p}|) = - \Im \Gamma^{(2)}_{\phi_q \phi_c}(p_0, |\boldsymbol{p}|).$$
 (314)

The relaxation rate, or dissipative characteristic frequency, is given by

$$\omega(|\boldsymbol{p}|) = \Gamma(|\boldsymbol{p}|) \left(-\Gamma_{\phi_q \phi_c}^{(2)}(p_0 = 0, |\boldsymbol{p}|) \right)$$
$$= -\Gamma(|\boldsymbol{p}|) \Re \Gamma_{\phi_q \phi_c}^{(2)}(p_0 = 0, |\boldsymbol{p}|).$$
(315)

When the momentum is larger than the correlation length $|\mathbf{p}| > \xi^{-1}$, with $\xi \sim m_{\phi}^{-1}$, the relaxation rate scales as

$$\omega(|\boldsymbol{p}|) \propto |\boldsymbol{p}|^{z}, \qquad (316)$$

through which one can extract the dynamical critical exponent z [278]. From Figure 58 the value of the dynamical critical exponent in the real-time 3d O(4) scalar theory is extracted, and one arrives at z = 2.02284(6), where the numerical error is shown in the bracket.

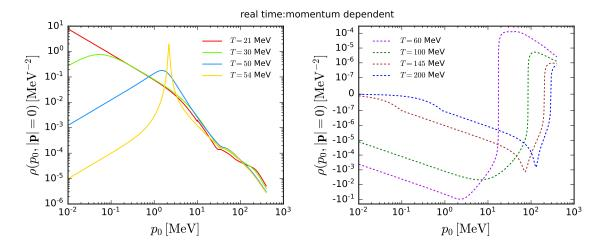


FIG. 56. Spectral function $\rho(p_0, |\mathbf{p}| = 0)$ as a function of p_0 with several small (left panel, close to the critical temperature $T_c = 20.4 \text{ MeV}$) and large (right panel) values of temperature obtained in the real-time O(4) scalar theory within the fRG approach. The plots are adopted from [277].

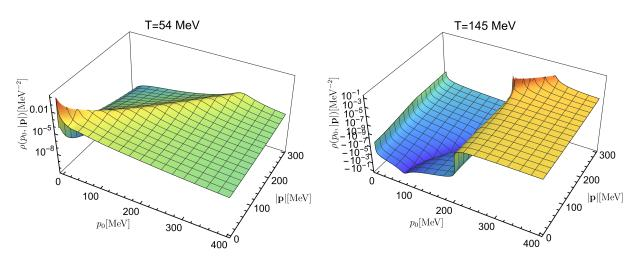


FIG. 57. 3D plots of the spectral function as a function of p_0 and $|\mathbf{p}|$ at temperature T = 54 MeV (left panel) and 145 MeV (right panel), obtained in the real-time O(4) scalar theory within the fRG approach. The plots are adopted from [277].

According to the standard classification for universalities of the critical dynamics [278], it is argued that the critical dynamics of the relativistic O(4) scalar theory belongs to the universality of Model G [279], see also [280], which leaves us with z = 3/2 in three dimensions. The dynamic critical exponent for the O(4) model is also calculated in real-time classical-statistical lattice simulations, and it is found that z is in favor of 2, but there is still a sizable numerical error [280]. The dynamic critical exponent in a relativistic O(N) vector model is also found to be close to 2 [258]. Similar result is found in a O(3) model in [281]. Moreover, z = 1.92(11) is found for Model A in three spatial dimensions from real-time classical-statistical lattice simulations [282]. In short, the dynamic critical exponent is far from clear and conclusive in comparison to the static critical exponent, and more studies of the critical dynamics from different approaches, including the real-time fRG, are necessary and desirable in the future.

VI. CONCLUSIONS

In this paper we present an overview on recent progress in studies of QCD at finite temperature and densities within the fRG approach. After a brief introduction of the formalism, the fRG approach is applied in low energy effective field theories (LEFTs) and the first-principle QCD. The mechanism of quark mass production and natural emergence of bound states is well illustrated within the fRG approach, and a set of self-consistent flow equations of different correlation functions provide the necessary resummations, and plays the same role as the quark gap equation and Bethe-Salpeter equation of

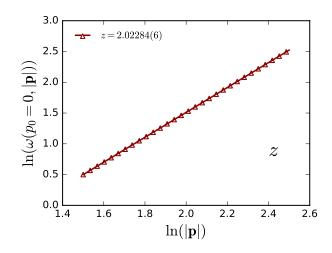


FIG. 58. Double logarithm plot of the relaxation rate $\omega(|\mathbf{p}|)$ in Equation (316) as a function of the spacial momentum with $p_0 = 0$ at the critical temperature $T_c = 20.4$ MeV, obtained in the real-time 3d O(4) scalar theory within the fRG approach. The plot is adopted from [277].

bound states.

We present results for the QCD phase structure and the location of the critical end point (CEP), the QCD equation of state (EoS), the magnetic EoS, baryon number fluctuations confronted with recent experimental measurements, various critical exponents, etc. It is found that the non-monotonic dependence of the kurtosis of the net-baryon or net-proton (proxy for netbaryon in experiments) number distributions could arise from the increasingly sharp crossover with the decrease of the beam collision energy, which in turn indicates that the non-monotonicity observed in experiments is highly non-trivial. Furthermore, recent estimates of the location of the CEP from first-principle QCD calculations within fRG and Dyson-Schwinger Equations, which passes through lattice benchmark tests at small baryon chemical potentials, converge in a rather small region at baryon chemical potentials of about 600 MeV. But it should be reminded that errors of functional approaches increase significantly in the regime of $\mu_B/T \gtrsim 4$, and thus one arrives at a more reasonable estimation for the location of CEP as $450 \,\mathrm{MeV} \lesssim \mu_{B \,\mathrm{CEP}} \lesssim 650 \,\mathrm{MeV}$. Moreover, a region of inhomogeneous instability indicated by a negative wave function renormalization is found with $\mu_B \gtrsim 420$ MeV, and its consequence on the phenomenology of heavy-ion collisions has been investigated very recently [244, 245]. It is found that this inhomogeneous instability would result in a moat regime in both the particle p_T spectrum and the two-particle correlation. By investigating the critical behavior and extracting critical exponents in the vicinity of the CEP, it is found that the size of the critical region is extremely small, quite smaller than ~ 1 MeV.

In this review we also discuss the real-time fRG,

in which the flow equations are formulated on the Schwinger-Keldysh closed time path. By organizing the effective action and the flow equations in terms of the "classical" and "quantum" fields, one is able to give a concise diagrammatic representation for the flow equations of propagators and vertices in the real-time fRG. The spectral functions of the O(N) scalar theory in the critical regime in the proximity of the critical temperature are obtained. The dynamical critical exponent in the O(4) scalar theory in 3+1 dimensions is found to be $z \simeq 2.023$.

ACKNOWLEDGMENTS

I would like to thank Heng-Tong Ding, Xiaofeng Luo, Jan M. Pawlowski, Bernd-Jochen Schaefer, Yue-Liang Wu for reading this manuscript and providing helpful comments. I thank Jens Braun, Yong-rui Chen, Chuang Huang, Zi-Wei Lin, Yu-xin Liu, Xiaofeng Luo, Guo-Liang Ma, Jan M. Pawlowski, Fabian Rennecke, Bernd-Jochen Schaefer, Yang-yang Tan, Rui Wen, Yue-Liang Wu, Shi Yin for collaborating on related subjects. I am also grateful to Jens Braun, Yong-rui Chen, Heng-Tong Ding, Fei Gao, De-fu Hou, Chuang Huang, Mei Huang, Zi-Wei Lin, Yu-xin Liu, Xiaofeng Luo, Guo-Liang Ma, Jan M. Pawlowski, Fabian Rennecke, Bernd-Jochen Schaefer, Huichao Song, Yang-yang Tan, Rui Wen, Nicolas Wink, Yue-Liang Wu, Shi Yin, Yu Zhang, Peng-fei Zhuang for discussions on related subjects. I am very grateful to the authors of [159] for providing me with the unpublished results in Figure 16. I would like to thank the authors of [92] for providing unpublished results in Figure 7, Figure 8, Figure 9, Figure 10 and Figure 11. Moreover, I also would like to thank the members of the fQCD collaboration [283] for discussions and collaborations. This work is supported by the National Natural Science Foundation of China under Grant No. 12175030.

Appendix A: Flow equations of the gluon and ghost self-energies in Yang-Mills theory at finite temperature

1. Feynman rules

First of all, we present the Feynman rules for relevant propagators and vertices at finite temperature and densities.

a. Gluon propagator

The kinetic term for the gluon field in Equation (48) in momentum space is given by

$$\Gamma_{k,2A} \equiv \frac{1}{2} \int \frac{d^4q}{(2\pi)^4} A^a_{\mu}(-q) q^2 \Big[\Big(Z^{\rm M}_{A,k}(q) \Pi^{\rm M}_{\mu\nu}(q) + Z^{\rm E}_{A,k}(q) \Pi^{\rm E}_{\mu\nu}(q) \Big) + \frac{1}{\xi} \Pi^{\parallel}_{\mu\nu}(q) \Big] A^a_{\nu}(q) , \quad (A1)$$

where the magnetic projection operator reads

$$\Pi^{\rm M}_{\mu\nu}(q) = (1 - \delta_{\mu0})(1 - \delta_{\nu0}) \left(\delta_{\mu\nu} - \frac{q_{\mu}q_{\nu}}{q^2}\right), \qquad (A2)$$

and the electric projection operator

$$\Pi_{\mu\nu}^{\rm E}(q) = \Pi_{\mu\nu}^{\perp}(q) - \Pi_{\mu\nu}^{\rm M}(q) \,, \tag{A3}$$

with the transverse and longitudinal tensors given by

$$\Pi_{\mu\nu}^{\perp}(q) = \delta_{\mu\nu} - \frac{q_{\mu}q_{\nu}}{q^2}, \quad \text{and} \quad \Pi_{\mu\nu}^{\parallel}(q) = \frac{q_{\mu}q_{\nu}}{q^2}, \quad (A4)$$

respectively. Note that in Equation (A1) different magnetic and electric gluonic dressing functions, i.e., $Z_{A,k}^{\mathrm{M}}(q) \neq Z_{A,k}^{\mathrm{E}}(q)$, are assumed at finite temperature. Differentiating Equation (A1) w.r.t. the gluon field twice, one obtains

$$(\Gamma_{k,2A}^{(2)AA})_{\mu\nu}^{ab}(q',q) \equiv \frac{\delta^2 \Gamma_{k,2A}}{\delta A^a_{\mu}(q')\delta A^b_{\nu}(q)}$$

$$= q^2 \Big[(Z^{\rm M}_{A,k}(q)\Pi^{\rm M}_{\mu\nu}(q) + Z^{\rm E}_{A,k}(q)\Pi^{\rm E}_{\mu\nu}(q)) + \frac{1}{\xi}\Pi^{\parallel}_{\mu\nu}(q) \Big]$$

$$\times \delta^{ab}(2\pi)^4 \delta^4(q'+q) .$$
(A5)

Moreover, the regulator for the gluon reads

$$(R_k^{AA})^{ab}_{\mu\nu}(q',q)$$

$$= \left[(Z_{A,k}^{M}q^2r_B(q^2/k^2)\Pi^{M}_{\mu\nu}(q) + Z_{A,k}^{E}q^2r_B(q^2/k^2)\Pi^{E}_{\mu\nu}(q)) + \frac{1}{\xi}q^2r_B(q^2/k^2)\Pi^{\parallel}_{\mu\nu}(q) \right] \delta^{ab}(2\pi)^4 \delta^4(q'+q),$$
(A6)

where $Z_{A,k}^{\mathrm{M}}$ and $Z_{A,k}^{\mathrm{E}}$ are independent of momentum q by contrast to those in Equation (A5). The threshold function $r_B(x)$ can be chosen to be that in Equation (10) or Equation (12). Therefore, the gluon propagator is readily obtained from Equation (21), as follows

$$\left(G_k^{AA}\right)_{\mu\nu}^{ab}(q,q') = (2\pi)^4 \delta^4 (q'+q) \left(G_k^{AA}\right)_{\mu\nu}^{ab}(q) \,, \quad (A7)$$

with

$$(G_k^{AA})^{ab}_{\mu\nu}(q) = (G_{A,k}^{M}(q)\Pi^{M}_{\mu\nu}(q) + G_{A,k}^{E}(q)\Pi^{E}_{\mu\nu}(q)) \delta^{ab},$$
(A8)

where one has

$$G_{A,k}^{\rm M}(q) = \frac{1}{q^2 \left[Z_{A,k}^{\rm M}(q) + Z_{A,k}^{\rm M} r_B(q^2/k^2) \right]}, \qquad (A9)$$

$$G_{A,k}^{\rm E}(q) = \frac{1}{q^2 \left[Z_{A,k}^{\rm E}(q) + Z_{A,k}^{\rm E} r_B(q^2/k^2) \right]} \,. \tag{A10}$$

Here the gauge parameter is chosen to be $\xi = 0$.

b. Ghost propagator

In the same way the kinetic term for the ghost field in Equation (48) reads

$$\Gamma_{k,2c} \equiv \int \frac{d^4q}{(2\pi)^4} Z_{c,k}(q) \bar{c}^a(-q) q^2 c^a(q) , \qquad (A11)$$

where we have used the convention of Fourier transformation for the Grassmann fields as follows

$$\bar{c}^{a}(x) = \int \frac{d^{4}q}{(2\pi)^{4}} \bar{c}^{a}(q) e^{iqx},$$
 (A12)

$$c^{a}(x) = \int \frac{d^{4}q}{(2\pi)^{4}} c^{a}(q) e^{iqx}$$
 (A13)

Then, it follows that

$$\left(\Gamma_{k,2c}^{(2)\bar{c}c}\right)^{ab}(q',q) \equiv \frac{\overrightarrow{\delta}}{\delta\bar{c}^{a}(q')}\Gamma_{k,2c}\frac{\overleftarrow{\delta}}{\delta c^{b}(q)}$$
$$=Z_{c,k}(q)q^{2}\delta^{ab}(2\pi)^{4}\delta^{4}(q'+q), \qquad (A14)$$

and

$$\left(\Gamma_{k,2c}^{(2)c\bar{c}}\right)^{ab}(q',q) \equiv \frac{\overrightarrow{\delta}}{\delta c^{a}(q')} \Gamma_{k,2c} \frac{\overleftarrow{\delta}}{\delta \overline{c}^{b}(q)}$$
$$= -Z_{c,k}(q'){q'}^{2} \delta^{ab}(2\pi)^{4} \delta^{4}(q'+q)$$
$$= -\left(\Gamma_{k,2c}^{(2)\bar{c}c}\right)^{ba}(q,q') = -\left[\left(\Gamma_{k,2c}^{(2)\bar{c}c}\right)^{T}\right]^{ab}(q',q), \quad (A15)$$

Note that, for a Grassmann field, the relation such as

$$\Gamma_{k,2c}^{(2)c\bar{c}} = -\left(\Gamma_{k,2c}^{(2)\bar{c}c}\right)^T,\tag{A16}$$

always holds. The regulator for the ghost field reads

$$\left(R_k^{\bar{c}c} \right)^{ab}(q',q) = Z_{c,k} q^2 r_B (q^2/k^2) \delta^{ab}(2\pi)^4 \delta^4(q'+q) ,$$
(A17)

and $R_k^{c\bar{c}} = -(R_k^{\bar{c}c})^T$. As a consequence, the \mathcal{P} matrix in Equation (58) for the ghost field reads

$$\mathcal{P}_{c} = \begin{pmatrix} 0 & -(\Gamma_{k,2c}^{(2)\bar{c}c} + R_{\bar{k}}^{\bar{c}c})^{T} \\ \Gamma_{k,2c}^{(2)\bar{c}c} + R_{\bar{k}}^{\bar{c}c} & 0 \end{pmatrix}, \quad (A18)$$

whose inverse matrix is just the ghost propagator which is given by

$$\left(\frac{1}{\mathcal{P}}\right)_c = \begin{pmatrix} 0 & G_k^{c\bar{c}} \\ -(G_k^{c\bar{c}})^T & 0 \end{pmatrix}, \qquad (A19)$$

with

$$G_k^{c\bar{c}} = \frac{1}{\Gamma_{k,2c}^{(2)\bar{c}c} + R_k^{\bar{c}c}} \,. \tag{A20}$$

Recovering the indices, one obtains the ghost propagator as follows

$$(G_k^{c\bar{c}})^{ab}(q,q') = (G_k^{c\bar{c}})^{ab}(q)(2\pi)^4 \delta^4(q+q')$$

= $G_k^c(q) \delta^{ab}(2\pi)^4 \delta^4(q+q')$, (A21)

with

$$G_k^c(q) = \frac{1}{q^2 \left[Z_{c,k}(q) + Z_{c,k} r_B(q^2/k^2) \right]} \,. \tag{A22}$$

c. Quark propagator

The kinetic term for the quark field in Equation (48) reads

$$\Gamma_{k,2q} \equiv \int \frac{d^4q}{(2\pi)^4} \bar{q}(-q) \Big[Z_{q,k}(q) i\gamma \cdot q + m_{q,k}(q) \Big] q(q) \,. \tag{A23}$$

It follows that

$$(\Gamma_{k,2q}^{(2)\bar{q}q})_{ij}(q',q) = \frac{\overrightarrow{\delta}}{\delta\bar{q}_i(q')} \Gamma_{k,2q} \frac{\overleftarrow{\delta}}{\delta q_j(q)}$$

$$= \left[Z_{q,k}(q) i q_\mu(\gamma_\mu)_{ij} + m_{q,k}(q) \delta_{ij} \right] (2\pi)^4 \delta^4(q'+q) ,$$
(A24)

and

$$\left(\Gamma_{k,2q}^{(2)q\bar{q}}\right)_{ij}(q',q) = \frac{\overrightarrow{\delta}}{\delta q_i(q')} \Gamma_{k,2q} \frac{\overleftarrow{\delta}}{\delta \bar{q}_j(q)}$$

$$= -\left[Z_{q,k}(q')iq'_{\mu}(\gamma_{\mu})_{ji} + m_{q,k}(q')\delta_{ji}\right](2\pi)^4 \delta^4(q+q')$$

$$= -\left[\left(Z_{q,k}(q')iq'_{\mu}\gamma_{\mu} + m_{q,k}(q')\right)^T\right]_{ij}(2\pi)^4 \delta^4(q+q')$$

$$= -\left[\left(\Gamma_{k,2q}^{(2)\bar{q}q}\right)^T\right]_{ij}(q',q).$$
(A25)

The regulator reads

$$\left(R_k^{\bar{q}q} \right)_{ij}(q',q) = Z_{q,k} i q \cdot \gamma_{ij} r_F(q^2/k^2) (2\pi)^4 \delta^4(q'+q) \,.$$
(A26)

The \mathcal{P} matrix for the quark field reads

$$\mathcal{P}_{q} = \begin{pmatrix} 0 & -(\Gamma_{k,2q}^{(2)\bar{q}q} + R_{k}^{\bar{q}q})^{T} \\ \Gamma_{k,2q}^{(2)\bar{q}q} + R_{k}^{\bar{q}q} & 0 \end{pmatrix}, \quad (A27)$$

and the relevant propagator is given by

$$\left(\frac{1}{\mathcal{P}}\right)_q = \begin{pmatrix} 0 & G_k^{q\bar{q}} \\ -(G_k^{q\bar{q}})^T & 0 \end{pmatrix}, \qquad (A28)$$

with

$$G_k^{q\bar{q}} = \frac{1}{\Gamma_{k,2q}^{(2)\bar{q}q} + R_k^{\bar{q}q}}.$$
 (A29)

Displaying the momentum explicitly, one arrives at the quark propagator as follows

$$G_k^{q\bar{q}}(q,q') = G_k^{q\bar{q}}(q)(2\pi)^4 \delta^4(q+q')$$

= $G_k^q(q)(2\pi)^4 \delta^4(q+q')$, (A30)

with

$$G_{k}^{q}(q) = \frac{1}{Z_{q,k}(q)i\gamma \cdot q + Z_{q,k}r_{F}(q^{2}/k^{2})i\gamma \cdot q + m_{q,k}(q)}.$$
(A31)

d. Ghost-gluon vertex

First of all, we consider the case in the vacuum. The action relevant to the ghost-gluon interaction in Equation (48) reads

$$\Gamma_{k,2cA} \equiv \int_{x} (-g) f^{abc} \partial_{\mu} \bar{c}^{a}(x) c^{b}(x) A^{c}_{\mu}(x)$$

=
$$\int \frac{d^{4}p}{(2\pi)^{4}} \frac{d^{4}q}{(2\pi)^{4}} (-g) f^{abc} i p_{\mu} \bar{c}^{a}(p) c^{b}(q) A^{c}_{\mu}(-p-q) ,$$
(A32)

which yields

a

$$\left(\Gamma_{k,2cA}^{(3)\bar{c}cA}\right)_{\mu}^{abc}(p,q,k) \equiv \frac{\delta}{\delta A_{\mu}^{c}(k)} \frac{\overrightarrow{\delta}}{\delta \bar{c}^{a}(p)} \Gamma_{k,2cA} \frac{\overleftarrow{\delta}}{\delta c^{b}(q)}$$
$$= -g f^{abc} i p_{\mu}(2\pi)^{4} \delta^{4}(p+q+k) \,. \tag{A33}$$

Thus, the Feynman rule for the ghost-gluon vertex in the vacuum is given as follows

$$= -g \left(S_{\bar{c}cA}^{(3)} \right)_{\mu}^{abc}(p,q,k)$$
(A34)

with the classical tensor of the ghost-gluon vertex defined by

$$(S^{(3)}_{\bar{c}cA})^{abc}_{\mu}(p,q,k) \equiv -ip_{\mu}f^{abc},$$
 (A35)

At finite temperature, the external leg of gluon would be split into the magnetic and electric sectors, and thus the general form for the ghost-gluon vertex at finite temperature reads

$$\sum_{a, b} \sum_{\mu' \neq \mu} \sum_{a, \mu' \neq \mu} \sum_{\mu' = -(S^{(3)}_{\bar{c}cA})^{abc}_{\mu'}(p, q, k) (\lambda_{\bar{c}cA})_{\mu'\mu}(k) .$$
(A36)

with

a

$$\left(\lambda_{\bar{c}cA}\right)_{\mu'\mu}(k) \equiv \lambda_{\bar{c}cA}^{\mathrm{M}} \Pi_{\mu'\mu}^{\mathrm{M}}(k) + \lambda_{\bar{c}cA}^{\mathrm{E}} \Pi_{\mu'\mu}^{\mathrm{E}}(k) \,, \quad (A37)$$

where $\lambda_{\bar{c}cA}^{\mathrm{M}}$ and $\lambda_{\bar{c}cA}^{\mathrm{E}}$ are the dressing couplings of the ghost-gluon vertex for the magnetic and electric components, respectively. Note that the couplings are dependent on the RG scale, and their subscript k has been suppressed.

e. Three- and four-gluon vertices

From the effective action in Equation (48), one is able to obtain the three-gluon vertex in the vacuum, as follows

$$\begin{split} & \left(\Gamma_{k}^{(3)A^{3}}\right)_{\mu_{1}\mu_{2}\mu_{3}}^{a_{1}a_{2}a_{3}}\left(q_{1},q_{2},q_{3}\right) \\ & = \frac{\delta^{3}\Gamma_{k}}{\delta A_{\mu_{1}}^{a_{1}}(q_{1})\delta A_{\mu_{2}}^{a_{2}}(q_{2})\delta A_{\mu_{3}}^{a_{3}}(q_{3})} \bigg|_{A=0} \\ & = (2\pi)^{4}\delta^{4}(q_{1}+q_{2}+q_{3})g\left(S_{A^{3}}^{(3)}\right)_{\mu_{1}\mu_{2}\mu_{3}}^{a_{1}a_{2}a_{3}}(q_{1},q_{2},q_{3}), \quad (A38) \end{split}$$

with the classical three-gluon tensor

$$\left(S_{A^3}^{(3)}\right)_{\mu_1\mu_2\mu_3}^{a_1a_2a_3}(q_1, q_2, q_3) \equiv -if^{a_1a_2a_3} \left[\delta_{\mu_1\mu_2}(q_1 - q_2)_{\mu_3} + \delta_{\mu_2\mu_3}(q_2 - q_3)_{\mu_1} + \delta_{\mu_3\mu_1}(q_3 - q_1)_{\mu_2}\right].$$
(A39)

In the same way, the four-gluon vertex reads

$$\begin{split} & \left(\Gamma_{k}^{(4)A^{4}}\right)_{\mu_{1}\mu_{2}\mu_{3}\mu_{4}}^{a_{1}a_{2}a_{3}a_{4}}(q_{1},q_{2},q_{3},q_{4}) \\ & = \frac{\delta^{4}\Gamma_{k,A}}{\delta A_{\mu_{1}}^{a_{1}}(q_{1})\delta A_{\mu_{2}}^{a_{2}}(q_{2})\delta A_{\mu_{3}}^{a_{3}}(q_{3})\delta A_{\mu_{4}}^{a_{4}}(q_{4})} \bigg|_{A=0} \\ & = (2\pi)^{4}\delta^{4}(q_{1}+q_{2}+q_{3}+q_{4})g^{2} \left(S_{A^{4}}^{(4)}\right)_{\mu_{1}\mu_{2}\mu_{3}\mu_{4}}^{a_{1}a_{2}a_{3}a_{4}}, \quad (A40) \end{split}$$

with the classical four-gluon tensor

$$(S_{A^4}^{(4)})^{a_1 a_2 a_3 a_4}_{\mu_1 \mu_2 \mu_3 \mu_4} \equiv f^{ea_1 a_2} f^{ea_3 a_4} (\delta_{\mu_1 \mu_3} \delta_{\mu_2 \mu_4} - \delta_{\mu_1 \mu_4} \delta_{\mu_2 \mu_3}) + f^{ea_1 a_3} f^{ea_2 a_4} (\delta_{\mu_1 \mu_2} \delta_{\mu_3 \mu_4} - \delta_{\mu_1 \mu_4} \delta_{\mu_2 \mu_3}) + f^{ea_1 a_4} f^{ea_2 a_3} (\delta_{\mu_1 \mu_2} \delta_{\mu_4 \mu_3} - \delta_{\mu_1 \mu_3} \delta_{\mu_4 \mu_2}).$$
(A41)

Similar with the case of ghost-gluon vertex, each external leg of the three- and four-gluon vertices should be split into a sum of the magnetic and electric components at finite temperature, and see, e.g., [57] for more details. Consequently, the three-gluon vertex at finite temperature reads

$$= - \left(S_{A^3}^{(3)}\right)_{\mu_1'\mu_2'\mu_3'}^{a_1a_2a_3}(q_1, q_2, q_3) = - \left(S_{A^3}^{(3)}\right)_{\mu_1'\mu_2'\mu_3'}^{a_1a_2a_3}(q_1, q_2, q_3) \left(\lambda_{A^3}\right)_{\mu_1\mu_2\mu_3}^{\mu_1'\mu_2'\mu_3'}(q_1, q_2, q_3),$$
(A42)

with

$$(\lambda_{A^3})^{\mu_1'\mu_2'\mu_3'}_{\mu_1\mu_2\mu_3}(q_1, q_2, q_3) \equiv \lambda^{\text{MMM}}_{A^3} (\Pi^{\text{MMM}})^{\mu_1'\mu_2'\mu_3'}_{\mu_1\mu_2\mu_3}(q_1, q_2, q_3) + \lambda^{\text{EMM}}_{A^3} (\Pi^{\text{EMM}})^{\mu_1'\mu_2'\mu_3'}_{\mu_1\mu_2\mu_3}(q_1, q_2, q_3) + \lambda^{\text{EEM}}_{A^3} (\Pi^{\text{EEM}})^{\mu_1'\mu_2'\mu_3'}_{\mu_1\mu_2\mu_3}(q_1, q_2, q_3) + \lambda^{\text{EEE}}_{A^3} (\Pi^{\text{EEE}})^{\mu_1'\mu_2'\mu_3'}_{\mu_1\mu_2\mu_3}(q_1, q_2, q_3) ,$$
 (A43)

where $\lambda_{A^3}^{\text{MMM}}$, $\lambda_{A^3}^{\text{EMM}}$, $\lambda_{A^3}^{\text{EEM}}$, $\lambda_{A^3}^{\text{EEE}}$ are the dressing threegluon couplings for different components, and the relevant projectors reads

$$(\Pi^{\text{MMM}})^{\mu'_1 \mu'_2 \mu'_3}_{\mu_1 \mu_2 \mu_3}(q_1, q_2, q_3) \equiv \Pi^{\text{M}}_{\mu'_1 \mu_1}(q_1) \Pi^{\text{M}}_{\mu'_2 \mu_2}(q_2) \Pi^{\text{M}}_{\mu'_3 \mu_3}(q_3)$$
(A44)

$$(\Pi^{\text{EEE}})^{\mu_1'\mu_2'\mu_3'}_{\mu_1\mu_2\mu_3}(q_1, q_2, q_3) \equiv \Pi^{\text{E}}_{\mu_1'\mu_1}(q_1)\Pi^{\text{E}}_{\mu_2'\mu_2}(q_2)\Pi^{\text{E}}_{\mu_3'\mu_3}(q_3),$$
(A45)

the projector with one electric gluon and two magnetic gluons

$$(\Pi^{\text{EMM}})^{\mu'_1\mu'_2\mu'_3}_{\mu_1\mu_2\mu_3}(q_1, q_2, q_3) \equiv \Pi^{\text{E}}_{\mu'_1\mu_1}(q_1)\Pi^{\text{M}}_{\mu'_2\mu_2}(q_2)\Pi^{\text{M}}_{\mu'_3\mu_3}(q_3) + \Pi^{\text{M}}_{\mu'_1\mu_1}(q_1)\Pi^{\text{E}}_{\mu'_2\mu_2}(q_2) \times \Pi^{\text{M}}_{\mu'_3\mu_3}(q_3) + \Pi^{\text{M}}_{\mu'_1\mu_1}(q_1)\Pi^{\text{M}}_{\mu'_2\mu_2}(q_2)\Pi^{\text{E}}_{\mu'_3\mu_3}(q_3) , \quad (A46)$$

the projector with two electric gluons and one magnetic gluon

$$(\Pi^{\text{EEM}})^{\mu'_1 \mu'_2 \mu'_3}_{\mu_1 \mu_2 \mu_3}(q_1, q_2, q_3) \equiv \Pi^{\text{E}}_{\mu'_1 \mu_1}(q_1) \Pi^{\text{E}}_{\mu'_2 \mu_2}(q_2) \Pi^{\text{M}}_{\mu'_3 \mu_3}(q_3) + \Pi^{\text{E}}_{\mu'_1 \mu_1}(q_1) \Pi^{\text{M}}_{\mu'_2 \mu_2}(q_2) \times \Pi^{\text{E}}_{\mu'_3 \mu_3}(q_3) + \Pi^{\text{M}}_{\mu'_1 \mu_1}(q_1) \Pi^{\text{E}}_{\mu'_2 \mu_2}(q_2) \Pi^{\text{E}}_{\mu'_3 \mu_3}(q_3).$$
 (A47)

The four-gluon vertex at finite temperature reads

$$= - \left(S_{A4}^{(4)}\right)_{\mu_{1}\mu_{2}\mu_{3}\mu_{4}}^{a_{1}a_{2}a_{3}a_{4}} \left(q_{1}, q_{2}, q_{3}, q_{4}\right)$$

$$= - \left(S_{A4}^{(4)}\right)_{\mu_{1}\mu_{2}\mu_{3}\mu_{4}}^{a_{1}a_{2}a_{3}a_{4}} \left(\lambda_{A4}\right)_{\mu_{1}\mu_{2}\mu_{3}\mu_{4}}^{\mu_{1}'\mu_{2}'\mu_{3}'\mu_{4}'} \left(q_{1}, q_{2}, q_{3}, q_{4}\right), \quad (A48)$$

with

$$\begin{aligned} & \left(\lambda_{A^4}\right)_{\mu_1\mu_2\mu_3\mu_4}^{\mu_1'\mu_2'\mu_3'\mu_4'}(q_1, q_2, q_3, q_4) \\ & \equiv \lambda_{A^4}^{\text{MMMM}} \left(\Pi^{\text{MMMM}}\right)_{\mu_1\mu_2\mu_3\mu_4}^{\mu_1'\mu_2'\mu_3'\mu_4'}(q_1, q_2, q_3, q_4) \\ & + \lambda_{A^4}^{\text{EMMM}} \left(\Pi^{\text{EMMM}}\right)_{\mu_1\mu_2\mu_3\mu_4}^{\mu_1'\mu_2'\mu_3'\mu_4'}(q_1, q_2, q_3, q_4) \\ & + \lambda_{A^4}^{\text{EEEM}} \left(\Pi^{\text{EEMM}}\right)_{\mu_1\mu_2\mu_3\mu_4}^{\mu_1'\mu_2'\mu_3'\mu_4'}(q_1, q_2, q_3, q_4) \\ & + \lambda_{A^4}^{\text{EEEEM}} \left(\Pi^{\text{EEEEM}}\right)_{\mu_1\mu_2\mu_3\mu_4}^{\mu_1'\mu_2'\mu_3'\mu_4'}(q_1, q_2, q_3, q_4) \\ & + \lambda_{A^4}^{\text{EEEEE}} \left(\Pi^{\text{EEEEE}}\right)_{\mu_1\mu_2\mu_3\mu_4}^{\mu_1'\mu_2'\mu_3'\mu_4'}(q_1, q_2, q_3, q_4), \end{aligned}$$
(A49)

where $\lambda_{A^4}^{\text{MMMM}}$, $\lambda_{A^4}^{\text{EMMM}}$, $\lambda_{A^4}^{\text{EEEM}}$, $\lambda_{A^4}^{\text{EEEM}}$, and $\lambda_{A^4}^{\text{EEEE}}$ are the dressing four-gluon couplings for different components, and the relevant projectors reads

$$(\Pi^{\text{MMMM}})^{\mu'_1 \mu'_2 \mu'_3 \mu'_4}_{\mu_1 \mu_2 \mu_3 \mu_4} (q_1, q_2, q_3, q_4) \equiv \Pi^{\text{M}}_{\mu'_1 \mu_1} (q_1) \Pi^{\text{M}}_{\mu'_2 \mu_2} (q_2) \Pi^{\text{M}}_{\mu'_3 \mu_3} (q_3) \Pi^{\text{M}}_{\mu'_4 \mu_4} (q_4) ,$$
 (A50)

and

$$(\Pi^{\text{EEEE}})^{\mu'_1 \mu'_2 \mu'_3 \mu'_4}_{\mu_1 \mu_2 \mu_3 \mu_4}(q_1, q_2, q_3, q_4) \equiv \Pi^{\text{E}}_{\mu'_1 \mu_1}(q_1) \Pi^{\text{E}}_{\mu'_2 \mu_2}(q_2) \Pi^{\text{E}}_{\mu'_3 \mu_3}(q_3) \Pi^{\text{E}}_{\mu'_4 \mu_4}(q_4),$$
 (A51)

the projector with one electric gluon and three magnetic

gluons

$$(\Pi^{\text{EMMM}})^{\mu_{1}'\mu_{2}'\mu_{3}'\mu_{4}'}_{\mu_{1}\mu_{2}\mu_{3}\mu_{4}}(q_{1},q_{2},q_{3},q_{4})$$

$$\equiv \Pi^{\text{E}}_{\mu_{1}'\mu_{1}}(q_{1})\Pi^{\text{M}}_{\mu_{2}'\mu_{2}}(q_{2})\Pi^{\text{M}}_{\mu_{3}'\mu_{3}}(q_{3})\Pi^{\text{M}}_{\mu_{4}'\mu_{4}}(q_{4})$$

$$+ \Pi^{\text{M}}_{\mu_{1}'\mu_{1}}(q_{1})\Pi^{\text{E}}_{\mu_{2}'\mu_{2}}(q_{2})\Pi^{\text{E}}_{\mu_{3}'\mu_{3}}(q_{3})\Pi^{\text{M}}_{\mu_{4}'\mu_{4}}(q_{4})$$

$$+ \Pi^{\text{M}}_{\mu_{1}'\mu_{1}}(q_{1})\Pi^{\text{M}}_{\mu_{2}'\mu_{2}}(q_{2})\Pi^{\text{E}}_{\mu_{3}'\mu_{3}}(q_{3})\Pi^{\text{M}}_{\mu_{4}'\mu_{4}}(q_{4})$$

$$+ \Pi^{\text{M}}_{\mu_{1}'\mu_{1}}(q_{1})\Pi^{\text{M}}_{\mu_{2}'\mu_{2}}(q_{2})\Pi^{\text{M}}_{\mu_{3}'\mu_{3}}(q_{3})\Pi^{\text{E}}_{\mu_{4}'\mu_{4}}(q_{4}) , \quad (A52)$$

the projector with three electric gluon and one magnetic gluons

$$(\Pi^{\text{EEEM}})^{\mu_{1}'\mu_{2}'\mu_{3}'\mu_{4}'}_{\mu_{1}\mu_{2}\mu_{3}\mu_{4}}(q_{1},q_{2},q_{3},q_{4})$$

$$\equiv \Pi^{\text{E}}_{\mu_{1}'\mu_{1}}(q_{1})\Pi^{\text{E}}_{\mu_{2}'\mu_{2}}(q_{2})\Pi^{\text{E}}_{\mu_{3}'\mu_{3}}(q_{3})\Pi^{\text{M}}_{\mu_{4}'\mu_{4}}(q_{4})$$

$$+ \Pi^{\text{E}}_{\mu_{1}'\mu_{1}}(q_{1})\Pi^{\text{E}}_{\mu_{2}'\mu_{2}}(q_{2})\Pi^{\text{M}}_{\mu_{3}'\mu_{3}}(q_{3})\Pi^{\text{E}}_{\mu_{4}'\mu_{4}}(q_{4})$$

$$+ \Pi^{\text{M}}_{\mu_{1}'\mu_{1}}(q_{1})\Pi^{\text{M}}_{\mu_{2}'\mu_{2}}(q_{2})\Pi^{\text{E}}_{\mu_{3}'\mu_{3}}(q_{3})\Pi^{\text{E}}_{\mu_{4}'\mu_{4}}(q_{4})$$

$$+ \Pi^{\text{M}}_{\mu_{1}'\mu_{1}}(q_{1})\Pi^{\text{E}}_{\mu_{2}'\mu_{2}}(q_{2})\Pi^{\text{E}}_{\mu_{3}'\mu_{3}}(q_{3})\Pi^{\text{E}}_{\mu_{4}'\mu_{4}}(q_{4}) , \quad (A53)$$

the projector with two electric gluons and two magnetic gluons

$$(\Pi^{\text{EEMM}})^{\mu'_{1}\mu'_{2}\mu'_{3}\mu'_{4}}_{\mu_{1}\mu_{2}\mu_{3}\mu_{4}}(q_{1},q_{2},q_{3},q_{4})$$

$$\equiv \Pi^{\text{E}}_{\mu'_{1}\mu_{1}}(q_{1})\Pi^{\text{E}}_{\mu'_{2}\mu_{2}}(q_{2})\Pi^{\text{M}}_{\mu'_{3}\mu_{3}}(q_{3})\Pi^{\text{M}}_{\mu'_{4}\mu_{4}}(q_{4})$$

$$+ \Pi^{\text{E}}_{\mu'_{1}\mu_{1}}(q_{1})\Pi^{\text{M}}_{\mu'_{2}\mu_{2}}(q_{2})\Pi^{\text{E}}_{\mu'_{3}\mu_{3}}(q_{3})\Pi^{\text{M}}_{\mu'_{4}\mu_{4}}(q_{4})$$

$$+ \Pi^{\text{M}}_{\mu'_{1}\mu_{1}}(q_{1})\Pi^{\text{E}}_{\mu'_{2}\mu_{2}}(q_{2})\Pi^{\text{E}}_{\mu'_{3}\mu_{3}}(q_{3})\Pi^{\text{M}}_{\mu'_{4}\mu_{4}}(q_{4})$$

$$+ \Pi^{\text{M}}_{\mu'_{1}\mu_{1}}(q_{1})\Pi^{\text{E}}_{\mu'_{2}\mu_{2}}(q_{2})\Pi^{\text{M}}_{\mu'_{3}\mu_{3}}(q_{3})\Pi^{\text{E}}_{\mu'_{4}\mu_{4}}(q_{4})$$

$$+ \Pi^{\text{M}}_{\mu'_{1}\mu_{1}}(q_{1})\Pi^{\text{E}}_{\mu'_{2}\mu_{2}}(q_{2})\Pi^{\text{E}}_{\mu'_{3}\mu_{3}}(q_{3})\Pi^{\text{E}}_{\mu'_{4}\mu_{4}}(q_{4})$$

$$+ \Pi^{\text{M}}_{\mu'_{1}\mu_{1}}(q_{1})\Pi^{\text{M}}_{\mu'_{2}\mu_{2}}(q_{2})\Pi^{\text{E}}_{\mu'_{3}\mu_{3}}(q_{3})\Pi^{\text{E}}_{\mu'_{4}\mu_{4}}(q_{4}) .$$

$$(A54)$$

2. Gluon self-energy

With the Feynman rules discussed in Appendix A 1, it is straightforward to write down expressions for the loop diagrams of the gluon self-energy as shown on the r.h.s. of flow equation in Figure 3. The first gluon loop reads

$$\sum_{a_{2},\mu_{2}}^{a_{1},\mu_{1}} \xrightarrow{(q-p)}{b_{2},\nu_{2}} \sum_{b,\nu}^{a_{1},\nu_{1}} \equiv \left(\Sigma_{a}^{AA}\right)_{\mu\nu}^{ab}(p).$$
(A55)

with

$$\begin{split} & \left(\Sigma_{a}^{AA}\right)_{\mu\nu}^{ab}(p) \\ &= \int \frac{d^{4}q}{(2\pi)^{4}} (-) \left(S_{A^{3}}^{(3)}\right)_{\mu'\mu_{1}'\mu_{2}'}^{aa_{1}a_{2}}(-p,-q+p,q) \\ & \times \left(\lambda_{A^{3}}\right)_{\mu\mu_{1}\mu_{2}}^{\mu'\mu_{1}'\mu_{2}'}(-p,-q+p,q) \left[G_{A}^{M}(q)\Pi_{\mu_{2}\nu_{2}}^{M}(q)\right. \\ & + G_{A}^{E}(q)\Pi_{\mu_{2}\nu_{2}}^{E}(q) \left] \delta^{a_{2}b_{2}}(-) \left(S_{A^{3}}^{(3)}\right)_{\nu'\nu_{1}'\nu_{2}'}^{bb_{1}b_{2}}(p,q-p,-q) \\ & \times \left(\lambda_{A^{3}}\right)_{\nu\nu_{1}\nu_{2}}^{\nu'\nu_{1}'\nu_{2}'}(p,q-p,-q) \left[G_{A}^{M}(q-p)\Pi_{\nu_{1}\mu_{1}}^{M}(q-p) \right. \\ & + G_{A}^{E}(q-p)\Pi_{\nu_{1}\mu_{1}}^{E}(q-p) \right] \delta^{b_{1}a_{1}}. \end{split}$$
(A56)

Projecting Equation (A56) onto the magnetic component, one arrives at

$$\begin{split} & \left(\Sigma_{a}^{AA}\right)_{\mu\nu}^{ab}(p)\left(\delta^{ab}\Pi_{\mu\nu}^{M}(p)\right) \\ = & N_{c}(N_{c}^{2}-1)\int\frac{d^{4}q}{(2\pi)^{4}} \left[\lambda_{A^{3}}^{MMM^{2}}G_{A}^{M}(q)G_{A}^{M}(q-p)C_{MM}^{M} \right. \\ & \left. + \lambda_{A^{3}}^{EEM^{2}}G_{A}^{E}(q)G_{A}^{E}(q-p)C_{EE}^{M} + \lambda_{A^{3}}^{EMM^{2}} \right. \\ & \left. \times \left(G_{A}^{M}(q)G_{A}^{E}(q-p)C_{ME}^{M} + G_{A}^{E}(q)G_{A}^{M}(q-p)C_{EM}^{M}\right)\right]. \end{split}$$

$$(A57)$$

Here we have defined several coefficients, which reads

$$C_{MM}^{M} = \frac{2\sin^{2}\theta}{p_{s}^{2} + q_{s}^{2} - 2p_{s}q_{s}\cos\theta} \left\{ 11p_{s}^{2}q_{s}^{2} + 4p_{s}^{4} + 4q_{s}^{4} + p_{s}q_{s} \left[p_{s}q_{s}\cos2\theta - 8\left(p_{s}^{2} + q_{s}^{2}\right)\cos\theta \right] \right\},$$
(A58)

where the two 4-momenta are $p = (p_0, \mathbf{p})$ and $q = (q_0, \mathbf{q})$, with $p_s = |\mathbf{p}|, q_s = |\mathbf{q}|$ and $\cos \theta = \mathbf{p} \cdot \mathbf{q}/(p_s q_s)$. In the same way, we have

$$C_{ME}^{M} = \frac{2(\cos 2\theta + 3)}{p_{s}^{2} + q_{s}^{2} - 2p_{s}q_{s}\cos\theta} \times \frac{\left[q_{0}p_{s}^{2} + p_{0}q_{s}^{2} - p_{s}q_{s}\left(p_{0} + q_{0}\right)\cos\theta\right]^{2}}{\left(p_{0} - q_{0}\right)^{2} + p_{s}^{2} + q_{s}^{2} - 2p_{s}q_{s}\cos\theta}.$$
 (A59)

The coefficient C^M_{EM} could be deduced from C^M_{ME} through the replacement as follows

$$C_{EM}^{M} = C_{ME}^{M} \Big|_{q \to -q+p}$$

= $\frac{2 \left(p_{s}q_{0} \cos \theta - p_{0}q_{s} \right)^{2}}{\left(q_{0}^{2} + q_{s}^{2} \right) \left(p_{s}^{2} - 2p_{s}q_{s} \cos \theta + q_{s}^{2} \right)}$
 $\times \left[4p_{s}^{2} - 8p_{s}q_{s} \cos \theta + (3 + \cos 2\theta)q_{s}^{2} \right].$ (A60)

Finally, the last one is given by

$$C_{EE}^{M} = \frac{4\sin^{2}\theta}{(q_{0}^{2} + q_{s}^{2})(p_{s}^{2} - 2p_{s}q_{s}\cos\theta + q_{s}^{2})}$$

$$\times \frac{1}{p_{s}^{2} + (p_{0} - q_{0})^{2} - 2p_{s}q_{s}\cos\theta + q_{s}^{2}}$$

$$\times \left\{ q_{s}^{4} + p_{s}^{2}q_{0}^{2} + \left(p_{0}^{2} + p_{s}^{2} - p_{0}q_{0} + q_{0}^{2}\right)q_{s}^{2} - p_{s}q_{s}\left[q_{0}\left(p_{0} + q_{0}\right) + 2q_{s}^{2}\right]\cos\theta \right\}^{2}.$$
(A61)

Projection of Equation (A56) onto the electric component yields

$$\begin{split} \left(\Sigma_{a}^{AA} \right)_{\mu\nu}^{ab}(p) \left(\delta^{ab} \Pi_{\mu\nu}^{\rm E}(p) \right) \\ = & N_{c} (N_{c}^{2} - 1) \int \frac{d^{4}q}{(2\pi)^{4}} \left[\lambda_{A^{3}}^{\rm EEE^{2}} G_{A}^{\rm E}(q) G_{A}^{\rm E}(q - p) C_{EE}^{E} \right. \\ & + \lambda_{A^{3}}^{\rm EMM^{2}} G_{A}^{\rm M}(q) G_{A}^{\rm M}(q - p) C_{MM}^{E} + \lambda_{A^{3}}^{\rm EEM^{2}} \\ & \times \left(G_{A}^{\rm M}(q) G_{A}^{\rm E}(q - p) C_{ME}^{E} + G_{A}^{\rm E}(q) G_{A}^{\rm M}(q - p) C_{EM}^{E} \right) \right]. \end{split}$$

$$(A62)$$

There are four coefficients as well, and their explicit ex-

pressions are given as follows,

$$\begin{aligned} C_{EE}^{E} &= \frac{1}{\left(p_{0}^{2} + p_{s}^{2}\right)\left(q_{0}^{2} + q_{s}^{2}\right)} \frac{1}{p_{s}^{2} - 2p_{s}q_{s}\cos\theta + q_{s}^{2}} \\ &\times \frac{1}{p_{s}^{2} + \left(p_{0} - q_{0}\right)^{2} - 2p_{s}q_{s}\cos\theta + q_{s}^{2}} \\ &\times \left\{ p_{s}q_{s} \left[\left(2p_{s}^{2}q_{0} + p_{0}q_{0}\left(p_{0} + q_{0}\right) + 2p_{0}q_{s}^{2} \right)\cos2\theta \right. \\ &+ \left(p_{0} + q_{0}\right) \left(2p_{0}^{2} - 3p_{0}q_{0} + 2\left(p_{s}^{2} + q_{0}^{2} + q_{s}^{2}\right)\right) \right] \\ &- 2\left[p_{s}^{2}q_{0}\left(p_{0}^{2} + p_{s}^{2} - p_{0}q_{0} + q_{0}^{2}\right) + \left(p_{0}^{3} - p_{0}^{2}q_{0} \right. \\ &+ \left. 2p_{s}^{2}q_{0} + p_{0}\left(2p_{s}^{2} + q_{0}^{2}\right)\right) q_{s}^{2} + p_{0}q_{s}^{4} \right]\cos\theta \right\}^{2}, \end{aligned}$$
(A63)

coefficient C^E_{ME}

$$C_{ME}^{E} = \frac{4\sin^{2}\theta}{(p_{0}^{2} + p_{s}^{2})(p_{s}^{2} - 2p_{s}q_{s}\cos\theta + q_{s}^{2})}$$

$$\times \frac{1}{p_{s}^{2} + (p_{0} - q_{0})^{2} - 2p_{s}q_{s}\cos\theta + q_{s}^{2}}$$

$$\times \left[p_{s}^{2}\left(p_{0}^{2} + p_{s}^{2} - p_{0}q_{0} + q_{0}^{2}\right)\right]$$

$$- p_{s}q_{s}\left(2p_{s}^{2} + p_{0}\left(p_{0} + q_{0}\right)\right)\cos\theta + \left(p_{0}^{2} + p_{s}^{2}\right)q_{s}^{2}\right]^{2},$$
(A64)

coefficient C_{EM}^E

$$C_{EM}^{E} = C_{ME}^{E} \Big|_{q \to -q+p}$$

$$= \frac{4 \sin^{2} \theta}{(p_{0}^{2} + p_{s}^{2}) (q_{0}^{2} + q_{s}^{2})} \frac{1}{p_{s}^{2} - 2p_{s}q_{s} \cos \theta + q_{s}^{2}}$$

$$\times \left[p_{s}^{2} \left(q_{0}^{2} + q_{s}^{2} \right) + p_{0}^{2}q_{s}^{2} - p_{0}p_{s}q_{0}q_{s} \cos \theta \right]^{2}, \quad (A65)$$

and coefficient C^E_{MM}

$$C_{MM}^{E} = \frac{2 \left(p_{s}q_{0} - p_{0}q_{s}\cos\theta \right)^{2}}{\left(p_{0}^{2} + p_{s}^{2} \right) \left(p_{s}^{2} - 2p_{s}q_{s}\cos\theta + q_{s}^{2} \right)} \\ \times \left(3p_{s}^{2} + p_{s}^{2}\cos2\theta - 8p_{s}q_{s}\cos\theta + 4q_{s}^{2} \right) .$$
(A66)

The ghost loop of the gluon self-energy, i.e., the second

diagram on the r.h.s. of flow equation in Figure 3, reads

$$\sum_{a,\mu}^{p \leftarrow a_1 \quad (q-p) \quad b_1} \sum_{b,\nu}^{b_1 \quad (q-p) \quad b_1} \equiv \left(\Sigma_b^{AA} \right)^{ab}_{\mu\nu}(p) \,. \tag{A67}$$

with

$$\begin{aligned} & \left(\Sigma_{b}^{AA}\right)_{\mu\nu}^{ab}(p) \\ &= \int \frac{d^{4}q}{(2\pi)^{4}}(-) \left(S_{\bar{c}cA}^{(3)}\right)_{\mu'}^{a_{1}a_{2}a}(-q+p,q,-p) \left(\lambda_{\bar{c}cA}\right)_{\mu'\mu}(-p) \\ & \times G_{c}(q) \delta^{a_{2}b_{2}}(-) \left(S_{\bar{c}cA}^{(3)}\right)_{\nu'}^{b_{2}b_{1}b}(-q,q-p,p) \left(\lambda_{\bar{c}cA}\right)_{\nu'\nu}(p) \\ & \times G_{c}(q-p) \delta^{b_{1}a_{1}}. \end{aligned}$$
(A68)

Projecting Equation (A68) onto the magnetic component leads us to

$$(\Sigma_b^{AA})^{ab}_{\mu\nu}(p) \left(\delta^{ab}\Pi^{\rm M}_{\mu\nu}(p)\right)$$

$$= \int \frac{d^4q}{(2\pi)^4} N_c (N_c^2 - 1) (\lambda_{\bar{c}cA}^{\rm M})^2 G_c(q) G_c(q - p) C_M^g ,$$
(A69)

with

$$C_M^g = q_s^2 \sin^2 \theta \,. \tag{A70}$$

And the electric component is given by

$$(\Sigma_b^{AA})^{ab}_{\mu\nu}(p) \left(\delta^{ab} \Pi^{\rm E}_{\mu\nu}(p)\right)$$

$$= \int \frac{d^4q}{(2\pi)^4} N_c (N_c^2 - 1) (\lambda_{\bar{c}cA}^{\rm E})^2 G_c(q) G_c(q-p) C_E^g,$$
(A71)

with

$$C_E^g = \frac{\left(p_s q_0 - p_0 q_s \cos\theta\right)^2}{p_0^2 + p_s^2} \,. \tag{A72}$$

The tadpole diagram of the gluon self-energy due to the four-gluon vertex, i.e., the third diagram on the r.h.s. of flow equation in Figure 3, reads

$$\sum_{\substack{p+\mu\\p\mu\nu}\\p\mu\nu} \sum_{\substack{p\nu\nu\\p\mu\nu}\\p\mu\nu} \equiv \left(\Sigma_c^{AA}\right)_{\mu\nu}^{ab}(p).$$
(A73)

with

$$(\Sigma_{c}^{AA})_{\mu\nu}^{ab}(p)$$

$$= \int \frac{d^{4}q}{(2\pi)^{4}} (-) (S_{A^{4}}^{(4)})_{\mu'\mu_{1}'\nu_{1}'\nu'}^{aa_{1}b_{1}b} (\lambda_{A^{4}})_{\mu\mu_{1}\nu_{1}\nu'}^{\mu'\mu_{1}'\nu_{1}'\nu'} (-p, -q, q, p)$$

$$\times \left(G_{A}^{M}(q)\Pi_{\mu_{1}\nu_{1}}^{M}(q) + G_{A}^{E}(q)\Pi_{\mu_{1}\nu_{1}}^{E}(q) \right) \delta^{a_{1}b_{1}}.$$
 (A74)

Projecting Equation (A74) onto the magnetic component leaves us with

$$\begin{split} \left(\Sigma_{c}^{AA}\right)_{\mu\nu}^{ab}(p) \left(\delta^{ab}\Pi_{\mu\nu}^{M}(p)\right) \\ &= \int \frac{d^{4}q}{(2\pi)^{4}} N_{c}(N_{c}^{2}-1) \Big[\lambda_{A^{4}}^{MMMM}G_{A}^{M}(q)C_{MM}^{t} \\ &+ \lambda_{A^{4}}^{EEMM}G_{A}^{E}(q)C_{ME}^{t}\Big], \end{split}$$
(A75)

with

$$C_{MM}^t = \cos(2\theta) - 5, \qquad (A76)$$

$$C_{ME}^{t} = -\frac{2\left(q_{0}^{2} + q_{0}^{2}\cos^{2}\theta + 2q_{s}^{2}\right)}{q_{0}^{2} + q_{s}^{2}}.$$
 (A77)

The electric component reads

$$\begin{split} & \left(\Sigma_{c}^{AA}\right)_{\mu\nu}^{ab}(p)\left(\delta^{ab}\Pi_{\mu\nu}^{\mathrm{E}}(p)\right) \\ &= \int \frac{d^{4}q}{(2\pi)^{4}} N_{c}(N_{c}^{2}-1) \left[\lambda_{A^{4}}^{\mathrm{EEMM}}G_{A}^{\mathrm{M}}(q)C_{EM}^{t} \right. \\ & \left. + \lambda_{A^{4}}^{\mathrm{EEEE}}G_{A}^{\mathrm{E}}(q)C_{EE}^{t} \right], \end{split}$$
(A78)

with

$$C_{EM}^{t} = -\frac{2\left(p_{0}^{2} + p_{0}^{2}\cos^{2}\theta + 2p_{s}^{2}\right)}{p_{0}^{2} + p_{s}^{2}},$$
 (A79)

$$C_{EE}^{t} = -\frac{2\left[p_{s}^{2}q_{0}^{2} - 2p_{0}p_{s}q_{0}q_{s}\cos\theta + p_{0}^{2}\left(q_{0}^{2}\sin^{2}\theta + q_{s}^{2}\right)\right]}{\left(p_{0}^{2} + p_{s}^{2}\right)\left(q_{0}^{2} + q_{s}^{2}\right)},$$
(A80)

Substituting Eqs. (A57), (A62), (A69), (A71), (A75), (A78) into the flow equation in Figure 3, one obtains the flow equation of the magnetic gluon dressing function

$$\begin{aligned} \partial_t Z^{\mathrm{M}}_{A,k}(p) \\ &= -\frac{N_c}{2p^2} \int \frac{d^4q}{(2\pi)^4} \Biggl\{ \Biggl[\lambda^{\mathrm{MMM}^2}_{A^3}(\tilde{\partial}_t G^{\mathrm{M}}_A(q)) G^{\mathrm{M}}_A(q-p) C^{M}_{MM} \\ &+ \lambda^{\mathrm{EEM}^2}_{A^3}(\tilde{\partial}_t G^{\mathrm{E}}_A(q)) G^{\mathrm{E}}_A(q-p) C^{M}_{EE} + \lambda^{\mathrm{EMM}^2}_{A^3} \Bigl((\tilde{\partial}_t G^{\mathrm{M}}_A(q)) \\ &\times G^{\mathrm{E}}_A(q-p) C^{M}_{ME} + (\tilde{\partial}_t G^{\mathrm{E}}_A(q)) G^{\mathrm{M}}_A(q-p) C^{M}_{EM} \Bigr) \Biggr] \\ &- 2(\lambda^{\mathrm{M}}_{\bar{c}cA})^2 (\tilde{\partial}_t G_c(q)) G_c(q-p) C^{g}_M + \frac{1}{2} \Bigl[\lambda^{\mathrm{MMMM}}_{A^4} \\ &\times (\tilde{\partial}_t G^{\mathrm{M}}_A(q)) C^{t}_{MM} + \lambda^{\mathrm{EEMM}}_{A^4} (\tilde{\partial}_t G^{\mathrm{E}}_A(q)) C^{t}_{ME} \Bigr] \Biggr\}, \end{aligned}$$

$$(A81)$$

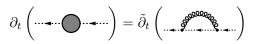


FIG. 59. Diagrammatic representation of the flow equation for the ghost self-energy in Yang-Mills theory.

and the flow equation of the electric gluon dressing function

$$\begin{aligned} \partial_t Z_{A,k}^{\rm E}(p) \\ &= -\frac{N_c}{p^2} \int \frac{d^4 q}{(2\pi)^4} \Biggl\{ \Biggl[\lambda_{A^3}^{\rm EEE^2}(\tilde{\partial}_t G_A^{\rm E}(q)) G_A^{\rm E}(q-p) C_{EE}^E \\ &+ \lambda_{A^3}^{\rm EMM^2}(\tilde{\partial}_t G_A^{\rm M}(q)) G_A^{\rm M}(q-p) C_{MM}^E + \lambda_{A^3}^{\rm EEM^2} \Bigl((\tilde{\partial}_t G_A^{\rm M}(q)) \\ &\times G_A^{\rm E}(q-p) C_{ME}^E + (\tilde{\partial}_t G_A^{\rm E}(q)) G_A^{\rm M}(q-p) C_{EM}^E \Bigr) \Biggr] \\ &- 2(\lambda_{ccA}^{\rm E})^2 (\tilde{\partial}_t G_c(q)) G_c(q-p) C_E^g + \frac{1}{2} \Bigl[\lambda_{A^4}^{\rm EEMM} \\ &\times (\tilde{\partial}_t G_A^{\rm M}(q)) C_{EM}^t + \lambda_{A^4}^{\rm EEEE}(\tilde{\partial}_t G_A^{\rm E}(q)) C_{EE}^t \Biggr] \Biggr\}, \quad (A82) \end{aligned}$$

3. Ghost self-energy

The flow equation of the ghost self-energy in Yang-Mills theory is depicted in Figure 59. The one-loop diagram on the r.h.s. reads

$$\sum_{a}^{a_{2},\mu_{2}} \xrightarrow{\rightarrow (q-p)}_{b_{2},\nu_{2}} \equiv \left(\Sigma^{\bar{c}c}\right)^{ab}(p) .$$
(A83)

with

$$\begin{split} \left(\Sigma^{\bar{c}c}\right)^{ab}(p) \\ &= \int \frac{d^4q}{(2\pi)^4} (-) \left(S^{(3)}_{\bar{c}cA}\right)^{aa_1a_2}_{\mu'_2} (-p,q,-q+p) \\ &\times \left(\lambda_{\bar{c}cA}\right)_{\mu'_2\mu_2} (-q+p) G_c(q) \delta^{a_1b_1} \\ &\times (-) \left(S^{(3)}_{\bar{c}cA}\right)^{b_1bb_2}_{\nu'_2} (-q,p,q-p) \\ &\times \left(\lambda_{\bar{c}cA}\right)_{\nu'_2\nu_2} (q-p) \left[G^{\rm M}_A(q-p)\Pi^{\rm M}_{\mu_2\nu_2}(q-p) \\ &+ G^{\rm E}_A(q-p)\Pi^{\rm E}_{\mu_2\nu_2}(q-p)\right] \delta^{a_2b_2} \,. \end{split}$$
(A84)

$$(\Sigma^{\bar{c}c})^{ab}(p)\delta^{ab}$$

$$= \int \frac{d^4q}{(2\pi)^4} N_c (N_c^2 - 1) \Big[(\lambda_{\bar{c}cA}^{\rm M})^2 G_A^{\rm M}(q - p) G_c(q) C_M^{\bar{c}c} \\
+ (\lambda_{\bar{c}cA}^{\rm E})^2 G_A^{\rm E}(q - p) G_c(q) C_E^{\bar{c}c} \Big],$$
(A85)

with

$$C_M^{\bar{c}c} = \frac{p_s^2 q_s^2 \sin^2 \theta}{p_s^2 - 2p_s q_s \cos \theta + q_s^2},$$
 (A86)

$$C_{E}^{\bar{c}c} = \frac{1}{\left(p_{s}^{2} - 2p_{s}q_{s}\cos\theta + q_{s}^{2}\right)}$$

$$\times \frac{\left[p_{s}^{2}q_{0} - p_{s}q_{s}\left(p_{0} + q_{0}\right)\cos\theta + p_{0}q_{s}^{2}\right]^{2}}{p_{s}^{2} + \left(p_{0} - q_{0}\right)^{2} - 2p_{s}q_{s}\cos\theta + q_{s}^{2}}.$$
 (A87)

In the following we also need the expression in Equation (A85) with the replacement of the internal momentum $q \rightarrow -q + p$, which reads

$$\begin{split} & \left(\Sigma^{\bar{c}c}\right)^{ab}(p)\delta^{ab} \\ &= \int \frac{d^4q}{(2\pi)^4} N_c (N_c^2 - 1) \left[(\lambda_{\bar{c}cA}^{\rm M})^2 G_A^{\rm M}(q) G_c(q-p) C_M'^{\bar{c}c} \right] \\ &+ (\lambda_{\bar{c}cA}^{\rm E})^2 G_A^{\rm E}(q) G_c(q-p) C_E'^{\bar{c}c} \end{split}$$
(A88)

with

$$C_M^{\prime \bar{c}c} = C_M^{\bar{c}c} \Big|_{q \to -q+p}, \quad C_E^{\prime \bar{c}c} = C_E^{\bar{c}c} \Big|_{q \to -q+p}.$$
(A89)

Finally, inserting Eqs. (A85) and (A88) into the flow equation in Figure 59, one is led to the flow equation of the ghost dressing function, as follows

$$\partial_t Z_{c,k}(p)$$

$$= -\frac{N_c}{p^2} \int \frac{d^4 q}{(2\pi)^4} \left\{ \left[(\lambda_{\bar{c}cA}^{\rm M})^2 G_A^{\rm M}(q-p) (\tilde{\partial}_t G_c(q)) C_M^{\bar{c}c} \right] + (\lambda_{\bar{c}cA}^{\rm E})^2 G_A^{\rm E}(q-p) (\tilde{\partial}_t G_c(q)) C_E^{\bar{c}c} \right] + \left[(\lambda_{\bar{c}cA}^{\rm M})^2 (\tilde{\partial}_t G_A^{\rm M}(q)) G_c(q-p) C_M'^{\bar{c}c} + (\lambda_{\bar{c}cA}^{\rm E})^2 (\tilde{\partial}_t G_A^{\rm E}(q)) G_c(q-p) C_E'^{\bar{c}c} \right] \right\}.$$
(A90)

Appendix B: Fierz-complete basis of four-quark interactions of $N_f = 2$ flavors

Here we list the Fierz-complete basis of four-quark interactions of $N_f = 2$ flavors Equation (82), see also e.g., [58, 61, 92]. The ten different channels can be classified into four different subsets according to their invariance or not, under the global transformations of the groups $SU_V(N_f)$, $U_V(1)$, $SU_A(N_f)$, and $U_A(1)$. Of the ten channels, several are invariant under all the transformations mentioned above, which read

$$\mathcal{O}_{ijlm}^{(V-A)}\bar{q}_i q_j \bar{q}_l q_m = (\bar{q}\gamma_\mu T^0 q)^2 - (\bar{q}i\gamma_\mu\gamma_5 T^0 q)^2, \quad (B1)$$

$$\mathcal{O}_{ijlm}^{(V+A)}\bar{q}_i q_j \bar{q}_l q_m = (\bar{q}\gamma_\mu T^0 q)^2 + (\bar{q}i\gamma_\mu\gamma_5 T^0 q)^2, \quad (B2)$$

$$\mathcal{O}_{ijlm}^{(S-P)_{+}} \bar{q}_{i} q_{j} \bar{q}_{l} q_{m} = (\bar{q} T^{0} q)^{2} - (\bar{q} \gamma_{5} T^{0} q)^{2} + (\bar{q} T^{a} q)^{2} - (\bar{q} \gamma_{5} T^{a} q)^{2}, \qquad (B3)$$

$$\mathcal{O}_{ijlm}^{(V-A)^{\mathrm{adj}}}\bar{q}_iq_j\bar{q}_lq_m = (\bar{q}\gamma_\mu T^0 t^a q)^2 - (\bar{q}i\gamma_\mu\gamma_5 T^0 t^a q)^2,$$
(B4)

where generators of the flavor $SU(N_f)$ group and the color $SU(N_c)$ group are denoted by T^a 's and t^a 's, respectively, and summation for the indices is assumed. Furthermore, one has $T^0 = 1/\sqrt{2N_f} \mathbb{1}_{N_f \times N_f}$. Another two channels, given by

$$\mathcal{O}_{ijlm}^{(S+P)-}\bar{q}_i q_j \bar{q}_l q_m = (\bar{q} T^0 q)^2 + (\bar{q} \gamma_5 T^0 q)^2 - (\bar{q} \gamma_5 T^a q)^2 - (\bar{q} \gamma_5 T^a q)^2 , \qquad (B5)$$

$$\mathcal{O}_{ijlm}^{(S+P)_{-}^{\mathrm{adj}}}\bar{q}_{i}q_{j}\bar{q}_{l}q_{m} = (\bar{q}\,T^{0}t^{a}q)^{2} + (\bar{q}\,\gamma_{5}T^{0}t^{a}q)^{2} - (\bar{q}\,T^{a}t^{b}q)^{2} - (\bar{q}\,\gamma_{5}T^{a}t^{b}q)^{2}, \quad (\mathrm{B6})$$

break the symmetry of $U_{\rm A}(1)$ while preserve $SU_{\rm V}(N_f) \otimes U_{\rm V}(1) \otimes SU_{\rm A}(N_f)$. The two channels that read

$$\mathcal{O}_{ijlm}^{(S-P)-}\bar{q}_i q_j \bar{q}_l q_m = (\bar{q} T^0 q)^2 - (\bar{q} \gamma_5 T^0 q)^2 - (\bar{q} T^a q)^2 + (\bar{q} \gamma_5 T^a q)^2, \quad (B7)$$
$$\mathcal{O}_{ijlm}^{(S-P)^{\rm adj}} \bar{q}_i q_j \bar{q}_l q_m = (\bar{q} T^0 t^a q)^2 - (\bar{q} \gamma_5 T^0 t^a q)^2 - (\bar{q} T^a t^b q)^2 + (\bar{q} \gamma_5 T^a t^b q)^2, \quad (B8)$$

break $SU_{\rm A}(N_f)$ while preserve $SU_{\rm V}(N_f) \otimes U_{\rm V}(1) \otimes U_{\rm A}(1)$. The last two independent channels, viz.,

$$\mathcal{O}_{ijlm}^{(S+P)_{+}}\bar{q}_{i}q_{j}\bar{q}_{l}q_{m} = (\bar{q}T^{0}q)^{2} + (\bar{q}\gamma_{5}T^{0}q)^{2} + (\bar{q}T^{a}q)^{2} + (\bar{q}\gamma_{5}T^{a}q)^{2}, \quad (B9)$$

$$\mathcal{O}_{ijlm}^{(S+P)_{+}^{adj}} \bar{q}_{i}q_{j}\bar{q}_{l}q_{m} = (\bar{q} T^{0}t^{a}q)^{2} + (\bar{q} \gamma_{5}T^{0}t^{a}q)^{2} + (\bar{q} T^{a}t^{b}q)^{2} + (\bar{q} \gamma_{5}T^{a}t^{b}q)^{2}.$$
(B10)

break both $U_{\rm A}(1)$ and $SU_{\rm A}(N_f)$, while preserve $SU_{\rm V}(N_f) \otimes U_{\rm V}(1)$.

Moreover, it is also useful to combine linearly several different channels of the four-quark couplings to form new independent elements of basis. For instance, the four scalar-pseudoscalar channels as follows

$$\mathcal{O}^{\sigma}_{ijlm}\bar{q}_iq_j\bar{q}_lq_m = (\bar{q}\,T^0q)^2\,,\tag{B11}$$

$$\mathcal{O}^{\pi}_{ijlm}\bar{q}_i q_j \bar{q}_l q_m = -\left(\bar{q}\,\gamma_5 T^a q\right)^2,\qquad(B12)$$

$$\mathcal{O}^a_{ijlm}\bar{q}_i q_j \bar{q}_l q_m = (\bar{q} T^a q)^2, \qquad (B13)$$

$$\mathcal{O}^{\eta}_{ijlm}\bar{q}_iq_j\bar{q}_lq_m = -\left(\bar{q}\,\gamma_5 T^0 q\right)^2,\qquad(B14)$$

are obtained from linear combinations of $\mathcal{O}^{(S-P)_+}$ in Equation (B3), $\mathcal{O}^{(S+P)_-}$ in Equation (B5), $\mathcal{O}^{(S-P)_-}$ in Equation (B7), and $\mathcal{O}^{(S+P)_+}$ in Equation (B9).

Appendix C: Some flow functions

In this appendix we present explicit expressions for some flow equations. The threshold functions involved in this appendix can be found in, e.g., [18, 148].

The anomalous dimension of quarks $\eta_{q,k}$ in Equation (188) reads

$$\begin{split} \eta_{q,k} &= \frac{1}{24\pi^2 N_f} (4 - \eta_{\phi,k}) \bar{h}_k^2 \\ &\times \left\{ (N_f^2 - 1) \mathcal{F} \mathcal{B}_{(1,2)}(\tilde{m}_{q,k}^2, \tilde{m}_{\pi,k}^2; T, \mu_q, p_{0,\text{ex}}) \\ &+ \mathcal{F} \mathcal{B}_{(1,2)}(\tilde{m}_{q,k}^2, \tilde{m}_{\sigma,k}^2; T, \mu_q, p_{0,\text{ex}}) \right\} \\ &+ \frac{1}{24\pi^2} \frac{N_c^2 - 1}{2N_c} g_{\bar{q}Aq,k}^2 \\ &\times \left\{ 2(4 - \eta_{A,k}) \mathcal{F} \mathcal{B}_{(1,2)}(\tilde{m}_{q,k}^2, 0; T, \mu_q, p_{0,\text{ex}}) \\ &+ 3(3 - \eta_{q,k}) \Big(\mathcal{F} \mathcal{B}_{(1,1)}(\tilde{m}_{q,k}^2, 0; T, \mu_q, p_{0,\text{ex}}) \\ &- 2\mathcal{F} \mathcal{B}_{(2,1)}(\tilde{m}_{q,k}^2, 0; T, \mu_q, p_{0,\text{ex}}) \Big) \right\}, \end{split}$$
(C1)

with $N_f = 2$ and $N_c = 3$. The anomalous dimension of mesons at p = 0 in Equation (194) reads

$$\eta_{\phi,k}(0) = \frac{\bar{Z}_{\phi,k}}{Z_{\phi,k}(0)} \\ \times \frac{1}{6\pi^2} \left\{ \frac{4}{k^2} \bar{\kappa}_k (\bar{V}_k^{\prime\prime}(\bar{\kappa}_k))^2 \mathcal{BB}_{(2,2)}(\tilde{m}_{\pi,k}^2, \tilde{m}_{\sigma,k}^2; T) \right. \\ \left. + N_c \bar{h}_k^2 \Big[(2\eta_{q,k} - 3) \mathcal{F}_{(2)}(\tilde{m}_{q,k}^2; T, \mu_q) \\ \left. - 4(\eta_{q,k} - 2) \mathcal{F}_{(3)}(\tilde{m}_{q,k}^2; T, \mu_q) \Big] \right\},$$
(C2)

and that at $p_0 = 0$ and $p^2 = k^2$ in Equation (192) reads $\eta_{\phi,k}(0,k)$

$$= \frac{2}{3\pi^2} \frac{1}{k^2} \bar{\kappa}_k (\bar{V}_k''(\bar{\kappa}_k))^2 \mathcal{BB}_{(2,2)}(\tilde{m}_{\pi,k}^2, \tilde{m}_{\sigma,k}^2; T) - \frac{N_c}{\pi^2} \bar{h}_k^2 \int_0^1 dx \left[(1 - \eta_{q,k}) \sqrt{x} + \eta_{q,k} x \right] \times \int_{-1}^1 d\cos\theta \left\{ \left[\left(\mathcal{FF}_{(1,1)}(\tilde{m}_{q,k}^2, \tilde{m}_{q,k}^2) - \mathcal{F}_{(2)}(\tilde{m}_{q,k}^2) \right) \right] - \left(\mathcal{FF}_{(2,1)}(\tilde{m}_{q,k}^2, \tilde{m}_{q,k}^2) - \mathcal{F}_{(3)}(\tilde{m}_{q,k}^2) \right) \right] + \left[\left(\sqrt{x} - \cos\theta \right) \left(1 + r_F(x') \right) \mathcal{FF}_{(2,1)}(\tilde{m}_{q,k}^2, \tilde{m}_{q,k}^2) - \mathcal{F}_{(3)}(\tilde{m}_{q,k}^2) \right] - \frac{1}{2} \left[\left(\sqrt{x} - \cos\theta \right) \left(1 + r_F(x') \right) \times \mathcal{FF}_{(1,1)}(\tilde{m}_{q,k}^2, \tilde{m}_{q,k}^2) - \mathcal{F}_{(2)}(\tilde{m}_{q,k}^2) \right] \right\},$$
(C3)

with $x = q^2/k^2$ and $x' = (q - p)^2/k^2$, where q and p stand for the loop and external 3-momenta, respectively, and θ is the angle between them. The external momentum is chosen to be |p| = k.

The contribution to the gluon anomalous dimension from the quark loop reads

$$\eta_{A}^{q} = -\frac{N_{f}}{\pi^{2}} g_{\bar{q}Aq,k}^{2} \int_{0}^{1} dx \left[(1 - \eta_{q,k}) \sqrt{x} + \eta_{q,k} x \right] \\ \times \int_{-1}^{1} d\cos\theta \left[\left(\mathcal{FF}_{(1,1)}(\tilde{m}_{q,k}^{2}, \tilde{m}_{q,k}^{2}) - \mathcal{FF}_{(2,1)}(\tilde{m}_{q,k}^{2}, \tilde{m}_{q,k}^{2}) \right) + \left(\sqrt{x} \cos^{2}\theta - \cos\theta \right) \\ \times \left(1 + r_{F}(x') \right) \left(\mathcal{FF}_{(2,1)}(\tilde{m}_{q,k}^{2}, \tilde{m}_{q,k}^{2}) - \frac{1}{2} \mathcal{FF}_{(1,1)}(\tilde{m}_{q,k}^{2}, \tilde{m}_{q,k}^{2}) \right) \right].$$
(C4)

As same as in Equation (C3), the external momentum in Equation (C4) is chosen to be $|\mathbf{p}| = k$. The in-medium

contribution from the light quarks, included in Equation (197), is given by

$$\Delta \eta_A^q = \eta_A^q - \eta_A^q \big|_{T,\mu=0} \,, \tag{C5}$$

with $\bar{m}_q = \bar{m}_l$, $N_f = 2$ and the light-quark–gluon coupling, $g_{\bar{l}Al}$ in Equation (C4). For the strange quark, since the vacuum contribution is also presented in Equation (198), one needs

$$\eta_A^s = \eta_{A,\text{vac}}^s + \Delta \eta_A^s \,, \tag{C6}$$

which is obtained from Equation (C4) with $\bar{m}_q = \bar{m}_s$, $N_f = 1$ and the strange-quark–gluon coupling $g_{\bar{s}As}$.

The second term on the r.h.s. of Equation (197), $\Delta \eta_A^{\text{glue}}$, denotes the contribution to the gluon anomalous dimension from the thermal part of glue sector, which is taken into account through the thermal screening mass of gluons. The modified gluon anomalous dimension reads

$$\bar{\eta}_A = \eta_A + \frac{\Delta m_{\rm scr}^2(k,T)}{\bar{Z}_A k^2} (2 - \eta_A) - \frac{1}{\bar{Z}_A k^2} \partial_t \left(\Delta m_{\rm scr}^2(k,T) \right).$$
(C7)

with $\bar{\eta}_A = -\partial_t \bar{Z}_A / \bar{Z}_A$, where η_A is the gluon anomalous dimension without the thermal screening mass, and see [18] for a more detailed discussion. The screening mass reads

$$\Delta m_{\rm scr}^2(k,T) = (cT)^2 \exp\left[-\left(\frac{k}{\pi T}\right)^n\right].$$
 (C8)

where c = 2 is adopted for $N_f = 2+1$, which is consistent with the result in [57]. Furthermore, n = 2 is chosen in Equation (C8).

The flow of the quark-gluon couplings in Equation (208) and Equation (209) are given by

$$\overline{\text{Flow}}_{(\bar{q}qA)}^{(3),A} = \frac{3}{8\pi^2 N_c} \bar{g}_{\bar{q}qA,k}^3 \tilde{m}_{q,k}^2 \left\{ \frac{2}{15} (5 - \eta_{A,k}) \mathcal{FB}_{(2,2)}(\tilde{m}_{q,k}^2, 0) \right. \\ \left. + \frac{1}{3} (4 - \eta_{q,k}) \mathcal{FB}_{(3,1)}(\tilde{m}_{q,k}^2, 0) \right\} \\ \left. + \frac{3N_c}{8\pi^2} \bar{g}_{\bar{q}qA,k}^2 \bar{g}_{A^3,k} \left\{ \frac{1}{20} (5 - \eta_{q,k}) \mathcal{FB}_{(1,2)}(\tilde{m}_{q,k}^2, 0) \right. \\ \left. - \frac{1}{6} (4 - \eta_{q,k}) \mathcal{FB}_{(2,1)}(\tilde{m}_{q,k}^2, 0) + \frac{1}{30} (5 - 2\eta_{q,k}) \right. \\ \left. \times \mathcal{FB}_{(2,2)}(\tilde{m}_{q,k}^2, 0) - \frac{4}{15} (5 - \eta_{A,k}) \right. \\ \left. \times \mathcal{FB}_{(1,2)}(\tilde{m}_{q,k}^2, 0) + \frac{1}{30} (10 - 3\eta_{A,k}) \right. \\ \left. \times \mathcal{FB}_{(1,3)}(\tilde{m}_{q,k}^2, 0) \right\}.$$
(C9)

and

$$\begin{aligned} \overline{\mathrm{Flow}}_{(\bar{q}qA)}^{(3),\phi} &= -\frac{1}{8\pi^2 N_f} \bar{g}_{\bar{q}qA,k} \bar{h}_k^2 \bigg\{ \frac{1}{6} (4 - \eta_{q,k}) \\ &\times \bigg[\mathcal{FB}_{(2,1)}(\tilde{m}_{q,k}^2, \tilde{m}_{\sigma,k}^2) \\ &+ 2\tilde{m}_{q,k}^2 \mathcal{FB}_{(3,1)}(\tilde{m}_{q,k}^2, \tilde{m}_{\sigma,k}^2) \bigg] + \frac{2}{15} (5 - \eta_{\phi,k}) \\ &\times \bigg[\mathcal{FB}_{(1,2)}(\tilde{m}_{q,k}^2, \tilde{m}_{\sigma,k}^2) \\ &+ \tilde{m}_{q,k}^2 \mathcal{FB}_{(2,2)}(\tilde{m}_{q,k}^2, \tilde{m}_{\sigma,k}^2) \bigg] \bigg\} \\ &- \frac{N_f^2 - 1}{8\pi^2 N_f} \bar{g}_{\bar{q}qA,k} \bar{h}_k^2 \bigg\{ \frac{1}{6} (4 - \eta_{q,k}) \\ &\times \bigg[\mathcal{FB}_{(2,1)}(\tilde{m}_{q,k}^2, \tilde{m}_{\pi,k}^2) \\ &+ 2\tilde{m}_{q,k}^2 \mathcal{FB}_{(3,1)}(\tilde{m}_{q,k}^2, \tilde{m}_{\pi,k}^2) \bigg] + \frac{2}{15} (5 - \eta_{\phi,k}) \\ &\times \bigg[\mathcal{FB}_{(1,2)}(\tilde{m}_{q,k}^2, \tilde{m}_{\pi,k}^2) \\ &+ \tilde{m}_{q,k}^2 \mathcal{FB}_{(2,2)}(\tilde{m}_{q,k}^2, \tilde{m}_{\pi,k}^2) \bigg] \bigg\}. \end{aligned}$$
(C10)

Here for the light-quark–gluon coupling in Equation (208) we use the light quark mass and $N_f = 2$, and for the strange-quark–gluon coupling in Equation (209) we use the strange quark mass and $N_f = 1$.

The flow of the four-quark coupling in the $\sigma - \pi$ channel from two gluon exchanges in Equation (217), as diagrammatically shown in the first line of Figure 39, reads

$$\begin{aligned} \overline{\mathrm{Flow}}_{(\bar{q}\tau q)^2}^{(4),A} &= -\frac{3}{2\pi^2} \frac{N_c^2 - 1}{2N_c} \Big(\frac{3}{4} - \frac{1}{N_c^2}\Big) \bar{g}_{\bar{q}Aq,k}^4 \\ &\times \Big\{ \frac{2}{15} (5 - \eta_{A,k}) \Big[\mathcal{FB}_{(1,3)}(\tilde{m}_{q,k}^2, 0) \\ &- \tilde{m}_{q,k}^2 \mathcal{FB}_{(2,3)}(\tilde{m}_{q,k}^2, 0) \Big] \\ &+ \frac{1}{12} (4 - \eta_{q,k}) \Big[\mathcal{FB}_{(2,2)}(\tilde{m}_{q,k}^2, 0) \\ &- 2\tilde{m}_{q,k}^2 \mathcal{FB}_{(3,2)}(\tilde{m}_{q,k}^2, 0) \Big] \Big\}. \end{aligned}$$
(C11)

The contributions to the flow of four-quark coupling from two meson exchanges, as shown in the second line of Figure 39, reads

$$\overline{\text{Flow}}_{(\bar{q}\tau q)^2}^{(4),\phi} = \frac{1}{32\pi^2} \frac{N_f^2 - 2}{N_f N_c} \bar{h}_k^4 \bigg\{ \frac{2}{15} (5 - \eta_{\phi,k}) \\ \times \bigg[\Big(\mathcal{FBB}_{(1,1,2)}(\tilde{m}_{q,k}^2, \tilde{m}_{\pi,k}^2, \tilde{m}_{\sigma,k}^2) \\ + \mathcal{FBB}_{(1,1,2)}(\tilde{m}_{q,k}^2, \tilde{m}_{\sigma,k}^2, \tilde{m}_{\pi,k}^2) \Big) \\ - 2\mathcal{FB}_{(1,3)}(\tilde{m}_{q,k}^2, \tilde{m}_{\pi,k}^2) \bigg) \\ - \tilde{m}_{q,k}^2 \Big(\mathcal{FBB}_{(2,1,2)}(\tilde{m}_{q,k}^2, \tilde{m}_{\pi,k}^2, \tilde{m}_{\sigma,k}^2) \\ + \mathcal{FBB}_{(2,2,1)}(\tilde{m}_{q,k}^2, \tilde{m}_{\pi,k}^2, \tilde{m}_{\sigma,k}^2) \\ - 2\mathcal{FB}_{(2,3)}(\tilde{m}_{q,k}^2, \tilde{m}_{\pi,k}^2, \tilde{m}_{\sigma,k}^2) \bigg] + \frac{1}{6} (4 - \eta_{q,k}) \\ \times \bigg[\Big(\mathcal{FBB}_{(2,1,1)}(\tilde{m}_{q,k}^2, \tilde{m}_{\pi,k}^2, \tilde{m}_{\sigma,k}^2) \\ - \mathcal{FB}_{(2,2)}(\tilde{m}_{q,k}^2, \tilde{m}_{\pi,k}^2) \Big) \bigg] \\ - 2\tilde{m}_{q,k}^2 \Big(\mathcal{FBB}_{(3,1,1)}(\tilde{m}_{q,k}^2, \tilde{m}_{\pi,k}^2, \tilde{m}_{\sigma,k}^2) \\ - \mathcal{FB}_{(3,2)}(\tilde{m}_{q,k}^2, \tilde{m}_{\pi,k}^2) \bigg) \bigg] \bigg\}.$$
(C12)

The flow of the Yukawa coupling in Equation (222) reads

$$\overline{\text{Flow}}_{(\bar{q}\boldsymbol{\tau}\boldsymbol{q})\boldsymbol{\pi}}^{(3)} = \frac{1}{4\pi^2 N_f} \bar{h}_k^3 \bigg[- (N_f^2 - 1) \\
\times L_{(1,1)}^{(4)}(\tilde{m}_{q,k}^2, \tilde{m}_{\pi,k}^2, \eta_{q,k}, \eta_{\phi,k}; T, \mu_q, p_{0,\text{ex}}) \\
+ L_{(1,1)}^{(4)}(\tilde{m}_{q,k}^2, \tilde{m}_{\sigma,k}^2, \eta_{q,k}, \eta_{\phi,k}; T, \mu_q, p_{0,\text{ex}}) \bigg] \\
- \frac{3}{2\pi^2} \frac{N_c^2 - 1}{2N_c} \bar{g}_{\bar{q}qA,k}^2 \bar{h}_k \\
\times L_{(1,1)}^{(4)}(\tilde{m}_{q,k}^2, 0, \eta_{q,k}, \eta_{A,k}; T, \mu_q, p_{0,\text{ex}}) \,. \quad (C13)$$

- R. D. Pisarski and F. Wilczek, Remarks on the Chiral Phase Transition in Chromodynamics, Phys. Rev. D 29, 338 (1984).
- [2] M. A. Stephanov, QCD phase diagram: An Overview, Proceedings, 24th International Symposium on Lattice Field Theory (Lattice 2006): Tucson, USA, July 23-28, 2006, PoS LAT2006, 024 (2006), arXiv:heplat/0701002 [hep-lat].
- [3] Y. Aoki, G. Endrodi, Z. Fodor, S. D. Katz, and K. K. Szabo, The Order of the quantum chromodynamics transition predicted by the standard model of particle physics, Nature 443, 675 (2006), arXiv:hep-lat/0611014 [heplat].
- [4] A. Andronic, P. Braun-Munzinger, K. Redlich, and J. Stachel, Decoding the phase structure of QCD via particle production at high energy, Nature 561, 321 (2018), arXiv:1710.09425 [nucl-th].
- [5] A. Bazavov *et al.*, Freeze-out Conditions in Heavy Ion Collisions from QCD Thermodynamics, Phys. Rev. Lett. **109**, 192302 (2012), arXiv:1208.1220 [hep-lat].
- [6] S. Borsanyi, Z. Fodor, S. D. Katz, S. Krieg, C. Ratti, and K. K. Szabo, Freeze-out parameters: lattice meets experiment, Phys. Rev. Lett. **111**, 062005 (2013), arXiv:1305.5161 [hep-lat].
- [7] S. Borsanyi, Z. Fodor, S. D. Katz, S. Krieg, C. Ratti, and K. K. Szabo, Freeze-out parameters from electric charge and baryon number fluctuations: is there consistency?, Phys. Rev. Lett. **113**, 052301 (2014), arXiv:1403.4576 [hep-lat].
- [8] R. Bellwied, S. Borsanyi, Z. Fodor, J. Guenther, S. D.

Katz, C. Ratti, and K. K. Szabo, The QCD phase diagram from analytic continuation, Phys. Lett. **B751**, 559 (2015), arXiv:1507.07510 [hep-lat].

- [9] A. Bazavov *et al.*, The QCD Equation of State to $\mathcal{O}(\mu_B^6)$ from Lattice QCD, Phys. Rev. **D95**, 054504 (2017), arXiv:1701.04325 [hep-lat].
- [10] A. Bazavov *et al.* (HotQCD), Skewness and kurtosis of net baryon-number distributions at small values of the baryon chemical potential, Phys. Rev. **D96**, 074510 (2017), arXiv:1708.04897 [hep-lat].
- [11] S. Borsanyi, Z. Fodor, J. N. Guenther, S. K. Katz, K. K. Szabo, A. Pasztor, I. Portillo, and C. Ratti, Higher order fluctuations and correlations of conserved charges from lattice QCD, JHEP 10, 205, arXiv:1805.04445 [hep-lat].
- [12] A. Bazavov *et al.* (HotQCD), Chiral crossover in QCD at zero and non-zero chemical potentials, Phys. Lett. B795, 15 (2019), arXiv:1812.08235 [hep-lat].
- [13] H. T. Ding *et al.*, Chiral Phase Transition Temperature in (2+1)-Flavor QCD, Phys. Rev. Lett. **123**, 062002 (2019), arXiv:1903.04801 [hep-lat].
- [14] H. T. Ding, S. T. Li, S. Mukherjee, A. Tomiya, X. D. Wang, and Y. Zhang, Correlated Dirac Eigenvalues and Axial Anomaly in Chiral Symmetric QCD, Phys. Rev. Lett. **126**, 082001 (2021), arXiv:2010.14836 [hep-lat].
- [15] A. Bazavov *et al.*, Skewness, kurtosis, and the fifth and sixth order cumulants of net baryon-number distributions from lattice QCD confront high-statistics STAR data, Phys. Rev. D **101**, 074502 (2020), arXiv:2001.08530 [hep-lat].
- [16] S. Borsanyi, Z. Fodor, J. N. Guenther, R. Kara, S. D.

Katz, P. Parotto, A. Pasztor, C. Ratti, and K. K. Szabo, QCD Crossover at Finite Chemical Potential from Lattice Simulations, Phys. Rev. Lett. **125**, 052001 (2020), arXiv:2002.02821 [hep-lat].

- [17] F. Karsch, Critical behavior and net-charge fluctuations from lattice QCD, PoS CORFU2018, 163 (2019), arXiv:1905.03936 [hep-lat].
- [18] W.-j. Fu, J. M. Pawlowski, and F. Rennecke, QCD phase structure at finite temperature and density, Phys. Rev. D 101, 054032 (2020), arXiv:1909.02991 [hep-ph].
- [19] F. Gao and J. M. Pawlowski, Chiral phase structure and critical end point in QCD, Phys. Lett. B 820, 136584 (2021), arXiv:2010.13705 [hep-ph].
- [20] P. J. Gunkel and C. S. Fischer, Locating the critical endpoint of QCD: Mesonic backcoupling effects, Phys. Rev. D 104, 054022 (2021), arXiv:2106.08356 [hep-ph].
- [21] C. S. Fischer, QCD at finite temperature and chemical potential from Dyson-Schwinger equations, Prog. Part. Nucl. Phys. 105, 1 (2019), arXiv:1810.12938 [hep-ph].
- [22] X. Luo and N. Xu, Search for the QCD Critical Point with Fluctuations of Conserved Quantities in Relativistic Heavy-Ion Collisions at RHIC : An Overview, Nucl. Sci. Tech. 28, 112 (2017), arXiv:1701.02105 [nucl-ex].
- [23] A. Bzdak, S. Esumi, V. Koch, J. Liao, M. Stephanov, and N. Xu, Mapping the Phases of Quantum Chromodynamics with Beam Energy Scan, Phys. Rept. 853, 1 (2020), arXiv:1906.00936 [nucl-th].
- [24] B. Friman, C. Hohne, J. Knoll, S. Leupold, J. Randrup, R. Rapp, and P. Senger, The CBM physics book: Compressed baryonic matter in laboratory experiments, Lect. Notes Phys. 814, pp.1 (2011).
- [25] G. Agakishiev *et al.* (HADES), The High-Acceptance Dielectron Spectrometer HADES, Eur. Phys. J. A41, 243 (2009), arXiv:0902.3478 [nucl-ex].
- [26] N. Abgrall *et al.* (NA61), NA61/SHINE facility at the CERN SPS: beams and detector system, JINST 9, P06005, arXiv:1401.4699 [physics.ins-det].
- [27] A. Sorin, V. Kekelidze, A. Kovalenko, R. Lednicky, I. Meshkov, and G. Trubnikov, Heavy-ion program at NICA/MPD at JINR, Proceedings, 4th International Conference on Hard and Electromagnetic Probes of High-Energy Nuclear Collisions (Hard Probes 2010): Eilat, Israel, October 10-15, 2010, Nucl. Phys. A855, 510 (2011).
- [28] D. Blaschke, J. Aichelin, E. Bratkovskaya, V. Friese, M. Gazdzicki, J. Randrup, O. Rogachevsky, O. Teryaev, and V. Toneev, Topical issue on exploring strongly interacting matter at high densities - nica white paper, The European Physical Journal A 52, 267 (2016).
- [29] A. Dainese *et al.* (QCD Working Group), Physics Beyond Colliders: QCD Working Group Report, (2019), arXiv:1901.04482 [hep-ex].
- [30] J. C. Yang et al., High Intensity heavy ion Accelerator Facility (HIAF) in China, Proceedings, 16th International Conference on Electromagnetic Isotope Separators and Techniques Related to their Applications (EMIS 2012): Matsue, Japan, December 2-7, 2012, Nucl. Instrum. Meth. B317, 263 (2013).
- [31] L. Lü, H. Yi, Z. Xiao, M. Shao, S. Zhang, G. Xiao, and N. Xu, Conceptual design of the HIRFL-CSR externaltarget experiment, Sci. China Phys. Mech. Astron. 60, 012021 (2017).
- [32] T. Sakaguchi (J-PARC-HI), Study of high baryon density QCD matter at J-PARC-HI, *Proceedings*, 26th

International Conference on Ultra-relativistic Nucleus-Nucleus Collisions (Quark Matter 2017): Chicago, Illinois, USA, February 5-11, 2017, Nucl. Phys. A967, 896 (2017).

- [33] H. Sako (J-PARC-HI), Studies of extremely dense matter in heavy-ion collisions at J-PARC, Nucl. Phys. A 982, 959 (2019).
- [34] M. A. Stephanov, K. Rajagopal, and E. V. Shuryak, Event-by-event fluctuations in heavy ion collisions and the QCD critical point, Phys. Rev. D60, 114028 (1999), arXiv:hep-ph/9903292 [hep-ph].
- [35] M. Stephanov, Non-Gaussian fluctuations near the QCD critical point, Phys. Rev. Lett. **102**, 032301 (2009), arXiv:0809.3450 [hep-ph].
- [36] M. Stephanov, On the sign of kurtosis near the QCD critical point, Phys. Rev. Lett. 107, 052301 (2011), arXiv:1104.1627 [hep-ph].
- [37] L. Adamczyk *et al.* (STAR), Energy Dependence of Moments of Net-proton Multiplicity Distributions at RHIC, Phys. Rev. Lett. **112**, 032302 (2014), arXiv:1309.5681 [nucl-ex].
- [38] L. Adamczyk *et al.* (STAR), Beam energy dependence of moments of the net-charge multiplicity distributions in Au+Au collisions at RHIC, Phys. Rev. Lett. **113**, 092301 (2014), arXiv:1402.1558 [nucl-ex].
- [39] X. Luo (STAR), Energy Dependence of Moments of Net-Proton and Net-Charge Multiplicity Distributions at STAR, Proceedings, 9th International Workshop on Critical Point and Onset of Deconfinement (CPOD 2014): Bielefeld, Germany, November 17-21, 2014, PoS CPOD2014, 019 (2015), arXiv:1503.02558 [nucl-ex].
- [40] L. Adamczyk *et al.* (STAR), Collision Energy Dependence of Moments of Net-Kaon Multiplicity Distributions at RHIC, Phys. Lett. **B785**, 551 (2018), arXiv:1709.00773 [nucl-ex].
- [41] J. Adam *et al.* (STAR), Collision-energy dependence of second-order off-diagonal and diagonal cumulants of net-charge, net-proton, and net-kaon multiplicity distributions in Au + Au collisions, Phys. Rev. C **100**, 014902 (2019), arXiv:1903.05370 [nucl-ex].
- [42] J. Adam *et al.* (STAR), Nonmonotonic Energy Dependence of Net-Proton Number Fluctuations, Phys. Rev. Lett. **126**, 092301 (2021), arXiv:2001.02852 [nucl-ex].
- [43] M. Abdallah *et al.* (STAR), Measurement of the sixthorder cumulant of net-proton multiplicity distributions in Au+Au collisions at $\sqrt{s_{NN}} = 27, 54.4$, and 200 GeV at RHIC, Phys. Rev. Lett. **127**, 262301 (2021), arXiv:2105.14698 [nucl-ex].
- [44] M. S. Abdallah *et al.* (STAR), Measurements of Proton High Order Cumulants in 3 GeV Au+Au Collisions and Implications for the QCD Critical Point, (2021), arXiv:2112.00240 [nucl-ex].
- [45] C. Wetterich, Exact evolution equation for the effective potential, Phys. Lett. B301, 90 (1993).
- [46] U. Ellwanger, FLow equations for N point functions and bound states, Proceedings, Workshop on Quantum field theoretical aspects of high energy physics: Bad Frankenhausen, Germany, September 20-24, 1993, Z. Phys. C62, 503 (1994), [,206(1993)], arXiv:hep-ph/9308260 [hep-ph].
- [47] T. R. Morris, The Exact renormalization group and approximate solutions, Int. J. Mod. Phys. A9, 2411 (1994), arXiv:hep-ph/9308265 [hep-ph].
- [48] J. Berges, N. Tetradis, and C. Wetterich, Nonpertur-

bative renormalization flow in quantum field theory and statistical physics, Phys. Rept. **363**, 223 (2002), arXiv:hep-ph/0005122 [hep-ph].

- [49] J. M. Pawlowski, Aspects of the functional renormalisation group, Annals Phys. **322**, 2831 (2007), arXiv:hepth/0512261 [hep-th].
- [50] B.-J. Schaefer and J. Wambach, Renormalization group approach towards the QCD phase diagram, *Helmholtz* International Summer School on Dense Matter in Heavy Ion Collisions and Astrophysics Dubna, Russia, August 21-September 1, 2006, Phys. Part. Nucl. **39**, 1025 (2008), arXiv:hep-ph/0611191 [hep-ph].
- [51] H. Gies, Introduction to the functional RG and applications to gauge theories, *Renormalization group and effective field theory approaches to many-body systems*, Lect. Notes Phys. 852, 287 (2012), arXiv:hep-ph/0611146 [hep-ph].
- [52] O. J. Rosten, Fundamentals of the Exact Renormalization Group, Phys. Rept. 511, 177 (2012), arXiv:1003.1366 [hep-th].
- [53] J. Braun, Fermion Interactions and Universal Behavior in Strongly Interacting Theories, J. Phys. G39, 033001 (2012), arXiv:1108.4449 [hep-ph].
- [54] J. M. Pawlowski, Equation of state and phase diagram of strongly interacting matter, Proceedings, 24th International Conference on Ultra-Relativistic Nucleus-Nucleus Collisions (Quark Matter 2014): Darmstadt, Germany, May 19-24, 2014, Nucl. Phys. A931, 113 (2014).
- [55] N. Dupuis, L. Canet, A. Eichhorn, W. Metzner, J. M. Pawlowski, M. Tissier, and N. Wschebor, The nonperturbative functional renormalization group and its applications, Phys. Rept. **910**, 1 (2021), arXiv:2006.04853 [cond-mat.stat-mech].
- [56] A. K. Cyrol, L. Fister, M. Mitter, J. M. Pawlowski, and N. Strodthoff, Landau gauge Yang-Mills correlation functions, Phys. Rev. **D94**, 054005 (2016), arXiv:1605.01856 [hep-ph].
- [57] A. K. Cyrol, M. Mitter, J. M. Pawlowski, and N. Strodthoff, Nonperturbative finite-temperature Yang-Mills theory, Phys. Rev. D97, 054015 (2018), arXiv:1708.03482 [hep-ph].
- [58] M. Mitter, J. M. Pawlowski, and N. Strodthoff, Chiral symmetry breaking in continuum QCD, Phys. Rev. D91, 054035 (2015), arXiv:1411.7978 [hep-ph].
- [59] J. Braun, L. Fister, J. M. Pawlowski, and F. Rennecke, From Quarks and Gluons to Hadrons: Chiral Symmetry Breaking in Dynamical QCD, Phys. Rev. **D94**, 034016 (2016), arXiv:1412.1045 [hep-ph].
- [60] F. Rennecke, Vacuum structure of vector mesons in QCD, Phys. Rev. D92, 076012 (2015), arXiv:1504.03585 [hep-ph].
- [61] A. K. Cyrol, M. Mitter, J. M. Pawlowski, and N. Strodthoff, Nonperturbative quark, gluon, and meson correlators of unquenched QCD, Phys. Rev. D97, 054006 (2018), arXiv:1706.06326 [hep-ph].
- [62] J. Braun, W.-j. Fu, J. M. Pawlowski, F. Rennecke, D. Rosenblüh, and S. Yin, Chiral susceptibility in (2+1)-flavor QCD, Phys. Rev. D 102, 056010 (2020), arXiv:2003.13112 [hep-ph].
- [63] D. F. Litim, Optimization of the exact renormalization group, Phys. Lett. B486, 92 (2000), arXiv:hepth/0005245 [hep-th].
- [64] D. F. Litim, Optimized renormalization group flows,

Phys. Rev. **D64**, 105007 (2001), arXiv:hep-th/0103195 [hep-th].

- [65] L. Fister and J. M. Pawlowski, Functional renormalization group in a finite volume, Phys. Rev. D 92, 076009 (2015), arXiv:1504.05166 [hep-ph].
- [66] S.-k. Ma, Modern Theory of Critical Phenomena (Westview Press, 2000).
- [67] K. G. Wilson, Renormalization group and critical phenomena. 1. Renormalization group and the Kadanoff scaling picture, Phys. Rev. B 4, 3174 (1971).
- [68] K. G. Wilson, Renormalization group and critical phenomena. 2. Phase space cell analysis of critical behavior, Phys. Rev. B 4, 3184 (1971).
- [69] J. Polchinski, Renormalization and Effective Lagrangians, Nucl. Phys. B 231, 269 (1984).
- [70] T. K. Herbst, J. Luecker, and J. M. Pawlowski, Confinement order parameters and fluctuations, (2015), arXiv:1510.03830 [hep-ph].
- [71] H. Gies and C. Wetterich, Renormalization flow of bound states, Phys. Rev. D 65, 065001 (2002), arXiv:hep-th/0107221.
- [72] M. Q. Huber and J. Braun, Algorithmic derivation of functional renormalization group equations and Dyson-Schwinger equations, Comput. Phys. Commun. 183, 1290 (2012), arXiv:1102.5307 [hep-th].
- [73] M. Q. Huber, A. K. Cyrol, and J. M. Pawlowski, DoFun 3.0: Functional equations in Mathematica, Comput. Phys. Commun. 248, 107058 (2020), arXiv:1908.02760 [hep-ph].
- [74] J. M. Pawlowski, C. S. Schneider, and N. Wink, QMeS-Derivation: Mathematica package for the symbolic derivation of functional equations, (2021), arXiv:2102.01410 [hep-ph].
- [75] H. Gies and C. Wetterich, Universality of spontaneous chiral symmetry breaking in gauge theories, Phys. Rev. D69, 025001 (2004), arXiv:hep-th/0209183 [hep-th].
- [76] J. Braun and H. Gies, Chiral phase boundary of QCD at finite temperature, JHEP 06, 024, arXiv:hepph/0602226 [hep-ph].
- [77] K. Fukushima and J. M. Pawlowski, Magnetic catalysis in hot and dense quark matter and quantum fluctuations, Phys. Rev. D 86, 076013 (2012), arXiv:1203.4330 [hep-ph].
- [78] Y. Nambu and G. Jona-Lasinio, Dynamical Model of Elementary Particles Based on an Analogy with Superconductivity. 1., Phys. Rev. 122, 345 (1961).
- [79] Y. Nambu and G. Jona-Lasinio, Dynamical Model of Elementary Particles Based on an Analogy with Superconductivity. II, Phys. Rev. **124**, 246 (1961).
- [80] W. J. Marciano and H. Pagels, Quantum Chromodynamics: A Review, Phys. Rept. 36, 137 (1978).
- [81] C. D. Roberts, On Mass and Matter, AAPPS Bull. 31, 6 (2021), arXiv:2101.08340 [hep-ph].
- [82] K.-I. Aoki, H. Uoi, and M. Yamada, Functional renormalization group study of the NambuJona-Lasinio model at finite temperature and density in an external magnetic field, Phys. Lett. B753, 580 (2016), arXiv:1507.02527 [hep-ph].
- [83] P. Springer, J. Braun, S. Rechenberger, and F. Rennecke, QCD-inspired determination of NJL model parameters, Proceedings, 12th Conference on Quark Confinement and the Hadron Spectrum (Confinement XII): Thessaloniki, Greece, EPJ Web Conf. 137, 03022 (2017), arXiv:1611.06020 [hep-ph].

- [84] W.-j. Fu and Y.-x. Liu, Four-fermion interactions and the chiral symmetry breaking in an external magnetic field, Phys. Rev. D 96, 074019 (2017), arXiv:1705.09841 [hep-ph].
- [85] K.-I. Aoki, S.-I. Kumamoto, and M. Yamada, Phase structure of NJL model with weak renormalization group, Nucl. Phys. B931, 105 (2018), arXiv:1705.03273 [hep-th].
- [86] J. Braun, M. Leonhardt, and M. Pospiech, Fierzcomplete NJL model study: Fixed points and phase structure at finite temperature and density, Phys. Rev. D 96, 076003 (2017), arXiv:1705.00074 [hep-ph].
- [87] J. Braun, M. Leonhardt, and M. Pospiech, Fierzcomplete NJL model study. II. Toward the fixed-point and phase structure of hot and dense two-flavor QCD, Phys. Rev. D 97, 076010 (2018), arXiv:1801.08338 [hepph].
- [88] J. Braun, M. Leonhardt, and M. Pospiech, Fierzcomplete NJL model study III: Emergence from quarkgluon dynamics, Phys. Rev. D 101, 036004 (2020), arXiv:1909.06298 [hep-ph].
- [89] M. Leonhardt, M. Pospiech, B. Schallmo, J. Braun, C. Drischler, K. Hebeler, and A. Schwenk, Symmetric nuclear matter from the strong interaction, Phys. Rev. Lett. **125**, 142502 (2020), arXiv:1907.05814 [nucl-th].
- [90] J. Braun and B. Schallmo, From quarks and gluons to color superconductivity at supranuclear densities, Phys. Rev. D 105, 036003 (2022), arXiv:2106.04198 [hep-ph].
- [91] J. Braun, M. Leonhardt, J. M. Pawlowski, and D. Rosenblüh, Chiral and effective U(1)_A symmetry restoration in QCD, (2020), arXiv:2012.06231 [hep-ph].
- [92] W.-j. Fu, C. Huang, J. M. Pawlowski, and Y.-y. Tan, to be published (2022).
- [93] G. Eichmann, H. Sanchis-Alepuz, R. Williams, R. Alkofer, and C. S. Fischer, Baryons as relativistic three-quark bound states, Prog. Part. Nucl. Phys. 91, 1 (2016), arXiv:1606.09602 [hep-ph].
- [94] E. E. Salpeter and H. A. Bethe, A Relativistic equation for bound state problems, Phys. Rev. 84, 1232 (1951).
- [95] N. Nakanishi, A General survey of the theory of the Bethe-Salpeter equation, Prog. Theor. Phys. Suppl. 43, 1 (1969).
- [96] G. Papp, B. J. Schaefer, H. J. Pirner, and J. Wambach, On the convergence of the expansion of renormalization group flow equation, Phys. Rev. D 61, 096002 (2000), arXiv:hep-ph/9909246.
- [97] B.-J. Schaefer and J. Wambach, The Phase diagram of the quark meson model, Nucl. Phys. A757, 479 (2005), arXiv:nucl-th/0403039 [nucl-th].
- [98] B.-J. Schaefer and J. Wambach, Susceptibilities near the QCD (tri)critical point, Phys. Rev. D 75, 085015 (2007), arXiv:hep-ph/0603256.
- [99] V. Skokov, B. Stokic, B. Friman, and K. Redlich, Meson fluctuations and thermodynamics of the Polyakov loop extended quark-meson model, Phys. Rev. C82, 015206 (2010), arXiv:1004.2665 [hep-ph].
- [100] T. K. Herbst, J. M. Pawlowski, and B.-J. Schaefer, The phase structure of the Polyakovquarkmeson model beyond mean field, Phys. Lett. B696, 58 (2011), arXiv:1008.0081 [hep-ph].
- [101] V. Skokov, B. Friman, and K. Redlich, Quark number fluctuations in the Polyakov loop-extended quark-meson model at finite baryon density, Phys. Rev. C83, 054904 (2011), arXiv:1008.4570 [hep-ph].

- [102] J. Braun, B. Klein, and B.-J. Schaefer, On the Phase Structure of QCD in a Finite Volume, Phys. Lett. B713, 216 (2012), arXiv:1110.0849 [hep-ph].
- [103] N. Strodthoff, B.-J. Schaefer, and L. von Smekal, Quarkmeson-diquark model for two-color QCD, Phys. Rev. D85, 074007 (2012), arXiv:1112.5401 [hep-ph].
- [104] B. J. Schaefer and M. Wagner, QCD critical region and higher moments for three flavor models, Phys. Rev. D 85, 034027 (2012), arXiv:1111.6871 [hep-ph].
- [105] K.-I. Aoki and D. Sato, Solving the QCD nonperturbative flow equation as a partial differential equation and its application to the dynamical chiral symmetry breaking, PTEP **2013**, 043B04 (2013), arXiv:1212.0063 [hep-th].
- [106] K. Kamikado, T. Kunihiro, K. Morita, and A. Ohnishi, Functional Renormalization Group Study of Phonon Mode Effects on Chiral Critical Point, PTEP 2013, 053D01 (2013), arXiv:1210.8347 [hep-ph].
- [107] Y. Jiang and P. Zhuang, Functional Renormalization for Chiral and $U_A(1)$ Symmetries at Finite Temperature, Phys. Rev. **D86**, 105016 (2012), arXiv:1209.0507 [hepph].
- [108] L. M. Haas, R. Stiele, J. Braun, J. M. Pawlowski, and J. Schaffner-Bielich, Improved Polyakov-loop potential for effective models from functional calculations, Phys. Rev. **D87**, 076004 (2013), arXiv:1302.1993 [hep-ph].
- [109] M. Mitter and B.-J. Schaefer, Fluctuations and the axial anomaly with three quark flavors, Phys. Rev. D89, 054027 (2014), arXiv:1308.3176 [hep-ph].
- [110] T. K. Herbst, M. Mitter, J. M. Pawlowski, B.-J. Schaefer, and R. Stiele, Thermodynamics of QCD at vanishing density, Phys. Lett. B 731, 248 (2014), arXiv:1308.3621 [hep-ph].
- [111] T. K. Herbst, J. M. Pawlowski, and B.-J. Schaefer, Phase structure and thermodynamics of QCD, Phys. Rev. D88, 014007 (2013), arXiv:1302.1426 [hep-ph].
- [112] R.-A. Tripolt, N. Strodthoff, L. von Smekal, and J. Wambach, Spectral Functions for the Quark-Meson Model Phase Diagram from the Functional Renormalization Group, Phys. Rev. D 89, 034010 (2014), arXiv:1311.0630 [hep-ph].
- [113] R.-A. Tripolt, J. Braun, B. Klein, and B.-J. Schaefer, Effect of fluctuations on the QCD critical point in a finite volume, Phys. Rev. **D90**, 054012 (2014), arXiv:1308.0164 [hep-ph].
- [114] M. Grahl and D. H. Rischke, Functional renormalization group study of the two-flavor linear sigma model in the presence of the axial anomaly, Phys. Rev. D88, 056014 (2013), arXiv:1307.2184 [hep-th].
- [115] K. Morita, B. Friman, K. Redlich, and V. Skokov, Net quark number probability distribution near the chiral crossover transition, Phys. Rev. C88, 034903 (2013), arXiv:1301.2873 [hep-ph].
- [116] J. M. Pawlowski and F. Rennecke, Higher order quarkmesonic scattering processes and the phase structure of QCD, Phys. Rev. **D90**, 076002 (2014), arXiv:1403.1179 [hep-ph].
- [117] A. J. Helmboldt, J. M. Pawlowski, and N. Strodthoff, Towards quantitative precision in the chiral crossover: masses and fluctuation scales, Phys. Rev. D91, 054010 (2015), arXiv:1409.8414 [hep-ph].
- [118] W.-j. Fu and J. M. Pawlowski, Relevance of matter and glue dynamics for baryon number fluctuations, Phys. Rev. **D92**, 116006 (2015), arXiv:1508.06504 [hep-ph].

- [119] W.-j. Fu and J. M. Pawlowski, Correlating the skewness and kurtosis of baryon number distributions, Phys. Rev. D93, 091501 (2016), arXiv:1512.08461 [hep-ph].
- [120] N. Khan, J. M. Pawlowski, F. Rennecke, and M. M. Scherer, The Phase Diagram of QC2D from Functional Methods, (2015), arXiv:1512.03673 [hep-ph].
- [121] Z. Wang and P. Zhuang, Critical Behavior and Dimension Crossover of Pion Superfluidity, Phys. Rev. D94, 056012 (2016), arXiv:1511.05279 [hep-ph].
- [122] N. Mueller and J. M. Pawlowski, Magnetic catalysis and inverse magnetic catalysis in QCD, Phys. Rev. D91, 116010 (2015), arXiv:1502.08011 [hep-ph].
- [123] J. Eser, M. Grahl, and D. H. Rischke, Functional Renormalization Group Study of the Chiral Phase Transition Including Vector and Axial-vector Mesons, Phys. Rev. D92, 096008 (2015), arXiv:1508.06928 [hep-ph].
- [124] J. Weyrich, N. Strodthoff, and L. von Smekal, Chiral mirror-baryon-meson model and nuclear matter beyond mean-field approximation, Phys. Rev. C92, 015214 (2015), arXiv:1504.02697 [nucl-th].
- [125] G. Fejos, Functional dependence of axial anomaly via mesonic fluctuations in the three flavor linear sigma model, Phys. Rev. **D92**, 036011 (2015), arXiv:1506.07399 [hep-ph].
- [126] Y. Jiang, T. Xia, and P. Zhuang, Topological Susceptibility in Three-Flavor Quark Meson Model at Finite Temperature, Phys. Rev. D93, 074006 (2016), arXiv:1511.06466 [hep-ph].
- [127] W.-j. Fu, J. M. Pawlowski, F. Rennecke, and B.-J. Schaefer, Baryon number fluctuations at finite temperature and density, Phys. Rev. D 94, 116020 (2016), arXiv:1608.04302 [hep-ph].
- [128] F. Rennecke and B.-J. Schaefer, Fluctuation-induced modifications of the phase structure in (2+1)flavor QCD, Phys. Rev. D 96, 016009 (2017), arXiv:1610.08748 [hep-ph].
- [129] C. Jung, F. Rennecke, R.-A. Tripolt, L. von Smekal, and J. Wambach, In-Medium Spectral Functions of Vectorand Axial-Vector Mesons from the Functional Renormalization Group, Phys. Rev. D 95, 036020 (2017), arXiv:1610.08754 [hep-ph].
- [130] G. Fejos and A. Hosaka, Thermal properties and evolution of the $U_A(1)$ factor for 2+1 flavors, Phys. Rev. **D94**, 036005 (2016), arXiv:1604.05982 [hep-ph].
- [131] G. Almasi, R. Pisarski, and V. Skokov, Volume dependence of baryon number cumulants and their ratios, Phys. Rev. D95, 056015 (2017), arXiv:1612.04416 [hepph].
- [132] P. Posfay, G. G. Barnafoldi, and A. Jakovac, Effect of quantum fluctuations in the high-energy cold nuclear equation of state and in compact star observables, Phys. Rev. C97, 025803 (2018), arXiv:1610.03674 [nucl-th].
- [133] T. Yokota, T. Kunihiro, and K. Morita, Functional renormalization group analysis of the soft mode at the QCD critical point, PTEP **2016**, 073D01 (2016), arXiv:1603.02147 [hep-ph].
- [134] S. Resch, F. Rennecke, and B.-J. Schaefer, Mass sensitivity of the three-flavor chiral phase transition, Phys. Rev. **D99**, 076005 (2019), arXiv:1712.07961 [hep-ph].
- [135] R.-A. Tripolt, B.-J. Schaefer, L. von Smekal, and J. Wambach, Low-temperature behavior of the quarkmeson model, Phys. Rev. D97, 034022 (2018), arXiv:1709.05991 [hep-ph].
- [136] G. Fejos and A. Hosaka, Mesonic and nucleon fluctu-

ation effects at finite baryon density, Phys. Rev. **D95**, 116011 (2017), arXiv:1701.03717 [hep-ph].

- [137] T. Yokota, T. Kunihiro, and K. Morita, Tachyonic instability of the scalar mode prior to the QCD critical point based on the functional renormalization-group method in the two-flavor case, Phys. Rev. **D96**, 074028 (2017), arXiv:1707.05520 [hep-ph].
- [138] G. A. Almasi, B. Friman, and K. Redlich, Baryon number fluctuations in chiral effective models and their phenomenological implications, Phys. Rev. D 96, 014027 (2017), arXiv:1703.05947 [hep-ph].
- [139] H. Zhang, D. Hou, T. Kojo, and B. Qin, Functional renormalization group study of the quark-meson model with ω meson, Phys. Rev. **D96**, 114029 (2017), arXiv:1709.05654 [hep-ph].
- [140] W.-j. Fu, J. M. Pawlowski, and F. Rennecke, Strangeness Neutrality and QCD Thermodynamics, Sci-Post Phys. Core 2, 002 (2020), arXiv:1808.00410 [hepph].
- [141] W.-j. Fu, J. M. Pawlowski, and F. Rennecke, Strangeness neutrality and baryon-strangeness correlations, Phys. Rev. D 100, 111501 (2019), arXiv:1809.01594 [hep-ph].
- [142] K.-x. Sun, R. Wen, and W.-j. Fu, Baryon number probability distribution at finite temperature, Phys. Rev. D98, 074028 (2018), arXiv:1805.12025 [hep-ph].
- [143] R. Wen, C. Huang, and W.-J. Fu, Baryon number fluctuations in the 2+1 flavor low energy effective model, Phys. Rev. D 99, 094019 (2019), arXiv:1809.04233 [hepph].
- [144] G. Fejos and A. Hosaka, Axial anomaly and hadronic properties in a nuclear medium, Phys. Rev. D98, 036009 (2018), arXiv:1805.08713 [nucl-th].
- [145] J. Braun, M. Leonhardt, and J. M. Pawlowski, Renormalization group consistency and low-energy effective theories, SciPost Phys. 6, 056 (2019), arXiv:1806.04432 [hep-ph].
- [146] X. Li, W.-J. Fu, and Y.-X. Liu, Thermodynamics of 2+1 Flavor Polyakov-Loop Quark-Meson Model under External Magnetic Field, Phys. Rev. D99, 074029 (2019), arXiv:1902.03866 [hep-ph].
- [147] R. Wen and W.-j. Fu, Correlations of conserved charges and QCD phase structure, Chin. Phys. C 45, 044112 (2021), arXiv:1909.12564 [hep-ph].
- [148] S. Yin, R. Wen, and W.-j. Fu, Mesonic dynamics and the QCD phase transition, Phys. Rev. D 100, 094029 (2019), arXiv:1907.10262 [hep-ph].
- [149] X. Li, W.-J. Fu, and Y.-X. Liu, New insight about the effective restoration of $U_A(1)$ symmetry, Phys. Rev. D **101**, 054034 (2020), arXiv:1910.05477 [hep-ph].
- [150] W.-j. Fu, X. Luo, J. M. Pawlowski, F. Rennecke, R. Wen, and S. Yin, Hyper-order baryon number fluctuations at finite temperature and density, Phys. Rev. D 104, 094047 (2021), arXiv:2101.06035 [hep-ph].
- [151] Y.-r. Chen, R. Wen, and W.-j. Fu, Critical behaviors of the O(4) and Z(2) symmetries in the QCD phase diagram, Phys. Rev. D 104, 054009 (2021), arXiv:2101.08484 [hep-ph].
- [152] J. P. Boyd, Chebyshev and Fourier Spectral Methods, second edition ed. (DOVER Publications, Inc., 2000).
- [153] J. Borchardt and B. Knorr, Global solutions of functional fixed point equations via pseudospectral methods, Phys. Rev. D 91, 105011 (2015), [Erratum: Phys.Rev.D 93, 089904 (2016)], arXiv:1502.07511 [hep-th].

- [154] J. Borchardt and B. Knorr, Solving functional flow equations with pseudo-spectral methods, Phys. Rev. D 94, 025027 (2016), arXiv:1603.06726 [hep-th].
- [155] B. Knorr, Exact solutions and residual regulator dependence in functional renormalisation group flows, J. Phys. A 54, 275401 (2021), arXiv:2012.06499 [hep-th].
- [156] E. Grossi and N. Wink, Resolving phase transitions with Discontinuous Galerkin methods, (2019), arXiv:1903.09503 [hep-th].
- [157] E. Grossi, F. J. Ihssen, J. M. Pawlowski, and N. Wink, Shocks and quark-meson scatterings at large density, Phys. Rev. D 104, 016028 (2021), arXiv:2102.01602 [hep-ph].
- [158] F. Rennecke, The Chiral Phase Transition of QCD., Ph.D. thesis, U. Heidelberg (main) (2015).
- [159] K. Otto, Ch. Busch, and B.-J. Schaefer, to be published (2022).
- [160] S. Borsanyi, Z. Fodor, C. Hoelbling, S. D. Katz, S. Krieg, C. Ratti, and K. K. Szabo (Wuppertal-Budapest), Is there still any T_c mystery in lattice QCD? Results with physical masses in the continuum limit III, JHEP **09**, 073, arXiv:1005.3508 [hep-lat].
- [161] A. Bazavov (HotQCD), The QCD equation of state with 2+1 flavors of Highly Improved Staggered Quarks (HISQ), Nucl. Phys. A 904-905, 877c (2013), arXiv:1210.6312 [hep-lat].
- [162] S. Borsanyi, G. Endrodi, Z. Fodor, A. Jakovac, S. D. Katz, S. Krieg, C. Ratti, and K. K. Szabo, The QCD equation of state with dynamical quarks, JHEP 11, 077, arXiv:1007.2580 [hep-lat].
- [163] E. Nakano, B. J. Schaefer, B. Stokic, B. Friman, and K. Redlich, Fluctuations and isentropes near the chiral critical endpoint, Phys. Lett. B 682, 401 (2010), arXiv:0907.1344 [hep-ph].
- [164] K. Otto, M. Oertel, and B.-J. Schaefer, Hybrid and quark star matter based on a nonperturbative equation of state, Phys. Rev. D 101, 103021 (2020), arXiv:1910.11929 [hep-ph].
- [165] K. Otto, M. Oertel, and B.-J. Schaefer, Nonperturbative quark matter equations of state with vector interactions, Eur. Phys. J. ST 229, 3629 (2020), arXiv:2007.07394 [hep-ph].
- [166] M. Wagner, A. Walther, and B.-J. Schaefer, On the efficient computation of high-order derivatives for implicitly defined functions, Comput. Phys. Commun. 181, 756 (2010), arXiv:0912.2208 [hep-ph].
- [167] F. Karsch, B.-J. Schaefer, M. Wagner, and J. Wambach, Towards finite density QCD with Taylor expansions, Phys. Lett. B 698, 256 (2011), arXiv:1009.5211 [hepph].
- [168] B. Friman, F. Karsch, K. Redlich, and V. Skokov, Fluctuations as probe of the QCD phase transition and freeze-out in heavy ion collisions at LHC and RHIC, Eur. Phys. J. C 71, 1694 (2011), arXiv:1103.3511 [hepph].
- [169] K. Morita, B. Friman, and K. Redlich, Criticality of the net-baryon number probability distribution at finite density, Phys. Lett. B741, 178 (2015), arXiv:1402.5982 [hep-ph].
- [170] W.-j. Fu, Y.-x. Liu, and Y.-L. Wu, Fluctuations and Correlations of Conserved Charges in QCD at Finite Temperature with Effective Models, Phys. Rev. D 81, 014028 (2010), arXiv:0910.5783 [hep-ph].
- [171] W.-j. Fu and Y.-l. Wu, Fluctuations and Correlations of

Conserved Charges near the QCD Critical Point, Phys. Rev. D 82, 074013 (2010), arXiv:1008.3684 [hep-ph].

- [172] Z. Li, K. Xu, X. Wang, and M. Huang, The kurtosis of net baryon number fluctuations from a realistic Polyakov–Nambu–Jona-Lasinio model along the experimental freeze-out line, Eur. Phys. J. C 79, 245 (2019), arXiv:1801.09215 [hep-ph].
- [173] X.-y. Xin, S.-x. Qin, and Y.-x. Liu, Quark number fluctuations at finite temperature and finite chemical potential via the Dyson-Schwinger equation approach, Phys. Rev. D 90, 076006 (2014).
- [174] P. Isserstedt, M. Buballa, C. S. Fischer, and P. J. Gunkel, Baryon number fluctuations in the QCD phase diagram from Dyson-Schwinger equations, Phys. Rev. D 100, 074011 (2019), arXiv:1906.11644 [hep-ph].
- [175] L. Adamczyk *et al.* (STAR), Bulk Properties of the Medium Produced in Relativistic Heavy-Ion Collisions from the Beam Energy Scan Program, Phys. Rev. C96, 044904 (2017), arXiv:1701.07065 [nucl-ex].
- [176] J. Adam *et al.* (STAR), Net-proton number fluctuations and the Quantum Chromodynamics critical point, (2020), arXiv:2001.02852 [nucl-ex].
- [177] X. Luo, J. Xu, B. Mohanty, and N. Xu, Volume fluctuation and auto-correlation effects in the moment analysis of net-proton multiplicity distributions in heavy-ion collisions, J. Phys. G 40, 105104 (2013), arXiv:1302.2332 [nucl-ex].
- [178] A. Chatterjee, Y. Zhang, J. Zeng, N. R. Sahoo, and X. Luo, Effect of centrality selection on higher-order cumulants of net-proton multiplicity distributions in relativistic heavy-ion collisions, Phys. Rev. C 101, 034902 (2020), arXiv:1910.08004 [nucl-ex].
- [179] A. Chatterjee, Y. Zhang, H. Liu, R. Wang, S. He, and X. Luo, Effects of centrality fluctuation and deuteron formation on proton number cumulant in Au+Au collisions at $\sqrt{s_{\rm NN}} = 3$ GeV from JAM model, (2020), arXiv:2009.03755 [nucl-ex].
- [180] S. He, X. Luo, Y. Nara, S. Esumi, and N. Xu, Effects of Nuclear Potential on the Cumulants of Net-Proton and Net-Baryon Multiplicity Distributions in Au+Au Collisions at $\sqrt{s_{\rm NN}} = 5$ GeV, Phys. Lett. B **762**, 296 (2016), arXiv:1607.06376 [nucl-ex].
- [181] P. Braun-Munzinger, A. Rustamov, and J. Stachel, Bridging the gap between event-by-event fluctuation measurements and theory predictions in relativistic nuclear collisions, Nucl. Phys. A 960, 114 (2017), arXiv:1612.00702 [nucl-th].
- [182] V. Vovchenko, O. Savchuk, R. V. Poberezhnyuk, M. I. Gorenstein, and V. Koch, Connecting fluctuation measurements in heavy-ion collisions with the grandcanonical susceptibilities, Phys. Lett. B 811, 135868 (2020), arXiv:2003.13905 [hep-ph].
- [183] M. Stephanov, QCD critical point and complex chemical potential singularities, Phys. Rev. D 73, 094508 (2006), arXiv:hep-lat/0603014.
- [184] S. Mukherjee and V. Skokov, Universality driven analytic structure of the QCD crossover: radius of convergence in the baryon chemical potential, Phys. Rev. D 103, L071501 (2021), arXiv:1909.04639 [hep-ph].
- [185] A. Connelly, G. Johnson, F. Rennecke, and V. Skokov, Universal Location of the Yang-Lee Edge Singularity in O(N) Theories, Phys. Rev. Lett. **125**, 191602 (2020), arXiv:2006.12541 [cond-mat.stat-mech].
- [186] F. Rennecke and V. V. Skokov, Universal location of

Yang Lee edge singularity for a one-component field theory in $1 \le d \le 4$, (2022), arXiv:2203.16651 [hep-ph].

- [187] N. Tetradis and C. Wetterich, Critical exponents from effective average action, Nucl. Phys. B 422, 541 (1994), arXiv:hep-ph/9308214.
- [188] G. Von Gersdorff and C. Wetterich, Nonperturbative renormalization flow and essential scaling for the Kosterlitz-Thouless transition, Phys. Rev. B 64, 054513 (2001), arXiv:hep-th/0008114.
- [189] D. F. Litim and J. M. Pawlowski, Predictive power of renormalization group flows: A Comparison, Phys. Lett. B 516, 197 (2001), arXiv:hep-th/0107020.
- [190] J. Braun and B. Klein, Scaling functions for the O(4)model in d=3 dimensions, Phys. Rev. D 77, 096008 (2008), arXiv:0712.3574 [hep-th].
- [191] B. Stokic, B. Friman, and K. Redlich, The Functional Renormalization Group and O(4) scaling, Eur. Phys. J. C67, 425 (2010), arXiv:0904.0466 [hep-ph].
- [192] O. Bohr, B. Schaefer, and J. Wambach, Renormalization group flow equations and the phase transition in O(N) models, Int. J. Mod. Phys. A 16, 3823 (2001), arXiv:hep-ph/0007098.
- [193] G. De Polsi, I. Balog, M. Tissier, and N. Wschebor, Precision calculation of critical exponents in the O(N)universality classes with the nonperturbative renormalization group, Phys. Rev. E **101**, 042113 (2020), arXiv:2001.07525 [cond-mat.stat-mech].
- [194] I. Balog, H. Chaté, B. Delamotte, M. Marohnic, and N. Wschebor, Convergence of Nonperturbative Approximations to the Renormalization Group, Phys. Rev. Lett. 123, 240604 (2019), arXiv:1907.01829 [cond-mat.statmech].
- [195] F. Kos, D. Poland, D. Simmons-Duffin, and A. Vichi, Bootstrapping the O(N) Archipelago, JHEP 11, 106, arXiv:1504.07997 [hep-th].
- [196] F. Kos, D. Poland, and D. Simmons-Duffin, Bootstrapping Mixed Correlators in the 3D Ising Model, JHEP 11, 109, arXiv:1406.4858 [hep-th].
- [197] K. Kanaya and S. Kaya, Critical exponents of a three dimensional O(4) spin model, Phys. Rev. D 51, 2404 (1995), arXiv:hep-lat/9409001.
- [198] J. Zinn-Justin, Precise determination of critical exponents and equation of state by field theory methods, Phys. Rept. **344**, 159 (2001), arXiv:hep-th/0002136.
- [199] J. Braun, B. Klein, and P. Piasecki, On the scaling behavior of the chiral phase transition in QCD in finite and infinite volume, Eur. Phys. J. C 71, 1576 (2011), arXiv:1008.2155 [hep-ph].
- [200] B. Klein, Modeling Finite-Volume Effects and Chiral Symmetry Breaking in Two-Flavor QCD Thermodynamics, Phys. Rept. 707-708, 1 (2017), arXiv:1710.05357 [hep-ph].
- [201] B. J. Schaefer, O. Bohr, and J. Wambach, Finite temperature gluon condensate with renormalization group flow equations, Phys. Rev. D 65, 105008 (2002), arXiv:hep-th/0112087.
- [202] J. M. Pawlowski, Geometrical effective action and Wilsonian flows, (2003), arXiv:hep-th/0310018.
- [203] C. S. Fischer and H. Gies, Renormalization flow of Yang-Mills propagators, JHEP 10, 048, arXiv:hepph/0408089.
- [204] C. S. Fischer and J. M. Pawlowski, Uniqueness of infrared asymptotics in Landau gauge Yang-Mills theory, Phys. Rev. D 75, 025012 (2007), arXiv:hep-th/0609009.

- [205] J. Braun, H. Gies, and J. M. Pawlowski, Quark Confinement from Color Confinement, Phys. Lett. B 684, 262 (2010), arXiv:0708.2413 [hep-th].
- [206] C. S. Fischer, A. Maas, and J. M. Pawlowski, On the infrared behavior of Landau gauge Yang-Mills theory, Annals Phys. **324**, 2408 (2009), arXiv:0810.1987 [hepph].
- [207] C. S. Fischer and J. M. Pawlowski, Uniqueness of infrared asymptotics in Landau gauge Yang-Mills theory II, Phys. Rev. D 80, 025023 (2009), arXiv:0903.2193 [hep-th].
- [208] J. Braun, L. M. Haas, F. Marhauser, and J. M. Pawlowski, Phase Structure of Two-Flavor QCD at Finite Chemical Potential, Phys. Rev. Lett. **106**, 022002 (2011), arXiv:0908.0008 [hep-ph].
- [209] J. Braun, A. Eichhorn, H. Gies, and J. M. Pawlowski, On the Nature of the Phase Transition in SU(N), Sp(2) and E(7) Yang-Mills theory, Eur. Phys. J. C 70, 689 (2010), arXiv:1007.2619 [hep-ph].
- [210] A. Eichhorn, H. Gies, and J. M. Pawlowski, Gluon condensation and scaling exponents for the propagators in Yang-Mills theory, Phys. Rev. D 83, 045014 (2011), [Erratum: Phys.Rev.D 83, 069903 (2011)], arXiv:1010.2153 [hep-ph].
- [211] L. Fister and J. M. Pawlowski, Yang-Mills correlation functions at finite temperature, (2011), arXiv:1112.5440 [hep-ph].
- [212] L. Fister and J. M. Pawlowski, Confinement from Correlation Functions, Phys. Rev. D 88, 045010 (2013), arXiv:1301.4163 [hep-ph].
- [213] C. S. Fischer, L. Fister, J. Luecker, and J. M. Pawlowski, Polyakov loop potential at finite density, Phys. Lett. B 732, 273 (2014), arXiv:1306.6022 [hep-ph].
- [214] L. Corell, A. K. Cyrol, M. Mitter, J. M. Pawlowski, and N. Strodthoff, Correlation functions of threedimensional Yang-Mills theory from the FRG, SciPost Phys. 5, 066 (2018), arXiv:1803.10092 [hep-ph].
- [215] J. Horak, F. Ihssen, J. Papavassiliou, J. M. Pawlowski, A. Weber, and C. Wetterich, Gluon condensates and effective gluon mass, (2022), arXiv:2201.09747 [hep-ph].
- [216] J. M. Pawlowski, C. S. Schneider, and N. Wink, On Gauge Consistency In Gauge-Fixed Yang-Mills Theory, (2022), arXiv:2202.11123 [hep-th].
- [217] A. Sternbeck, K. Maltman, M. Müller-Preussker, and L. von Smekal, Determination of LambdaMS from the gluon and ghost propagators in Landau gauge, *Proceedings, 30th International Symposium on Lattice Field Theory (Lattice 2012): Cairns, Australia, June 24-29, 2012*, PoS LATTICE2012, 243 (2012), arXiv:1212.2039 [hep-lat].
- [218] S. Zafeiropoulos, P. Boucaud, F. De Soto, J. Rodríguez-Quintero, and J. Segovia, Strong Running Coupling from the Gauge Sector of Domain Wall Lattice QCD with Physical Quark Masses, Phys. Rev. Lett. **122**, 162002 (2019), arXiv:1902.08148 [hep-ph].
- [219] P. Boucaud, F. De Soto, K. Raya, J. Rodríguez-Quintero, and S. Zafeiropoulos, Discretization effects on renormalized gauge-field Green's functions, scale setting, and the gluon mass, Phys. Rev. D98, 114515 (2018), arXiv:1809.05776 [hep-ph].
- [220] T. Blum et al. (RBC, UKQCD), Domain wall QCD with physical quark masses, Phys. Rev. D93, 074505 (2016), arXiv:1411.7017 [hep-lat].
- [221] E.-M. Ilgenfritz, J. M. Pawlowski, A. Rothkopf, and

A. Trunin, Finite temperature gluon spectral functions from $N_f = 2 + 1 + 1$ lattice QCD, Eur. Phys. J. C78, 127 (2018), arXiv:1701.08610 [hep-lat].

- [222] G. Markó, U. Reinosa, and Z. Szép, Bose-Einstein condensation and Silver Blaze property from the two-loop Φ-derivable approximation, Phys. Rev. **D90**, 125021 (2014), arXiv:1410.6998 [hep-ph].
- [223] J. M. Cornwall, Dynamical Mass Generation in Continuum QCD, Phys. Rev. D 26, 1453 (1982).
- [224] A. C. Aguilar, D. Binosi, and J. Papavassiliou, The dynamical equation of the effective gluon mass, Phys. Rev. D84, 085026 (2011), arXiv:1107.3968 [hep-ph].
- [225] M. Vujinovic and R. Alkofer, Low-energy spectrum of an SU(2) gauge theory with dynamical fermions, Phys. Rev. D98, 095030 (2018), arXiv:1809.02650 [hep-ph].
- [226] S. Aoki *et al.*, Review of lattice results concerning lowenergy particle physics, Eur. Phys. J. C74, 2890 (2014), arXiv:1310.8555 [hep-lat].
- [227] C. Bonati, M. D'Elia, F. Negro, F. Sanfilippo, and K. Zambello, Curvature of the pseudocritical line in QCD: Taylor expansion matches analytic continuation, Phys. Rev. **D98**, 054510 (2018), arXiv:1805.02960 [heplat].
- [228] P. Alba, W. Alberico, R. Bellwied, M. Bluhm, V. Mantovani Sarti, M. Nahrgang, and C. Ratti, Freezeout conditions from net-proton and net-charge fluctuations at RHIC, Phys. Lett. B738, 305 (2014), arXiv:1403.4903 [hep-ph].
- [229] F. Becattini, J. Steinheimer, R. Stock, and M. Bleicher, Hadronization conditions in relativistic nuclear collisions and the QCD pseudo-critical line, Phys. Lett. B764, 241 (2017), arXiv:1605.09694 [nucl-th].
- [230] V. Vovchenko, V. V. Begun, and M. I. Gorenstein, Hadron multiplicities and chemical freeze-out conditions in proton-proton and nucleus-nucleus collisions, Phys. Rev. C93, 064906 (2016), arXiv:1512.08025 [nucl-th].
- [231] V. V. Sagun, K. A. Bugaev, A. I. Ivanytskyi, I. P. Yakimenko, E. G. Nikonov, A. V. Taranenko, C. Greiner, D. B. Blaschke, and G. M. Zinovjev, Hadron Resonance Gas Model with Induced Surface Tension, Eur. Phys. J. A54, 100 (2018), arXiv:1703.00049 [hep-ph].
- [232] C. S. Fischer, J. Luecker, and C. A. Welzbacher, Phase structure of three and four flavor QCD, Phys. Rev. D90, 034022 (2014), arXiv:1405.4762 [hep-ph].
- [233] F. Gao, J. Chen, Y.-X. Liu, S.-X. Qin, C. D. Roberts, and S. M. Schmidt, Phase diagram and thermal properties of strong-interaction matter, Phys. Rev. D93, 094019 (2016), arXiv:1507.00875 [nucl-th].
- [234] C. S. Fischer and J. Luecker, Propagators and phase structure of Nf=2 and Nf=2+1 QCD, Phys. Lett. B718, 1036 (2013), arXiv:1206.5191 [hep-ph].
- [235] F. Gao and J. M. Pawlowski, QCD phase structure from functional methods, Phys. Rev. D 102, 034027 (2020), arXiv:2002.07500 [hep-ph].
- [236] V. Schon and M. Thies, 2-D model field theories at finite temperature and density, Shifman, M. (ed.): At the frontier of particle physics, vol. 3, 1945 (2000), arXiv:hep-th/0008175 [hep-th].
- [237] M. Thies, From relativistic quantum fields to condensed matter and back again: Updating the Gross-Neveu phase diagram, J. Phys. A39, 12707 (2006), arXiv:hepth/0601049 [hep-th].
- [238] R. Anglani, R. Casalbuoni, M. Ciminale, N. Ippolito, R. Gatto, M. Mannarelli, and M. Ruggieri, Crystalline

color superconductors, Rev. Mod. Phys. **86**, 509 (2014), arXiv:1302.4264 [hep-ph].

- [239] S. Carignano, M. Buballa, and B.-J. Schaefer, Inhomogeneous phases in the quark-meson model with vacuum fluctuations, Phys. Rev. **D90**, 014033 (2014), arXiv:1404.0057 [hep-ph].
- [240] M. Buballa and S. Carignano, Inhomogeneous chiral condensates, Prog. Part. Nucl. Phys. 81, 39 (2015), arXiv:1406.1367 [hep-ph].
- [241] J. Braun, F. Karbstein, S. Rechenberger, and D. Roscher, Crystalline ground states in Polyakovloop extended Nambu–Jona-Lasinio models, Phys. Rev. D93, 014032 (2016), arXiv:1510.04012 [hep-ph].
- [242] D. Roscher, J. Braun, and J. E. Drut, Phase structure of mass- and spin-imbalanced unitary Fermi gases, Phys. Rev. A91, 053611 (2015), arXiv:1501.05544 [condmat.quant-gas].
- [243] R. D. Pisarski, V. V. Skokov, and A. Tsvelik, A Pedagogical Introduction to the Lifshitz Regime, Proceedings, 7th International Conference on New Frontiers in Physics (ICNFP 2018): Kolymbari, Crete, Greece, July 4-12, 2018, Universe 5, 48 (2019).
- [244] R. D. Pisarski and F. Rennecke, Signatures of Moat Regimes in Heavy-Ion Collisions, Phys. Rev. Lett. 127, 152302 (2021), arXiv:2103.06890 [hep-ph].
- [245] F. Rennecke and R. D. Pisarski, Moat Regimes in QCD and their Signatures in Heavy-Ion Collisions, in International Conference on Critical Point and Onset of Deconfinement (2021) arXiv:2110.02625 [hep-ph].
- [246] H.-T. Ding, P. Hegde, O. Kaczmarek, F. Karsch, A. Lahiri, S.-T. Li, S. Mukherjee, and P. Petreczky (HotQCD), Chiral phase transition in (2 + 1)-flavor QCD, PoS LATTICE2018, 171 (2019), arXiv:1905.11610 [hep-lat].
- [247] F. Gao and J. M. Pawlowski, Phase structure of 2+1-flavour QCD and the magnetic equation of state, (2021), arXiv:2112.01395 [hep-ph].
- [248] R. Guida and J. Zinn-Justin, Critical exponents of the N vector model, J. Phys. A 31, 8103 (1998), arXiv:condmat/9803240.
- [249] M. Hasenbusch, Eliminating leading corrections to scaling in the three-dimensional O(N) symmetric phi**4 model: N=3 and N=4, J. Phys. A 34, 8221 (2001), arXiv:cond-mat/0010463.
- [250] J. S. Schwinger, Brownian motion of a quantum oscillator, J. Math. Phys. 2, 407 (1961).
- [251] L. V. Keldysh, Diagram technique for nonequilibrium processes, Zh. Eksp. Teor. Fiz. 47, 1515 (1964).
- [252] K.-c. Chou, Z.-b. Su, B.-l. Hao, and L. Yu, Equilibrium and Nonequilibrium Formalisms Made Unified, Phys. Rept. 118, 1 (1985).
- [253] J.-P. Blaizot and E. Iancu, The Quark gluon plasma: Collective dynamics and hard thermal loops, Phys. Rept. 359, 355 (2002), arXiv:hep-ph/0101103.
- [254] J. Berges, Introduction to nonequilibrium quantum field theory, AIP Conf. Proc. 739, 3 (2004), arXiv:hepph/0409233.
- [255] L. Sieberer, M. Buchhold, and S. Diehl, Keldysh Field Theory for Driven Open Quantum Systems, Rept. Prog. Phys. 79, 096001 (2016), arXiv:1512.00637 [condmat.quant-gas].
- [256] J. Berges and G. Hoffmeister, Nonthermal fixed points and the functional renormalization group, Nucl. Phys. B 813, 383 (2009), arXiv:0809.5208 [hep-th].

- [257] J. Berges and D. Mesterhazy, Introduction to the nonequilibrium functional renormalization group, Nucl. Phys. B Proc. Suppl. 228, 37 (2012), arXiv:1204.1489 [hep-ph].
- [258] D. Mesterházy, J. H. Stockemer, and Y. Tanizaki, From quantum to classical dynamics: The relativistic O(N) model in the framework of the real-time functional renormalization group, Phys. Rev. D **92**, 076001 (2015), arXiv:1504.07268 [hep-ph].
- [259] S. Huelsmann, S. Schlichting, and P. Scior, Spectral functions from the real-time functional renormalization group, Phys. Rev. D 102, 096004 (2020), arXiv:2009.04194 [hep-ph].
- [260] S. G. Jakobs, V. Meden, and H. Schoeller, Nonequilibrium functional renormalization group for interacting quantum systems, Phys. Rev. Lett. 99, 150603 (2007).
- [261] L. M. Sieberer, S. D. Huber, E. Altman, and S. Diehl, Dynamical critical phenomena in driven-dissipative systems, Phys. Rev. Lett. **110**, 195301 (2013).
- [262] J. V. Roth, D. Schweitzer, L. J. Sieke, and L. von Smekal, Real-time methods for spectral functions, (2021), arXiv:2112.12568 [hep-ph].
- [263] T. Gasenzer and J. M. Pawlowski, Towards far-fromequilibrium quantum field dynamics: A functional renormalisation-group approach, Phys. Lett. B 670, 135 (2008), arXiv:0710.4627 [cond-mat.other].
- [264] T. Gasenzer, S. Kessler, and J. M. Pawlowski, Far-fromequilibrium quantum many-body dynamics, Eur. Phys. J. C 70, 423 (2010), arXiv:1003.4163 [cond-mat.quantgas].
- [265] L. Corell, A. K. Cyrol, M. Heller, and J. M. Pawlowski, Flowing with the Temporal Renormalisation Group, (2019), arXiv:1910.09369 [hep-th].
- [266] M. Heller and J. M. Pawlowski, Causal Temporal Renormalisation Group Flow of the Energy-Momentum Tensor, (2021), arXiv:2112.12652 [hep-th].
- [267] J. Horak, J. M. Pawlowski, and N. Wink, Spectral functions in the \(\phi^4\)-theory from the spectral DSE, Phys. Rev. D 102, 125016 (2020), arXiv:2006.09778 [hep-th].
- [268] J. Horak, J. Papavassiliou, J. M. Pawlowski, and N. Wink, Ghost spectral function from the spectral Dyson-Schwinger equation, (2021), arXiv:2103.16175 [hep-th].
- [269] J. Horak, J. M. Pawlowski, and N. Wink, On the complex structure of Yang-Mills theory, (2022), arXiv:2202.09333 [hep-th].
- [270] M. Haas, L. Fister, and J. M. Pawlowski, Gluon spectral functions and transport coefficients in Yang–Mills theory, Phys. Rev. **D90**, 091501 (2014), arXiv:1308.4960 [hep-ph].

- [271] N. Christiansen, M. Haas, J. M. Pawlowski, and N. Strodthoff, Transport Coefficients in Yang–Mills Theory and QCD, Phys. Rev. Lett. **115**, 112002 (2015), arXiv:1411.7986 [hep-ph].
- [272] A. K. Cyrol, J. M. Pawlowski, A. Rothkopf, and N. Wink, Reconstructing the gluon, SciPost Phys. 5, 065 (2018), arXiv:1804.00945 [hep-ph].
- [273] D. Binosi and R.-A. Tripolt, Spectral functions of confined particles, Phys. Lett. B 801, 135171 (2020), arXiv:1904.08172 [hep-ph].
- [274] R.-A. Tripolt, L. von Smekal, and J. Wambach, Flow equations for spectral functions at finite external momenta, Phys. Rev. D 90, 074031 (2014), arXiv:1408.3512 [hep-ph].
- [275] J. M. Pawlowski and N. Strodthoff, Real time correlation functions and the functional renormalization group, Phys. Rev. D 92, 094009 (2015), arXiv:1508.01160 [hepph].
- [276] C. Jung, J.-H. Otto, R.-A. Tripolt, and L. von Smekal, Self-consistent O(4) model spectral functions from analytically continued functional renormalization group flows, Phys. Rev. D 104, 094011 (2021), arXiv:2107.10748 [hep-ph].
- [277] Y.-y. Tan, Y.-r. Chen, and W.-j. Fu, Real-time dynamics of the O(4) scalar theory within the fRG approach, Sci-Post Phys. 12, 026 (2022), arXiv:2107.06482 [hep-ph].
- [278] P. Hohenberg and B. Halperin, Theory of Dynamic Critical Phenomena, Rev. Mod. Phys. 49, 435 (1977).
- [279] K. Rajagopal and F. Wilczek, Static and dynamic critical phenomena at a second order QCD phase transition, Nucl. Phys. B **399**, 395 (1993), arXiv:hep-ph/9210253.
- [280] S. Schlichting, D. Smith, and L. von Smekal, Spectral functions and critical dynamics of the O(4) model from classical-statistical lattice simulations, Nucl. Phys. B 950, 114868 (2020), arXiv:1908.00912 [hep-lat].
- [281] C. Duclut and B. Delamotte, Frequency regulators for the nonperturbative renormalization group: A general study and the model A as a benchmark, Phys. Rev. E 95, 012107 (2017), arXiv:1611.07301 [cond-mat.statmech].
- [282] D. Schweitzer, S. Schlichting, and L. von Smekal, Spectral functions and dynamic critical behavior of relativistic Z₂ theories, Nucl. Phys. B **960**, 115165 (2020), arXiv:2007.03374 [hep-lat].
- [283] J. Braun, Y.-r. Chen, W.-j. Fu, F. Gao, Geissel, J. Horak, C. Huang, F. Ihssen, J. M. Pawlowski, F. Rennecke, F. Sattler, B. Schallmo, Y.-y. Tan, S. Töpfel, R. Wen, J. Wessely, N. Wink, and S. Yin, (2022).