Sterile neutrinos, $0\nu\beta\beta$ decay and the W-boson mass anomaly in a Flipped SU(5) from F-theory

Vasileios Basiouris^{\diamond} (D¹, George K. Leontaris^{\diamond,\star} (D²)

* Physics Department, University of Ioannina 45110, Ioannina, Greece

> * Physics Department, CERN 1211, Geneva, 23, Switzerland

Abstract

We investigate the low energy properties of an effective local model with flipped $SU(5) \times U(1)_{\chi}$ gauge group, constructed within the framework of F-theory. Its origin is traced back to the SO(10) symmetry -associated with a geometric singularity of the compactification manifold- broken by an internal flux which is turned on along the seven-brane in the $U(1)_{\chi}$ direction. Topological properties and the choice of flux parameters determine the massless spectrum of the model to be that of the minimal flipped SU(5) supplemented with an extra right-handed electron-type state and its complex conjugate, $E^c + \bar{E}^c$, as well as neutral singlet fields. The subsequent symmetry breaking to the $SU(3) \times SU(2) \times U(1)_Y$ gauge group occurs with a Higgs pair in $10 + \overline{10}$ representations of SU(5). Next we proceed to the phenomenological analysis of the resulting effective model and the salient outcomes are: The $E^c + E^c$ pair acquires a mass of few TeV and as such could solve the $g_{\mu} - 2$ discrepancy. Neutrino couplings to extra neutral singlets lead to an inverse seesaw mechanism where an extra light state could be a suitable dark matter candidate. The predictions of the model for the $0\nu\beta\beta$ decay rate could be tested in near future experiments. There are non-unitarity deviations from the lepton mixing matrix (U_{PMNS}) , which could in principle explain the new precision measurement of the W-boson mass recently reported by the CDF II collaboration.

¹E-mail: v.basiouris@uoi.gr

²E-mail: leonta@uoi.gr

1 Introduction

String model building is significant for it turns the superstring data to low energy predictions which can be tested experimentally. Over the last few decades, many models have been engineered in the context of heterotic and type IIA string theories, as well as IIB and its geometric analogue, the F-theory. The case of F-theory [1] in particular, establishes a robust framework for model building by providing the necessary tools for a convenient implementation of the string rules and principles in order to construct a viable effective field theory model with predictive power. Since many decades, it is widely accepted that the low energy (Standard Model) matter content is embedded only in a few representations of Grand Unified Theories (GUTs), such as SU(5), SO(10) and the like. In F-theory such GUTs are considered in the context of the exceptional gauge group E_8 associated with the highest geometric singularity of the internal (compactification) manifold. As a consequence, in F-theory compactifications the geometrical properties of these singularities encode all the information regarding the properties of the effective theory. Thus, the observable gauge group is expected to be a subgroup of E_8 , arising on the worldvolume of a seven-brane wrapping a four-manifold 'surface' of the internal six-dimensional space. The geometrical picture is complemented by the presence of certain seven-brane configurations intersecting over the wrapped surface representing the specific GUT. The gauge sector of the theory is localized on the world volume of the GUT seven-brane whereas matter fields reside on Riemann surfaces (called 'matter curves' hereafter) formed in the intersections of other seven-branes with the GUT 'surface'.

A well known issue in string derived models, however, is the mismatch between the string scale M_{string} at which the above picture is formulated, and the gauge coupling unification scale M_{GUT} which is found to be two orders of magnitude smaller than M_{string} . Interestingly, in F-theory a decoupling of these two scales can be naturally achieved by requiring the spacetime filling seven-brane to wrap a del Pezzo surface. Therefore, in such a scenario gravity is decoupled at a scale higher than the GUT point where the three Standard Model gauge couplings unify.

In many cases of string constructions (including the case of compactifications on del Pezzo surfaces) the available representations for the Higgs sector are restricted only to the fundamental and the spinorial ones, whereas GUTs such as the standard SU(5) and SO(10) require the adjoint or higher ones to break the corresponding symmetry. Remarkably, in F-theory, given a GUT with gauge group G_S , the symmetry breaking can occur by developing a flux along a U(1) factor inside G_S . The symmetry breaking of $G_S = SU(5)$ for example, is achieved by fluxes turned on along the hypercharge $U(1)_Y$ factor ³. Moreover, the restriction of fluxes along the matter curves split the SU(5) representations and determine the multiplicity of the matter content in terms of a few integers associated with those fluxes. For higher gauge groups, however, it is expected that fluxes must be turned on along more than one U(1) factors to fully break the GUT symmetry down to the Standard Model one. In $SO(10) \supset SU(5) \times U(1)_{\chi}$ for example, a flux can be turned on along the $U(1)_{\chi}$ factor breaking it the to SU(5) symmetry which subsequently is reduced to the Standard Model

³A natural question arises whether the corresponding gauge boson remains massless. According to [2–5] a necessary and sufficient topological condition for the $U(1)_Y$ gauge boson to remain massless is a non-trivial cohomology class of the flux on the seven-brane while it represents a trivial class in the base of the F-theory compactification.

one in the way described above. However, because of possible restrictions on the integer parameters associated with the fluxes, the combined effects of successive flux-induced breaking mechanisms might lead to unsought particle content. Moreover, topological constraints may not support integer fluxes for successive flux symmetry breaking along multiple U(1) factors. In that respect, it would be desirable to investigate whether the GUT groups beyond the minimal SU(5) could be reduced to the standard model symmetry by combining both flux and Higgs symmetry breaking mechanisms. In the present work, we follow this approach in the case of SO(10) gauge group. The appealing features of this model are well known. Among others, it is the only GUT where all the matter fields (including the right-handed neutrino) of each generation, are accommodated in a single SO(10) representation, namely the spinorial 16. In the standard GUT approach, where all representations are available, the most familiar Higgs symmetry breaking patterns of SO(10) are through the intermediate symmetries of $SU(5) \times U(1)_{\chi}$ and the left-right symmetric $SU(4) \times SU(2) \times SU(2)$ Pati-Salam symmetry. Interestingly, both of them do not require large Higgs representations to break down to the standard model group. The first case, is identified with the well known flipped $SU(5) \times U(1)_{\chi}$ model which requires only the 10 + 10 Higgs fields for its breaking [6,7]. Also, the breaking of the Pati-Salam symmetry [8] can be realized by the vector-like Higgs pair of fields which transform as (4, 1, 2) + (4, 1, 2) [9].

In the present study, we will investigate the low energy implications of the effective model derived under the first symmetry breaking chain discussed above. Thus, we will consider its embedding in the highest (E_8) geometric singularity, with an SO(10) divisor, so that

$$SO(10) \supset SU(5) \times U(1)_{\chi} \supset SU(3) \times SU(2) \times U(1)_{Y} \tag{1}$$

According to the previous discussion, the first stage of symmetry breaking will occur with the flux mechanism by turning on fluxes along the $U(1)_{\chi}$. Provided that we define the hypercharge generator as the appropriate linear combination of $U(1)_{\chi}$ and the abelian factor inside SU(5), the resulting theory is exactly the flipped SU(5) model. The fermion particle content in particular is accommodated in the $10 + \overline{5} + 1$ descending from the <u>16</u> of SO(10). Further, there are Higgs fields in $10 + \overline{10}$ of SU(5) descending from the <u>16 + 16</u> and there are $5 + \overline{5}$ coming from the <u>10</u> of SO(10). Then, the standard model gauge symmetry is obtained when vacuum expectation values (VEVs) are developed along the pair $10 + \overline{10}$ whilst $5 + \overline{5}$ provide the Higgs doublets.

We note in passing that another important aspect of the flipped model in F-theory, is that we could equivalently trace its origin through the SU(5) symmetry and a Mordell Weil U(1) symmetry (for reviews see [10,11]). This would bring additional discrete symmetries, some of them being of the type $Z_m \times Z_n$, which could be useful for yet unconstrained Yukawa Lagrangian terms. We leave this investigation for a future work and here we only focus on the derivation of flipped through its embedding in E_8 leading to the symmetry breaking chain (1).

Once we have derived the final gauge symmetry by combining flux and Higgs mechanisms, we focus on the zero-mode spectrum of the model, the Yukawa potential and its basic properties. Next we explore the implications in a wide range of processes being of current interest. Thus, among others, we analyze the predictions in neutrino physics, proton decay, leptogenesis and double beta decay. We further discuss a potential interpretation of the recently detected anomaly on the W-boson mass as observed by the CDF experiment.

The layout of the paper is as follows. In order for this work to be self-contained, in section 2 we present a short introduction on the field theory flipped SU(5). In section 3 we present a semi-local version of the model from F-theory. We introduce a U(1) flux to break SO(10) down to the flipped $SU(5) \times U(1)$ symmetry whilst, subsequently, we implement the Higgs mechanism to reduce the gauge symmetry down to the Standard Model one. In section 4 we present the superpotential and its basic low energy properties. In section 5 we derive some bounds on the parameter space from non-observation of proton decay. In section 6 we investigate the form of the neutrino mass matrix and show that it acquires a type II form due to mixing of ordinary neutrinos with additional (inert) singlet fields. We discuss various limiting cases and determine the conditions so that a few keV neutral state appears to play the role of dark matter. Moreover, the implications on the leptogenesis scenario are investigated. Section 7 is devoted in a detailed consideration of double beta decay within the flipped SU(5) context. In section 8 we discuss the $g_{\mu} - 2$ anomaly and in section 9 we present a possible interpretation of the W-mass new measurement recently determined by CDF collaboration. In section 10, we discuss the renormalization group evolution and we also address the effect of the vector-like family in the Yukawa couplings. We present our conclusions in section 11 and include some computational details in the Appendix.

2 $SU(5) \times U(1)$ basics

We would like to investigate the flipped $SU(5) \times U(1)$ model in a generic F-theory framework. Within the proposed framework we implement the spectral cover approach and turn on fluxes along U(1)'s to determine the geometric properties of the matter curves and the massless spectrum residing on them. At this stage we end up with the flipped SU(5) which we envisage it contains the three generations of the chiral matter fields, and the necessary Higgs representations to break the symmetry.

Before we attempt to derive this model from F-theory, we give a brief account of the field theory version. The chiral matter fields of each family constitute a complete <u>16</u> spinorial representation of SO(10) which admits the $SU(5) \times U(1)_{\chi}$ decomposition

$$\underline{16} = 10_{-1} + \overline{5}_3 + 1_{-5} . \tag{2}$$

Denoting with x the 'charge' under $U(1)_{\chi}$ and y under the U(1) of the familiar Standard Model symmetry group, the hypercharge definition for flipped SU(5) is $Y = \frac{1}{5} \left(x + \frac{1}{6}y\right)$. This implies the following embedding of the Standard Model representations

$$10_{-1} \Rightarrow F_i = (Q_i, d_i^c, \nu_i^c) \tag{3}$$

$$\bar{5}_{+3} \Rightarrow \bar{f}_i = (u_i^c, \ell_i)$$
(4)

$$1_{-5} \quad \Rightarrow \quad \ell_i^c = e_i^c \,. \tag{5}$$

As already pointed out, the spontaneous symmetry breaking of the flipped SU(5) symmetry occurs with a pair of Higgs fields accommodated in

$$H \equiv 10_{-1} = (Q_H, d_H^c, \nu_H^c) \quad , \quad \bar{H} \equiv \overline{10}_{+1} = (\bar{Q}_H, \bar{d}_H^c, \bar{\nu}_H^c) \; . \tag{6}$$

The MSSM Higgs doublets are found in the fiveplets descending from the <u>10</u> of SO(10)

$$h \equiv 5_{+2} = (D_h, h_d) , \quad \bar{h} \equiv \bar{5}_{-2} = (\bar{D}_h, h_u) .$$
 (7)

A remarkable fact in the case of the flipped model is that the $U(1)_{\chi}$ charge assignment distinguishes the Higgs $\bar{5}_{-2}$ fields from matter anti-fiveplets $\bar{5}_3$. In particular, the former contain down-quark type triplets \bar{D}_h while the latter accommodate the u^c quarks.

The fermion masses arise from the following $SU(5) \times U(1)_{\chi}$ invariant couplings

$$\mathcal{W} \supset \lambda_d \, 10_{-1} \cdot 10_{-1} \cdot 5_2^h + \lambda_u \, 10_{-1} \cdot \bar{5}_3 \cdot \bar{5}_{-2}^h + \lambda_\ell \, 1_{-5} \cdot \bar{5}_3 \cdot 5_2^h \tag{8}$$

$$\supset \quad \lambda_d Q \, d^c \, h_d + \lambda_u \left(Q \, u^c \, h_u + \ell \nu^c \, h_u \right) + \lambda_\ell \, e^c \, \ell \, h_d \; . \tag{9}$$

It should be observed that the flipped model at the GUT scale predicts that up-quark and neutrino Dirac mass matrices are linked to each other and in particular, $m_t = m_{\nu_{\tau}}$. However, in stark contrast to the standard SU(5) model, down quarks and lepton mass matrices are unrelated, since in the flipped model they originate from different Yukawa couplings.

Proceeding with the Higgs sector, as $H_{,\bar{H}}$ acquire large VEVs of the order M_{GUT} , they break $SU(5) \times U(1)_{\chi}$ down to Standard Model gauge group and at the same time they provide heavy masses to the color triplets. Indeed, the following mass terms are obtained

$$HHh + \bar{H}\bar{H}\bar{h} \Rightarrow \langle \nu_H^c \rangle d_H^c D + \langle \overline{\nu_H^c} \rangle \bar{d}_H^c \bar{D} .$$
⁽¹⁰⁾

Moreover, a higher order term providing right-handed neutrinos with Majorana masses is of the form

$$\mathcal{W}_{\nu^{c}} = \frac{1}{M_{S}} \overline{10}_{\bar{H}} \overline{10}_{\bar{H}} 10_{-1} 10_{-1}$$

$$= \frac{1}{M_{S}} \overline{HH} F_{i} F_{j} \Rightarrow \frac{1}{M_{S}} \langle \overline{\nu_{H}^{c}} \rangle^{2} \nu_{i}^{c} \nu_{j}^{c} .$$
(11)

It should be noted that possible couplings with additional neutral singlets ν_s may extend the seesaw mechanism to type II. As we will see, this is exactly the case of the F-theory version.

3 Flipped from F theory

In the context of local F-theory constructions we may assume an E_8 point of enhancement where the flipped SU(5) emerges through the following symmetry reduction

$$E_8 \supset SO(10) \times SU(4)_{\perp} \supset [SU(5) \times U(1)] \times SU(4)_{\perp} , \qquad (12)$$

where $SU(4)_{\perp}$ incorporates the symmetries of the spectral cover. Matter fields are accommodated in irreducible representations emerging from the decomposition of the E_8 adjoint under $SO(10) \times SU(4)$

$$248 \rightarrow (45,1) + (1,15) + (10,6) + (16,4) + (\overline{16},\overline{4}) , \qquad (13)$$

followed by the familiar reduction of SO(10) representations given in (2) and (7), according to the second stage of breaking $SO(10) \rightarrow SU(5) \times U(1)$ as shown in (12). The following invariant trilinear couplings provide with masses up and down quarks, charged leptons and neutrinos

$$\mathcal{W}_{down} \in (10,4)_{-1} \cdot (10,4)_{-1} \cdot (5,6)_2 \tag{14}$$

$$\mathcal{W}_{up/\nu} \in (10,4)_{-1} \cdot (\bar{5},4)_3 \cdot (\bar{5},\bar{6})_{-2} \tag{15}$$

$$\mathcal{W}_{\ell} \in (1,4)_{-5} \cdot (\bar{5},4)_3 \cdot (5,6)_2 . \tag{16}$$

As opposed to the plain field theory model, the corresponding trilinear couplings transform non-trivially under the spectral cover $SU(4)_{\perp}$ group. However, the matter fields reside on 7-branes whose positions are located at the singularities of the fibration. In the geometric language of F-theory constructions, the matter fields of the effective model are found on the matter curves where the gauge $SU(5) \times U(1)$ symmetry is appropriately enhanced. Moreover, their corresponding trilinear Yukawa couplings are formed at the intersections of three matter curves where the symmetry is further enhanced. In the spectral cover picture the symmetry enhancement of each representation can be described by the appropriate element of the $SU(4)_{\perp}$ Cartan subalgebra which is parametrized by four weights t_i satisfying $\sum_{i=1}^{4} t_i = 0$. The latter are associated with the roots of a fourth degree polynomial related to the $SU(4)_{\perp}$ spectral cover. The coefficients of this polynomial equation convey information related to the geometric properties of the fibred manifold to the effective theory. Usually, there are non-trivial monodromies [12] identifying roots of the fourth degree polynomial equation associated with SU(4). In the present case the identification of matter curves occurs through a discrete group which is a subgroup of the maximal discrete (Weyl) group S_4 of $SU(4)_{\perp}$.

To proceed, first we identify the weights of matter field representations. At the SO(10) level, the <u>16</u> transforms in $4 \in SU(4)_{\perp}$ and <u>10</u> in $6 \in SU(4)_{\perp}$ so we make the following identifications

$$(\underline{16}, 4) \to \underline{16}_{t_i}, \ i = 1, 2, 3, 4 (\underline{10}, 6) \to \underline{10}_{t_i + t_i} \ i, j = 1, 2, 3, 4 .$$
 (17)

In principle, there are four matter curves to accommodate $\underline{16} + \underline{16}$ representations and six for the <u>10</u>'s of SO(10). We will focus on the phenomenologically viable case of the minimal Z_2 monodromy. This choice implies rank-one mass matrices where only the third family of quarks are present at tree-level ensuring a heavy top-quark mass in accordance with the experiments. Thus, implementing the Z_2 monodromy by imposing the identification of the two weights $t_1 \leftrightarrow t_2$, the matter curves of (17) reduce to

$$\frac{\underline{16}_{t_i} \to \underline{16}_{t_1}, \, \underline{16}_{t_3}, \, \underline{16}_{t_4}}{\underline{10}_{t_i+t_j} \to \underline{10}_{2t_1}, \, \underline{10}_{t_1+t_3}, \, \underline{10}_{t_1+t_4} \, \underline{10}_{t_3+t_4}} \,. \tag{18}$$

3.1 Z_2 monodromy

Information regarding the geometric properties of the matter curves and the representations accommodated on them can be extracted from the polynomial equation for the SU(4) spectral cover. This equation is

$$\sum_{k=0}^{4} b_k s^{4-k} = b_0 s^4 + b_1 s^3 + b_2 s^2 + b_1 s^3 + b_4 = 0 .$$
 (19)

The coefficients b_k are sections of $[b_k] = \eta - kc_1$ while we have defined $\eta = 5c_1 - t$ with c_1 (-t) being the 1st Chern class of the tangent (normal) bundle to the GUT 'surface'. Under the assumed Z_2 monodromy the spectral cover equation is factorized as follows

$$C_{4} = (a_{1} + a_{2}s + a_{3}s^{2})(a_{4} + a_{5}s)(a_{6} + a_{7}s)$$

= $a_{1}a_{4}a_{6} + (a_{1}a_{5}a_{6} + a_{2}a_{4}a_{6} + a_{1}a_{4}a_{7})s$
+ $(a_{1}a_{5}a_{7} + a_{2}a_{5}a_{6} + a_{3}a_{4}a_{6})s^{2} + (a_{3}a_{5}a_{6} + a_{2}a_{5}a_{7})s^{3} + a_{3}a_{5}a_{7}s^{4}$. (20)

Comparing this to (19) we extract equations of the form $b_k = b_k(a_i)$

$$b_{4} = a_{1}a_{4}a_{6}$$

$$b_{3} = a_{1}a_{5}a_{6} + a_{2}a_{4}a_{6} + a_{1}a_{4}a_{7}$$

$$b_{2} = a_{1}a_{5}a_{7} + a_{2}a_{5}a_{6} + a_{3}a_{4}a_{6}$$

$$b_{1} = a_{3}a_{5}a_{6} + a_{3}a_{4}a_{7} + a_{2}a_{5}a_{7}$$

$$b_{0} = a_{3}a_{5}a_{7},$$
(21)

and use them to derive the relations for the homologies $[a_i]$ of the coefficients a_i . There are five equations relating b_k 's with products of a_i coefficients and all five of them can be cast in the form

$$\eta - k c_1 = [a_l] + [a_m] + [a_n], \text{ where } k + l + m + n = 15, \qquad (22)$$

with k = 0, 1, 2, 3, 4 and l, m, n take the values $1, 2, \ldots, 7$. For example, the term $a_3a_4a_6s^2$ in (20) gives $[a_3] + [a_4] + [a_6] + 2[s] = (\eta - 2c_1) - 2c_1 = c_1 - t$ and analogously for the other terms. The system (22) consists of five linear equations involving products of the coefficients a_i with yet unspecified homologies $[a_i]$ which must be determined in terms of the known $[b_k]$. Since there are five linear equations with seven unknowns we can express $[a_i]$ in terms of two arbitrary parameters defined as follows:

$$\chi_5 = [a_5], \chi_7 = [a_7], \ \chi = \chi_5 + \chi_7$$
.

Then, we find that

$$[\alpha_i] = \eta - (3-i)c_1 - \chi, \ i = 1, 2, 3; \ [a_5] = [a_4] + c_1 = \chi - \chi_7; \ [a_7] = [a_6] + c_1 = \chi_7.$$

Note that because of the vanishing of the coefficient $b_1 = 0$, we also need to solve the constraint $b_1(a_i) = 0$. It can be readily seen that a possible solution is achieved by defining a new section k with $[\kappa] = \eta - 2\chi$ such that

$$a_3 = \kappa a_5 a_7, \ a_2 = -\kappa (a_5 a_6 + a_4 a_7) \ .$$
 (23)

Using the above topological data we can now specify the flux restrictions on the matter curves and determine the multiplicities of the zero mode spectrum and other properties of the effective field theory model.

From the first of equations (21), the condition $b_4 = 0$ becomes $a_1a_4a_6 = 0$, which defines three <u>16</u>'s localized at

$$a_1 = 0, \ a_4 = 0, \ a_6 = 0$$
.

Matter	t_i charges	Section	Homology	$U(1)_{\chi}$
<u>16</u>	t_1	a_1	$\eta - 2c_1 - \chi$	M - P
<u>16</u>	t_3	a_4	$-c_1 + \chi_5$	P_5
<u>16</u>	t_4	a_6	$-c_1 + \chi_7$	P_7
<u>10</u>	$t_1 + t_3$	$a_1 - \kappa a_4 a_6$	$\eta - 2c_1 - \chi$	M - P
<u>10</u>	$t_1 + t_4$	$a_1 - \kappa a_4 a_6$	$\eta - 2c_1 - \chi$	M - P
<u>10</u>	$2t_1$	$a_5a_6 + a_4a_7$	$-c_1 + \chi$	P
<u>10</u>	$t_3 + t_4$	$a_5a_6 + a_4a_7$	$-c_1 + \chi$	P

Table 1: Properties of SO(10) representations in the \mathcal{Z}_2 monodromy.

Similarly, the equation $b_3^2(a_i) = 0$ determines the topological properties and the multiplicity of <u>10</u>'s. Substituting (23) into b_3 , we obtain

$$(a_5a_6 + a_4a_7)(a_1 - \kappa a_4a_6) = 0 .$$

Knowing the homologies of the individual a_i 's we can compute those of the various matter curves. The results are shown in the fifth column of Table 1 where for convenience homologies are parametrized with respect to the free parameters $\chi_5, \chi_7, \chi = \chi_5 + \chi_7$.

As already noted, the $SO(10) \rightarrow SU(5) \times U(1)_{\chi}$ breaking is achieved by turning on a $U(1)_{\chi}$ flux. At the same time this flux will have implications on the gauge couplings unification ⁴ and the zero-mode multiplicities of the spectrum on the various matter curves. To quantify these effects we introduce the symbol \mathcal{F}_1 for the $U(1)_{\chi}$ flux parameter and consider the flux restrictions on the matter curves

$$P = \mathcal{F}_1 \cdot (\chi - c_1); \ P_n = \mathcal{F}_1 \cdot (\chi_n - c_1); \ n = 5,7; \ M = \mathcal{F}_1 \cdot (\eta - 3c_1); \ C = -\mathcal{F}_1 \cdot c_1 \ . \ (24)$$

In this way we obtain the results shown in the last column of Table 1. We should mention that if we wish to protect the $U(1)_{\chi}$ boson from receiving a Green-Schwarz (GS) mass we need to impose

$$\mathcal{F}_1 \cdot \eta = 0 \& \mathcal{F}_1 \cdot c_1 = 0 ,$$

which automatically imply M = C = 0. In this case, the sum $P = P_5 + P_7$ stands for the total flux permeating matter curves while one can observe form Table 1 that the flux vanishes independently on the Σ_{16} and Σ_{10} matter curves (Table 2).

Assuming that M_{10}^a is the number of $\underline{10}_{t_1+t_3} \in SO(10)$, after the SO(10) breaking we obtain the multiplicities for flipped representations:

$$\underline{16}_{1} = \begin{cases} 10_{t_{1}}, M_{1} \\ \bar{5}_{t_{1}}, M_{1} + P \\ 1_{t_{1}}, M_{1} - P \end{cases}, \quad \underline{16}_{2} = \begin{cases} 10_{t_{3}}, M_{3} \\ \bar{5}_{t_{3}}, M_{3} - P_{5} \\ 1_{t_{3}}, M_{3} + P_{5} \end{cases}, \quad \underline{16}_{3} = \begin{cases} 10_{t_{4}}, M_{4} \\ \bar{5}_{t_{4}}, M_{4} - P_{7} \\ 1_{t_{4}}, M_{4} + P_{7} \end{cases}$$

$$10_{1} = \begin{cases} 5^{(1)}_{-t_{2}-t_{4}}, M_{10}^{2} \\ \bar{5}^{(1)}_{t_{1}+t_{3}}, M_{10}^{1} + P \end{cases}, \quad 10_{2} = \begin{cases} 5^{(2)}_{-2t_{1}}, M_{10}^{1} \\ \bar{5}^{(2)}_{t_{3}+t_{4}}, M_{10}^{1} - P \end{cases}$$

$$(26)$$

⁴For such effects see for example [13–15].

M_1	M_3	M_4	P	P_5	P_7	M_{10}^1	M_{10}^2
3	1	-1	0	1	-1	1	0

Table 2: Model 1

$$\begin{aligned}
10_{t_1} : 3 \times (Q_i, d_i^c, \nu_i^c), & 10_{t_3} : 1 \times (H), & 10_{t_4} : -1 \times (H) \\
\bar{5}_{t_1} : 3 \times (u_i^c, L_i), & 1_{t_3} : 2 \times (E_i^c), & 1_{t_4} : -2 \times (\bar{E}_i^c), & 1_{t_1} : 3 \times e_i^c \\
\bar{5}_{t_4+t_3} : 1 \times (\bar{h}), & 5_{-2t_1} : 1 \times (h) ,
\end{aligned}$$
(27)

where M_{10_i}, M_{5_j} stand for the numbers of $10 \in SU(5)$ and $5 \in SU(5)$ representations (a negative value corresponds to the conjugate representation). $M_{S_{ij}}$ denote the multiplicities of the singlet fields. In fact, as for any other representation, this means that

$$M_{ij} = \# \mathbf{1}_{t_i - t_j} - \# \mathbf{1}_{t_j - t_i},\tag{28}$$

thus, if $M_{ij} > 0$ then there is an excess of M_{ij} singlets $1_{t_i-t_j} = \theta_{ij}$ and vice versa.

4 The Superpotential and low energy predictions

We will construct a model with all three families residing on the same matter curve. Later on, we will explain how in this case the masses to lighter families can be generated by non-commutative fluxes [16] or non perturbative effects [17, 18].

Taking into account the transformation properties of the various $SU(5) \times U(1)_{\chi}$ representations presented in the previous section, we can readily write down the superpotential of the model. Regarding the field content transforming non-trivially under $SU(5) \times U(1)_{\chi}$, we make the following identifications

$$10_{t_1} \to F_i, \ \bar{5}_{t_1} \to \bar{f}_i, \ 1_{t_1} \to e_j^c, \ 1_{t_3} \to E_m^c, \ 1_{-t_4} \to \bar{E}_n^c, \tag{29}$$

$$10_{t_3} \to H, \overline{10}_{-t_4} \to \overline{H}, 5_{-2t_1} \to h, \overline{5}_{t_3+t_4} \to \overline{h}$$
 (30)

Here the indices i, j run over the number of families, i.e., i, j = 1, 2, 3. All the representations emerging from the first matter curve labeled with t_1 , share the same symbols as those of the field theory version of flipped SU(5) of the previous section. The two extra pairs with the quantum numbers of the right-handed electron and its complex conjugate are denoted with E^c, \bar{E}^c .

Regarding the singlets θ_{pq} , p, q = 1, 2, 3, 4, taking into account the Z_2 monodromy $t_1 \leftrightarrow t_2$ we introduce the following naming:

$$\theta_{12} \equiv \theta_{21} = s, \ \theta_{13} = \chi, \ \theta_{31} = \bar{\chi}, \ \theta_{14} \to \psi, \ \theta_{41} = \psi, \ \theta_{34} \to \zeta, \ \theta_{43} \to \zeta \ . \tag{31}$$

The new symbols assigned to the SU(5) massless spectrum of the flipped model are collected in Table 3. A standard matter parity has also been assumed for all fields.

Matter			Matter		
Field	Symbol	Parity	Fields	Parity	
10_{-1}	F_i	—	χ	+	M - P
$\overline{5}_3$	$ar{f_i}$	-	$\bar{\chi}$	+	P_5
1_{-5}	e_i^c	-	ψ	+	P_7
1_0	s	-	$ \bar{\psi}$	+	M - P
1_{5}	\bar{E}_n^c	_	ζ	+	P
1_{-5}	E_m^c	_	$\bar{\zeta}$	+	P
5_2	h	+	H	+	P
$5_2 \\ \bar{5}_{-2}$	$ar{h}$	+	\overline{H}	+	P

Table 3: The $SU(5) \times U(1)_{\chi}$ representations with their *R*-parity assignment. Their multiplicities are counted by the integers $M, P, P_{5,7}$ in the last column.

Note that due to $t_1 \leftrightarrow t_2$ identification after the monodromy action, both types of singlets, θ_{12} and θ_{21} , are identified with the same one denoted with s_j , with a multiplicity $j = 1, 2, \ldots, n_s$ determined by (28). For $M_{ij} = 0$ there is an equal number of θ_{12} and θ_{21} fields and large mass terms of the form $M_{s_{ij}}s_is_j$ for all s_i are normally expected. However, for $M_{ij} \neq 0$ some singlets are not expected to receive tree-level masses. Such 'sterile' singlets s_j , (denoted collectively with s in the following) will play a significant role in relation to neutrino sector. Clearly, in addition to this, several other identifications will take place among the various flipped representations and the Yukawa couplings. As an example, implementing the Z_2 monodromy and the above definitions, the following gauge invariant terms are rewritten as

$$10_{t_1}\bar{5}_{t_2}\bar{5}_{t_3+t_4} \xrightarrow{Z_2} 10_{t_1}\bar{5}_{t_1}\bar{5}_{t_3+t_4} \rightarrow F_i\bar{f}_j\bar{h}$$

$$(32)$$

$$\overline{10}_{-t_4} 10_{t_1} \theta_{21} \theta_{42} \xrightarrow{Z_2} \overline{10}_{-t_4} 10_{t_1} \theta_{21} \theta_{41} \rightarrow \overline{H} F_i s \bar{\psi} .$$

$$(33)$$

With this notation the superpotential terms are written in the familiar field theory notation as follows:

$$\mathcal{W} = \lambda_{ij}^{u} F_{i} \bar{f}_{j} \bar{h} + \lambda_{ij}^{d} F_{i} F_{j} h + \lambda_{ij}^{e} e_{i}^{c} \bar{f}_{j} h + \kappa_{i} \overline{H} F_{i} s \bar{\psi} + \alpha_{mj} \bar{E}_{m}^{c} e_{j}^{c} \bar{\psi} + \beta_{mn} \bar{E}_{m}^{c} E_{n}^{c} \bar{\zeta} + \gamma_{nj} E_{n}^{c} \bar{f}_{j} h \chi .$$
(34)

The first three terms provide Dirac masses to the charged fermions and the neutrinos. It can be observed that the up-quark Yukawa coupling ($\propto F\bar{f}h$) appears at tree-level, as well as the bottom and charged lepton Yukawa couplings. Because in this construction $U(1)_Y$ fluxes are not turned on, there is no splitting of the SU(5) representations and thus, their corresponding content of the three generations resides on the same matter curve. Using the geometric structure of the theory it is possible to generate the fermion mass hierarchies and the Kobayashi-Maskawa mixing. Here we give a brief account of the mechanism, while the details are described in a considerable amount of work devoted to this issue [19–24].

We first recall that chiral matter fields reside on matter-curves at the intersections of the GUT surface with other 7-branes, while the corresponding wavefunctions, dubbed here Ψ_i , can be determined by solving the appropriate equations [19] where it is found that they have a gaussian profile along the directions transverse to the matter-curve. The tree-level superpotential terms of matter fields are formed at triple intersections and each Yukawa coupling coefficient is determined by integrating over the overlapping wavefuctions

$$\lambda_{ij} \propto \int_M \Psi_i \Psi_j \Phi_H dz_1 \wedge d\bar{z}_1 \wedge dz_2 \wedge d\bar{z}_2 ,$$

where Φ_H is the wavefunction of the Higgs field. Detailed computations of the Yukawa couplings with matter curves supporting the three generations, have shown that hierarchical Yukawa matrices -reminiscent of the Froggatt-Nielsen mechanism- are naturally obtained [20–24] with eigenmasses and mixing in agreement with the experimental values.

Returning to the superpotential terms (34), when the Higgs fields H and the singlet ψ acquire non-vanishing VEVs, the last term of the first line in particular, generates a mass term coupling the right-handed neutrino with the singlet field s^{5} :

$$\kappa_i \langle \overline{H} \rangle \langle \overline{\psi} \rangle F_i s = M_{\nu_i^c s} \nu^c s ,$$

where $M_{\nu_i^c s} = \kappa_i \langle \overline{H} \rangle \langle \overline{\psi} \rangle$. Bearing in mind that the top Yukawa coupling also implies a 3×3 Dirac mass for the neutrino $m_{\nu_D} = \lambda_{ij}^u \langle \overline{h} \rangle$, and taking into account a mass term $M_s ss$ allowed by the symmetries of the model, the following neutrino mass matrix emerges

$$\mathcal{M}_{\nu} = \begin{pmatrix} 0 & m_{\nu_D} & 0 \\ m_{\nu_D}^T & 0 & M_{\nu^c s}^T \\ 0 & M_{\nu^c s} & M_s \end{pmatrix} , \qquad (35)$$

whereas additional non-renormalizable terms are also possible. The low energy implications on various lepton flavor and lepton number violating processes will be analysed in section 6. Furthermore, the following terms are also consistent with the symmetries of the model:

$$\mathcal{W} \supset \lambda_{\mu} \chi \left(\psi + \overline{H} H \chi \right) \bar{h} h + \lambda_{\bar{H}} \overline{H} \overline{H} \bar{h} \bar{\zeta} + \lambda_{H} H H h (\chi^{2} + \bar{\zeta}^{2} \psi^{2}) .$$
(36)

When the various singlets acquire non-zero VEVs the following fields receive masses. The term proportional to λ_{μ} contains a non-renormalizable term proportional to $\chi\psi$ and a higher order one generated by the VEVs of Higges $\overline{H}H$. The terms proportional to $\lambda_{\overline{H}}, \lambda_{H}$ must provide heavy masses to the extra color triplet pairs

$$\lambda_{\bar{H}} \langle \overline{H} \rangle \frac{\langle \bar{\zeta} \rangle}{M_{str}} \,\overline{D}_{\bar{H}}^c \overline{D}_h + \lambda_H \langle H \rangle \left(\frac{\langle \chi^2 \rangle}{M_{str}^2} + \frac{\langle \bar{\zeta}^2 \psi^2 \rangle}{M_{str}^4} \right) \, D_{\bar{H}}^c D_h \, \, .$$

Since the magnitude of $\langle \chi \rangle$ is constrained from the size of the μ term, large mass for the second triplet pair requires a large VEV for $\langle \psi \bar{\zeta} \rangle$. The solution of the flatness conditions in the appendix show that this is possible ⁶. According to the solution for flatness conditions problem obtained in the appendix, the useful singlets $\bar{\zeta}, \bar{\psi}, \chi$ acquire the desirable VEVs shown at Table 4, generating this way an acceptable μ -term for the Standard Model Higgs fields.

⁵In order to simplify the notation, occasionally the powers of $1/M_{str}^n$ (where M_{str} is of the order of the string scale) in the non-renormalizable terms will be omitted. Hence we will write $\bar{\psi}$ instead of $\bar{\psi}/M_{str}$ and so on.

⁶One might think that it would be possible to eliminate the term $\chi \bar{h} h$ while keeping the $\bar{H}\bar{H}\bar{h}$ and $HHh\bar{\zeta}\chi$ terms, by choosing appropriate Z_2 parity assignments for χ and the other fields. It can be easily shown, however, that there is no such Z_2 assignment and possibly generalized Z_N or more involved symmetries are required. Such discrete symmetries are available either from the spectral cover [25], or from the torsion part of the Mordell-Weil group.

χ	$\bar{\chi}$	ψ	$ar{\psi}$	ζ	$\overline{\zeta}$
5.6×10^{10}	7.7×10^{15}	2.2×10^7	89.3×10^3	$7.8 imes 10^{15}$	4.4×10^{15}

Table 4: Masses in GeV scale. $M_{str} = M_{GUT} = 1.4 \times 10^{16}$ GeV.

$M_{D_h}^2$	D_{H}^{c}	$\overline{D_{H}^{c}}$
D_h	$\langle H angle (rac{\chi^2}{M_{str}^2} + rac{\psi^2 \zeta^2}{M_{str}^4})$	$\langle H\bar{H}\rangle(\frac{\chi^2}{M_{str}^3})$
$\overline{D_h}$	$\langle H\bar{H}\rangle (\frac{\chi^2}{M_{str}^3})$	$\langle \overline{H} angle rac{\overline{\zeta}}{M_{str}}$

Table 5: The mass matrix for the down-type colour triplets.

Continuing with the color triplet fields, we now collect all mass terms derived from non-renormalizable contributions to the superpotential. They generate a 2×2 mass matrix which is shown in Table 5.

The Higgs color triplets mediate baryon decay processes through dimension-four, and dimension-five operators, thus their mass scale is of crucial importance. Their eigenmasses are

$$\begin{split} m_{D_{H}^{c}} &= \langle H \rangle (\frac{\chi^{2}}{M_{str}^{2}} + \frac{\psi^{2} \bar{\zeta}^{2}}{M_{str}^{4}}) \cos^{2}(\theta) - \langle H\bar{H} \rangle (\frac{\chi^{2}}{M_{str}^{3}}) \sin(2\theta) + \langle \bar{H} \rangle \frac{\bar{\zeta}}{M_{str}} \sin^{2}(\theta) \\ m_{\overline{D_{H}^{c}}} &= \langle \bar{H} \rangle \frac{\bar{\zeta}}{M_{str}} \cos^{2}(\theta) + \langle H\bar{H} \rangle (\frac{\chi^{2}}{M_{str}^{3}}) \sin(2\theta) + \langle H \rangle (\frac{\chi^{2}}{M_{str}^{2}} + \frac{\psi^{2} \bar{\zeta}^{2}}{M_{str}^{4}}) \sin^{2}(\theta) , \end{split}$$

where the mixing angle θ is determined by

$$\tan(2\theta) = \frac{2\langle H \rangle \langle \chi^2 \rangle M_{str}}{\langle \chi^2 \rangle M_{str}^2 + \langle \psi^2 \bar{\zeta}^2 \rangle} .$$
(37)

For singlets VEVs of the order $10^{-1}M_{GUT}$, the triplets acquire heavy masses in the range 10^{14} - 10^{15} GeV, $(\theta \sim \frac{\pi}{6})$, protecting this way the proton from fast decays. For completeness, we summarize the possible proton decay processes in the next section.

5 Proton Stability

Having determined the masses of the color triplet fields D, \bar{D} , we are now able to examine possible bounds on the parameter space from proton decay processes. After the spontaneous breaking of the flipped SU(5) gauge group, the resulting MSSM Yukawa Lagrangian contains B and L violating operators giving rise to proton decay channels [26] such as $p \to (\pi^0, K^0)e^+$. Focusing our attention on the dangerous dimension five operators, in particular, the main contribution comes from the two relevant couplings F_iF_jh , $F_i\bar{f}_j\bar{h}$ in the superpotential (34). Also, it is important to mention that color triplets can contribute through chirality flipping (LLLL and RRRR) operators and chirality non-flipping (LLRR) ones. Following [27–29], these operators could be expressed in the mass eigenstate basis:

$$10_{t_1} : (Q, VPd^c, U_{\nu^c}\nu^c), \quad Q = (u, VPd)$$

$$\overline{5}_{t_1} : (u^c, U_LL), \quad L = (U_{PMNS}\nu, e)$$

$$1_{t_1} : (U_e e^c) .$$
(38)

Therefore, the color triplets couplings to ordinary MSSM matter fields are expressed as

$$\lambda_{ij}^{u} : Q(V^* \lambda^{(d^c)} V^{\dagger}) Q D_H^c$$

$$\lambda_{ij}^{e} : u^c (U_L^{\dagger} \lambda^{(e^c)}) e^c D_H^c$$

$$\lambda_{ij}^{u} : L(U_L \lambda^{(Q,\nu)}) Q \overline{D}_H^c$$

$$\lambda_{ij}^{u} : u^c (\lambda^{(Q,\nu)} V) d^c \overline{D}_H^c,$$
(39)

where V is the Cabbibo-Kobayashi-Maskawa (CKM) matrix with the corresponding phases and U_L is the leptonic part of the *PMNS*-matrix $U_{PMNS} = U_L^* U_{\nu}^{\dagger}$, plus the CP-phases $P = \text{diag}(e^{i\phi_i})$. The dominant effects on proton decay originate from LLRR channels, where after integrating out the Higgs triplets (recall that in this diagram chirality flipped dressing with a higgsino is required), are discussed below. These operators, also, should respect the $SU(4)_{\perp}$ charge conservation, so for each operator the appropriate singlet fields must be introduced. Since the masses of these singlets are substantially lower that the string scale, further suppression of the anticipated baryon violating operators is expected. The relevant operators take the form

$$\delta_{1} \frac{10_{t_{1}} 10_{t_{1}} \overline{10_{t_{1}}} \overline{5}_{t_{1}}}{M_{str}} (\frac{\theta_{31}\theta_{41}}{M_{str}^{2}} + \frac{\theta_{31}^{2}\theta_{43}}{M_{str}^{3}}) \to \delta_{1} \frac{\langle \bar{\chi}^{2} \bar{\zeta} \rangle + \langle \bar{\chi} \bar{\zeta} \rangle M_{str}}{M_{str}^{4}} (Q_{i}Q_{j}Q_{k}L_{m}) \\ \delta_{2} \frac{10_{t_{1}} \overline{5}_{t_{1}} \overline{5}_{t_{1}} \overline{1}_{t_{1}}}{M_{str}} (\frac{\theta_{31}\theta_{41}}{M_{str}^{2}} + \frac{\theta_{31}^{2}\theta_{43}}{M_{str}^{3}}) \to \delta_{2} \frac{\langle \bar{\chi}^{2} \bar{\zeta} \rangle + \langle \bar{\chi} \bar{\zeta} \rangle M_{str}}{M_{str}^{4}} (d_{i}^{c}u_{j}^{c}u_{k}^{c}e_{m}^{c}),$$

$$\tag{40}$$

where $\delta_{1,2}$ are

$$\delta_1 \sim \frac{\langle h \rangle}{m_{D_H^c} m_{\overline{D_H^c}}} \left[(V^* \lambda^{(d^c)} V^\dagger) (\lambda^{(Q,\nu)} U_L^*) \right], \quad \delta_2 \sim \frac{\langle h \rangle}{m_{D_H^c} m_{\overline{D_H^c}}} \left[(U_L^* \lambda^{(e^c)}) (\lambda^{(Q,\nu)} V) \right]. \tag{41}$$

Given the scale difference between the bidoublet $\langle h \rangle$ and the triplet $M_{D_H}^c$, these operators are highly suppressed. The novelty of F-theory model building constructions compared to GUT-model building [28,29], is that the t_i -charge conservation implies additional suppression. Regarding the chirality flipping diagrams, as it is pointed out in [28], they are severely constrained in the flipped SU(5) model, as opposed to their behavior in the standard SU(5) [30].

We investigate now the implications of the various dimension-6 operators. In this case, baryon violating decays are mediated by both SU(5) vector gauge fields and color Higgs triplets. The corresponding diagrams differ from dimension five operators, since chirality flipping is not needed in this case, so the extra suppression factor $\frac{\langle h \rangle}{M_D}$ is absent. From the low energy superpotential (34), the relevant to proton decay couplings are:

$$\lambda^{u}_{ij}F_{i}\bar{f}_{j}\bar{h} + \lambda^{d}_{ij}F_{i}F_{j}h\,\bar{\psi} + \lambda^{e}_{ij}e^{c}_{i}\bar{f}_{j}h\,\bar{\psi} , \qquad (42)$$

whereas, the effective operators corresponding to dimension-6 operators are:

$$10\ \overline{5}\ 10^{\dagger}\ \overline{5}^{\dagger},\ 10\ 10\ \overline{5}^{\dagger}\ 1^{\dagger}$$

The gauge interactions inducing the dimension six operators can be summarized as:

$$\mathcal{L} \sim g_5 \bigg(\epsilon_{ij} u^c X^i U_L^* L^j + \epsilon_{abc} Q^{\dagger a} X^b V P^* d^c + \epsilon_{\alpha\beta} \nu^{\dagger c} X^\alpha Q^\beta + h.c. \bigg) , \qquad (43)$$

and

$$\mathcal{L}_{(6)} \sim C_{(6)\alpha}^{ijkm} \left(u_i^{\dagger c} d_j^{\dagger c} (u_k e_m + d_k \nu_m) \right) + C_{(6)\beta}^{ijkm} \left(u_i (VP^* d_j) + (V^* P d_i) u_j \right) u_k^{\dagger c} e_m^{\dagger c} .$$
(44)

The coefficients $C^{ijkm}_{(6)\alpha,\beta}$ are given by [28,29]

$$C_{(6)\alpha}^{ijkm} = \left(\frac{(U_L)_{km}V_{ij}^*}{M_G^2} + \frac{(V^{\dagger}\lambda^{(Q,\nu)})_{ij}(U_L\lambda_{km}^{(Q,\nu)})}{m_{D_H^c}^2}\right)$$
$$C_{(6)\beta}^{ijkm} = \left(\frac{(V^*P\lambda^{(d^c)}V)_{km}(U_L^{\dagger}\lambda^{(e^c)})_{ij}}{m_{D_H^c}^2}\right),$$
(45)

where M_G is the mass of the gauge boson and the Yukawa couplings λ are the diagonal matrices. It is important to emphasize that the flipped SU(5) gauge bosons do not couple to the right-handed leptons, in contrast to the standard SU(5). The final state is different in these two cases and their experimental implication makes the flipped version much more phenomenologically attainable (see also [27]). As an illustrative example, we present the charged lepton decay channels $p \to (K^0, \pi^0) l^+_{(e,\mu)}$. First of all the mixing factors, for the two Wilson coefficients stated above, are:

$$p \to \pi^0 l_i^+: \quad (U_L)_{i1} V_{ud}^*(e^{\phi_u}, e^{\phi_d})$$

$$p \to K^0 l_i^+: \quad (U_L)_{i1} V_{us}^*(e^{\phi_u}, e^{\phi_s}), \tag{46}$$

where the index i denotes the generation of the lepton involved in the proton decay. The decay rates can be computed as:

$$\Gamma_{p \to \pi^{0} e^{+}} = |(U_{L})_{11} V_{ud}^{*}(e^{\phi_{u}}, e^{\phi_{d}})|^{2} \mathcal{K}(m_{\pi}, m_{p}) \mathcal{M}^{2}(\pi^{0}, e^{+}) \left[A_{\alpha}^{2} (\frac{1}{M_{G}^{2}} + \frac{f^{2}(u)}{m_{D_{H}^{c}}^{2}})^{2} + A_{\beta}^{2} (\frac{g^{2}(d, e^{+})}{m_{D_{H}^{c}}^{2}})^{2} \right],$$

$$\Gamma_{p \to K^{0} e^{+}} = |(U_{L})_{11} V_{us}^{*}(e^{\phi_{u}}, e^{\phi_{s}})|^{2} \mathcal{K}(m_{K^{0}}, m_{p}) \mathcal{M}^{2}(K^{0}, e^{+}) \left[A_{\alpha}^{2} (\frac{1}{M_{G}^{2}} + \frac{f^{2}(u)}{m_{D_{H}^{c}}^{2}})^{2} + A_{\beta}^{2} (\frac{g^{2}(s, e^{+})}{m_{D_{H}^{c}}^{2}})^{2} \right],$$

$$(47)$$

where A_{α}, A_{β} are the renormalization factors obtained from the RGE equations (in oneloop level) for the Wilson coefficients contributing to the proton decay processes [27–29]. Since there are some additional states in the low energy spectrum (namely the vector-like singlets E^c), we do not expect a significant deviation for the gauge coupling unification regarding the supersymmetry (susy) breaking scale around TeV, as obtained by similar analysis [31]. The rest of the parameters used in the decay rates are summarized below:

$$\mathcal{K}(m_{\pi}, m_{p}) = \frac{m_{p}}{32\pi} \left(1 - \frac{m_{\pi^{0}}^{2}}{m_{p}^{2}}\right)^{2}, \quad \mathcal{M}(\pi^{0}, (e^{+}, \mu^{+})) = \langle \pi^{0} | (ud)_{R} u_{L} | p \rangle_{l^{+}} = (-0.131, -0.118) \text{ GeV}^{2},$$

$$\mathcal{K}(m_{K^0}, m_p) = \frac{m_p}{32\pi} \left(1 - \frac{m_{K^0}}{m_p^2}\right)^2, \ \mathcal{M}(K^0, (e^+, \mu^+)) = \langle \pi^0 | (us)_R u_L | p \rangle_{l^+} = (0.103, 0.099) \ \text{GeV}^2,$$
$$f^2(u) = \frac{m_u^2}{\langle h_\nu \rangle^2}, \ g^2(d, e^+) = \frac{m_u m_{e^+}}{\langle h_\nu \rangle^2}, \ g^2(s, e^+) = \frac{m_s m_{e^+}}{\langle h_\nu \rangle^2}, \ \tan(\beta) = \frac{\langle h_u \rangle}{\langle h_\nu \rangle}.$$
(48)

In figure 1 we plot the proton lifetime of the above decay channels, as a function of the triplet mass
$$m_{D_H}$$
 for assuming various values of $\tan \beta$, where the horizontal lines represent the current Super-K [32] and Hyper-K [33] bounds. Regarding the formulas for the proton

decay through the muon's channel, they can be easily derived if we trade the $e^+ \rightarrow \mu^+$.

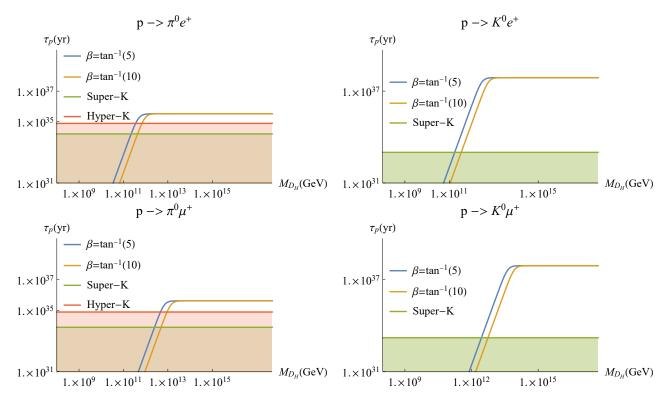


Figure 1: The lifetime of the proton along the two decay channels $(p \to \pi^0(e^+, \mu^+))$, $p \to K^0(e^+\mu^+)$ for different values of $\tan(\beta)$. It is deduced that the triplets mass is bounded at $m_{\overline{D}_H^c} = m_{D_H^c} \ge 10^{11} \text{ GeV}, M_G = 10^{16} \text{ GeV}$. The asymptotic value of the lifetime is controlled by the masses of the Higgs triplets.

6 The Neutrino Sector

In this section we are going to examine in some detail the mass matrix (35) involving the neutrinos and the neutral singlet fields s. Recall that the latter are identified with the

singlets θ_{12} , θ_{21} and that their number is determined by global dynamics of the model. In the present semi-local construction we will treat them as a free parameter. The following Yukawa couplings

$$m_{\nu_D} = \lambda_{ij}^u \langle \bar{h} \rangle, \quad M_{\nu_i^c s} = \frac{\kappa_i \langle H \rangle \langle \psi \rangle}{M_{str}} ,$$

$$\tag{49}$$

define the Dirac neutrino mass submatrix and the mixing between the right-handed neutrinos and the singlet fields. Additional non-renormalizable terms may also generate masses for the right-handed neutrinos ν_i^c due to a coupling of the form :

$$\mathcal{W} \sim \frac{\lambda_{ij}}{M_{str}^3} \overline{HH} F_i F_j \left(\langle \bar{\psi}^2 \rangle + \frac{\langle \bar{\zeta} \rangle^2 \langle \bar{\chi} \rangle^2}{M_{str}^2} \right) \Rightarrow$$
$$M_{\nu_i^c} = \frac{\lambda_{ij} \langle \bar{\nu}_H^c \rangle^2}{M_{str}^3} \left(\langle \bar{\psi}^2 \rangle + \frac{\langle \bar{\zeta} \rangle^2 \langle \bar{\chi} \rangle^2}{M_{str}^2} \right).$$
(50)

Hence, the final structure of the neutrino mass sector is

$$\mathcal{M}_{\nu} = \begin{pmatrix} 0 & m_{\nu_D} & 0 \\ m_{\nu_D}^T & M_{\nu_i^c} & M_{\nu^c s}^T \\ 0 & M_{\nu^c s} & M_s \end{pmatrix} .$$
(51)

This matrix involves vastly different scales. We assume (also justified by the singlet VEVs) the hierarchy $m_{\nu_D} \ll M_s \ll M_{\nu_i^cs}, M_{\nu_i^c}$ and implement a double inverse seesaw mechanism to determine the eigenvalues of the light spectrum. Below we sketch the procedure for obtaining the normal-order mass hierarchy in the light neutrinos sector. We define:

$$M_{\nu_D} = \begin{pmatrix} m_{\nu_D} \\ 0 \end{pmatrix}, \quad M_{R'} = \begin{pmatrix} M_{\nu_i^c} & M_{\nu^c s}^T \\ M_{\nu^c s} & M_s \end{pmatrix}$$
(52)

and

$$M_{\nu} = \begin{pmatrix} 0 & M_D^T \\ M_D & M_{R'} \end{pmatrix} .$$
(53)

Then, implementing the double inverse seesaw formula (see for example [34]) we obtain

$$m_{\nu_i} = -m_{\nu_D} (M_{\nu_i^c} - M_{\nu^c s} M_s^{-1} M_{\nu^c s}^T)^{-1} m_{\nu_D}^T$$

$$m_{\nu_D} \ll (M_{\nu_i^c} - M_{\nu^c s} M_s^{-1} M_{\nu^c s}^T) .$$
(54)

Depending on the scale of the neutral singlets s, there are two basic limits of the previous equation, which yield different parametric regions for the right-handed neutrinos and the singlets. In the subsequent sections we would like to implement a leptogenesis scenario, hence it is of crucial importance to pursue an intermediate mass scale (\sim TeV) in the heavy neutrinos sector and to characterize the properties of the extra singlets. Having this in mind, we proceed with the analysis of the limiting cases.

 α) We assume the hierarchies $M_{\nu_i^c} \ll M_{\nu^c s}$ and $M_s \ll M_{\nu^c s}$. In this case, the {22}-entry in the neutrino mass matrix is less significant and the model reduces to the standard double seesaw:

$$m_{\nu_i} = m_{\nu_D} (M_{\nu^c s}^T)^{-1} M_s M_{\nu^c s}^{-1} m_{\nu_D}^T .$$
(55)

This scenario accommodates effectively the light neutrino masses, where for example requiring light neutrinos at sub-eV scale $m_{\nu_i} \leq 0.1 \ eV$ and sterile masses around $M_s \sim 5 \ keV$ $(m_{\nu_D} \sim 100 \ GeV)$, the seesaw scale for the right-handed neutrinos is set at $M_{\nu^c s} \sim TeV$. A much more interesting and testable prediction from such a case would be the calculation of unitarity violation η in the leptonic mixing matrix [35]:

$$V = (1+\eta)U_0,$$
 (56)

where the V matrix diagonalizes the light neutrinos and U_0 represents the unitary matrix (identified with U_{PMNS} in the lepton sector), while the η matrix can in principle be hermitian. Deviations from the unitary form of the PMNS mixing matrix are displayed into the rare leptonic decays $(l_a \rightarrow l_b \gamma)$. These decays put stringent bounds on the discrepancies in the mixing matrix, whose origin can be traced back to the seesaw mechanism. In order the explain how deviations can be expressed, it is important to recall the GIM mechanism [36]. Flavor changing neutral currents are induced at loop level in the Standard Model, where their decay rate is parametrized in terms of the mixing matrix in 1-loop as [37]:

$$\frac{\Gamma(l_a \to l_b \gamma)}{\Gamma(l_a \to \nu_a l_b \bar{\nu}_b)} \sim \frac{|\sum_k V_{ak} V_{kb}^{\dagger} F(\frac{m_{\nu}^2}{m_W^2})|^2}{(VV^{\dagger})_{aa} (VV^{\dagger})_{bb}},$$

$$F(x) = \frac{10 - 43x + 78x^2 - 49x^3 + 4x^4 + 18x^3 \log(x)}{3(x - 1)^4},$$
(57)

where for unitary mixing matrix U the GIM mechanism implies a vanishing contribution for $a \neq b$ [38]. In the case of non-unitary mixing matrix, a typical process $\mu \to e\gamma$ results in the experimental bound $(U_{e\mu}U^{\dagger}_{\mu e}) < 10^{-4}$, which represents the typical condition needed to be met by seesaw scenarios. Regarding the computation of the unitary violating effects η , they can be computed by the neutrino matrix (53), using the matrix (56), as:

$$\eta \cong -\frac{1}{2} M_D^{\dagger} (M_R^*)^{-1} (M_R)^{-1} M_D .$$
(58)

Regarding the unitarity violation in the seesaw mechanism analysed here, an estimate of the η can be computed after the scales of the seesaw matrix are set. Nevertheless, in both of the two limits of the seesaw mechanism analyzed here, the η parameter is of order:

$$\eta \sim \mathcal{O}(\frac{m_{\nu_D}^2}{M_{\nu^c s}^2}) \sim 10^{-6},$$
(59)

i.e., two orders below the present bound.

 β) $M_s \ll M_{\nu^c s} \ll M_{\nu^c}$. In this limit, the two heavy states are

$$\hat{m}_{s} = M_{s} - M_{\nu^{c}s}^{T} M_{\nu^{c}}^{-1} M_{\nu^{c}s},$$

$$\hat{m}_{\nu^{c}} = M_{\nu^{c}}.$$
(60)

Regarding the light neutrino states, depending on the heavy mass hierarchies, we distinguish two cases. For $M_{\nu^c} \ll M_{\nu^c s} M_s^{-1} M_{\nu^c s}^T$,

$$m_{\nu} = m_{\nu_D} (M_{\nu^c s}^T)^{-1} M_s M_{\nu^c s}^{-1} m_{\nu_D}^T, \qquad (61)$$

and for $M_{\nu^c} \gg M_{\nu^c s} M_s^{-1} M_{\nu^c s}^T$,

$$m_{\nu} = -m_{\nu_D} M_{\nu^c}^{-1} m_{\nu_D}^T .$$
 (62)

In the first case, the paradigm (α) is reproduced and in the second one the typical seesaw is obtained. Here, the new intermediate scale \tilde{m}_s could be useful for a dark matter particle, since the mixing angle between the active and the sterile neutrino is highly suppressed. This angle could be obtained after integrating out the heavy right-handed neutrino scale M_{ν^c} , leading to:

$$\tan(2\theta_{\nu s}) \cong \frac{2m_{\nu_D}}{M_{\nu^c s}}, \quad (M_{\nu_i^c}, M_s \ll M_{\nu^c s}) \& (M_{\nu^c} \ll M_{\nu^c s} M_s^{-1} M_{\nu^c s}^T), \tag{63}$$

$$\tan(2\theta_{\nu s}) \cong \frac{m_{\nu_D} M_{\nu^c s}}{2M_s M_{\nu^c}}, \quad M_{\nu^c} \gg M_{\nu^c s} M_s^{-1} M_{\nu^c s}^T .$$
(64)

The mixing angle of the active-sterile neutrinos are of crucial importance, since this angle characterizes the sterile neutrinos' properties regarding its nature as a dark matter particle. Astrophysical data have already opened two "windows" for sterile dark matter particles, the first one at keV scale with the mixing angle $\theta_{\nu s} \sim (10^{-6}, 10^{-4})$ and the second one at MeV scale with $\theta_{\nu s} \sim (10^{-9}, 10^{-6})$.

Leptogenesis

Next we examine the leptogenesis scenario in the context of the flipped SU(5) model presented in this work. Our analysis shows that a possible implementation of the leptogenesis scenario can be realized in the second case (i.e., case β). As is well known, right-handed neutrinos can decay to a lepton and a Higgs field, producing this way lepton asymmetry. The relevant Yukawa couplings are

$$\mathcal{W} = \lambda_{ij}^u F_i \bar{f}_j \bar{h} + \kappa_i' \overline{H} F_i s \, \bar{\psi}, \ \kappa_i' = \kappa_i \frac{\langle \bar{\psi} \rangle}{M_{str}} \ .$$

Figure 2 shows the relevant vertex of the right-handed neutrino and the standard one-loop graph contributing to the lepton asymmetry. There are also two wavefuction self-energy one-loop correction graphs depicted in figure 3 which also contribute.




Figure 2: Standard contributions to the generated lepton asymmetry.

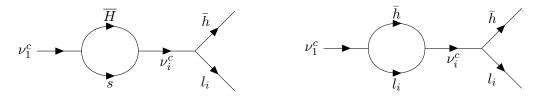


Figure 3: Loop diagrams contributions to the generated lepton asymmetry.

The decay rate is given by

$$\Gamma(\nu_i^c) = \frac{1}{4\pi} \left(\lambda_{ij}^{\nu} (\lambda_{ij}^{\nu})^{\dagger} + \kappa'(\kappa')^{\dagger} \right)_{ii} M_{\nu_i^c} , \qquad (65)$$

where λ and κ' are the relevant Yukawa couplings in the equation (34) for the neutrino sector. The lepton asymmetry factor is summarized to the following contributions:

$$\epsilon_1 = -\sum_i \frac{\Gamma_1(\nu_1^c \to \bar{l}_i \bar{h}) - \Gamma_2(\nu_1^c \to l_i h)}{\Gamma_{12}(\nu_1^c)},$$
(66)

where $\Gamma_{12} = \Gamma_1(\nu_1^c \to \bar{l}_i \bar{h}) + \Gamma_2(\nu_1^c \to l_i h)$ indicates the overall decay rates. The lepton asymmetry in such a scenario can be written as [39]:

$$\epsilon_1 = \frac{1}{8\pi} \sum_{j \neq 1} \left((f_1(x_j) + f_2(x_j))G_{j1} + f_2(x_j)G'_{j1} \right) , \qquad (67)$$

$$f_1(x_j) = \sqrt{x}(1 - (1 + x)\ln(\frac{1 + x}{x})), \quad f_2(x) = \frac{\sqrt{x_j}}{1 - x_j}, \quad x_j = \frac{M_{\nu_j^c}^2}{M_{\nu_1^c}^2}, \quad (68)$$

where the f-factors are the vertex contributions of the Feynman diagrams. Now, the G-factors contain the Yukawa couplings as:

$$G = \frac{Im\left[(\lambda_{ij}^{\nu}(\lambda_{ij}^{\nu})^{\dagger})^{2}\right]}{(\lambda^{\nu}(\lambda^{\nu})^{\dagger} + \kappa'(\kappa')^{\dagger})_{11}}, \quad G' = \frac{Im\left[(\lambda_{ij}^{\nu}(\lambda_{ij}^{\nu})^{\dagger})(\kappa'(\kappa')^{\dagger})\right]}{(\lambda^{\nu}(\lambda^{\nu})^{\dagger} + \kappa'(\kappa')^{\dagger})_{11}}.$$
(69)

With regard to the impact of the loop corrections of the second graph in figure 3, the lepton asymmetry factor can be divided into two cases with respect to the right-handed neutrino mass hierarchy $x_j = \frac{M_{\nu_j}^2}{M_{\nu_1}^2}$. For the case of large hierarchy, $x_j \gg 1$, the contribution from the loops is negligible resulting in [40]:

$$\epsilon_{1} \cong -\frac{3M_{\nu_{1}^{c}}}{16\pi \langle v \rangle^{2}} \frac{Im\left[(\lambda_{ij}^{\nu})^{*}m_{\nu}(\lambda_{ij}^{\nu})^{\dagger}\right]}{(\lambda^{\nu}(\lambda^{\nu})^{\dagger} + \kappa'(\kappa')^{\dagger})_{11}} \Rightarrow$$

$$|\epsilon_{1}| \lesssim \frac{3M_{\nu_{1}^{c}}}{16\pi \langle m_{\nu_{D}} \rangle^{2}} (m_{\nu_{3}} - m_{\nu_{1}}) .$$
(70)

From the above, it is obvious that in order to obtain the observed lepton asymmetry $\epsilon_1 \sim [10^{-6}, 10^{-5}]$, the scale for the right-handed neutrinos should lay close to:

$$M_{\nu_1^c} \gtrsim \frac{16\epsilon_1 \pi \langle m_{\nu_D} \rangle^2}{3(m_{\nu_3} - m_{\nu_1})} \gtrsim 10^9 \ GeV \ .$$
 (71)

The case $x_j \cong 1$ describes the enhancement due to the loop diagrams (resonant procedure), where the asymmetry factor is:

$$\epsilon_1 \simeq -\frac{1}{16\pi} \left\{ \frac{M_{\nu_2^c}}{\langle m_{\nu_D} \rangle^2} \frac{\operatorname{Im}[(\lambda_{ij}^{\nu})^* m_{\nu}(\lambda_{ij}^{\nu})^{\dagger}]}{(\lambda^{\nu}(\lambda^{\nu})^{\dagger} + \kappa'(\kappa')^{\dagger})_{11}} + \frac{\sum_{j \neq 1} \operatorname{Im}[(\lambda_{ij}^{\nu}(\lambda_{ij}^{\nu})^{\dagger})(\kappa'(\kappa')^{\dagger})]}{(\lambda^{\nu}(\lambda^{\nu})^{\dagger} + \kappa'(\kappa')^{\dagger})_{11}} \right\} \frac{M_{\nu_2^c}}{M_{\nu_2^c} - M_{\nu_1^c}}$$

$$(72)$$

It is worth emphasizing that if the first term dominates, fine tuning is required due to the dependence of the mass splitting in the right-handed neutrino sector. Despite the fact that thermal low scale leptogenesis in most cases requires a tiny mass gap in the heavy states, the second term (first diagram in figure 3), could accommodate a less constrained mass gap through the suppression due to the existence of Yukawa couplings λ, κ' [41–43]. However, due to the heavy Higgs \bar{H} mass included in the loop, this contribution is expected to be suppressed. Simplifying the contributions of the two terms in the above equation, the results are summarized to:

$$i) \qquad |\epsilon_1| \sim \frac{M_{\nu_2^c}}{16\pi \langle m_{\nu_D} \rangle^2} \sqrt{\Delta m_{\nu_{31}}^2} \frac{M_{\nu_2^c}}{M_{\nu_2^c} - M_{\nu_1^c}}$$
(73)

$$ii) \qquad |\epsilon_1| \sim \frac{M_{\nu_2^c}}{16\pi \langle m_{\nu_D} \rangle^2} \sqrt{\Delta m_{\nu_{31}}^2} \frac{M_{\nu_2^c}}{M_{\nu_2^c} - M_{\nu_1^c}} \times |\lambda_{ij}^{\nu}|^2 |\kappa'|^2 .$$
(74)

These couplings are referring not to the first generation, since the lightest of the sterile neutrino's coupling is bounded by the thermodynamic condition $\Gamma(\nu_1^c) < H(T = M_{\nu_1^c})$, where H stands for the Hubble expansion. The novelty of the F-theory implementation of the leptogenesis scenario is that fine tuning is not a problem, since the singlets can acquire appropriate VEVs regulating this way the scale of the produced asymmetry, without the requirement of $\Delta m_{\nu_{21}^c} \rightarrow 0$. The coupling κ' is suppressed by the string scale, an effect which is absent in the standard field theory GUT framework.

7 Neutrinoless double beta decay

We have already observed in the analysis of the neutrino mass matrix the involvement of new neutral states s which act as sterile neutrinos. Furthermore, the Majorana nature of neutrino states implies violation of lepton number by two units $\Delta L = 2$. The presence of these ingredients could potentially provide low energy signals which are worth investigating. Amongst those implications, neutrinoless double beta decay (for a review see [44]) seems a suitable experimental process, where the presence of additional sterile neutrinos could enhance the decay's amplitude and shed some light on the mixing between the active and sterile sectors. Clearly, within the context of the inverse seesaw mechanism of the present model, the described scenarios of leptogenesis, unitarity violation and double beta decay are entangled and the goal of this section is to extract some bounds for the mass splitting of the right-handed neutrinos and their Majorana phases.

As can be inferred even a simple extension of the SM with a Majorana mass term could predict the occurrence of the $\beta\beta$ -decay process through a Lagrangian term of the form

$$\mathcal{L} \supset \sum_{i=1}^{3} g_{F}^{2} U_{e_{i}}^{2} \gamma_{\mu} P_{R} \frac{\not p + m_{i}}{p^{2} - m_{i}^{2}} \gamma_{\nu} P_{L},$$
(75)

where the m_i represent the masses of the neutrinos and p is the momentum of the virtual particle in the decaying process ⁷.

The neutrinoless double beta decay, $0\nu\beta\beta$, in the presence of the light neutrinos is described by the effective mass:

$$m_{ee} = |\sum_{i=1}^{3} U_{ei}^2 m_i| \tag{76}$$

In this model, the summation in the above formula is modified in order to accommodate the extended neutrino sector [46]:

$$m_{ee} = \sum_{i=1}^{3+n} U_{e_j}^2 p^2 \frac{m_i}{p^2 - m_i^2},$$
(77)

where $U_{e_j}^2$ stands for the mixing of the electron neutrino with the other states and the decay width is proportional to $\Gamma_{0\nu2\beta} \sim m_{ee}$. Recent experimental constraints put a stringent bound on the allowed region [45, 47, 48], which is:

$$|m_{ee}| \in [10^{-3}, 10^{-1}] \text{ eV}$$
 (78)

It is obvious that for high scale masses of the right-handed neutrinos $(m_{\nu^c} \gg \text{TeV})$ and intermediate scale sterile singlets $(m_s \sim \text{keV})$, sizable effects on the $0\nu\beta\beta$ decay could be attributed to the mass of heavy neutrinos and the mixing of the various sectors. From (77), there exist two important limits concerning the mass of the extra neutrinos [46,49], where the propagator is modified as:

⁷As a matter of fact, this propagator is related to the Nuclear Matrix Element (NME), which is being used to capture the nucleus dynamics - see for example eq. (3) in [45].

i)
$$m_i \ll p^2 : \frac{1}{p^2 - m_i^2} = \frac{1}{p^2} + \frac{m_i^2}{p^4} + \mathcal{O}(\frac{m_i^4}{p^6})$$
, (79)

$$m_{ee} = \sum_{i=1}^{3+n} U_{e_i}^2 m_i , \qquad (80)$$

ii)
$$m_i \gg p^2 : \frac{1}{p^2 - m_i^2} = -\frac{1}{m_i^2} + \mathcal{O}(\frac{m_i^4}{p^6})$$
, (81)

$$m_{ee} = -\sum_{i=1}^{3+n} U_{e_i}^2 m_i \frac{p^2}{m_i^2} .$$
(82)

We are going to analyze the neutrinoless double beta decay in both of these limits. The case *ii*, in particular, represents the seesaw mechanism presented above, but the "light" neutrinos (case i) could also be interesting for experiments searching low energy sterile neutrinos. In order to get an insight for the neutrinos sector and reach some representative conclusion, we adopt a tangible strategy and work in a simplified effective scenario. Thus, for the light neutrinos, it would be reasonable to consider a single neutrino (e.g. the electron neutrino), whilst for the heavier sector we will assume a case of three neutrinos (two right-handed ones and one sterile). Similar approach has been considered in previous literature (for a few representative papers, see for example relatable examples with 3+1 or 3+2 neutrinos in [46,50–53]). In [53], a similar model was considered, however the present analysis considers three different scales (eV-keV-TeV) and as stated above it would be ideal to derive a bound for the mass splitting of the heavy neutrinos, since this fraction is used in leptogenesis. In addition, we are going to sketch the production mechanism of the sterile neutrinos, if they were to be identified as a dark matter particle, through their coupling with the right-handed neutrinos. Consequently, the mixing matrix would be 4×4 , which can be parameterized as follows:

$$U(\nu_{e},\nu_{1}^{c},\nu_{2}^{c},s) = \begin{pmatrix} 1 & 0 & 0 & 0 \\ 0 & c_{12} & s_{12} & 0 \\ 0 & -s_{12} & c_{12} & 0 \\ 0 & 0 & 0 & 1 \end{pmatrix} \begin{pmatrix} c_{e2} & 0 & e^{-i\delta}s_{e2} & 0 \\ 0 & 1 & 0 & 0 \\ -e^{i\delta}s_{e2} & 0 & c_{e2} & 0 \\ 0 & 0 & 0 & 1 \end{pmatrix} \begin{pmatrix} c_{e1} & s_{e1} & 0 & 0 \\ -s_{e1} & c_{e1} & 0 & 0 \\ 0 & 0 & 1 & 0 \\ 0 & 0 & 0 & 1 \end{pmatrix} \\ \begin{pmatrix} c_{es} & 0 & 0 & s_{es} \\ 0 & 1 & 0 & 0 \\ 0 & 0 & 1 & 0 \\ -s_{es} & 0 & 0 & c_{es} \end{pmatrix} \begin{pmatrix} 1 & 0 & 0 & 0 \\ 0 & c_{s1} & 0 & s_{s1} \\ 0 & 0 & 1 & 0 \\ 0 & -s_{s1} & 0 & c_{s1} \end{pmatrix} \begin{pmatrix} 1 & 0 & 0 & 0 \\ 0 & 1 & 0 & 0 \\ 0 & 0 & -s_{s2} & s_{s2} \\ 0 & 0 & -s_{s2} & c_{s2} \end{pmatrix} \cdot \varPhi,$$

$$(83)$$

where the last matrix represents the Majorana phases $\Phi = \text{diag}(1, e^{i\varphi_1}, e^{i\varphi_2}, e^{i\varphi_s})$, where $\phi \in (0, \pi)$ and δ is the Dirac phase (this will not play a crucial role, since we treat light neutrinos as a single state) and $s_{ij}, c_{ij}, (i, j = e, 1, 2, s), \theta \in (0, \frac{\pi}{2})$ are the mixing angles between the neutrinos. Now, denoting with $\hat{M}(\hat{m}_{\nu}, \hat{m}_{\nu_i^c}, \hat{m}_s)$ the diagonalized neutrino mass matrix the following equation holds:

$$U\hat{M}(\hat{m}_{\nu}, \hat{m}_{\nu_i^c}, \hat{m}_s)U^T = \mathcal{M}_{\nu} .$$
(84)

where,

$$\mathcal{M}_{\nu} = \begin{pmatrix} 0 & m_{\nu_D} & 0 & 0 \\ m_{\nu_D} & M_{11} & M_{12} & M_{1s} \\ 0 & M_{21} & M_{22} & M_{2s} \\ 0 & M_{1s} & M_{2s} & M_s \end{pmatrix} .$$
(85)

where M_{ij} denote the elements of the 2 × 2 right-handed neutrino matrix $M_{\nu_i^c}$ in this example.

Comparing particular elements of the mass matrix \mathcal{M}_{ν} with the mass eigenbasis matrix $M(\hat{m}_{\nu}, \hat{m}_{\nu_s^c}, \hat{m}_s)$ we can extract some useful bounds. First of all, a few assumptions need to be taken into account in order to simplify the calculations. Hence, we will assume that the mixing angles between the active neutrinos ν_e and the sterile ones $\nu_{1,2}^c, \nu_s$ are small, plus that the masses of the heavy states are much heavier compared to the light and the sterile states:

$$\theta_{e1}, \theta_{e2}, \theta_{es} \ll 1 \Rightarrow \cos(\theta) \cong 1, \ \sin(\theta) \cong \theta,$$
$$\frac{\hat{m}_{\nu}}{\hat{m}_{1,2}}, \frac{\hat{m}_s}{\hat{m}_{1,2}} \ll 1 .$$
(86)

Under these assumptions, the sines (s_{e1}, s_{e2}, s_{es}) represent small angles, but we are not going to change their symbols in the calculations below. Observing the structure of the neutrino mass matrix \mathcal{M}_{ν} given in (85), we compare the two zero entries {11},{13} and the {33} element $M_s \to \mu$ with the corresponding ones of $\hat{M}(\hat{m}_{\nu}, \hat{m}_{\nu_i^c}, \hat{m}_s)$. These yield the following equations

$$\mathcal{M}_{\nu}^{11} = (U\hat{M}(\hat{m}_{\nu}, \hat{m}_{\nu_{i}^{c}}, \hat{m}_{s})U^{T})_{11} = 0,$$
(87)

$$\mathcal{M}_{\nu}^{13} = (U\hat{M}(\hat{m}_{\nu}, \hat{m}_{\nu_{i}^{c}}, \hat{m}_{s})U^{T})_{13} = 0,$$
(88)

$$\mathcal{M}_{\nu}^{33} = (U\hat{M}(\hat{m}_{\nu}, \hat{m}_{\nu_{i}^{c}}, \hat{m}_{s})U^{T})_{33} = \mu .$$
(89)

For (87) we obtain:

$$\mathcal{M}_{\nu}^{11} = \frac{\hat{m}_{\nu}}{\hat{m}_{1}} e^{-i(\delta+2\phi_{2})} - 2e^{-i\delta}c_{s1}s_{es} \left[(e^{i2\Delta\phi_{21}} + c_{s2}^{2}z - \frac{\hat{m}_{2}}{\hat{m}_{1}})s_{e1}s_{s1} + e^{-i\delta}zc_{s2}s_{e2}s_{s2} \right] = 0,$$
(90)

where we have introduced the definitions

.

$$z = \frac{\hat{m}_2}{\hat{m}_1} - \frac{\hat{m}_s}{\hat{m}_1} e^{i2\Delta\phi_{21}} \cong \frac{\hat{m}_2}{\hat{m}_1}; \text{ and } \Delta\phi_{21} = \phi_2 - \phi_1.$$

Then,

$$\frac{s_{e1}}{s_{e2}} = -e^{-i\delta} \frac{\hat{m}_2 c_{s2} s_{s2}}{s_{s1} (\hat{m}_1 e^{i2\Delta\phi_{21}} - \hat{m}_2 s_{s2}^2)} \quad . \tag{91}$$

Since we have assumed only a single light neutrino, the Dirac phase from this point on is taken $\delta = 0$. In this limit, for small active-sterile angles, we expect the fraction between them to be positive, which can be translated using the denominator of (91) to:

$$s_{s2}^2 > \frac{\hat{m}_1}{\hat{m}_2} \cos(2\Delta\phi_{21})$$
 (92)

It is readily seen, that, the mixing between the left and right-handed neutrinos are fully determined by the "dark" sector i.e. the right-handed neutrinos and the sterile singlet. Proceeding to the {33} element, a similar analysis leads to the following bounds:

$$\mathcal{M}_{\nu}^{33} = e^{i2\phi_1} \hat{m}_1 s_{s1}^2 + c_{s1}^2 \left[e^{i2\Delta\phi_{s1}} c_{s2}^2 m_s + e^{i2\phi_2} \hat{m}_2 s_{s2}^2 \right] = \mu,$$

$$\frac{\mu}{\hat{m}_1} e^{-i2\phi_1} = s_{s1}^2 + c_{s1}^2 \left[e^{i2\Delta\phi_{s1}} c_{s2}^2 \frac{\hat{m}_s}{\hat{m}_1} + e^{i2\phi_2} \frac{\hat{m}_2}{\hat{m}_1} s_{s2}^2 \right].$$
(93)

Now, implementing the Cauchy-Schwarz theorem for the $\{33\}$ element we obtain:

$$\frac{\mu}{\hat{m}_{1}} \leq s_{s1}^{2} + c_{s1}^{2} \left(\frac{\hat{m}\hat{m}_{s}^{2}}{\hat{m}_{1}^{2}} c_{s2}^{4} + \frac{\hat{m}_{2}^{2}}{\hat{m}_{1}^{2}} s_{s2}^{4} + \frac{\hat{m}_{s}\hat{m}_{2}}{\hat{m}_{1}^{2}} \sin(2\theta_{s2}) \cos(2\Delta\phi_{s2}) \right)^{1/2} \Rightarrow$$

$$c_{s1}^{2} \leq \frac{\hat{m}_{1} - \mu}{\hat{m}_{1} - \hat{m}_{2} s_{s2}^{2}}, \ s_{s2}^{2} < \frac{\hat{m}_{1}}{\hat{m}_{2}}, \tag{94}$$

where the last inequality has been derived under the assumptions that $\hat{m}_1 > \mu$ and $c_{s1}^2 > 0$. Remarkably, using (92), a very narrow bound can be derived:

$$\frac{\hat{m}_1}{\hat{m}_2}\cos(2\Delta\phi_{21}) < s_{s2}^2 < \frac{\hat{m}_1}{\hat{m}_2} .$$
(95)

The inequality (94) which describes the mixing of the sterile sector, can be written equivalently as:

$$c_{s1}^2 \le \frac{\frac{\hat{m}_1}{\hat{m}_2} - \frac{\mu}{\hat{m}_2}}{\frac{\hat{m}_1}{\hat{m}_2} - s_{s2}^2} .$$
(96)

Proceeding as previously the equality (91) yields:

$$\frac{\hat{m}_1}{\hat{m}_2} \ge s_{s2} \left(1 - \frac{s_{e2} c_{s2}}{s_{s1} s_{e1}} \right) \,. \tag{97}$$

Regarding the Majorana phases from the (93), the imaginary part of the equation implies:

$$\frac{\sin(2\phi_1)}{\sin(2\Delta\phi_{21})} = -\frac{\hat{m}_2}{\mu} c_{s1}^2 s_{s2}^2,\tag{98}$$

where this equation is valid only for specific regions for $\phi \in (0, \pi)$.

In figure 4, we plot the left hand side of equation (98). In the lower right square the two heavy neutrinos have the same (negative) CP charge and represent Majorana fermions. In the upper left square, the heave neutrinos have opposite CP charge and they can form a pseudo-Dirac pair. Considering the case, where the mass scale $\mu \to 0$, we expect that lepton number violation is absent and $\Delta L = 2$ processes are suppressed.

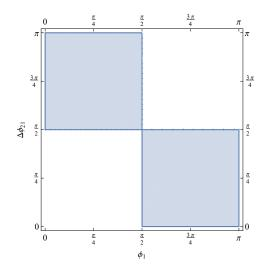


Figure 4: The left hand side of the equation (98) where we see that that the right-handed neutrinos can have opposite CP charge (upper left square) or the same (lower right square), which would yield interesting phenomenological implications. See main text.

The third and last constraint to be imposed is associated with the $\{13\}$ element. This can be used to constrain the mixing s_{es} between the active neutrino and the singlet s. Thus, $\mathcal{M}_{\nu}^{13} = 0$ yields

$$\frac{s_{es}}{s_{e2}} = \frac{s_{e1}}{s_{e2}} s_{s1} c_{s1} \frac{-\Delta \hat{m}_{21} + \hat{m}_1 e^{i4\Delta\phi_{21}} - \hat{m}_2 e^{i2\Delta\phi_{21}}}{\hat{m}_1 - c_{s1}^2 (\hat{m}_1 - \hat{m}_2 s_{s2}^2 e^{i2\Delta\phi_{21}})} + \mathcal{O}(\frac{\hat{m}_{\nu,s}}{\hat{m}_{1,2}}), \tag{99}$$

where $\Delta \hat{m}_{21} = \hat{m}_2 - \hat{m}_1$, while for a controllable calculation we have neglected terms suppressed by the heavy neutrinos. After the parametrization of the different mixing angles and the phases, we are in a position to estimate their impact on the neutrinoless double beta decay. Following the discussion around equations (79,81), two distinct regimes can be defined:

$$i) \qquad m_{ee} = \hat{m}_{\nu_L} + U_{e1}^2 \hat{m}_1 + U_{e2}^2 \hat{m}_2 + U_{es}^2 \hat{m}_s, \ \hat{m}_i \ll p^2 m_{ee} = U_{e2}^2 \Big(\frac{\hat{m}_{\nu_L}}{U_{e2}^2} + \frac{U_{e1}^2}{U_{e2}^2} \hat{m}_1 + \hat{m}_2 + \frac{U_{se}^2}{U_{e2}^2} \hat{m}_s \Big), ii) \qquad m_{ee} = \hat{m}_{\nu_L} - U_{e1}^2 \frac{p^2}{\hat{m}_1} - U_{e2}^2 \frac{p^2}{\hat{m}_2} + U_{se}^2 \hat{m}_s, \ \hat{m}_i \gg p^2 m_{ee} = U_{e2}^2 \Big(\frac{\hat{m}_{\nu_L}}{U_{e2}^2} - \frac{U_{e1}^2}{U_{e2}^2} \frac{p^2}{\hat{m}_1} - \frac{p^2}{\hat{m}_2} + \frac{U_{e3}^2}{U_{e2}^2} \hat{m}_s \Big),$$
(100)

where in both regimes the amplitude is defined up to an overall factor, but the terms in the parentheses are in principle responsible for the process. The mixing matrices U_{ei}^2 for small angles can be represented by the sines $(U_{ei}^2 \rightarrow s_{ei})$ computed before, so from the previous analysis we know every fraction (see equations (91,99) appearing in the formulas. We have neglected the mixing of the left handed neutrinos, since we have used only the electron neutrino. Consequently, the whole process is parametrized up to an overall factor U_{e2}^2 . It is worth noticing that $\frac{U_{es}^2}{U_{e2}^2} = \gamma \frac{U_{e1}^2}{U_{e2}^2}$,

$$\gamma = s_{s1}c_{s1} \frac{-\Delta \hat{m}_{21} + \hat{m}_1 e^{i4\Delta\phi_{21}} - \hat{m}_2 e^{i2\Delta\phi_{21}}}{\hat{m}_1 - c_{s1}^2(\hat{m}_1 - \hat{m}_2 s_{s2}^2 e^{i2\Delta\phi_{21}})},$$
(101)

simplifying both of the parentheses in equation (100) as:

$$i) \ m_{ee} = U_{e2}^2 \left(\frac{\hat{m}_{\nu_L}}{U_{e2}^2} + \hat{m}_2 + \frac{U_{e1}^2}{U_{e2}^2} (\hat{m}_1 + \gamma \hat{m}_s) \right) > 0$$

$$ii) \ m_{ee} = U_{e2}^2 \left(\frac{\hat{m}_{\nu_L}}{U_{e2}^2} - \frac{p^2}{\hat{m}_2} + \frac{U_{e1}^2}{U_{e2}^2} (-\frac{p^2}{\hat{m}_1} + \gamma \hat{m}_s) \right) > 0$$
(102)

The requirement of having positive mass for the m_{ee} leads the quantities in the parentheses to be bounded as:

$$i)\frac{\hat{m}_{\nu_L}}{U_{e2}^2} + \hat{m}_2 > -\frac{U_{e1}^2}{U_{e2}^2}(\hat{m}_1 + \gamma \hat{m}_s) \Rightarrow \gamma < -\frac{\hat{m}_1}{\hat{m}_s}$$
$$ii)\frac{\hat{m}_{\nu_L}}{U_{e2}^2} - \frac{p^2}{\hat{m}_2} > \frac{U_{e1}^2}{U_{e2}^2}(\frac{p^2}{\hat{m}_1} - \gamma \hat{m}_s) \Rightarrow \gamma > \frac{p^2}{\hat{m}_1 \hat{m}_s} .$$
(103)

Since we expect a positive fraction (99) for the mixing angles, we must also have $\gamma > 0$. Hence the first case above is incompatible, since the assumptions stated in (86) imply $\gamma < 0$. In the second case a bound for the γ variable is extracted, which is going to be used to define the allowed parametric region for the neutrinoless double beta decay. In order to get an insight for the leptogenesis scenario regarding the nature of right-handed neutrinos participating in it, we need to check the asymptotic region of the fraction $\frac{\hat{m}_1}{\hat{m}_2} \to (0, 1)$. In the vanishing mass limit, the $\frac{s_{e1}}{s_{e2}}\gamma$ variable reduces to:

$$\frac{s_{e1}}{s_{e2}}\gamma = -2\frac{\cos^2\left(\Delta\phi_{21}\right)}{\cos(2\Delta\phi_{21})}\frac{c_{s2}}{c_{s1}s_{s2}^3} \Rightarrow \Delta\phi_{21} \in \left(\frac{\pi}{4}, \frac{\pi}{2}\right) \cup \left(\frac{\pi}{2}, \frac{3\pi}{4}\right) \,. \tag{104}$$

In this limit, neutrinoless double beta decay scans the Majorana nature of the righthanded neutrinos and if baryon asymmetry is explained through leptogenesis, it is expected to happen due to the lightest heavy neutrino as in equation (71). Inversely stated, if two sterile neutrinos are observed, the mass fraction and their relative CP-charge difference can be used in order to extract the scale of neutrinoless double beta decay and the scale of possible sterile singlet through the analysis above.

In the degenerate mass limit $\frac{\hat{m}_1}{\hat{m}_2} \to 1$, some useful conclusions can be extracted with respect to the mixing of the sterile neutrinos with the two heavy states. In this case the $\frac{S_{e1}}{S_{e2}}\gamma$ variable is written as

$$\frac{s_{e1}}{s_{e2}}\gamma = \frac{c_{s1}c_{s2}\left(\cos\left(2\Delta\phi_{21}\right) - \cos\left(4\Delta\phi_{21}\right)\right)s_{s2}}{\left(\cos\left(2\Delta\phi_{21}\right) - s_{s2}^2\right)\left(c_{s1}^2\left(\cos\left(2\Delta\phi_{21}\right)s_{s2}^2 - 1\right) + 1\right)}.$$
(105)

As it can be observed in the numerator above, there is a sign flip in the region of $\Delta \phi_{21} \in (\frac{\pi}{3}, \frac{2\pi}{3})$, where in this region the sterile singlet couples stronger with the second

sterile neutrino $\theta_{s1} > \theta_{s2}$. Hence, in this limit if the two sterile neutrinos are observed with $\Delta \phi_{21} \in (0, \frac{\pi}{2})$, the neutrinoless double beta decay is expected to be suppressed due to the Pseudo-Dirac pair, while in the $\Delta \phi_{21} \in (\frac{\pi}{2}, \pi)$ they represent two Majorana fermions with degenerate mass.

We are going to present the masses of the neutrinos for the singlet VEVs, whose values are shown in Table (4). For these particular VEVs, the neutrinos are computed through the case β) (62) of section 6., the leptogenesis through the case *ii*) (74) and the neutrinoless double beta decay is expected at the degenerate mass limit (Table 6).

$\hat{m}_{\nu_i} (\text{eV})$	\hat{m}_{ν^c} (GeV)	$\hat{m}_s \; (\text{keV})$	ϵ_1	η	$\theta_{\nu s}$
0.1	4.3×10^{14}	0.55	2.3×10^{-6}	2.1×10^{-3}	4.7×10^{-4}

Table 6: Masses computed for the following scales: $m_{\nu_D} = 174 \text{ GeV}, M_{\nu^c} = 4.3 \times 10^{14} \text{ GeV}, M_s = 19.1 \text{ keV}, M_{\nu^c s} = 89.3 \times 10^3 \text{ GeV}, \Delta m_{31}^2 = 2.2 \times 10^{-3} \text{ eV}^2$, and the first and second generation of heavy neutrinos at $(1.8 \times 10^{10}, 3 \times 10^{10})$ GeV. Regarding the neutrinoless double beta decay, the model probes the blue region of $\frac{\hat{m}_1}{\hat{m}_2} \to 0.6$.

Also, in the two plots of figure 5 a couple of solutions of the equation (100) are depicted for various values of U_{e2}^2 and the effective electron neutrino mass m_{ee} .

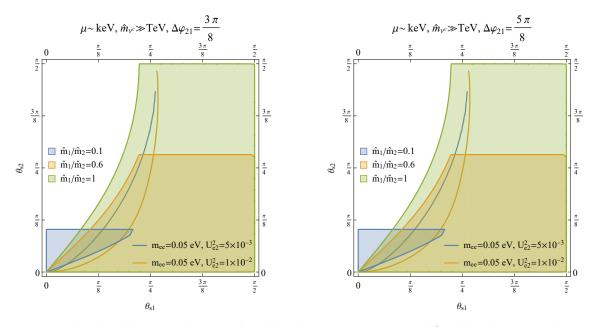


Figure 5: The shaded region depicts the allowed parameter space defined by the inequalities (95),(96),(103) and the curves represent the solutions for the neutrinoless double beta decay from the equation (100).

8 On the muon magnetic moment $g_{\mu} - 2$

The extra vector-like states appearing in the zero-mode spectrum of the F-theory flipped SU(5) are a possible source of the $g_{\mu} - 2$ enhancement [54,55]. The relevant couplings are

$$\mathcal{W} = \lambda' \bar{h} h \frac{\langle \chi \psi^2 \rangle}{M_S^3} \bar{\psi} + \lambda_{ij}^e e_i^c \bar{f}_j h + \alpha_{mj} \bar{E}_m^c e_j^c \bar{\psi} + \beta_{mn} \bar{E}_m^c E_n^c \bar{\zeta} + \gamma_{nj} E_n^c \bar{f}_j h \chi .$$
(106)

which give rise to the one-loop graph shown in figure 6.

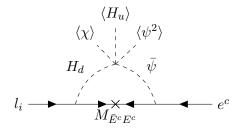


Figure 6: Feynman diagram for the contribution of the vector-like pair in the $g_{\mu}-2$ process

Its contribution to $g_{\mu} - 2$ is highly dependent on the mass of the additional vectorlike lepton-type charged singlets E^c, \bar{E}^c , since the latter participate in the loop. In the model under consideration their mass is given in terms of the VEV of the singlet $\bar{\zeta}$, i.e., $M_{\bar{E}^c E} = \langle \bar{\zeta}^2 \rangle$. It is also worth mentioning that, the very same VEV appears in the proton decay process, where the masses of the Higgs triplets are assigned a high scale mass due to this singlet. Consequently, low scale supersymmetry could not be a viable choice, in the case we would like to have a substantial contribution to $\Delta \alpha_{\mu} \sim \frac{m_{\mu} \langle h \rangle}{\langle \zeta^2 \rangle}$. Split susy fits better in such a scenario, where the mass of vector-like singlets can be lowered down to TeV scale and sufficiently explain the $g_{\mu} - 2$ discrepancy. Although, due to the mixing of the vector like leptons with the leptonic sector of the model, a mass matrix is constructed as it is shown in Table 7.

M_{Ee}^2	E^{c}	e_j^c
L_i	$rac{\langle h angle \chi}{M_{str}}$	$\langle h angle$
\overline{E}^{c}	$\overline{\zeta}$	$ar{\psi}$

Table 7: Mixing between the vector like leptons and the electrons.

In this case, the resulting mass of the states, which contribute in the above process could in principle be around TeV scale.

$$m_1 = \frac{\langle h \rangle \chi}{M_{str}} \cos^2(\theta) - \frac{\langle h \rangle + \bar{\zeta}}{2} \sin(2\theta) + \bar{\psi} \sin^2(\theta)$$
$$m_2 = \bar{\psi} \cos^2(\theta) + \frac{\langle h \rangle + \bar{\zeta}}{2} \sin(2\theta) + \frac{\langle h \rangle \chi}{M_{str}} \sin^2(\theta) .$$
(107)

For the singlet VEVs mentioned at the previous sections, there are in principle light states after the mixing between the electrons and the vector-like singlets. Consequently, the heaviest of these singlets will lay at TeV scale, contributing to the $g_{\mu} - 2$ sufficiently to explain the discrepancy. Using the vevs of the model described before, the contribution to the g-2 anomaly can be summarized to the following calculation as:

$$\Delta \alpha_{\mu} \sim \frac{m_{\mu} \langle h \rangle}{m_2^2} \sim \frac{105 \times 10^{-3} \ 174 \ \text{GeV}^2}{(89.3 \times 10^3)^2 \text{GeV}^2} \sim 23 \times 10^{-10}$$
(108)

9 A possible interpretation of the CDF measurement of the W-mass

Recently, the CDF II collaboration [56] using data collected in proton-antiproton collisions at the Fermilab Tevatron collider, has measured the W-boson mass to be $m_W = 80,433.5 \pm 9.4 \,\mathrm{MeV}/c^2$. This value is in glaring discrepancy with the SM prediction, and the LEP-Tevatron combination which is $M_W = 80,385 \pm 15 \,\mathrm{MeV}/c^2$. Since then several SM and MSSM extensions with the inclusion of new particles have been proposed to explain theoretically the experimental prediction of the W-mass. Taking the CDF result at face value, in the following we will show how the new ingredients in the present flipped SU(5)construction may predict this W-mass enhancement. We first recall that the neutrino mass matrix formed by the three left- and right-handed neutrinos, as well as the sterile ones, is diagonalized by a unitary transformation. However, the mixing matrix diagonalizing the effective 3×3 light neutrino mass matrix obtained after the implementation of the inverse seesaw mechanism, need not be unitary. Consequently, this can in principle lead to a non-unitary leptonic mixing matrix which in section 6 has been parametrized as $V_{\ell} = (1 + \eta)U_{PMNS}$. We will see that such effects can in principle modify the mass of the W-boson.

In the context of the Standard Model, the mass of the W-boson can be inferred by comparing the muon decay prediction with the Fermi model [57]

$$M_W^2 \left(1 - \frac{M_W^2}{M_Z^2} \right) = \frac{\pi \alpha_{em}}{\sqrt{2}G_F} (1 + \Delta r) , \qquad (109)$$

where α_{em} and G_F are the fine structure and Fermi constants respectively, and Δr stands for all possible radiative corrections [58, 59]. Once Δr is known, the SM prediction of the W-boson mass is obtained by solving the formula (109). However, in the present case the non-unitarity in the PMNS matrix affects drastically the muon decays and consequently the measurement of the muon lifetime. The precise knowledge of these effects are essential since they determine the Fermi constant G_F which is involved in the determination of the W and Z boson masses. Thus, one might expect possible deviations from the G_F value when measured (G_{μ}) in muon decay. The non-unitary corrections are connecting them according to [60, 61]:

$$G_F = G_\mu (1 + \eta_{ee} + \eta_{\mu\mu}), \tag{110}$$

where $\eta_{ee}, \eta_{\mu\mu}$ are the {11}, {22} elements of the unitarity violation matrix η . Implementing the above formula for the Fermi constant, and solving (109), the mass of the W-boson is given by

$$M_W^2 = \frac{1}{2} \left(M_Z^2 + \sqrt{1 - \frac{4\pi\alpha_{em}(1 - \eta_{\mu\mu} - \eta_{ee})}{\sqrt{2}G_{\mu}M_Z^2}} (1 + \Delta r) \right) , \qquad (111)$$

Clearly, a possible increment of the W-mass may arise either due to non-unitarity inducing positive $\eta_{ee,\mu\mu}$ contributions, or from possible suppression of the radiative corrections Δr .

Notice that Δr can also receive additional corrections due to the pair $E^c + \bar{E}^c$ appearing in the flipped SU(5) spectrum. Their couplings in the superpotential induce a Wilson coefficient $(C_{h\ell})_{ij} = -\lambda_i \lambda_j^*/(4m_E^2)$ which gives a sufficient contribution to the W-mass for $M_E \sim 5 \text{ GeV}$ [62,63]

Using the bounds for the mixing angles and the $\eta_{\alpha\beta}$ elements from Table IV of [61], we can plot the mass of the W-boson in terms of the non-unitary effects, where it is clearly seen that for small deviations from the unitary form of the leptonic mixing matrix can explain the experimental result. From the diagonalization of the neutrino matrix (51), we expect two forms for the unitarity violation, corresponding to the two cases mentioned there. These two cases are

$$\alpha) \ \eta \cong \mathcal{O}(\frac{1}{2}\frac{m_{\nu_D}^2}{M_{\nu^c s}^2}), \qquad \beta) \ \eta \cong \mathcal{O}(\frac{1}{2}\frac{m_{\nu_D}^2(M_{\nu^c s}^2 + M_s^2)}{(M_{\nu^c s}^2 - M_{\nu^c} M_s)^2}).$$
(112)

Since we are interested in the second case, it is obvious that the scale M_s , which is responsible for the lepton number violation will play a crucial role. The specific form (texture) of the fermion mass matrices, of course, can in principle produce different model dependent- scenarios of the unitarity violation. Despite this, we can derive the scale of the η matrix and extract some preliminary insights for the experimental signal. In figure 7, we plot the mass of the W-boson for different values of the lepton number violating scale M_s . As it is pointed out in [60], the insertion of right-handed neutrinos in the model produces a positive definite η matrix which is a necessary condition to explain the CDF-measurement of the W-boson mass. In fact a small lepton number violation can accommodate the W-mass discrepancy. Notably, at the same time, the sterile states can explain the Cabibbo angle anomaly [64] through the mixing term $\kappa_i \overline{H} F_i s \overline{\psi}$, although, the Cabibbo angle anomaly is not completely related to neutrinos, but to the inert singlet states involved in the seesaw mechanism.

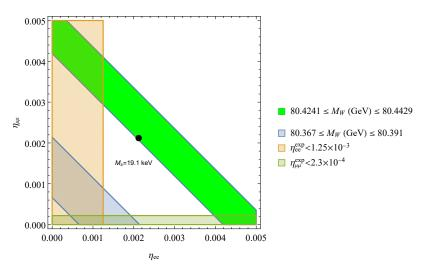


Figure 7: Plot of case β) η (112) (black dots under the assumption $\eta_{ee} \sim \eta_{\mu\mu}$), using $m_{\nu_D} = 174 \text{ GeV}, M_{\nu^c} = 4.3 \times 10^{14} \text{ GeV}, M_s = 19.1 \text{ keV}, M_{\nu^c s} = 89.3 \times 10^3 \text{ GeV}$. Blue shaded region is the previous W-boson mass and green is the current measurement.

It is readily seen from the above that unitarity violation plays a crucial role in the mass of the W-boson. The main characteristic of the inverse seesaw mechanism ⁸ is the small violation in the lepton number by the scale M_s . Large deviations from the PMNS-matrix can occur in the case where the sterile neutrinos lay at an intermediate scale (keV – MeV), since there is significant mixing between those states with the active neutrinos. In conclusion, one could conjecture that the neutrino masses, or more specifically the violation in the lepton number, play a significant role in the LFV physics, where sterile states allow this type of processes to evade the GIM suppression of SM. In conclusion, under the above mentioned circumstances, the rich structure of the F-theory flipped SU(5) may suggest a viable interpretation of the W-mass increment ⁹.

As for the oblique parameters, which parameterize the effects of new physics in the electroweak observables, they have a direct implication on the recently observed mass shift of the W boson. Following the work of [67] with respect to the mass of W boson and [68] for the recently obtained fit on the oblique parameters, we could test our model and the unitary violation as a proposed solution.

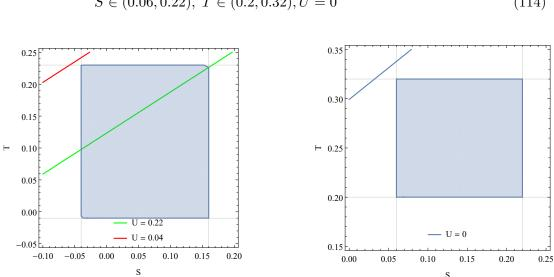
$$\frac{M_W^{new}}{M_W} = -\frac{a\left(-\frac{U(c_W^2 - s_W^2)}{2s_W^2} - 2c_W^2 T + S\right)}{4\left(c_W^2 - s_W^2\right)} - \frac{\Delta G s_W^2}{2\left(c_W^2 - s_W^2\right)} + 1,$$
(113)

where $s_W^2 = 1 - \frac{M_W^2}{M_Z^2}$ and the ΔG is the modification of the Fermi constant $G_F = G_{\mu}(1 + \Delta G)$. So, in our scenario, ΔG can be identified with the unitarity violation terms $\Delta G = \eta_{ee} + \eta_{\mu\mu}$. In the two figures below, we plot equation (113) for various values of the S, T

⁸We note that another solution with Type III seesaw with the presence of an SU(2) Higgs triplet has been also suggested [65].

⁹In the context of F-theory, a different explanation with D3 branes has been suggested in [66].

parameters with a fixed U. So, after inserting $\Delta G = 2 \times 2.1 \times 10^{-3}$ and the masses of the W, Z bosons, the solutions are depicted below (Fig. 8).



$$S \in (-0.04, 0.16), \ T \in (-0.01, 0.23), \ U \in (0.04, 0.22)$$
$$S \in (0.06, 0.22), \ T \in (0.2, 0.32), U = 0$$
(114)

Figure 8: Left: Solution for S,T parameters with fixed parameter U, where the blue shaded region covers the bounds, as obtained by fit taking into account the new mass of W boson. Right: No solutions found when U is vanishing.

10 Gauge coupling unification and Yukawa couplings

For the RGE's analysis of our model, we consider a low energy spectrum of the MSSM model accompanied by the presence of the vector-like singlets E^c . Starting with the beta function concerning the MSSM and the flipped SU(5) particle content (for beta functions of flipped see for example [69, 70]), we summarize the formulas below:

$$b_{1} = \frac{3}{5} \left(\frac{3n}{10} + \frac{1}{2} n_{H} \right) + n_{v}$$

$$b_{2} = -6 + 2n + \frac{1}{2} n_{H} + n_{v}$$

$$b_{3} = -9 + 2n + n_{v},$$

$$b_{5} = \frac{3n_{10}}{2} + \frac{n_{5}}{2} + 2n - 15$$

$$b_{1\chi} = \frac{n_{10}}{4} + \frac{n_{5}}{2} + 2n \qquad (115)$$

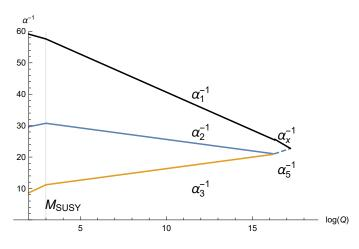
where n is the number of generations and n_v is the number of vector-like families. We can easily deduce that for $n = 3, n_v = 0$ we get the usual beta functions of the MSSM:

$$\{b_1, b_2, b_3\} = \{\frac{33}{5}, 1, -3\}$$
(116)

After inserting a vector-like pair in the low energy spectrum, we can plot the running of the coupling constants at 1-loop level and we can, eventually, spot the unification point. After the insertion of the parameter $a = \frac{g^2}{4\pi}$, we get

$$a_i^{-1}(Q) = a_i^{-1}(Q_0) - \frac{b_i}{2\pi} \log(\frac{Q}{Q_0}), \qquad (117)$$

where the effect of a vector-like singlet family in the model in the beta functions is $\Delta b_i^{MSSM} = \{1, 1, 1\}$. There are two energy regions: from $0 < \mu < M_Z$, we run the beta functions of the SM, from $M_Z < \mu < M_{E^c}$ we run the MSSM plus the vector like particles and finally we run the flipped SU(5) till a unification point. Plotting the running parameters of the model, we can see in the following plot that the unification scale is about $M_{GUT} \sim 10^{17}$ GeV.



The unification scale is at $M_U \cong 10^{17} \text{GeV}$, where the couplings constants are

$$\alpha_1^{-1}(M_Z) = 59.38, \ \alpha_2^{-1}(M_Z) = 29.74, \ \alpha_3^{-1}(M_Z) = 8.44, \ \alpha_U^{-1} = 22.5$$
 (118)

As for the Yukawa couplings, we only consider the third generation (where the for the top, bottom quarks and the τ lepton are denoted as h_t, h_b, h_{τ} respectively) and the mixing effects of the abelian U(1) symmetries ,during the evolution down to the low energy values, are being neglected. For the computation, the Mathematica code SARAH-4.15.0 [71] was used and the following plot depicts with thick lines the running of the spectrum with the vector-like family, where the dashed line contains the same information without the additional particles. During the computation, we have taken into account that the largest correction due to loops of sparticles is affecting the bottom Yukawa coupling as:

$$\delta h_b \cong \frac{g_3^2}{12\pi^2} \frac{\mu m_g \tan \beta}{m_b^2} + \frac{h_t^2}{32\pi^2} \frac{\mu A_t \tan \beta}{m_t^2},$$
(119)

where $m_b = \frac{m_{b_1} + m_{b_2}}{2}$, $m_t = \frac{m_{t_1} + m_{t_2}}{2}$ are the average masses of the top and bottom squark. Consequently, we could safely extract the conclusion that even at high energies, Yukawa couplings stay under control at a perturbative regime (Fig. 9).

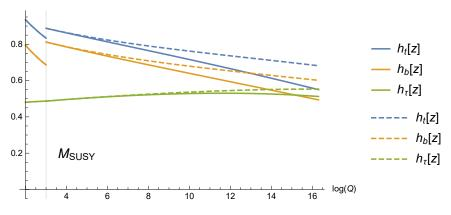


Figure 9: Yukawa evolution for the following parameters SUSY parameters $m_g = 2 \text{ TeV}, \mu = 0.5 \text{ TeV}, \tan \beta = 58, \text{m}_{\text{t}} = 3 \text{ TeV}, \text{h}_{\text{t}}(0) = 0.94, \text{h}_{\text{b}}(0) = 0.8, \text{h}_{\tau}(0) = 0.48$. The dashed lines are the Yukawa without the vector like families where they deviate for $\tan \beta > 50$ as expected. The thick lines present the Yukawa couplings evolution with the insertion of a vector like family.

11 Conclusions

There is accumulating evidence that the Standard Model spectrum and its minimal supersymmetric extensions require a substantial and radical overhaul to account for New Physics phenomena predicted in major experimental facilities around the globe. Grand Unified Theories emerging from String Theory suggest a robust framework where such issues can be addressed by virtue of new ingredients appearing at the effective theory level in a well-defined and consistent way. In this work we have constructed an effective low energy model with $SU(3) \times SU(2) \times U(1)$ gauge symmetry derived from an SO(10)geometric singularity of an elliptically fibred CY fourfold over a threefold base.

The first stage of symmetry breaking of the corresponding SO(10) gauge group is realized with an abelian flux along the $U(1)_{\chi}$ factor inside SO(10), giving rise to the flipped $SU(5) \times U(1)_{\chi}$ model. At the second stage, this symmetry breaks down to the SM gauge group when a $10_{-2} + \overline{10}_2$ pair of $SU(5) \times U(1)$ Higgs multiplets develop VEVs. As in the standard field theory flipped model [7], the down type colour triplets of these Higgs representations pair up with the triplets in $5+\overline{5}$ Higgs multiplets, and receive large masses so that dimension-five baryon violating operators are adequately suppressed. Furthermore, there are several phenomenological predictions associated with extra matter fields which are present in the effective model. Thus, in addition to the MSSM fields, the low energy spectrum contains an extra pair of right-handed singlets with electric charges ± 1 which contribute to $g_{\mu} - 2$. Moreover, extra neutral singlet fields acquire Yukawa couplings with the right-handed neutrinos realizing an inverse seesaw mechanism. Taking advantage of the parameter space, left unconstrained by flatness conditions and other stringy restrictions, we assume various limiting cases and single out those ones supporting a viable leptogenesis scenario. We further discuss the double beta decay process and pay particular attention to contributions stemming from the mixing effects of the active neutrinos with the inert singlet fields. We illustrate the main points by performing a detailed analysis in a scenario with three active neutrinos (ν_e , ν_1^c , ν_2^c) and one sterile neutral singlet field, and derive constraints on the mixing effects among them. We find parametric regions with substantial contributions to $O\nu\beta\beta$ decay rate which could be observed in future experiments. Finally we discuss deviations from unitarity of the effective 3×3 lepton mixing matrix U_{PMSN} and their possible implications on the recently observed deviation of the W-boson mass by CDF II collaboration.

12 Appendix

Consistency with supersymmetry and anomaly cancellation requires that the singlet VEVs are subject to F- and D-flatness conditions. The following hierarchy of scales is assumed $\langle H \rangle \sim \langle \overline{H} \rangle \sim M_{GUT} \cong M_{str}$. The singlet VEVs are also assumed to be smaller than the string scale M_{str} .

Using the identification (31) and Z_2 monodromy, the Yukawa lagrangian for the singlet fields is

$$\mathcal{W}_{\mathcal{S}} = \lambda_1 \bar{\chi} \bar{\zeta} \psi + \lambda_2 \bar{\psi} \zeta \chi + M_s s^2 + M_\chi \bar{\chi} \chi + M_\psi \bar{\psi} \psi + M_\zeta \bar{\zeta} \zeta .$$
(120)

The mass scales M_{ζ}, M_{χ} etc are assumed to be arbitrary and will be fixed through the flatness conditions. The F-flatness equations are

$$\begin{aligned} \frac{\partial W_{\mathcal{S}}}{\partial \chi} &= 0 \Rightarrow \lambda_2 \bar{\psi} \zeta + M_{\chi} \bar{\chi} = 0 \\ \frac{\partial W_{\mathcal{S}}}{\partial \psi} &= 0 \Rightarrow \lambda_1 \bar{\chi} \bar{\zeta} + M_{\psi} \bar{\psi} = 0 \\ \frac{\partial W_{\mathcal{S}}}{\partial \zeta} &= 0 \Rightarrow \lambda_2 \bar{\psi} \chi + M_{\zeta} \bar{\zeta} = 0 \\ \frac{\partial W_{\mathcal{S}}}{\partial \bar{\chi}} &= 0 \Rightarrow \lambda_1 \bar{\zeta} \psi + M_{\chi} \chi = 0 \\ \frac{\partial W_{\mathcal{S}}}{\partial \bar{\psi}} &= 0 \Rightarrow \lambda_2 \chi \zeta + M_{\psi} \psi = 0 \\ \frac{\partial W_{\mathcal{S}}}{\partial \bar{\zeta}} &= 0 \Rightarrow \lambda_1 \bar{\chi} \psi + M_{\zeta} \zeta = 0 . \end{aligned}$$
(121)

The D-term flatness constraint needs, also, to be imposed which has the following form:

$$\sum_{i \neq j} q_i (\theta_{ij}^2 - \theta_{ji}^2) = -cM_{str}^2 \Rightarrow$$

$$q_{\chi}(\chi^2 - \bar{\chi}^2) + q_{\psi}(\psi^2 - \bar{\psi}^2) + q_{\zeta}(\zeta^2 - \bar{\zeta}^2) = -cM_{str}^2 .$$
(122)

In order to derive a solution to the flatness condition, we need to impose the following conditions

$$M_{\chi} = -\lambda_1 M_{\psi}, \ q_i = 1 \ . \tag{123}$$

Then, we obtain

$$\chi = \frac{M_{\zeta}\rho}{\lambda_{1}\lambda_{2}\sigma}, \quad \bar{\chi} = \frac{M_{\psi}\sigma}{\rho}$$
$$\psi = -\frac{M_{\zeta}}{\lambda_{1}}, \quad \bar{\psi} = \frac{M_{\psi}\lambda_{1}}{\lambda_{2}}$$
$$\zeta = \frac{M_{\psi}\sigma}{\rho}, \quad \bar{\zeta} = -\frac{M_{\psi}\rho}{\sigma}$$
$$\rho = \left((M_{\zeta}^{2} + cM_{str}^{2}\lambda_{1}^{2})\lambda_{2}^{2} - \lambda_{1}^{4}M_{\psi}^{2}\right)^{1/2}, \quad \sigma = \left(\lambda_{1}^{2}M_{\psi}^{2} - M_{\zeta}^{2}\right)^{1/2}. \tag{124}$$

Demanding the μ -term (χ singlet) and $\bar{\psi}$ to lay at the TeV scale, we are going to derive some bounds on the parameters above.

$$\frac{\bar{\chi}}{\zeta} = 1, \ \frac{\chi}{\psi\bar{\zeta}} = \frac{1}{M_{\psi}}, \ \bar{\psi} = \frac{M_{\psi}\lambda_1}{\lambda_2}, \ M_{\psi} \gg 1 \ .$$
(125)

So, the corresponding bounds for the parameters are:

$$\frac{\lambda_2}{\lambda_1} \ll \frac{M_{\psi}}{\bar{\psi} \sim TeV}, \ M_{\zeta}^2 < M_{\psi}^2 \lambda_1^2, \ c > \frac{M_{\psi}^2 \lambda_1^4 - M_{\zeta}^2 \lambda_2^2}{\lambda_1^2 M_{str}^2} \ .$$
(126)

13**Additional Models**

In this paper we have explored a flipped SU(5) model based on a specific choice of fluxes and choosing a particular matter curve to accommodate the Higgs fields. However, there are other choices which may lead to somewhat modified phenomenological implications. Here we present two possible modifications.

We may change the Higgs doublets of the model, discussed in the main text by choosing the fluxes $M_{10}^1 \rightarrow M_{10}^2 = 1$, so the new Higgs fields are

$$h_{-t_1-t_4}, \ \bar{h}_{t_1+t_3},$$
 (127)

. .

$$W_{matter} = \lambda_{ij}^{u} F_i \bar{f}_j \bar{h} \bar{\psi} + \lambda_{ij}^{d} F_i F_j h \bar{\psi} + \lambda_{ij}^{e} e_i^c \bar{f}_j h \bar{\psi} + k_i \bar{H} F_i s \bar{\psi} + a_{mj} \bar{E}_m^c e_j^c \bar{\psi} + \beta_{mn} \bar{E}_m^c E_n^c \bar{\zeta} + \gamma_{nj} E_n^c \bar{f}_j h \bar{\zeta}, \qquad (128)$$

$$W_{higgs} = \lambda_{\mu} \bar{\zeta} (1 + \lambda'_{\mu} \bar{H} H \bar{\zeta}) \bar{h} h + \lambda_{\bar{H}} \bar{H} \bar{H} \bar{h} \bar{\psi} \bar{\zeta} + \lambda_{H} H H h (\chi \bar{\zeta} + \bar{\zeta}^{2} \psi) .$$
(129)

An alternative model with non-zero flux P is the following:

M_1	M_3	M_4	P	P_5	P_7	M_{10}^1	M_{10}^2
3	-1	1	-1	-2	1	1	-1

This leads to the matter field assignment:

$$10_{t_1}(F_i): 3 \times (Q, d_i^c, \nu_i^c), \quad \bar{5}_{t_1}(\bar{f}): 2 \times (u_i^c, L_i), \quad \bar{5}_{t_3}(\bar{f}'): 1 \times (u_3^c, L_3) \\ 1_{t_1}: 4 \times (e_i^c), \quad 1_{t_4}: 2 \times (E^c), \quad 1_{-t_3}: -3 \times (\bar{E}^c), \quad 5_{-2t_1}: 1 \times h, \quad \bar{5}_{t_1+t_4}: 1 \times \bar{h},$$
(130)

The superpotential for the matter fields is

$$W_{matter} = \lambda_{ij}^{u} F_{i} \bar{f}_{j} \bar{h} \chi + \lambda_{ij}^{'u} F_{i} \bar{f}_{j}^{'} \bar{h} + \lambda_{ij}^{d} F_{i} F_{j} h + \lambda_{ij}^{e} e_{i}^{c} \bar{f}_{j} h + \lambda_{ij}^{'e} e_{i}^{c} \bar{f}_{j}^{'} h \chi + k_{i} \bar{H} F_{i} s \bar{\chi} + a_{mj} \bar{E}_{m}^{c} e_{j}^{c} \bar{\chi} + \beta_{mn} \bar{E}_{m}^{c} E_{n}^{c} \zeta + \gamma_{nj} E_{n}^{c} \bar{f}_{j} h \psi + \gamma_{nj}^{'} E_{n}^{c} \bar{f}_{j}^{'} h \chi \psi,$$

$$(131)$$

and for the Higgs

$$W_{higgs} = \lambda_{\mu}\psi(1+\lambda'_{\mu}\bar{H}H\zeta)\bar{h}h + \lambda_{H}HHh(\psi^{2}+\chi^{2}\zeta^{2}) + \lambda_{\bar{H}}\bar{H}\bar{H}\bar{h}\bar{\chi}\zeta .$$
(132)

References

- C. Vafa, "Evidence for F theory," Nucl. Phys. B 469 (1996) 403 [arXiv:hep-th/9602022].
- [2] R. Donagi and M. Wijnholt, "Model Building with F-Theory," Adv. Theor. Math. Phys. 15 (2011) no.5, 1237-1317 [arXiv:0802.2969 [hep-th]].
- C. Beasley, J. J. Heckman and C. Vafa, "GUTs and Exceptional Branes in F-theory - I," JHEP 0901 (2009) 058 [arXiv:0802.3391].
- [4] R. Donagi and M. Wijnholt, "Breaking GUT Groups in F-Theory," Adv. Theor. Math. Phys. 15 (2011) no.6, 1523-1603 [arXiv:0808.2223 [hep-th]].
- [5] C. Beasley, J. J. Heckman and C. Vafa, "GUTs and Exceptional Branes in F-theory - II: Experimental Predictions," JHEP 0901 (2009) 059 [arXiv:0806.0102].
- [6] S. M. Barr, "A New Symmetry Breaking Pattern for SO(10) and Proton Decay," Phys. Lett. B 112 (1982), 219-222
- [7] I. Antoniadis, J. R. Ellis, J. S. Hagelin and D. V. Nanopoulos, "Supersymmetric Flipped SU(5) Revitalized," Phys. Lett. B 194 (1987), 231-235
- [8] J. C. Pati and A. Salam, "Lepton Number as the Fourth Color," Phys. Rev. D 10 (1974), 275-289 [erratum: Phys. Rev. D 11 (1975), 703-703]
- I. Antoniadis and G. K. Leontaris, "A SUPERSYMMETRIC SU(4) x O(4) MODEL," Phys. Lett. B 216 (1989), 333-335
- [10] T. Weigand, "F-theory," PoS **TASI2017** (2018), 016 [arXiv:1806.01854 [hep-th]].
- [11] M. Cvetič and L. Lin, "TASI Lectures on Abelian and Discrete Symmetries in Ftheory," PoS TASI2017 (2018), 020 [arXiv:1809.00012 [hep-th]].
- [12] J. J. Heckman, A. Tavanfar, C. Vafa, "The Point of E(8) in F-theory GUTs," JHEP 1008, 040 (2010). [arXiv:0906.0581 [hep-th]]
- [13] R. Blumenhagen, "Gauge Coupling Unification In F-Theory Grand Unified Theories," Phys. Rev. Lett. **102** (2009) 071601 [arXiv:0812.0248 [hep-th]].
- [14] G. K. Leontaris and N. D. Tracas, "Gauge coupling flux thresholds, exotic matter and the unification scale in F-SU(5) GUT," Eur. Phys. J. C 67 (2010) 489 [arXiv:0912.1557 [hep-ph]].
- [15] G. K. Leontaris and Q. Shafi, "Phenomenology with F-theory SU(5)," Phys. Rev. D 96 (2017) no.6, 066023 [arXiv:1706.08372 [hep-ph]].
- [16] S. Cecotti, M. C. N. Cheng, J. J. Heckman and C. Vafa, "Yukawa Couplings in F-theory and Non-Commutative Geometry," [arXiv:0910.0477 [hep-th]].
- [17] F. Marchesano, D. Regalado and G. Zoccarato, "Yukawa hierarchies at the point of E₈ in F-theory," JHEP 04 (2015), 179 [arXiv:1503.02683 [hep-th]].

- [18] L. Aparicio, A. Font, L. E. Ibanez and F. Marchesano, "Flux and Instanton Effects in Local F-theory Models and Hierarchical Fermion Masses," JHEP **1108** (2011) 152 [arXiv:1104.2609 [hep-th]].
- [19] J. J. Heckman, C. Vafa, "CP Violation and F-theory GUTs," Phys. Lett. B694 (2011) 482-484. [arXiv:0904.3101 [hep-th]].
- [20] J. J. Heckman and C. Vafa, "Flavor Hierarchy From F-theory," Nucl. Phys. B 837 (2010), 137-151 [arXiv:0811.2417 [hep-th]].
- [21] G. K. Leontaris and G. G. Ross, "Yukawa couplings and fermion mass structure in F-theory GUTs," JHEP 02 (2011), 108 [arXiv:1009.6000 [hep-th]].
- [22] P. G. Camara, E. Dudas and E. Palti, "Massive wavefunctions, proton decay and FCNCs in local F-theory GUTs," JHEP 12 (2011), 112 [arXiv:1110.2206 [hep-th]].
- [23] F. Marchesano and S. Schwieger, "T-branes and α '-corrections," JHEP 11 (2016), 123 [arXiv:1609.02799 [hep-th]].
- [24] M. Cvetic, L. Lin, M. Liu, H. Y. Zhang and G. Zoccarato, "Yukawa Hierarchies in Global F-theory Models," JHEP 01 (2020), 037 [arXiv:1906.10119 [hep-th]].
- [25] I. Antoniadis and G. K. Leontaris, "Neutrino mass textures from F-theory," Eur. Phys. J. C 73 (2013) 2670 [arXiv:1308.1581]
- [26] L. E. Ibanez and G. G. Ross, "Discrete gauge symmetries and the origin of baryon and lepton number conservation in supersymmetric versions of the standard model," Nucl. Phys. B 368 (1992), 3-37
- [27] J. Ellis, M. A. G. Garcia, N. Nagata, D. V. Nanopoulos and K. A. Olive, "Proton Decay: Flipped vs Unflipped SU(5)," JHEP 05 (2020), 021 [arXiv:2003.03285 [hepph]].
- [28] K. Hamaguchi, S. Hor and N. Nagata, "R-Symmetric Flipped SU(5)," JHEP 11 (2020), 140 [arXiv:2008.08940 [hep-ph]].
- [29] M. Mehmood, M. U. Rehman and Q. Shafi, "Observable proton decay in flipped SU(5)," JHEP 02 (2021), 181 [arXiv:2010.01665 [hep-ph]].
- [30] N. Sakai and T. Yanagida, "Proton Decay in a Class of Supersymmetric Grand Unified Models," Nucl. Phys. B 197 (1982), 533
- [31] J. Jiang, T. Li and D. V. Nanopoulos, "Testable Flipped SU(5) x U(1)(X) Models," Nucl. Phys. B 772 (2007), 49-66 [arXiv:hep-ph/0610054 [hep-ph]].
- [32] K. Abe *et al.* [Super-Kamiokande], "Search for proton decay via $p \to e^+\pi^0$ and $p \to \mu^+\pi^0$ in 0.31 megaton years exposure of the Super-Kamiokande water Cherenkov detector," Phys. Rev. D **95** (2017) no.1, 012004 [arXiv:1610.03597 [hep-ex]].
- [33] K. Abe *et al.* [Hyper-Kamiokande], "Hyper-Kamiokande Design Report," [arXiv:1805.04163 [physics.ins-det]].

- [34] Y. L. Zhou, "Neutrino masses and flavor mixing in a generalized inverse seesaw model with a universal two-zero texture," Phys. Rev. D 86 (2012), 093011 [arXiv:1205.2303 [hep-ph]].
- [35] H. Hettmansperger, M. Lindner and W. Rodejohann, "Phenomenological Consequences of sub-leading Terms in See-Saw Formulas," JHEP 04 (2011), 123 [arXiv:1102.3432 [hep-ph]].
- [36] S. L. Glashow, J. Iliopoulos and L. Maiani, "Weak Interactions with Lepton-Hadron Symmetry," Phys. Rev. D 2 (1970), 1285-1292
- [37] S. T. Petcov, "The Processes $\mu \to e + \gamma, \mu \to e + \overline{e}, \nu' \to \nu + \gamma$ in the Weinberg-Salam Model with Neutrino Mixing," Sov. J. Nucl. Phys. **25** (1977), 340 [erratum: Sov. J. Nucl. Phys. **25** (1977), 698; erratum: Yad. Fiz. **25** (1977), 1336] JINR-E2-10176.
- [38] S. Antusch, C. Biggio, E. Fernandez-Martinez, M. B. Gavela and J. Lopez-Pavon, "Unitarity of the Leptonic Mixing Matrix," JHEP 10 (2006), 084 [arXiv:hepph/0607020 [hep-ph]].
- [39] L. Covi, E. Roulet and F. Vissani, "CP violating decays in leptogenesis scenarios," Phys. Lett. B 384 (1996), 169-174 [arXiv:hep-ph/9605319 [hep-ph]].
- [40] S. Davidson and A. Ibarra, "A Lower bound on the right-handed neutrino mass from leptogenesis," Phys. Lett. B 535 (2002), 25-32 [arXiv:hep-ph/0202239 [hep-ph]].
- [41] A. Pilaftsis and T. E. J. Underwood, "Resonant leptogenesis," Nucl. Phys. B 692 (2004), 303-345 [arXiv:hep-ph/0309342 [hep-ph]].
- [42] S. K. Kang and C. S. Kim, "Extended double seesaw model for neutrino mass spectrum and low scale leptogenesis," Phys. Lett. B 646 (2007), 248-252 [arXiv:hepph/0607072 [hep-ph]].
- [43] H. Sung Cheon, S. K. Kang and C. S. Kim, "Low Scale Leptogenesis and Dark Matter Candidates in an Extended Seesaw Model," JCAP 05 (2008), 004 [erratum: JCAP 03 (2011), E01] [arXiv:0710.2416 [hep-ph]].
- [44] J. D. Vergados, H. Ejiri and F. Simkovic, "Theory of Neutrinoless Double Beta Decay," Rept. Prog. Phys. 75 (2012), 106301 [arXiv:1205.0649 [hep-ph]].
- [45] A. Faessler, M. González, S. Kovalenko and F. Šimkovic, "Arbitrary mass Majorana neutrinos in neutrinoless double beta decay," Phys. Rev. D 90 (2014) no.9, 096010 [arXiv:1408.6077 [hep-ph]].
- [46] A. Abada, A. Hernández-Cabezudo and X. Marcano, "Beta and Neutrinoless Double Beta Decays with KeV Sterile Fermions," JHEP 01 (2019), 041 [arXiv:1807.01331 [hep-ph]].
- [47] F. F. Deppisch, M. Hirsch and H. Pas, "Neutrinoless Double Beta Decay and Physics Beyond the Standard Model," J. Phys. G 39 (2012), 124007 [arXiv:1208.0727 [hepph]].

- [48] S. Dell'Oro, S. Marcocci, M. Viel and F. Vissani, "Neutrinoless double beta decay: 2015 review," Adv. High Energy Phys. 2016 (2016), 2162659 [arXiv:1601.07512 [hepph]].
- [49] M. Blennow, E. Fernandez-Martinez, J. Lopez-Pavon and J. Menendez, "Neutrinoless double beta decay in seesaw models," JHEP 07 (2010), 096 [arXiv:1005.3240 [hepph]].
- [50] C. Hagedorn, J. Kriewald, J. Orloff and A. M. Teixeira, "Flavour and CP symmetries in the inverse seesaw," Eur. Phys. J. C 82 (2022) no.3, 194 [arXiv:2107.07537 [hepph]].
- [51] F. F. Deppisch, P. S. Bhupal Dev and A. Pilaftsis, "Neutrinos and Collider Physics," New J. Phys. 17 (2015) no.7, 075019 [arXiv:1502.06541 [hep-ph]].
- [52] M. Mitra, G. Senjanovic and F. Vissani, "Neutrinoless Double Beta Decay and Heavy Sterile Neutrinos," Nucl. Phys. B 856 (2012), 26-73 [arXiv:1108.0004 [hep-ph]].
- [53] P. D. Bolton, F. F. Deppisch and P. S. Bhupal Dev, "Neutrinoless double beta decay versus other probes of heavy sterile neutrinos," JHEP 03 (2020), 170 [arXiv:1912.03058 [hep-ph]].
- [54] T. Li, J. A. Maxin and D. V. Nanopoulos, "Spinning no-scale *F*-SU(5) in the right direction," Eur. Phys. J. C 81 (2021) no.12, 1059 [arXiv:2107.12843 [hep-ph]].
- [55] J. Ellis, J. L. Evans, N. Nagata, D. V. Nanopoulos and K. A. Olive, "Flipped SU(5) GUT phenomenology: proton decay and $\mathbf{g}_{\mu} \mathbf{2}$," Eur. Phys. J. C **81** (2021) no.12, 1109 [arXiv:2110.06833 [hep-ph]].
- [56] T. Aaltonen *et al.* [CDF], "High-precision measurement of the W boson mass with the CDF II detector," Science **376** (2022) no.6589, 170-176
- [57] S. Heinemeyer, W. Hollik and G. Weiglein, "Electroweak precision observables in the minimal supersymmetric standard model," Phys. Rept. 425 (2006), 265-368 [arXiv:hep-ph/0412214 [hep-ph]].
- [58] K. Sakurai, F. Takahashi and W. Yin, "Singlet extensions and W boson mass in light of the CDF II result," Phys. Lett. B 833 (2022), 137324 [arXiv:2204.04770 [hep-ph]].
- [59] D. López-Val and T. Robens, "Δr and the W-boson mass in the singlet extension of the standard model," Phys. Rev. D 90 (2014), 114018 [arXiv:1406.1043 [hep-ph]].
- [60] M. Blennow, P. Coloma, E. Fernández-Martínez and M. González-López, "Righthanded neutrinos and the CDF II anomaly," Phys. Rev. D 106 (2022) no.7, 073005 [arXiv:2204.04559 [hep-ph]].
- [61] E. Fernandez-Martinez, J. Hernandez-Garcia and J. Lopez-Pavon, "Global constraints on heavy neutrino mixing," JHEP 08 (2016), 033 [arXiv:1605.08774 [hep-ph]].
- [62] E. Bagnaschi, J. Ellis, M. Madigan, K. Mimasu, V. Sanz and T. You, "SMEFT analysis of m_W ," JHEP **08** (2022), 308 [arXiv:2204.05260 [hep-ph]].

- [63] M. Endo and S. Mishima, "New physics interpretation of W-boson mass anomaly," [arXiv:2204.05965 [hep-ph]].
- [64] A. M. Coutinho, A. Crivellin and C. A. Manzari, "Global Fit to Modified Neutrino Couplings and the Cabibbo-Angle Anomaly," Phys. Rev. Lett. **125** (2020) no.7, 071802 [arXiv:1912.08823 [hep-ph]].
- [65] A. Ghoshal, N. Okada, S. Okada, D. Raut, Q. Shafi and A. Thapa, "Type III seesaw with R-parity violation in light of m_W (CDF)," [arXiv:2204.07138 [hep-ph]].
- [66] J. J. Heckman, "Extra W-boson mass from a D3-brane," Phys. Lett. B 833 (2022), 137387 [arXiv:2204.05302 [hep-ph]].
- [67] M. Ciuchini, E. Franco, S. Mishima and L. Silvestrini, "Electroweak Precision Observables, New Physics and the Nature of a 126 GeV Higgs Boson," JHEP 08 (2013), 106 doi:10.1007/JHEP08(2013)106 [arXiv:1306.4644 [hep-ph]].
- [68] C. T. Lu, L. Wu, Y. Wu and B. Zhu, "Electroweak precision fit and new physics in light of the <math display="inline"><mi>W</mi></math> boson mass," Phys. Rev. D 106 (2022) no.3, 035034 doi:10.1103/PhysRevD.106.035034 [arXiv:2204.03796 [hep-ph]].
- [69] J. R. Ellis, J. S. Hagelin, S. Kelley and D. V. Nanopoulos, "Aspects of the Flipped Unification of Strong, Weak and Electromagnetic Interactions," Nucl. Phys. B 311 (1988), 1-34 doi:10.1016/0550-3213(88)90141-1
- [70] G. K. Leontaris, "Gauge coupling unification in the SU(5) x U(1) string model," Phys. Lett. B 281 (1992), 54-58 doi:10.1016/0370-2693(92)90274-8
- [71] F. Staub, "SARAH 4 : A tool for (not only SUSY) model builders," Comput. Phys. Commun. 185 (2014), 1773-1790 doi:10.1016/j.cpc.2014.02.018 [arXiv:1309.7223
 [hep-ph]].