The First Exit Time Statistics and the Entropic Forces in Single File Diffusion

Alessio Lapolla

Santa Fe Institute, 1399 Hyde Park Road, Santa Fe, NM, 87501 USA E-mail: alessiolapolla@santafe.edu

Abstract. Single file systems are simplified models to study effectively onedimensional physical systems. Here we compute analytically the complete first exit time statistics for an ideal overdamped single file with absorbing boundary conditions. Then we use these results to study the speed-accuracy trade-off characterizing this observable in terms of the means square displacement and the entropic repulsive forces of the system.

1. Introduction

The dynamics of many systems is de facto uni-dimensional. Gene regulation along DNA [1, 2], transport in zeolites [3], biological channel [4], superionic conductors [5], and the dynamics of colloids [6, 7, 8, 9] are examples in which the dimensional constraints on the motion of the particles, and the subsequent impossibility or difficulty in overtaking each other, are well described by single file models. These theoretical models describe

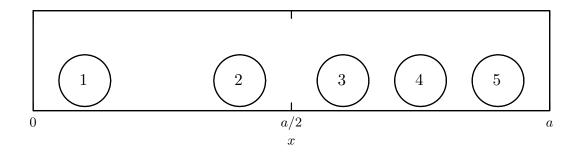


Figure 1. Schematic of a diffusing single file. The left boundary can be both absorbing or reflective, while the right one is always absorbing. The particles are enumerated from left to right. The diffusing process ends when a particle hits an absorbing boundary.

the diffusing one-dimensional dynamics of particles (or rods) subject to hard-core interactions (though other repulsive potentials have been analyzed in the literature as well [10]) that force the particles to be ordered at all times. The first successful tentatives to approach the problem analytically have been done more that fifty years ago by Jepsen [11] and Harris [12] for very large or infinite systems. Remarkably Harris found that the dynamics of a tagged particle in these systems is subdiffusive, i.e. the mean square displacement (MSD) of a tagged particle scales as $\sim \sqrt{t}$ and not linearly as prescribed by the Einstein relation. In the subsequent decades a big effort has been put in place to study various aspects of the system: under the lens of anomalous diffusion [13, 14, 15, 16, 17], that as been confirmed for single file system of finite size as well [18, 19], its large deviations properties [20, 21], its connection with the fractional Brownian motion [22], its ageing dynamics [23], its memory properties [24], and also the setups in which the tracked particle is driven or active have been studied [25, 26]. In this article we focus on single file models with a limited number of particles subject to at least one absorbing boundary diffusing in a finite interval. First passage time problems in single files have been the object of study for both infinite [27, 26, 28] and finite systems [29, 30, 9]. In the study of many-body systems with absorbing boundary conditions the hitting time related to the absorption of a particle can be defined in several ways: i) the hitting time can be determined by a specific tagged particle assuming that other particles can be absorbed [30], ii) it can be given by the time at which the last particle is absorbed [9], iii) it can be designated by the time in which a tagged particle is absorbed assuming that the other particles are not affected by the absorbing boundary condition [31], or iv) it can be set by the first particle hitting the boundary [32]. In this article we will concentrate on the last case, that is: when the earliest particle is absorbed the entire process stops. After the mathematical outline of the model, we will obtain analytically the first exit time probability density and its moments assuming constrained initial conditions. We will use these results to make a connection between the variance of the first exit time and the MSD of the tagged particle, and to comment on how these observables are influenced by the entropic forces characterizing the system.

2. The single file model and the first exit statistics

The overdamped dynamics of a single file of N elements with diffusion coefficient D in a interval of length a (see Fig. 1 for a schematic representation) can be described using the following Fokker-Plank equation:

$$\left\{\partial_t - D\sum_{i=1}^N \partial_{x_i}^2\right\} G(\mathbf{x}, t | \mathbf{x}_0) = \delta(\mathbf{x} - \mathbf{x}_0),\tag{1}$$

where the Dirac's delta specifies the initial position of the N particles. The non-crossing conditions are defined by the zero-flux equations

$$\left(\partial_{x_{i+1}} - \partial_{x_i}\right) G(\mathbf{x}, t | \mathbf{x}_0) \Big|_{x_{i+1} = x_i} = 0 \quad \forall t;$$
(2)

while the Nth particle must satisfy the absorbing boundary condition

$$G(\mathbf{x}, t | \mathbf{x}_0) |_{x_N = a} = 0, \tag{3}$$

the first particle can satisfy either a reflective

$$\partial_{x_1} G(\mathbf{x}, t | \mathbf{x}_0) \mid_{x_1 = 0} = 0 \tag{4}$$

or an absorbing boundary condition

$$G(\mathbf{x}, t | \mathbf{x}_0) |_{x_1 = 0} = 0.$$
(5)

In order to lighten the notation we consider point particles, the case of finite size rods is equivalent up to a linear rescaling [18].

The solution of these many-body problems can be written in the form of a series expansion [33, 34] involving the eigenfunctions: $\Psi_{\mathbf{k}}(\mathbf{x})$ and the eigenvalues $\Lambda_{\mathbf{k}}$. These elements can be expressed in terms of the eigenfunctions $\psi_k(x)$ and the eigenvalues λ_k solving the respective single particle problems (see Appendix A). Such that the Green's function (or propagator) that solves Eq. (1) reads:

$$G(\mathbf{x}, t | \mathbf{x}_0) = \sum_{\mathbf{k}} \Psi_{\mathbf{k}}(\mathbf{x}) \Psi_{\mathbf{k}}(\mathbf{x}_0) e^{-\Lambda_{\mathbf{k}} t},$$
(6)

$$\Psi_{\mathbf{k}}(\mathbf{x}) = \hat{O}_{\mathbf{x}} \sum_{\pi_{\mathbf{k}}} \prod_{i=1}^{N} \psi_{k_i}(x_i), \tag{7}$$

$$\Lambda_{\mathbf{k}} = \sum_{i=1}^{N} \lambda_{k_i},\tag{8}$$

where the zero-flux conditions are taken into account via the ordering operator $\hat{O}_{\mathbf{x}}$, ensuring, at every time, that $x_1 \leq x_2 \leq \cdots \leq x_N$; while $\sum_{\pi_{\mathbf{k}}}$ denotes the sum over all the permutations of the multiset \mathbf{k} of the single particle's eigenvalues k_i .

The survival function for the entire system, i.e. the probability that there are N particles in the interval ||0, a| or |0, a| beyond time t, is given by [35]:

$$S(t, \mathbf{x}_0) = \int_0^a \mathrm{d}\mathbf{x} G(\mathbf{x}, t | \mathbf{x}_0) = \sum_{\mathbf{k}} \Phi_{\mathbf{k}} \Psi_{\mathbf{k}}(\mathbf{x}_0) \mathrm{e}^{-\Lambda_{\mathbf{k}} t},\tag{9}$$

where the integral $\int_0^a d\mathbf{x}$ is over the hyperconic configuration space of the single file problem. The $\Phi_{\mathbf{k}}$ factors can be easily computed using the single particle eigenfunctions

$$\Phi_{\mathbf{k}} = N! \prod_{i=1}^{N} \int_{0}^{a} \mathrm{d}x \psi_{k_i}(x), \qquad (10)$$

where the factorial exploits the exchange symmetry of the system and avoids the costly sum over all the permutations of \mathbf{k} , that is to say we can treat each particle as independent and then account for all the possible equivalent rearrangements. The first exit time probability can be readily computed considering [35]

$$F(t, \mathbf{x}_0) = -\frac{\partial S(t, \mathbf{x}_0)}{\partial t}.$$
(11)

The previously obtained results require the ability of control the initial positions of all the particles. This could be both very challenging to test experimentally and

§ Where the simbols || and | denote a reflecting or absorbing boundary condition respectively.

[‡] The two problems considered in this article are hermitian, therefore the left and right eigenfunctions are identical.

hard to interpret theoretically. In this paper we will focus on a single parameter initial condition. The \mathcal{T} th particle is constrained in a specific initial position $x_{\mathcal{T}0}$, while the initial positions of the N_L particles to the left and the N_R particles to the right are uniformly distributed between $(0, x_{\mathcal{T}0})$ and $(x_{\mathcal{T}0}, a)$ respectively. In this setting the survival function can be obtained computing the marginal of Eq. (9):

$$S(t, x_{\tau 0}) = \int d\mathbf{z} \delta(z_{\tau} - x_{\tau 0}) S(t, \mathbf{z}).$$
(12)

In order to solve the previous integral we must compute the following integrals:

$$V_{\mathbf{k}}(x_{\mathcal{T}0}) = \int d\mathbf{z}\delta(z_{\mathcal{T}} - x_{\mathcal{T}0})\Psi_{\mathbf{k}}(\mathbf{z}).$$
(13)

The computation of the $V_{\mathbf{k}}$ terms is in principle expensive due to the presence of all the permutations of \mathbf{k} , however using the "extended phase space integration" method [19], it is possible to solve these integrals using formulae involving uniquely the single particle eigenfunctions [24, 34], thus the solution to the previous integrals are:

$$V_{\mathbf{k}}(x_{\mathcal{T}0}) = \frac{N!}{(\mathcal{T}-1)!(N-\mathcal{T})!} \sum_{\{\mathbf{k}\}} \psi_{k_{\mathcal{T}}}(x_{\mathcal{T}0}) \prod_{j=1}^{\mathcal{T}-1} L_j(x_{\mathcal{T}0}) \prod_{j=\mathcal{T}+1}^N R_j(x_{\mathcal{T}0}), (14)$$

where

$$L(x) = \int_0^x dz \psi_k(z), \tag{15}$$

$$R(x) = \int_{x}^{a} dz \psi_k(z).$$
(16)

Therefore the survival and first exit time functions read:

$$S(t, x_{\mathcal{T}0}) = P_0(x_{\mathcal{T}0})^{-1} \sum_{\mathbf{k}} \Phi_{\mathbf{k}} V_{\mathbf{k}}(x_{\mathcal{T}0}) \mathrm{e}^{-\Lambda_{\mathbf{k}} t},$$
(17)

$$F(t, x_{\mathcal{T}0}) = P_0(x_{\mathcal{T}0})^{-1} \sum_{\mathbf{k}} \Lambda_{\mathbf{k}} \Phi_{\mathbf{k}} V_{\mathbf{k}}(x_{\mathcal{T}0}) \mathrm{e}^{-\Lambda_{\mathbf{k}} t}.$$
(18)

where

$$P_0(x) = \frac{N!}{(N-\mathcal{T})!(\mathcal{T}-1)!a^N} x^{(\mathcal{T}-1)} (a-x)^{N-\mathcal{T}},$$
(19)

is the normalization that correctly takes into account the initial condition [19]. Clearly all expectation moments for any first exit time probability density function are easily computable via direct integration:

$$\langle t^n \rangle_{x\tau_0} = \int_0^\infty \mathrm{d}t t^n F(t, x_{\tau_0}) = n! P_0(x_{\tau_0})^{-1} \sum_{\mathbf{k}} \Lambda_{\mathbf{k}}^{-n} \Phi_{\mathbf{k}} V_{\mathbf{k}}(x_{\tau_0}) \mathrm{e}^{-\Lambda_{\mathbf{k}} t}.$$
 (20)

3. First exit time analysis

It has been shown that often the mere study of the mean first passage time is insufficient to give the entire picture of the process [36, 37], thus the study of higher moments and/or the entire probability distribution can be necessary in order to understand the physical

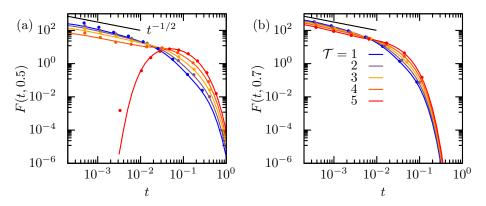


Figure 2. In this figure we show the first exit time probability density for a single file of 5 particles diffusing in a interval of unitary length and unitary diffusion coefficient. In panel (a) we consider a single absorbing boundary condition while in panel (b) both ends of the interval are absorbing. The numbers labeling the different lines indicate which particle is constrained at t = 0. For short times the power law decay is clearly visible in both panels. The dots in these panels are the results obtained simulating the process for 500000 trajectories with a time-step of 10^{-5} , the simulation algorithm can be found in [34, 38].

system at hand. This has been shown to be particularly important when the dependence on the initial condition is non trivial [37]. The first exit time density for constrained initial conditions is showed in Fig. 2. For a single absorbing boundary conditions, the case in which the Nth particle is constrained initially is qualitatively different from the case in which any of the other particles is. In the former situation the function has the "classic" shape of a first passage time probability density function: it is negligibly small at short times, then increases rapidly to a maximum, to then decay exponentially to zero as the time goes by. The short time behavior is a reflection of the finite time necessary for the last particle to cover the distance between the initial position and the absorbing boundary, this part describes the few trajectories that basically move directly towards the cliff. On the other hand the long time behaviour is given by the few very long trajectories that take a very long time to escape. Conversely, the case in which any of the other particles is constrained initially shows a power-law decay (~ $t^{-1/2}$) at very short times. This initial trend is due to the fact that the Nth particle initial position can be arbitrarily close to the absorbing edge, and so the stopping time of the process is analogous to the one of a simple Brownian particle without any interaction. In fact, in Fig. 2(a) is visible how in the case in which a particle more to the left (the first for example) is constrained initially the process is more likely to finish earlier than in the case in which a particle more to the right (e.g. the fourth) is locked initially. The reason why is that the last particle starts, on average, closer to the boundary since more particles must be accommodated in the interval (x_0, a) initially. This can be shown explicitly by looking at the mean exit time as a function of the initial position of the constrained particle (Fig. 3(a)) that increases monotonically from the leftmost to the rightmost particle (and obviously decreases monotonically as the initial position

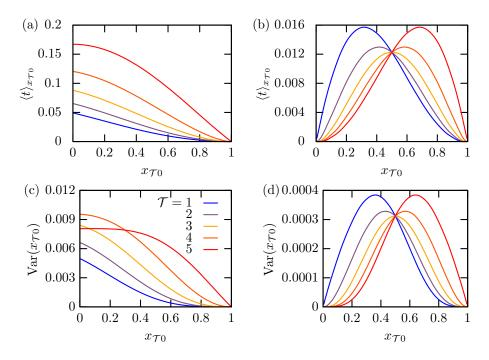


Figure 3. In the panels (a) and (c) we show the first exit time mean and variance for a single file of 5 elements diffusing in unitary interval and D = 1 assuming one absorbing boundary, while in panels (b) and (d) we have both boundaries absorbing. Each number in the legend labels the particle that is constrained at t = 0.

approaches the cliff). Conversely, if both boundaries are absorbing (Fig. 2(b)) the shape of $F(t, x_{\tau_0})$ does not present any special case. Even when the first or the last particle is constrained, the last or the first can start arbitrarily close to the other boundary. A more interesting phenomenology can be found comparing the mean and the variance of the processes we are examining. When both ends of the diffusing interval are absorbing, the variance in Fig. 3(d) matches the behavior of the mean in Fig. 3(b). Both plots are specular around the middle point of the diffusing interval. Intuitively when the first particle starts closer to 0 it takes on average more time to the system to lose one particle compared to the case in which the last particle is constrained in the same position, since the first particle initial position is very close to a boundary. The situation is reversed on the opposite side of the interval. Instead, the results on the interval ||0,a| presented in Fig. 3(a) and (c) are less intuitive. The red line, indicating the case in which the last particle is constrained initially, crosses the lines referring to the situations in which the fourth and third particle are constrained initially in Fig. 3(c), while it does not in Fig 3(a). In other words when the 5th particle is constrained, although taking on average more time to complete, is more accurate then the latter cases, i.e.: the distribution of the exit time is narrower and the stopping time of different realizations less heterogeneous. This crossover is a general feature of the single file with a reflecting and one absorbing boundary condition. In Fig. 4 we plot the intersection points x^* between the variances of

|| Note that in this case it is not possible to know which particle reaches the boundaries the earliest, since we are not computing any conditional first exit time probability.

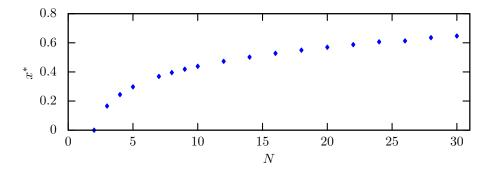


Figure 4. The intersection point x^* (found using the bisection method) between the variance constraining the Nth and the N - 1th particle for the case with one single absorbing boundary condition for different sizes of the single file.

the instances in which the last and the second last particles are constrained for different sizes of the single files. The two particles case is the limiting one since the crossover only happens at x = 0, on the other hand as the number of particle increases the intersection point increases rapidly initially to then slow down as the density increases. Unfortunately, for really large N, we cannot conclude if the limiting value is the size of the interval or an intermediate value due to computational constraints.

4. The mean square displacement and the entropic forces

In order to investigate the reason behind the crossover shown in Fig. 3, we move from a "static" observable, like the first exit time statistic, to a "dynamical" one: the mean square displacement (MSD). The MSD is a "dynamical" observable, in the sense that the trajectory of the tagged particle must be followed over time; the first exit time is not since only the absorbing point(s) must be observed in order to obtain the necessary statistic. In addition, the MSD is a prototypical non-Markovian quantity that refers to the tagged particle and not to the entire systems [39]. Therefore the exchange symmetry of the system cannot be exploited fully to simplify and speed up the computation, as in Eq.(10) and can be used only partially [34].

The MSD is a common measure to calculate how much a particle deviates from its initial position on average. It is possible to analytically compute the MSD for a given tagged particle until the earliest particle is absorbed. Via the marginalization procedure (13), the Green's function for the tagged particle reads [34]:

$$\mathcal{G}(x_{\mathcal{T}}, t | x_{\mathcal{T}0}) = P_0^{-1}(x_{\mathcal{T}0}) \sum_{\mathbf{k}} V_{\mathbf{k}}(x_{\mathcal{T}}) V_{\mathbf{k}}(x_{\mathcal{T}0}) \mathrm{e}^{-\Lambda_{\mathbf{k}} t}.$$
(21)

The MSD can be calculated solving the integral

$$\langle (x_{\mathcal{T}} - x_{\mathcal{T}0})^2 \rangle = \int_0^a \mathrm{d}x_{\mathcal{T}} (x_{\mathcal{T}} - x_{\mathcal{T}0})^2 \mathcal{G}(x_{\mathcal{T}}, t | x_{\mathcal{T}0}).$$
(22)

Clearly the challenging part of the above equation is given by the following integrals:

$$\int_0^a \mathrm{d}x x^n V_{\mathbf{k}}(x). \tag{23}$$

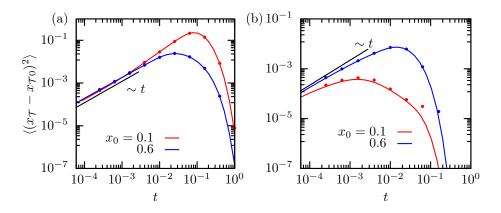


Figure 5. In the left panel we show the MSD for the last particle in a single file with N = 5 and a single absorbing boundary condition for different initial conditions. The red lines represents the case in which the initial condition is to the left of $x^* \simeq 0.3$ while the blue line the opposite case. The red line shows a faster-than-linear growth for intermediate times before the onset of the exponential decay due to the absorption events, while the increase is only linear for the blue line. This is the hallmark of the strong contribution of the entropic forces to the dynamics of the system in the former configuration. In the right panel we show the same quantity for the case in which both boundaries are absorbing. In this panel the blue line only shows a linear growth while in the case of the red line the first particle of the single file the earliest absorption event happens so rapidly the MSD decays almost immediately. The circles show results obtained using Brownian dynamics simulations.

Their solution is lengthy, though it just involves elementary functions, and is presented in Appendix B.

In Fig. 5(a) we focus on the initial condition dependence of the MSD of the last particle, if we consider only a single cliff this particle is surely responsible of the end of the process. When the initial condition is to the left of the crossing point x^* (Fig. 3(c)) all the particle are initially crammed in a small interval between the reflecting wall and the position of the last particle. After a very short transient in which the tagged particle does not experience any clash on average and behaves diffusively [18], the unfavourable entropic configuration influences the collision between particles in such a way that the last particle experiences entropic forces that restrict the number of available configurations of the system. In other words the last particle is more likely to move to the right because of the hard-core reactions. Nevertheless the dynamics we are analyzing is overdamped, therefore the forces due to momentum transfers between particles are absent, and the effect of the entropic forces does not extend to the mean first exit time. I.e. the "push" does not move the last particle to the right, it just prevents the particle to diffuse too much to the left. On the other hand if the starting condition is to the right of x^* , the effect of these forces in not dominant anymore, the growth of the MSD is slower, and it does not show a noticeable super-linear increase. Oppositely, if both boundary conditions are absorbing, the dramatic effect of the entropic forces completely disappears (see Fig. 5(b)) since both the first and the last particle can escape and the MSD is much

smaller. Moreover the range of this strong effect of the entropic forces is proportional to the number of particles in the interval as it is possible to infer from Fig. 4.

5. Conclusions

In this article we presented analytical solutions for the first exit statistics and the MSD for a finite single file. Focusing on this diffusing system without external forces we were able to focus on the effect of the entropic forces deriving uniquely by the hardcore interaction between the particles. The analytical solutions presented here can be straightforwardly expanded to single file models diffusing in a generic external potential as well, as long as the eigendecomposition of the corresponding single particle problem is known. The most striking effect of these entropic forces is the realization of a class of initial configurations in which a trade-off between the speed and the accuracy of the first exit process can be engineered. In other words there are cases in which a configuration has a smaller first exit time with respect to a second one but it has also a larger variance. This trade-off has been shown to be relevant in first passage problem in biological settings [40] and here we focused on the dependence of this phenomenon on the initial condition. In our model this is characterized by a qualitative change in the behaviour of the MSD, in particular, the more accurate process is marked by a fasterthan-linear growth of the MSD for intermediate times. Beyond the mere mathematical techniques to obtain the observable described in this article, we think that this work could help shine new light on the trade-off between speed and accuracy in first passage time problems.

Acknowledgments

The author is grateful to Sidney Redner for the invaluable suggestions. The author gratefully acknowledges financial support from NSF grant DMR-1910736.

Appendix A. The single particle problems

The eigenexpansion method [33] is a common and powerful technique to solve Fokker-Plank equations, in our case the single particle diffusion equation reads:

$$\frac{\partial G(x,t|x_0)}{\partial t} = D \frac{\partial^2 G(x,t|x_0)}{\partial x^2},\tag{A.1}$$

with localized initial conditions $G(x, 0|x_0) = \delta(x - x_0)$. The solution to such equation is given by the series

$$G(x,t|x_0) = \sum_k \psi_k(x)\psi_k(x_0)\mathrm{e}^{-\lambda_k t},\tag{A.2}$$

where the eigenfunctions and the eigenvalues are defined with the help of the boundary conditions.

The First Exit Time Statistics and the Entropic Forces in Single File Diffusion 10

In the case in which both boundaries are absorbing, that is

$$G(0,t|x_0) = G(a,t|x_0) = 0,$$
(A.3)

we have that

$$\lambda_k = D\pi^2 (k+1)^2 / a^2, \tag{A.4}$$

$$\psi_k(x) = \sqrt{2/a} \sin((k+1)\pi x/a).$$
 (A.5)

Via direct integration it is then possible to obtain:

$$L_k(x) = \sqrt{2a} \frac{1 - \cos((k+1)\pi x/a)}{(k+1)\pi},$$
(A.6)

$$R_k(x) = \sqrt{2a} \frac{(-1)^k - \cos((k+1)\pi x/a)}{(k+1)\pi},$$
(A.7)

$$\Phi_{\mathbf{k}} = N! \prod_{i=1}^{N} \sqrt{2a} \frac{1 - (-1)^{k_i + 1}}{(k_i + 1)\pi}.$$
(A.8)

While in the case of a single absorbing boundary condition

$$\frac{\partial G(x,t|x_0)}{\partial x}|_0 = G(a,t|x_0) = 0, \tag{A.9}$$

the eigenfunctions and eigenvalues are

$$\lambda_k = \frac{D\pi^2 (2k+1)^2}{4a^2},\tag{A.10}$$

$$\psi_k(x) = \sqrt{2/a} \cos(\frac{(2k+1)\pi x}{2a}),$$
 (A.11)

and

$$L_k(x) = 2\sqrt{2a} \frac{\sin((2k+1)\pi x/(2a))}{(2k+1)\pi},$$
(A.12)

$$R_k(x) = 2\sqrt{2a} \frac{(-1)^k - \sin((2k+1)\pi x/(2a))}{(2k+1)\pi},$$
(A.13)

$$\Phi_{\mathbf{k}} = N! \prod_{i=1}^{N} 2\sqrt{2a} \frac{\sin((k_i + 1)\pi/a)}{(k_i + 1)\pi}.$$
(A.14)

Appendix B. MSD integrals

The integrals presented in Eq. (23) are in principle hard to solve for a generic size N of the single file. Keeping in mind Eq. (14), it is clear that the integrand of Eq. (23) is composed by a monomial, two different products of the $L_k(x)$ and $R_k(x)$ functions, and the single particle eigenfunctions. In the two cases presented in this article all these functions are elementary trigonometric functions for which the generalized product-to-sum formulae (see Appendix C) can be proven. These formulae can be use to convert the single integral involving a complicated finite product in Eq. (23) to a finite sum over M terms of a monomial and up to three elementary trigonometric functions $t_k(x)$:

$$\int_{0}^{a} \mathrm{d}x x^{n} V_{\mathbf{k}}(x) = \sum_{j=1}^{M} w_{j} \int_{0}^{a} \mathrm{d}x x^{n} t_{\alpha_{j}}(x) t_{\beta_{j}}(x) t_{\gamma_{j}}(x), \tag{B.1}$$

where the weights w_j take into account the prefactor for each term. The calculation of these prefactors is complicated by the fact that $L_k(x)$ and $R_k(x)$ (in the double absorbing case) and $R_k(x)$ (in the single adsorbing case) are composed by two addends (see Appendix A); however using the binomial theorem the product over these functions can be reduced to the case presented in Eq. (B.1). In last this case a integrand in Eq. (B.1) presents only one or two trigonometric factors.

For example, let a = 1, $\mathbf{k} = \{k_1, k_2, k_3, k_4, k_5\}$, and let us consider the single absorbing case tagging the 3rd particle. Then the integral in Eq. (B.1) reads:

$$\int_{0}^{1} \mathrm{d}x x^{n} V_{\mathbf{k}}(x) = \int_{0}^{1} \mathrm{d}x x^{n} \sqrt{2} \cos\left(\frac{(2k_{3}+1)\pi x}{2}\right) \prod_{j \in \{k1,k2\}} \frac{2\sqrt{2}\sin\left(\frac{(2j+1)\pi x}{2}\right)}{\pi(2j+1)} \times \prod_{j \in \{k4,k5\}} \frac{2\sqrt{2}((-1)^{j} - \sin\left(\frac{(2j+1)\pi x}{2}\right))}{\pi(2j+1)}.$$
(B.2)

The first product can be easily simplified using the product-to-sum rule and reads:

$$\prod_{\substack{j \in \{k1,k2\}}} \frac{2\sqrt{2}\sin(\frac{(2j+1)\pi x}{2})}{\pi(2j+1)} = \frac{4}{\pi^2(1+2k_1)(1+2k_2)} \times \left(\cos(\frac{[(1+2k_1)-(1+2k_2)]\pi x}{2}) - \cos(\frac{[(1+2k_1)+(1+2k_2)]\pi x}{2})\right).$$
(B.3)

While the second product is a bit more complicated since we first need to expand it using the binomial theorem:

$$\prod_{\substack{j \in \{k4,k5\}}} \frac{2\sqrt{2}((-1)^j - \sin(\frac{(2j+1)\pi x}{2}))}{\pi(2j+1)} = \frac{(-1)^{k_4+k_5}8}{\pi^2(1+2k_4)(1+2k_5)} - \frac{(-1)^{k_5}8\sin(\frac{(2k_4+1)\pi x}{2})}{\pi^2(1+2k_4)(1+2k_5)} - \frac{(-1)^{k_4}8\sin(\frac{(2k_5+1)\pi x}{2})}{\pi^2(1+2k_4)(1+2k_5)} + \frac{8\sin(\frac{(2k_4+1)\pi x}{2})\sin(\frac{(2k_5+1)\pi x}{2})}{\pi^2(1+2k_4)(1+2k_5)};$$
(B.4)

and then we can apply the product-to-sum rules to each term and obtain:

$$\frac{(-1)^{k_4+k_5}8}{\pi^2(1+2k_4)(1+2k_5)} - \frac{(-1)^{k_5}8\sin(\frac{(2k_4+1)\pi x}{2})}{\pi^2(1+2k_4)(1+2k_5)} - \frac{(-1)^{k_4}8\sin(\frac{(2k_5+1)\pi x}{2})}{\pi^2(1+2k_4)(1+2k_5)} + \frac{4}{\pi^2(1+2k_4)(1+2k_5)} \times \left(\cos(\frac{[(1+2k_4)-(1+2k_5)]\pi x}{2}) - \cos(\frac{[(1+2k_4)+(1+2k_5)]\pi x}{2})\right).$$
(B.5)

Plugging the Eqs. (B.3) and (B.5) in Eq. (B.2) and performing all the products we can rewrite the integral of the products in a sum of integrals as in Eq. (B.1). Note that some addends just present two trigonometric functions in this case, e.g.:

$$\int_{0}^{1} \mathrm{d}x x^{n} \sqrt{2} \cos\left(\frac{(2k_{3}+1)\pi x}{2}\right) \frac{4\cos\left(\frac{[(1+2k_{1})-(1+2k_{2})]\pi x}{2}\right)}{\pi^{2}(1+2k_{1})(1+2k_{2})} \frac{(-1)^{k_{4}+k_{5}}8}{\pi^{2}(1+2k_{4})(1+2k_{5})}.$$
(B.6)

Thus it is clear that all integrals appearing on the right side of Eq. (B.1) are easily solvable by parts or with the help of a computer algebra system. Nevertheless they present several sub-cases that must be treated separately (e.g. when $\alpha_j = \beta_j = 0$), it is quite involved to keep track of all the possibilities, and the final results are quite lengthy. Consequently we do not report them in the article. The interested reader can find them in the code connected with this publication [38]. Unfortunately the number $M \sim O(2^N)$ (see Appendix C), henceforth the analytical computation of the MSD with this method is unfeasible for large systems for short times, and a Brownian dynamics simulation is more convenient. Conversely, for small or intermediate system sizes and/or for long times, our analytical method is superior to a computational one since our result is based on a series expansion that unfolds "backward in time", that is few addends of the series are sufficient to describe the long time behavior.

Appendix C. Generalized product-to-sum formulae

The product-to-sum formulae or Werner formulae

$$\sin(a)\sin(b) = \frac{\cos(a-b) - \cos(a+b)}{2}$$
 (C.1)

$$\cos(a)\cos(b) = \frac{\cos(a-b) + \cos(a+b)}{2}$$
 (C.2)

$$\sin(a)\cos(b) = \frac{\sin(a+b) + \sin(a-b)}{2}$$
 (C.3)

$$\cos(a)\sin(b) = \frac{\sin(a+b) - \sin(a-b)}{2}.$$
 (C.4)

express the equivalence between the product and a sum of two trigonometric functions. In this section we present analogous formulae for arbitrary long products of sinuses and cosines. These formulae have been surely proven countless times in the history of Mathematics, however, since we were not able to find any reference for the sine formula while the cosine formula can be found in [41], we prove them by induction in this section for sake of completeness.

Let $S^N = \{1, -1\}^N$ denote the collection of all possible combinations of binary tuple of length N and e_i the *i*th element of one of these tuples; then we can prove the following:

Theorem 1. The finite product of N cosines can be rewritten as sum according to the following formula:

$$\prod_{k=1}^{N} \cos(\theta_k) = \frac{1}{2^N} \sum_{S^N} \cos(e_1 \theta_1 + \dots + e_N \theta_N).$$
(C.5)

Proof. The theorem can be proven by induction. For N = 1:

$$\cos(\theta_1) = \frac{1}{2} (\cos(\theta_1) + \cos(-\theta_1)) = \cos(\theta_1).$$
 (C.6)

Then for N = 2 we can take advantage of the parity properties of the cosine and rewrite Eq. (C.2) as

$$\cos(\theta_1)\cos(\theta_2) = \frac{1}{4}\left(\cos(\theta_1 + \theta_2) + \cos(-\theta_1 - \theta_2) + \cos(\theta_1 - \theta_2) + \cos(-\theta_1 + \theta_2)\right).(C.7)$$

If we assume that the theorem is true for N we can check it for the N+1 case and write

$$\cos(\theta_{N+1}) \prod_{k=1}^{N} \cos(\theta_{k}) = \cos(\theta_{N+1}) \frac{1}{2^{N}} \sum_{S^{N}} \cos(e_{1}\theta_{1} + \dots + e_{N}\theta_{N}) = \frac{1}{2^{N}} \sum_{S^{N}} \frac{1}{4} (\cos(e_{1}\theta_{1} + \dots + e_{N}\theta_{N} + \theta_{N+1}) + \cos(-e_{1}\theta_{1} - \dots - e_{N}\theta_{N} - \theta_{N+1}) + \cos(e_{1}\theta_{1} + \dots + e_{N}\theta_{N} - \theta_{N+1}) + \cos(-e_{1}\theta_{1} - \dots - e_{N}\theta_{N} + \theta_{N+1});$$
(C.8)

where we used Eq. (C.7) in the second passage. Now we can notice that $\cos(e_1\theta_1 + \cdots + e_N\theta_N + \theta_{N+1}) = \cos(-e_1\theta_1 - \cdots - e_N\theta_N - \theta_{N+1})$ and $\cos(e_1\theta_1 + \cdots + e_N\theta_N - \theta_{N+1}) = \cos(-e_1\theta_1 - \cdots - e_N\theta_N + \theta_{N+1})$ and rearrange the terms in the following fashion

$$\frac{1}{2^{N}} \sum_{S^{N}} \frac{1}{4} (\cos(e_{1}\theta_{1} + \dots + e_{N}\theta_{N} + \theta_{N+1}) + \cos(e_{1}\theta_{1} + \dots + e_{N}\theta_{N} - \theta_{N+1}))
+ \frac{1}{2^{N}} \sum_{S^{N}} \frac{1}{4} (\cos(-e_{1}\theta_{1} - \dots - e_{N}\theta_{N} - \theta_{N+1}) + \cos(-e_{1}\theta_{1} - \dots - e_{N}\theta_{N} + \theta_{N+1}),$$
(C.9)

since these two sums are equal we obtain

$$\frac{1}{2^{N}} \sum_{S^{N}} \frac{1}{2} (\cos(e_{1}\theta_{1} + \dots + e_{N}\theta_{N} + \theta_{N+1}) + \cos(e_{1}\theta_{1} + \dots + e_{N}\theta_{N} - \theta_{N+1})) = \frac{1}{2^{N+1}} \sum_{S^{N+1}} \cos(e_{1}\theta_{1} + \dots + e_{N}\theta_{N} + e_{N+1}\theta_{N+1});$$
(C.10)

Analogously we can prove a similar theorem for the sine function $(\lfloor \cdot \rfloor$ defines the floor function).

Theorem 2. The finite product of N sines can be rewritten as sum according to the following formula:

$$\prod_{k=1}^{N} \sin(\theta_k) = \frac{(-1)^{\lfloor \frac{N}{2} \rfloor}}{2^N} \begin{cases} \sum_{S^N} \cos(e_1\theta_1 + \dots + e_N\theta_N) \prod_{j=1}^{N} e_j & \text{if N even} \\ \sum_{S^N} \sin(e_1\theta_1 + \dots + e_N\theta_N) \prod_{j=1}^{N} e_j & \text{if N odd.} \end{cases}$$
(C.11)

Proof. If N = 1 we have $\sin(\theta_1) = \frac{1}{2}(\sin(\theta_1) - \sin(-\theta_1)),$ (C.12)while if N = 2

$$\sin(\theta_1)\sin(\theta_2) = \frac{1}{4}(\cos(\theta_1 + \theta_2) + \cos(-\theta_1 - \theta_2) - \cos(\theta_1 - \theta_2) - \cos(-\theta_1 + \theta_2)) = \frac{1}{2}(\cos(\theta_1 + \theta_2) - \cos(\theta_1 - \theta_2))$$
(C.13)

as prescribed by equation (C.1).

Now if N is odd, by induction,

$$\sin(\theta_{N+1}) \prod_{k=1}^{N} \sin(\theta_k) =$$

$$\sin(\theta_{N+1}) \frac{(-1)^{\lfloor \frac{N}{2} \rfloor}}{2^N} \sum_{S^N} \sin(e_1\theta_1 + \dots + e_N\theta_N) \prod_{j=1}^{N} e_j =$$

$$\frac{(-1)^{\lfloor \frac{N}{2} \rfloor}}{2^N} \sum_{S^N} \frac{1}{2} (\cos(-e_1\theta_1 - \dots - e_N\theta_N + \theta_{N+1})) \prod_{j=1}^{N} e_j$$

$$-\cos(+e_1\theta_1 + \dots + e_N\theta_N + \theta_{N+1}) \prod_{j=1}^{N} e_j) =$$

$$(C.14)$$

$$\frac{(-1)^{\lfloor \frac{N}{2} \rfloor} (-1)}{2^{N+1}} \sum_{S^N} (-\cos(e_1\theta_1 + \dots + e_N\theta_N - \theta_{N+1})) \prod_{j=1}^{N} e_j$$

$$+\cos(e_1\theta_1 + \dots + e_N\theta_N + \theta_{N+1}) \prod_{j=1}^{N} e_j)$$

$$(C.15)$$

where we used Eq. (C.1) and the parity of the cosine. Now noticing that $(-1)^{\lfloor \frac{N}{2} \rfloor}(-1) = (-1)^{\lfloor \frac{N+1}{2} \rfloor}$ if N is odd we can prove the first part of the theorem. In a similar fashion if N is even

$$\sin(\theta_{N+1}) \prod_{k=1}^{N} \sin(\theta_k) =$$

$$\sin(\theta_{N+1}) \frac{(-1)^{\lfloor \frac{N}{2} \rfloor}}{2^N} \sum_{S^N} \cos(e_1 \theta_1 + \dots + e_N \theta_N) \prod_{j=1}^{N} e_j =$$

$$\frac{(-1)^{\lfloor \frac{N}{2} \rfloor}}{2^N} \sum_{S^N} \frac{1}{2} (\sin(e_1 \theta_1 + \dots + e_N \theta_N + \theta_{N+1}) \prod_{j=1}^{N} e_j +$$

$$\sin(-e_1 \theta_1 - \dots - e_N \theta_N + \theta_{N+1}) \prod_{j=1}^{N} e_j), \qquad (C.16)$$

where we used Eq. (C.3). Now using the odd property of the sinus and the fact that $\lfloor \frac{N}{2} \rfloor = \lfloor \frac{N+1}{2} \rfloor$ if N is even, we can conclude the proof writing

$$\frac{(-1)^{\lfloor \frac{N}{2} \rfloor}}{2^{N+1}} \sum_{S^{N}} (\sin(e_{1}\theta_{1} + \dots + e_{N}\theta_{N} + \theta_{N+1}) \prod_{j=1}^{N} e_{j} - \sin(e_{1}\theta_{1} + \dots + e_{N}\theta_{N} - \theta_{N+1}) \prod_{j=1}^{N} e_{j}) = \frac{(-1)^{\lfloor \frac{N+1}{2} \rfloor}}{2^{N+1}} \sum_{S^{N}} (\sin(e_{1}\theta_{1} + \dots + e_{N+1}\theta_{N+1}) \prod_{j=1}^{N+1} e_{j}.$$
(C.17)

Appendix D. Unconstrained starting conditions

An easy realizable initial condition is to do not constrain any particle and just distribute them uniformly in the interval (0, a) at time t = 0. In this case the survival function is obtained integrating Eq. (9) over the initial condition. Since now we are integrating over all particle we can fully exploit the exchange symmetry of the system. Hence the survival function reads:

$$S(t) = \sum_{\mathbf{k}} \Phi_{\mathbf{k}} \Psi_{\mathbf{k}}(\mathbf{x}_0) e^{-\Lambda_{\mathbf{k}} t}.$$
 (D.1)

The first exit time distribution can then be obtained via a simple time derivative. Also the MSD can be computed analytically considering the following integral:

$$\langle (x_{\mathcal{T}} - x_{\mathcal{T}0})^2 \rangle_{\rm UC} = \int_0^a \mathrm{d}x_{\mathcal{T}} \int_0^a \mathrm{d}x_{\mathcal{T}0} (x_{\mathcal{T}} - x_{\mathcal{T}0})^2 \mathcal{G}(x_{\mathcal{T}}, t | x_{\mathcal{T}0}) P_0(x_{\mathcal{T}0}).$$
(D.2)

That can be solved using the method described in Appendix B. The observables for this problem have been implemented in [38].

15

- Gene-Wei Li, Otto G. Berg, and Johan Elf. Effects of macromolecular crowding and DNA looping on gene regulation kinetics. *Nat. Phys.*, 5(4):294–297, 2009.
- [2] Sebastian Ahlberg, Tobias Ambjörnsson, and Ludvig Lizana. Many-body effects on tracer particle diffusion with applications for single-protein dynamics on DNA. New J. Phys., 17(4):043036, April 2015.
- [3] Tom Chou and Detlef Lohse. Entropy-Driven Pumping in Zeolites and Biological Channels. Phys. Rev. Lett., 82(17):3552–3555, April 1999.
- [4] G. Hummer, J. C. Rasaiah, and J. P. Noworyta. Water conduction through the hydrophobic channel of a carbon nanotube. *Nature*, 414(6860):188–190, 2001.
- [5] Peter M. Richards. Theory of one-dimensional hopping conductivity and diffusion. *Phys. Rev. B*, 16(4):1393–1409, August 1977.
- [6] S. Herrera-Velarde and R. Castañeda-Priego. Superparamagnetic colloids confined in narrow corrugated substrates. *Phys. Rev. E*, 77(4):041407, 2008.
- [7] Christoph Lutz, Markus Kollmann, and Clemens Bechinger. Single-File Diffusion of Colloids in One-Dimensional Channels. *Phys. Rev. Lett.*, 93(2):026001, July 2004. Publisher: American Physical Society.
- [8] Alessandro Taloni, Ophir Flomenbom, Ramón Castañeda-Priego, and Fabio Marchesoni. Single file dynamics in soft materials. Soft Matter, 13(6):1096–1106, 2017.
- [9] Emanuele Locatelli, Matteo Pierno, Fulvio Baldovin, Enzo Orlandini, Yizhou Tan, and Stefano Pagliara. Single-File Escape of Colloidal Particles from Microfluidic Channels. *Phys. Rev. Lett.*, 117(3):038001, July 2016.
- [10] Alexis Poncet, Aurélien Grabsch, Pierre Illien, and Olivier Bénichou. Generalized Correlation Profiles in Single-File Systems. *Phys. Rev. Lett.*, 127(22):220601, November 2021.
- [11] D. W. Jepsen. Dynamics of a Simple Many-Body System of Hard Rods. J. Math. Phys., 6(3):405–413, 1965.
- [12] T. E. Harris. Diffusion with "collisions" between particles. Journal of Applied Probability, 2(2):323–338, December 1965.
- [13] E. Barkai and R. Silbey. Theory of Single File Diffusion in a Force Field. Phys. Rev. Lett., 102(5):050602, 2009.
- [14] E. Barkai and R. Silbey. Diffusion of tagged particle in an exclusion process. Phys. Rev. E, 81(4):041129, 2010.
- [15] Ahmed M. Fouad and Edward T. Gawlinski. Anomalous and nonanomalous behaviors of single-file dynamics. *Phys. Lett. A*, 381(35):2906–2911, 2017.
- [16] N. Leibovich and E. Barkai. Everlasting effect of initial conditions on single-file diffusion. Phys. Rev. E, 88(3):032107, 2013.
- [17] Markus Kollmann. Single-file Diffusion of Atomic and Colloidal Systems: Asymptotic Laws. Phys. Rev. Lett., 90(18):180602, May 2003. Publisher: American Physical Society.
- [18] L. Lizana and T. Ambjörnsson. Single-File Diffusion in a Box. Phys. Rev. Lett., 100(20):200601, 2008.
- [19] L. Lizana and T. Ambjörnsson. Diffusion of finite-sized hard-core interacting particles in a onedimensional box: Tagged particle dynamics. *Phys. Rev. E*, 80(5):051103, 2009.
- [20] P. L. Krapivsky, Kirone Mallick, and Tridib Sadhu. Large Deviations in Single-File Diffusion. *Phys. Rev. Lett.*, 113(7):078101, August 2014. Publisher: American Physical Society.
- [21] P L Krapivsky, Kirone Mallick, and Tridib Sadhu. Dynamical properties of single-file diffusion. J. Stat. Mech., 2015(9):P09007, September 2015.
- [22] Ludvig Lizana, Tobias Ambjörnsson, Alessandro Taloni, Eli Barkai, and Michael A. Lomholt. Foundation of fractional Langevin equation: Harmonization of a many-body problem. *Phys. Rev. E*, 81(5):051118, 2010.
- [23] R. Metzler, L. Sanders, M. A. Lomholt, L. Lizana, K. Fogelmark, and Tobias Ambjörnsson. Ageing single file motion. *Eur. Phys. J. Spec. Top.*, 223(14):3287–3293, 2014.
- [24] Alessio Lapolla and Aljaž Godec. Unfolding tagged particle histories in single-file diffusion: exact

single- and two-tag local times beyond large deviation theory. New J. Phys., 20(11):113021, 2018.

- [25] Emanuele Locatelli, Fulvio Baldovin, Enzo Orlandini, and Matteo Pierno. Active Brownian particles escaping a channel in single file. *Phys. Rev. E*, 91(2):022109, February 2015.
- [26] Artem Ryabov and Petr Chvosta. Single-file diffusion of externally driven particles. Phys. Rev. E, 83(2):020106, February 2011.
- [27] Lloyd P. Sanders and Tobias Ambjörnsson. First passage times for a tracer particle in single file diffusion and fractional Brownian motion. J. Chem. Phys., 136(17):175103, May 2012.
- [28] Artem Ryabov and Petr Chvosta. Survival of interacting Brownian particles in crowded onedimensional environment. J. Chem. Phys., 136(6):064114, February 2012.
- [29] Christian Rödenbeck, Jörg Kärger, and Karsten Hahn. Calculating exact propagators in single-file systems via the reflection principle. *Phys. Rev. E*, 57(4):4382–4397, April 1998.
- [30] Artem Ryabov. Single-file diffusion in an interval: First passage properties. J. Chem. Phys., 138(15):154104, April 2013.
- [31] Yacov Kantor and Mehran Kardar. Anomalous diffusion with absorbing boundary. *Phys. Rev.* E, 76(6):061121, December 2007.
- [32] Denis S Grebenkov, Ralf Metzler, and Gleb Oshanin. From single-particle stochastic kinetics to macroscopic reaction rates: fastest first-passage time of N random walkers. New J. Phys., 22(10):103004, October 2020.
- [33] Gardiner, C.W. Handbook of Stochastic Methods for Physics, Chemistry and Natural Sciences. Springer-Verlag, second edition, 1985.
- [34] Alessio Lapolla and Aljaž Godec. BetheSF: Efficient computation of the exact tagged-particle propagator in single-file systems via the Bethe eigenspectrum. Comput. Phys. Commun, page 107569, August 2020.
- [35] Sidney Redner. A guide to first-passage processes. Cambridge Univ. Press, Cambridge, digitally printed version (with corrections) 2007 edition, 2007. OCLC: 830642837.
- [36] Aljaž Godec and Ralf Metzler. First passage time distribution in heterogeneity controlled kinetics: going beyond the mean first passage time. *Sci Rep*, 6(1):20349, April 2016.
- [37] Thiago G. Mattos, Carlos Mejía-Monasterio, Ralf Metzler, and Gleb Oshanin. First passages in bounded domains: When is the mean first passage time meaningful? *Phys. Rev. E*, 86(3):031143, September 2012.
- [38] Alessio Lapolla. https://gitlab.com/santafe1/SingleFileAbsorbing, 2022.
- [39] Alessio Lapolla and Aljaž Godec. Manifestations of Projection-Induced Memory: General Theory and the Tilted Single File. *Front. Phys.*, 7:182, November 2019.
- [40] Kinshuk Banerjee, Anatoly B. Kolomeisky, and Oleg A. Igoshin. Elucidating interplay of speed and accuracy in biological error correction. Proc Natl Acad Sci USA, 114(20):5183–5188, May 2017.
- [41] Abramowitz, Milton and Stegun, Irene A. Handbook of Mathematical Functions with Formulas, Graphs, and Mathematical Tables. Dover, New York, 1964.