Confined H^- ion within a density functional framework

Sangita Majumdar, Neetik Mukherjee, and Amlan K. Roy^{*}

Department of Chemical Sciences Indian Institute of Science Education and Research (IISER) Kolkata, Mohanpur-741246, Nadia, WB, India

Abstract

Ground and excited states of a confined negative Hydrogen ion has been pursued under Kohn-Sham density functional approach by invoking a physically motivated work-function-based exchange potential. The exchange-only results are of near Hartree-Fock quality. Local parameterised Wigner-type, and gradient- and Laplacian-dependent non-local Lee-Yang-Parr functionals are chosen to investigate the electron correlation effects. Eigenfunctions and eigenvalues are extracted by using a generalized pseudospectral method obeying Dirichlet boundary condition. Energy values are reported for 1s² (¹S), 1s2s (^{3,1}S) and 1s2p (^{3,1}P) states. Performance of the correlation functionals in the context of confinement is examined critically. The present results are in excellent agreement with available literature. Additionally, Shannon entropy and Onicescu energy are offered for ground and low lying singly excited 1s2s (³S) and 1s2p (³P) states. The influence of electron correlation is more predominant in the weaker confinement limit and it decays with an increase in confinement strength. In essence, energy and some information measures are estimated using a newly formulated density functional strategy.

Keywords: Shannon Entropy, Onicescu energy, quantum confinement, impenetrable boundary, excited states, hydride ion, exchange-correlation.

 $[\]label{eq:corresponding} \ensuremath{^*\text{Corresponding author. Email: akroy@iiserkol.ac.in, akroy6k@gmail.com}.$

I. INTRODUCTION

Atomic and molecular systems confined by different forms of external potentials show various novel and interesting properties which are significantly different from their free counterparts. Although the study of confined atoms started several decades earlier [1, 2], spectroscopic analysis of energy levels and other structural properties of quantum systems under diverse external confinements have received attention in recent years [3–14]. An atom under spatial constraints may be modeled for describing the effect of pressure on the system, which may impact the rearrangement of orbitals, energy spectrum, continuum lowering; also, bonding pattern and co-ordination number may undergo dramatic changes in a molecule. Interested reader can find some elegant reviews in the literature [4, 9, 15, 16]. Such changes in structure play a crucial role for gaining insight to the unusual physico-chemical properties in constrained systems. A systematic analysis of one- and two-electron atom/ion is, therefore, essential for a comprehensive understanding of quantum confinement.

A simple but interesting two-electron confined model is the hydrogen negative ion (H⁻) restricted by a spherical barrier. Investigation on negative ions is an important research activity in atomic physics in their own right. Usually they are fragile quantum systems possessing binding energies less than one order of magnitude than that in the atom. H⁻ ion, in particular, plays a fundamental role in the understanding of effect of correlation in threebody quantum mechanical problems. As a result of this weaker binding, the correlation effects are rather sensitive and delicate, compared to an iso-electronic atom or positive ion. Several excellent reviews are available [17, 18] on the subject. Almost eighty percent atoms are able to form stable negative ion. They play a dominant role in the context of electrical conductivity in weakly ionised gases and plasmas. The versatility of hydride ion has been well established. It acts as an efficient antioxidant in human body. In transition region of planetary nebula, it is present in high concentration. It also functions as the main source of opacity in sun atmosphere at red and infrared region. Unlike other negative ions, extensive theoretical study for H⁻ ion has been done since 1962. However similar works on its *confined* counterpart remains quite limited.

Most of the studies in literature have considered He atom as the prototypical two-electron confined system. Spatially confined H⁻ works are not so prevalent in literature, relatively speaking. Nevertheless, a decent number of methods exist. Some of these are: Hartree-Fock

(HF) calculation with B-spline method [19], a combination of quantum genetic algorithm and HF [6], Hylleraas type wave function for variational calculation [20], quantum Monte Carlo [21], CI calculation using explicitly correlated Hylleraas basis [10], for ground and singly excited S states. Apart from that, there prevails a couple of Rayleigh-Ritz approaches: (a) with three-parameter correlated wave function for ground state [22] (b) using explicitly correlated Hylleraas-type basis set for singly excited 1s2s and 1s3s (¹S) [11], for 1s² (¹S), $2p^2$, $1snp(^{1,3}P)$ with $(n = 2-5)(^{3}P)$, in [14]. One also finds variational method based on (a) generalized Hylleraas basis (GHB) [8, 23] and (b) B-splines basis [24] as well. A detailed analysis of electron correlation has been published in [19]. A density functional theory (DFT) report is available in [25], within LDA and BLYP functional. Penetrable walls have also been undertaken as well. For example, energy spectrum for different confinement strengths are analyzed for H^- ion confined by an anisotropic harmonic oscillator potential, by (i) CI method within gaussian basis [26] (ii) adiabatic hyper-spherical approach [27]. Other than energy, properties like static dipole polarizability [28, 29], second hyperpolarizability [29] for are also pursued. Energy levels and electric dipole polarizabilities of endohedrally confined H⁻ ion with CI method coupled with a B-spline approach are analyzed in [30]. Some works are also reported in the context of H^- ion embedded in plasma environment [31–44].

The relation between information theoretic tool and quantum mechanical kinetic energy was established in [45]. Since then the importance of these measures in the context of DFT has been discussed in several papers [46–50]. In a recent work the Euler equation in orbital-free DFT is formulated by invoking Shannon entropy (S) and Fisher information [51]. Over the years these tools have emerged as versatile descriptors in analysing atoms and molecules [25, 52–54]. They are functionals of density and can quantify it accurately in various complementary ways. In present work, we are specifically interested in two such measures, namely, Shannon entropy and Onicescu energy (E). The former is the arithmetic mean of uncertainty and can characterize a given density distribution in global way. The latter refers to the expectation value of density and generally complements the behavior of S. A decent amount of research work has been published to inspect these measures in *free* atom/ion. However, in confined situation, parallel reports are quite limited and scattered. One can mention the works on confined H atom (CHA), where S was studied with change in r_c , in composite r, p spaces, in case of both l = 0 and *non-zero* l states [13, 25, 55, 56]. It was found that effect of confinement is more profound on higher states. Study of S was also performed in [57] for the hydrogen atom submitted to four different potentials: (a) infinite potential (b) Coulomb plus harmonic oscillator (c) constant potential and (d) dielectric continuum. In many-electron atoms, S has been explored mostly using correlated Hylleraas-type wave function, in either attractive or repulsive conditions. Some DFT works are also reported. Thus ground state-S was considered for two-electron iso-electronic series (H⁻ He, Li⁺, Be²⁺) under *hard* (impenetrable rigid wall) confinement, by using the BLYP XC functional [25]; another DFT study for ground and excited states is recently published in [58] for He, Li⁺ and Be²⁺. Of late, there is a growing interest to treat the so-called *finite* (soft) confinement as well. Besides ground state, some limited works exist on low-lying excited states of S-mostly, for single [59] and double [60] excitations in He.

Thus it appears that there is a need for DFT calculation for confined many electron systems, in particular the negative ions. The motivation of the present work lies in that. Here we perform a detailed and systematic study of energy as well as S, E, in composite r and p spaces, for ground and some low-lying singly excited states of H^- ion, trapped inside high pressure environment. This is accomplished by invoking a simple work-function based exchange potential, motivated from physical grounds. The correlation effect is incorporated by using (i) a local, parameterized Wigner-type functional and (ii) the popular Lee-Yang-Parr (LYP) functional. The relevant KS differential equation under Dirichlet boundary condition is solved by adopting an accurate and efficient generalized pseudo-spectral (GPS) scheme. This procedure has been effectively applied to ground and a large number of excited states in free atoms as well as in some confinement works, with considerable success. Electron density, $S_{\mathbf{r}}, E_{\mathbf{r}}$ are estimated from self-consistent orbitals. The momentum-space orbitals are obtained by performing Fourier transformation to r-space orbitals in usual way. Electron momentum density is constructed from *p*-space orbitals and subsequently $S_{\mathbf{p}}, E_{\mathbf{p}}$ are obtained therefrom. Our pilot calculation are done on ground and 1s2s, 1s2p excited states. Section II sums up the adopted methodology. Section III imprints the calculated results along with a comparison with available references. Finally, Sec. IV concludes with the outlook and future prospects.

II. METHODOLOGY

Here we briefly outline the proposed density functional method for a particular state of an arbitrary atom centered inside an impenetrable spherical cavity, followed by the GPS scheme for calculation of eigenvalues and energies of KS equation. This has been very successful for ground and various states (such as singly, doubly, triply excited states corresponding to low-and high-lying excitation, valence and core excitation, autoionizing, hollow, doubly hollow, Rydberg and satellite states etc.) of *free or unconfined* neutral atoms as well as ions [61–67]. Very recently, this has been extended to confinement situations [58]. Our focus remains on essential portions, omitting the relevant details, which are available in above references.

Our starting point is the non-relativistic single-particle time-independent KS equation with imposed confinement, which can be conveniently written as (atomic unit employed unless otherwise mentioned),

$$\left[-\frac{1}{2}\nabla^2 + v_{eff}(\mathbf{r})\right]\phi_i(\mathbf{r}) = \varepsilon_i\phi_i(\mathbf{r}),\tag{1}$$

where the "effective" potential is constituted of following terms,

$$v_{eff}(\mathbf{r}) = v_{ne}(\mathbf{r}) + \int \frac{\rho(\mathbf{r}')}{|\mathbf{r} - \mathbf{r}'|} d\mathbf{r}' + \frac{\delta E_{xc}[\rho(\mathbf{r})]}{\delta \rho(\mathbf{r})} + v_{conf}(\mathbf{r}).$$
(2)

In this equation, the first three terms in right-hand site correspond to usual electron-nuclear attraction, classical Hartree repulsion and XC potentials respectively. The following perturbation accounts for the desired confinement (r_c refers to the radius of spherical cage),

$$v_{conf}(\mathbf{r}) = \begin{cases} 0, & r \le r_c \\ +\infty, & r > r_c. \end{cases}$$
(3)

Despite the remarkable progress and success in ground-state electronic structure and properties of atoms/molecules, in past five decades, excited state-DFT has faced difficulties and challenges. This is mainly due to lack of (i) an analogous Hohenberg-Kohn theorem and (ii) an accurate, proper XC functional for a general excited state. This work intends to employ an exchange potential [68, 69], which is derived from physical grounds. Accordingly, one can interpret exchange energy as resulting from an interaction between an electron at **r** and its Fermi-Coulomb hole charge density $\rho_x(\mathbf{r}, \mathbf{r}')$ at \mathbf{r}' . Thus it is given by,

$$E_x[\rho(\mathbf{r})] = \frac{1}{2} \int \int \frac{\rho(\mathbf{r})\rho_x(\mathbf{r},\mathbf{r}')}{|\mathbf{r}-\mathbf{r}'|} \,\mathrm{d}\mathbf{r} \,\mathrm{d}\mathbf{r}'.$$
(4)

The unique local exchange potential $v_x(\mathbf{r})$ for a given state, can then be defined as the work done in bringing an electron to the point \mathbf{r} against the electric field arising out of its Fermi-Coulomb hole density, leading to the following form,

$$v_x(\mathbf{r}) = -\int_{\infty}^r \mathcal{E}_x(\mathbf{r}) \mathrm{d}l,\tag{5}$$

where the electric field may be defined as,

$$\mathcal{E}_{x}(\mathbf{r}) = \int \frac{\rho_{x}(\mathbf{r}, \mathbf{r}')(\mathbf{r} - \mathbf{r}')}{|\mathbf{r} - \mathbf{r}'|^{3}} \, \mathrm{d}\mathbf{r}'.$$
(6)

One can write the Fermi hole in terms of orbitals as,

$$\rho_x(\mathbf{r}, \mathbf{r}') = -\frac{|\gamma(\mathbf{r}, \mathbf{r}')|^2}{2\rho(\mathbf{r})},\tag{7}$$

where $|\gamma(\mathbf{r}, \mathbf{r}')| = \sum_i \phi_i^*(\mathbf{r})\phi_i(\mathbf{r}')$ is single-particle density matrix, while $\rho(\mathbf{r})$ corresponds to electron density, expressed in terms of occupied orbitals (n_i implies occupation number) as,

$$\rho(\mathbf{r}) = \sum_{i=1}^{N} n_i |\phi_i(\mathbf{r})|^2.$$
(8)

While $v_x(\mathbf{r})$ thus defined above, can be accurately calculated, one needs to approximate the unknown correlation potential $v_c(\mathbf{r})$ for practical calculations. For this purpose, we employ two correlation functionals, namely, a Wigner-type [70] and LYP [71]. They have been chosen on the basis of their success in the context of excited states, which are recorded in the references [61–67]. This will give the opportunity to examine and calibrate the performance of these functionals in current situation.

By taking the $v_x(\mathbf{r})$ and $v_c(\mathbf{r})$ as above, we proceed towards the solution of resulting KS equation following the Dirichlet boundary condition. This is done here by adopting an accurate and efficient GPS prescription, providing a non-uniform, optimal spatial discretization. It is a simple but effective method giving excellent results on numerous physically and chemically relevant problems, such as *singular* and non-singular [64–67, 72–75], Coulomb, Húlthen, Yukawa, logarithmic, spiked oscillator, Hellmann potential, etc., along with its recent extension to quantum confinement [76–78]. Since the details are well established and documented, we skip these here and refer the interested reader to the references above.

The numerical p-space wave function is obtained by Fourier transforming of r-space counterpart, as follows,

$$\xi(\mathbf{p}) = \int \phi(\mathbf{r}) \ e^{i\mathbf{p}\cdot\mathbf{r}} \mathrm{d}\mathbf{r}.$$
(9)

Here, $\xi(\mathbf{p})$ needs to be normalized. The normalized *r*- and *p*-space densities are then expressed in the forms as $\rho(\mathbf{r}) = \sum_{i=1}^{N} n_i |\phi_i(\mathbf{r})|^2$ and $\Pi(\mathbf{p}) = \sum_{i=1}^{N} n_i |\xi_i(\mathbf{p})|^2$ respectively, where n_i indicates the occupation number of the *i*th orbital.

Next, $S_{\mathbf{r}}$, $S_{\mathbf{p}}$ and Shannon entropy sum S_t are defined as given below,

$$S_{\mathbf{r}} = -\int_{\mathcal{R}^3} \rho(\mathbf{r}) \ln[\rho(\mathbf{r})] \, \mathrm{d}\mathbf{r}, \quad S_{\mathbf{p}} = -\int_{\mathcal{R}^3} \Pi(\mathbf{p}) \ln[\Pi(\mathbf{p})] \, \mathrm{d}\mathbf{p},$$

$$S_t = [S_{\mathbf{r}} + S_{\mathbf{p}}] \ge 3(1 + \ln \pi), \quad \text{in 3 dimension.}$$
(10)

Here both $\rho(\mathbf{r})$ and $\Pi(\mathbf{p})$ are normalized to unity.

All the computations are done numerically. The convergence is ensured by carrying out calculations with respect to variation in grid parameters, such as total number of radial points and maximum range of grid. It is generally observed that convergence is achieved relatively easily in the lower r_c region compared to the $r_c \to \infty$ limit. All the quantities given in following tables and plots have been checked for above convergence.

III. RESULT AND DISCUSSION

At the onset it is convenient to mention a few general comments about the conferred results for compressed H⁻ ion. Non-relativistic energies will be reported for ground $1s^{2}$ ¹S and low lying single excited 1s2s ^{3,1}S, 1s2p ^{3,1}P states. Results on *S*, *E* in composite r- and p-spaces will be presented for $1s^{2}$ ¹S, 1s2s ³S and 1s2p ³P states. All results are in atomic units, unless stated otherwise. In order to organize the data in an appropriate manner, three sets of energies are attempted, *viz.*, (i) exchange-only (ii) involving Wigner correlation (iii) considering LYP correlation. Throughout the discussion, these are termed as X-only, XC-Wigner and XC-LYP. Ground-state energies for confined H⁻ ion investigated with some interest. Consequently a healthy amount of literature is available and they are compared with the present calculation whenever feasible. However, for excited state such attempt is very uncommon and only a handful of results are available to collate. Furthermore, investigation of *S* and *E* for confined H⁻ ion is very scarce. Except [25] no such record is available for comparison.

2257 3885.925658^a 361 264 332 33.18974^b 397 15.59244^b 06 8.61166^b 75 $6.637526^a, 6.64209^b$ 41 4.13699^b 08 2.68124^b 64 1.17666^b 65 0.76664^b 99 -0.10408^b 420 -0.34209^b	$\begin{array}{c} 3885.7425\\ 955.7694\\ 53.7168\\ 33.0645\\ 15.5072\\ 8.5395\\ 6.5709\\ 4.0749\\ 2.6275\\ 1.1315\\ 0.7248\\ 0.1442\\ -0.0454\\ -0.1357\\ -0.3685\end{array}$	3887.3010 956.7881 54.0735 33.3253 15.7069 8.6853 6.6969 4.1706 2.7011 1.1758 0.7591 0.1616 -0.0347 -0.1284 -0.3714	$\begin{array}{c} 3885.922469^{c}, \ 3885.870899^{d}, \\ 54.145^{g}, \ 54.3573^{k} \\ 33.1120^{e}, \ 33.435^{g}, \ 33.11307^{m} \\ 15.5400^{e}, \ 15.756^{g}, \ 15.54087^{m} \\ 8.5621^{e}, \ 8.7073^{g}, \ 8.56299^{m} \\ 6.633326^{c}, \ 6.589644^{d}, \ 6.5897^{e}, \\ 6.7133^{g}, \ 6.59047^{m} \\ 4.0875^{e}, \ 4.1826^{g}, \ 4.1492^{k}, \\ 4.08820^{m} \\ 2.6354^{e}, \ 2.7112^{g}, \ 2.63603^{m} \\ 1.1330^{e}, \ 1.1834^{g}, \ 1.13357^{m} \\ 0.7240^{e}, \ 0.7231^{f}, \ 0.7245^{i}, \\ 0.7659^{g}, \ 0.7677^{k}, \ 0.72663^{l} \\ 0.1394^{e}, \ 0.1388^{f}, \ 0.167^{g} \\ -0.051936^{h}, \ -0.051936^{n} \\ -0.1431^{e}, \ -0.1435^{f}, \ -0.143084^{h}, \\ -0.124^{g}, \ -0.1427^{i}, \ -0.143084^{n} \\ -0.3790^{e}, \ -0.3794^{f}, \ -0.379037^{h}, \end{array}$
264 332 33.18974^b 397 15.59244^b 06 8.61166^b 75 $6.637526^a, 6.64209^b$ 41 4.13699^b 08 2.68124^b 64 1.17666^b 65 0.76664^b 99 -0.10408^b	53.7168 33.0645 15.5072 8.5395 6.5709 4.0749 2.6275 1.1315 0.7248 0.1442 -0.0454 -0.1357	54.0735 33.3253 15.7069 8.6853 6.6969 4.1706 2.7011 1.1758 0.7591 0.1616 -0.0347 -0.1284	$\begin{array}{c} 33.1120^{e}, 33.435^{g}, 33.11307^{m}\\ 15.5400^{e}, 15.756^{g}, 15.54087^{m}\\ 8.5621^{e}, 8.7073^{g}, 8.56299^{m}\\ 6.633326^{c}, 6.589644^{d}, 6.5897^{e},\\ 6.7133^{g}, 6.59047^{m}\\ 4.0875^{e}, 4.1826^{g}, 4.1492^{k},\\ 4.08820^{m}\\ 2.6354^{e}, 2.7112^{g}, 2.63603^{m}\\ 1.1330^{e}, 1.1834^{g}, 1.13357^{m}\\ 0.7240^{e}, 0.7231^{f}, 0.7245^{i},\\ 0.7659^{g}, 0.7677^{k}, 0.72663^{l}\\ 0.1394^{e}, 0.1388^{f}, 0.167^{g}\\ -0.051936^{h}, -0.051936^{n}\\ -0.1431^{e}, -0.1435^{f}, -0.143084^{h},\\ -0.124^{g}, -0.1427^{i}, -0.143084^{n}\\ \end{array}$
332 33.18974^b 397 15.59244^b 06 8.61166^b 75 $6.637526^a, 6.64209^b$ 41 4.13699^b 08 2.68124^b 64 1.17666^b 65 0.76664^b 99 -0.10408^b	$\begin{array}{c} 33.0645\\ 15.5072\\ 8.5395\\ 6.5709\\ 4.0749\\ 2.6275\\ 1.1315\\ 0.7248\\ 0.1442\\ -0.0454\\ -0.1357\end{array}$	$\begin{array}{c} 33.3253\\ 15.7069\\ 8.6853\\ 6.6969\\ 4.1706\\ 2.7011\\ 1.1758\\ 0.7591\\ 0.1616\\ -0.0347\\ -0.1284\end{array}$	$\begin{array}{c} 33.1120^{e}, 33.435^{g}, 33.11307^{m}\\ 15.5400^{e}, 15.756^{g}, 15.54087^{m}\\ 8.5621^{e}, 8.7073^{g}, 8.56299^{m}\\ 6.633326^{c}, 6.589644^{d}, 6.5897^{e},\\ 6.7133^{g}, 6.59047^{m}\\ 4.0875^{e}, 4.1826^{g}, 4.1492^{k},\\ 4.08820^{m}\\ 2.6354^{e}, 2.7112^{g}, 2.63603^{m}\\ 1.1330^{e}, 1.1834^{g}, 1.13357^{m}\\ 0.7240^{e}, 0.7231^{f}, 0.7245^{i},\\ 0.7659^{g}, 0.7677^{k}, 0.72663^{l}\\ 0.1394^{e}, 0.1388^{f}, 0.167^{g}\\ -0.051936^{h}, -0.051936^{n}\\ -0.1431^{e}, -0.1435^{f}, -0.143084^{h},\\ -0.124^{g}, -0.1427^{i}, -0.143084^{n}\\ \end{array}$
397 15.59244^b 06 8.61166^b 75 $6.637526^a, 6.64209^b$ 41 4.13699^b 08 2.68124^b 64 1.17666^b 65 0.76664^b 999 -0.10408^b	15.5072 8.5395 6.5709 4.0749 2.6275 1.1315 0.7248 0.1442 -0.0454 -0.1357	15.7069 8.6853 6.6969 4.1706 2.7011 1.1758 0.7591 0.1616 -0.0347 -0.1284	$\begin{split} &15.5400^e, 15.756^g, 15.54087^m \\ &8.5621^e, 8.7073^g, 8.56299^m \\ &6.633326^c, 6.589644^d, 6.5897^e, \\ &6.7133^g, 6.59047^m \\ &4.0875^e, 4.1826^g, 4.1492^k, \\ & & 4.08820^m \\ &2.6354^e, 2.7112^g, 2.63603^m \\ &1.1330^e, 1.1834^g, 1.13357^m \\ &0.7240^e, 0.7231^f, 0.7245^i, \\ &0.7659^g, 0.7677^k, 0.72663^l \\ &0.1394^e, 0.1388^f, 0.167^g \\ &-0.051936^h, -0.051936^n \\ &-0.1431^e, -0.1435^f, -0.143084^h, \\ &-0.124^g, -0.1427^i, -0.13915^l \\ &-0.14271^m, -0.143084^n \end{split}$
06 8.61166^b 75 $6.637526^a, 6.64209^b$ 41 4.13699^b 08 2.68124^b 64 1.17666^b 65 0.76664^b 99 -0.10408^b	$\begin{array}{c} 8.5395\\ 6.5709\\ 4.0749\\ 2.6275\\ 1.1315\\ 0.7248\\ 0.1442\\ -0.0454\\ -0.1357\end{array}$	$\begin{array}{c} 8.6853\\ 6.6969\\ 4.1706\\ 2.7011\\ 1.1758\\ 0.7591\\ 0.1616\\ -0.0347\\ -0.1284\end{array}$	$\begin{array}{c} 8.5621^{e}, 8.7073^{g}, 8.56299^{m}\\ 6.633326^{c}, 6.589644^{d}, 6.5897^{e},\\ 6.7133^{g}, 6.59047^{m}\\ 4.0875^{e}, 4.1826^{g}, 4.1492^{k},\\ 4.08820^{m}\\ 2.6354^{e}, 2.7112^{g}, 2.63603^{m}\\ 1.1330^{e}, 1.1834^{g}, 1.13357^{m}\\ 0.7240^{e}, 0.7231^{f}, 0.7245^{i},\\ 0.7659^{g}, 0.7677^{k}, 0.72663^{l}\\ 0.1394^{e}, 0.1388^{f}, 0.167^{g}\\ -0.051936^{h}, -0.051936^{n}\\ -0.1431^{e}, -0.1435^{f}, -0.143084^{h},\\ -0.124^{g}, -0.1427^{i}, -0.143084^{n}\\ \end{array}$
75 $6.637526^a, 6.64209^b$ 41 4.13699^b 08 2.68124^b 64 1.17666^b 65 0.76664^b 99 123 040 -0.10408^b	6.5709 4.0749 2.6275 1.1315 0.7248 0.1442 -0.0454 -0.1357	6.6969 4.1706 2.7011 1.1758 0.7591 0.1616 -0.0347 -0.1284	$\begin{array}{c} 6.633326^c, 6.589644^d, 6.5897^e, \\ 6.7133^g, 6.59047^m \\ 4.0875^e, 4.1826^g, 4.1492^k, \\ 4.08820^m \\ 2.6354^e, 2.7112^g, 2.63603^m \\ 1.1330^e, 1.1834^g, 1.13357^m \\ 0.7240^e, 0.7231^f, 0.7245^i, \\ 0.7659^g, 0.7677^k, 0.72663^l \\ 0.1394^e, 0.1388^f, 0.167^g \\ -0.051936^h, -0.051936^n \\ -0.1431^e, -0.1435^f, -0.143084^h, \\ -0.124^g, -0.1427^i, -0.13915^l \\ -0.14271^m, -0.143084^n \end{array}$
$ \begin{array}{cccccc} 41 & 4.13699^{b} \\ 08 & 2.68124^{b} \\ 64 & 1.17666^{b} \\ 65 & 0.76664^{b} \\ 99 \\ 123 \\ 040 & -0.10408^{b} \end{array} $	$\begin{array}{c} 4.0749\\ 2.6275\\ 1.1315\\ 0.7248\\ 0.1442\\ -0.0454\\ -0.1357\end{array}$	$\begin{array}{c} 4.1706\\ 2.7011\\ 1.1758\\ 0.7591\\ 0.1616\\ -0.0347\\ -0.1284 \end{array}$	$\begin{array}{c} 6.7133^{g}, 6.59047^{m} \\ 4.0875^{e}, 4.1826^{g}, 4.1492^{k}, \\ & 4.08820^{m} \\ 2.6354^{e}, 2.7112^{g}, 2.63603^{m} \\ 1.1330^{e}, 1.1834^{g}, 1.13357^{m} \\ 0.7240^{e}, 0.7231^{f}, 0.7245^{i}, \\ 0.7659^{g}, 0.7677^{k}, 0.72663^{l} \\ 0.1394^{e}, 0.1388^{f}, 0.167^{g} \\ & -0.051936^{h}, -0.051936^{n} \\ -0.1431^{e}, -0.1435^{f}, -0.143084^{h}, \\ & -0.124^{g}, -0.1427^{i}, -0.13915^{l} \\ & -0.14271^{m}, -0.143084^{n} \end{array}$
$ \begin{array}{cccccccccccccccccccccccccccccccccccc$	2.6275 1.1315 0.7248 0.1442 -0.0454 -0.1357	$\begin{array}{c} 2.7011\\ 1.1758\\ 0.7591\\ 0.1616\\ -0.0347\\ -0.1284 \end{array}$	$\begin{array}{c} 4.0875^{e}, 4.1826^{g}, 4.1492^{k},\\ & 4.08820^{m}\\ 2.6354^{e}, 2.7112^{g}, 2.63603^{m}\\ 1.1330^{e}, 1.1834^{g}, 1.13357^{m}\\ 0.7240^{e}, 0.7231^{f}, 0.7245^{i},\\ 0.7659^{g}, 0.7677^{k}, 0.72663^{l}\\ 0.1394^{e}, 0.1388^{f}, 0.167^{g}\\ & -0.051936^{h}, -0.051936^{n}\\ -0.1431^{e}, -0.1435^{f}, -0.143084^{h},\\ -0.124^{g}, -0.1427^{i}, -0.143084^{n}\\ \end{array}$
$ \begin{array}{cccccccccccccccccccccccccccccccccccc$	2.6275 1.1315 0.7248 0.1442 -0.0454 -0.1357	$\begin{array}{c} 2.7011\\ 1.1758\\ 0.7591\\ 0.1616\\ -0.0347\\ -0.1284 \end{array}$	$\begin{array}{c} 4.08820^m\\ 2.6354^e,2.7112^g,2.63603^m\\ 1.1330^e,1.1834^g,1.13357^m\\ 0.7240^e,0.7231^f,0.7245^i,\\ 0.7659^g,0.7677^k,0.72663^l\\ 0.1394^e,0.1388^f,0.167^g\\ -0.051936^h,-0.051936^n\\ -0.1431^e,-0.1435^f,-0.143084^h,\\ -0.124^g,-0.1427^i,-0.13915^l\\ -0.14271^m,-0.143084^n\\ \end{array}$
$ \begin{array}{cccccccccccccccccccccccccccccccccccc$	$\begin{array}{c} 1.1315\\ 0.7248\\ 0.1442\\ -0.0454\\ -0.1357\end{array}$	$\begin{array}{c} 1.1758 \\ 0.7591 \\ 0.1616 \\ -0.0347 \\ -0.1284 \end{array}$	$\begin{array}{c} 2.6354^{e},2.7112^{g},2.63603^{m}\\ 1.1330^{e},1.1834^{g},1.13357^{m}\\ 0.7240^{e},0.7231^{f},0.7245^{i},\\ 0.7659^{g},0.7677^{k},0.72663^{l}\\ 0.1394^{e},0.1388^{f},0.167^{g}\\ -0.051936^{h},-0.051936^{n}\\ -0.1431^{e},-0.1435^{f},-0.143084^{h},\\ -0.124^{g},-0.1427^{i},-0.13915^{l}\\ -0.14271^{m},-0.143084^{n}\\ \end{array}$
$ \begin{array}{cccccccccccccccccccccccccccccccccccc$	$\begin{array}{c} 1.1315\\ 0.7248\\ 0.1442\\ -0.0454\\ -0.1357\end{array}$	$\begin{array}{c} 1.1758 \\ 0.7591 \\ 0.1616 \\ -0.0347 \\ -0.1284 \end{array}$	$\begin{array}{c} 1.1330^{e}, 1.1834^{g}, 1.13357^{m}\\ 0.7240^{e}, 0.7231^{f}, 0.7245^{i},\\ 0.7659^{g}, 0.7677^{k}, 0.72663^{l}\\ 0.1394^{e}, 0.1388^{f}, 0.167^{g}\\ -0.051936^{h}, -0.051936^{n}\\ -0.1431^{e}, -0.1435^{f}, -0.143084^{h},\\ -0.124^{g}, -0.1427^{i}, -0.13915^{l}\\ -0.14271^{m}, -0.143084^{n}\\ \end{array}$
65 0.76664^b 99 123 040 -0.10408^b	0.7248 0.1442 -0.0454 -0.1357	0.7591 0.1616 -0.0347 -0.1284	$\begin{array}{c} 0.7240^{e}, 0.7231^{f}, 0.7245^{i}, \\ 0.7659^{g}, 0.7677^{k}, 0.72663^{l} \\ 0.1394^{e}, 0.1388^{f}, 0.167^{g} \\ -0.051936^{h}, -0.051936^{n} \\ -0.1431^{e}, -0.1435^{f}, -0.143084^{h}, \\ -0.124^{g}, -0.1427^{i}, -0.13915^{l} \\ -0.14271^{m}, -0.143084^{n} \end{array}$
99 123 040 -0.10408^{b}	0.1442 - 0.0454 - 0.1357	0.1616 - 0.0347 - 0.1284	$\begin{array}{c} 0.7659^{g}, 0.7677^{k}, 0.72663^{l}\\ 0.1394^{e}, 0.1388^{f}, 0.167^{g}\\ -0.051936^{h}, -0.051936^{n}\\ -0.1431^{e}, -0.1435^{f}, -0.143084^{h},\\ -0.124^{g}, -0.1427^{i}, -0.13915^{l}\\ -0.14271^{m}, -0.143084^{n}\\ \end{array}$
123 040 -0.10408^{b}	-0.0454 -0.1357	-0.0347 -0.1284	$\begin{array}{c} 0.1394^{e}, 0.1388^{f}, \ 0.167^{g} \\ -0.051936^{h}, \ -0.051936^{n} \\ -0.1431^{e}, \ -0.1435^{f}, \ -0.143084^{h}, \\ -0.124^{g}, \ -0.1427^{i}, \ -0.13915^{l} \\ -0.14271^{m}, \ -0.143084^{n} \end{array}$
123 040 -0.10408^{b}	-0.0454 -0.1357	-0.0347 -0.1284	$\begin{split} &-0.051936^h, \ -0.051936^n \\ &-0.1431^e, \ -0.1435^f, \ -0.143084^h, \\ &-0.124^g, \ -0.1427^i, \ -0.13915^l \\ &-0.14271^m, \ -0.143084^n \end{split}$
-0.10408^{b}	-0.1357	-0.1284	$\begin{array}{l} -0.1431^{e}, \ -0.1435^{f}, \ -0.143084^{h}, \\ -0.124^{g}, \ -0.1427^{i}, \ -0.13915^{l} \\ -0.14271^{m}, \ -0.143084^{n} \end{array}$
			$\begin{array}{l} -0.124^g, \ -0.1427^i, \ -0.13915^l \\ -0.14271^m, \ -0.143084^n \end{array}$
-0.34209^{b}	-0.3685	-0.3714	$-0.14271^m, -0.143084^n$
-0.34209^{b}	-0.3685	-0.3714	
-0.34209^{b}	-0.3685	-0.3714	$-0.3790^{e}, -0.3794^{f}, -0.379037^{h},$
			$-0.369^{g}, -0.3786^{i}, -0.3295^{k},$
			$-0.37464^{l}, -0.37875^{m}$
-0.425815^a	-0.4493	-0.4564	$-0.438594^c, -0.461974^d, -0.462073^h$
			$-0.4620^{e}, -0.4623^{f}, -0.4617^{i}$
			$-0.456^{g}, -0.462073^{n}$
-0.45954^{b}	-0.4813	-0.4902	$-0.4958^{e}, -0.4958^{f}, -0.495772^{h},$
			$-0.492^g, -0.4956^i, -0.4406^k,$
			$-0.49166^{l}, -0.49558^{m}$
861 $-0.486150^a, 0.48614^b$	-0.5056	-0.5157	$-0.509209^c, -0.524688^d, -0.524688^h$
			$-0.5247^e, -0.5239^f, -0.5245^i,$
			$-0.523^{g}, -0.52455^{m}, -0.524688^{n}$
$-0.487930^a, -0.48793^a$	j -0.5070	-0.5177	$-0.514489^c, -0.527748^d,$
			$-0.5277^e, -0.5278^f, -0.528^g,$
			$-0.52775^{j}, -0.52481^{l}, -0.527751^{n}$
	$861 -0.486150^a, 0.48614^b$ $879 -0.487930^a, -0.48793$	$-0.486150^a, 0.48614^b -0.5056$	$ \begin{array}{cccccccccccccccccccccccccccccccccccc$

TABLE I: Ground-state energy of radially confined H⁻ for different r_c . See text for details.

	³ S					$^{1}\mathrm{S}$					
r_c	X-only	XC-Wigner	XC-LYP	Literature	X-only	XC-Wigner	XC-LYP	Literature			
0.1	2426.7390	2426.5730	2428.1661	-	2432.4082	2432.2422	2433.8353	-			
0.2	596.4463	596.3056	597.2946	-	599.3149	599.1741	600.1631	-			
0.5	90.4448	90.3468	90.8032	91.20906^{a}	91.6346	91.5368	91.9931	-			
0.6	61.6373	61.5482	61.9275	62.15161^{a}	62.6411	62.5522	62.9314	-			
0.9	25.8082	25.7377	25.9755	25.97643^{a}	26.5030	26.4327	26.6703	-			
1	20.4697	20.4037	20.6111	$20.52687^a,20.4597^b$	21.1030	21.0372	21.2444	-			
1.2	13.6038	13.5451	13.7057	$13.64636^a, 13.5938^b$	14.1451	14.0868	14.2470	-			
1.4	9.5381	9.4853	9.6118	$9.56340^a, 9.5284^b$	10.0142	9.9618	10.0879	-			
1.5	8.1075	8.0571	8.1699	-	8.5576	8.5077	8.6201	-			
1.8	5.2038	5.1594	5.2406	$5.22940^a, 5.1946^b$	5.5936	5.5499	5.6305	-			
2	3.9798	3.9387	4.0043	$3.99015^a, 3.9709^b$	4.3398	4.2993	4.3644	-			
3	1.2171	1.1864	1.2093	$1.22002^a, 1.2095^b$	1.4879	1.4579	1.4802	-			
4	0.3435	0.3184	0.3245	$0.34429^a, 0.3371^b$	0.5660	0.5410	0.5468	-			
5	-0.02131	-0.04307	-0.04430	-	0.1626	0.1396	0.1389	-			
6	-0.2004	-0.22004	-0.2243	$-0.20046^a, -0.2050^b$	-0.0537	-0.0759	-0.0781	-			
8	-0.3567	-0.3738	-0.3772	-	-0.2743	-0.2945	-0.2873	-			
10	-0.4181	-0.4338	-0.4307	-	-0.3737	-0.3913	-0.3682	-			
15	-0.4689	-0.4831	-	-	-0.4562	-0.4706	-	-			

TABLE II: Energies of 1s2s 3,1 S states of radially confined H⁻ for different r_c . See text for details.

^aRef. [6] (X-only energies). ^bRef. [23] (Correlated energies).

A. Energy analysis

Let us begin the discussion with ground state energies of confined H⁻ ion given in Table I at certain representative r_c 's, starting from very strong confinement regime ($r_c = 0.05$) to free limit ($r_c \rightarrow \infty$). Present X-only results are reported in second column. These outcomes are almost identical with HF results obtained by using B-spline approach employing zeroth order spherical Bessel function [19]. In this context, note that, an analogous agreement with HF calculation [81] is also observed in case of He-isoelectronic series and Li, Be atoms for which similar calculation has been done by the authors and it will be published soon [82]. Apart from that, the X-only values are also compared by invoking a combined quantum genetic algorithm (QGA) and RHF method [6]. A slightly compromised matching is observed at $r_c \leq 1$ region. However similarity between these two results improves with rise in r_c . At moderate to large r_c (≥ 3) both the results become identical. All these literature values are available in third column of Table I.

	³ P		¹ P					
r_c	X-only	XC-Wigner	XC-LYP	Literature	X-only	XC-Wigner	XC-LYP	Literature
0.1	1472.6466	1472.4815	1473.7385	-	1479.8278	1479.6627	1480.9194	-
0.2	360.5257	360.3864	361.1685	-	364.1099	363.9706	364.7524	-
0.5	53.9750	53.8797	54.2403	54.02876^{a}	55.4003	55.3050	55.6653	-
0.6	36.6134	36.5270	36.8264	36.64832^{a}	37.7986	37.7123	38.0113	-
0.9	15.0984	15.0309	15.2173	15.10315^{a}	15.8830	21.3313	16.0016	-
1.0	11.9084	11.8453	12.0075	11.92050^{a}	12.6126	16.6321	12.7114	-
1.2	7.8186	7.7629	7.8875	7.82685^{a}	8.4022	10.7516	8.4708	-
1.4	5.4079	5.3580	5.4551	5.41271^{a}	5.9051	7.3797	5.9521	-
1.5	4.5627	4.5152	4.6013	-	5.0252	6.2176	5.0636	-
1.8	2.8547	2.8133	2.8737	2.85748^{a}	3.2360	3.9069	3.2547	-
2	2.1393	2.10104	2.1488	2.14134^{a}	2.4796	2.9556	2.4889	-
3	0.5434	0.5153	0.5281	0.54437^{a}	0.7585	0.8711	0.7430	-
4	0.04955	0.02665	2.59005	0.04969^{a}	0.1981	0.2033	0.1743	-
5	-0.1555	-0.17539	-0.1817	-0.162030^{b}	-0.0497	-0.0566	-0.0757	-0.087731^{b}
6	-0.2586	-0.27669	-0.2850	$-0.25855^a, -0.264743^b$	-0.1832	-0.1943	-0.2083	-0.215790^{b}
8	-0.3575	-0.3737	-0.3803	-0.362587^{b}	-0.3199	-0.3332	-0.3364	-0.341509^{b}
10	-0.3957	-0.4109	-0.4063	-	-0.3951	-0.4102	-0.4041	-
15	-0.4533	-0.4671	-	-	-0.4531	-0.4669	-	-

TABLE III: Energies of 1s2p ^{1,3}P states of radially confined H⁻ for different r_c . See text for details.

^aRef. [6] (X-only energies). ^bRef. [14] (Correlated energies).

The columns 4 and 5 of Table I now represent the Wigner and LYP energies respectively; with corresponding references in column 6. At strong confinement zone ($\approx r_c \leq 3$), Wigner energies are lower compared to LYP. However, at moderate to large r_c region an opposite behavior is seen. The difference between these two energies remains in the range of -0.0107to 1.5585 Moving from free to confinement condition total energy increases. This happens mainly due to an abrupt rise in kinetic energy. In most cases (except $r_c = 0.05, 2.5, 2.8, 3$), either of the correlated present results (PR) shows appreciable agreement with explicitly correlated GHB [8, 14, 19, 20, 23] energies. In XC-Wigner and XC-LYP, the absolute deviations are 0.003%-3.93% and 0.03%-4.84% respectively. At $r_c = 0.05$, Wigner energies show excellent agreement with reported results, but a slight deviation is seen relative to XC-LYP value. However, at $r_c = 2.5, 2.8, 3$, PR diverge from literature. It is important to mention that, in almost all the cases XC-LYP values are higher than the best-possible results [8, 14, 20, 23], but no such trend is seen in XC-Wigner. These references also suggest that, at small r_c region, Wigner performs better than LYP, but the scenario reverses with weakening

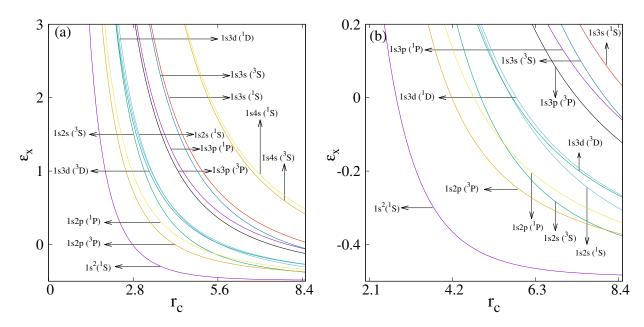


FIG. 1: Energy changes in some low-lying states of confined H⁻ with r_c in (a). Panel (b) shows a magnification of (a) in $\epsilon \leq 0.2$ region. See text for details.

of confinement strength. At strong confinement region $(r_c < 4)$ PR are smaller than BLYP energies given in [25]. However, this pattern reverses at $r_c > 4$ range. Interestingly, at $r_c = 4$, Wigner and BLYP energies [25] become almost identical. A similar situation arises for LYP functional at $r_c = 5$. In essence both Wigner and LYP produce reasonably good agreement with the BLYP results [25], recording absolute deviations of 0.13%-13.65% and 0.08%-3.54% respectively. At certain r_c 's (≥ 0.4) these are also tallied with CI method coupled with a B-Spline approach [30]. In this case, the absolute deviation involving Wigner and LYP are 0.14-4.91% and 0.64-10.02% successively. Besides these, PR produces good agreement with other correlated energies available in [22, 79, 80]. It is needless to mention that, as usual both X-only and correlated energies abate with rise in r_c .

Next, we move to employ this method in excited states. This provides an idea about its utility as well as performance in such states under hard confinement. Table II imprints energies of singly excited 1s2s ${}^{3}S$ and ${}^{1}S$ states of a trapped H⁻ ion for a wide range of r_{c} . Reference theoretical results in this context, are very rare. To the best of our knowledge, both X-only and correlated results are available only for ${}^{3}S$ state and no such values are reported for ${}^{1}S$ state. The second and sixth columns represent X-only results for triplet and singlet states. The X-only energies for ${}^{3}S$ state can be compared with combined QGA-RHF method [6] and the results show good agreement. Similar to the ground state, here also

Configuration	States	X-only	XC-Wigner	XC-LYP
1s2p	³ P, ¹ P	1472.6466, 1479.8278	1472.4815, 1479.6627	1473.7385, 1480.9194
1s3d	3 D, 1 D	2127.2860, 2132.8279	2127.1219, 2129.8212	2128.6253, 2130.1494
1s2s	^{3}S , ^{1}S	2426.7390, 2432.4082	2426.5730, 2432.2422	2428.2661, 2433.8353
1s4f	${}^{3}F$, ${}^{1}F$	2909.1492, 2910.6018	2908.9858, 2910.4384	2910.7391, 2912.1918
1s3p	³ P, ¹ P	3445.2211, 3448.2732	3445.0558, 3448.1079	3446.9466, 3449.9986
1s5g	3 G, 1 G	3815.8480, 3816.6892	3815.6851, 3816.5263	3817.6904, 3818.5316
1s4d	3 D, 1 D	4600.3498, 4602.1893	4600.1849, 4602.0245	4602.3665, 4604.2060
1s6h	3 H, 1 H	4844.9833, 4845.5142	4844.8208, 4845.3517	4847.0792, 4847.6102
1s3s	^{3}S , ^{1}S	4891.8255, 4894.0532	4891.6597, 4893.7214	4893.9043, 4896.1319
1s5f	${}^{3}F$, ${}^{1}F$	5891.7768, 5892.9728	5891.6124, 5892.6439	5894.0811, 5895.2772
1s7i	³ I, ¹ I	5994.5782, 5994.9344	5994.4160, 5994.7722	5996.9280, 5997.2843
1s4p	³ P, ¹ P	6403.9567, 6405.4891	$6403.7913,\ 6405.3236$	6406.3592, 6407.8914
1s8k	3 K, 1 K	7263.0203, 7263.2706	7262.8583, 7363.1086	7265.6245, 7265.8746
1s6g	3 G, 1 G	7317.1025, 7317.9240	7316.9384, 7317.7598	7319.6921, 7320.5136
1s5d	3 D, 1 D	8055.1773, 8056.2696	8055.0122, 8056.1044	$8057.8952,\ 8058.9874$
1s4s	$^{3}S, ^{1}S$	8343.8330, 8345.0383	8343.6671, 8344.8724	8346.6009, 8347.8063

TABLE IV: Energy values of some singly excited singlet and triplet states in radially confined H⁻ at $r_c = 0.1$. Energies are arranged in ascending order. See text for details.

the convergence between these two values increases with progress in r_c . Third and fourth columns of Table II offer the wigner and LYP energies for ³S, whereas columns six and seven provide the same for ¹S. Like the ground state, here also for both triplet and singlet states, LYP values are higher than Wigner data in $r_c \leq 5$ region. Further, in ³S, the matching between Wigner and LYP energies enhances with advancement in r_c . Absolute difference between these two correlated values for both the states are almost identical and it is in the range 0.003 to 1.593. Present correlated energies for triplet state are in good agreement with the available GHB results [23]. In this case, absolute deviation for Wigner and LYP are 0.27-7.33% and 0.016-9.41% successively. It may also be noted that, in both cases deviation is higher in large r_c regime.

After the successful attempt of the present method in 1s2s configuration we now arrive at 1s2p case to investigate its ³P and ¹P states under compression. Table III provides energies for these two states at same range of r_c given in previous table. Similar to the earlier excited states, only a handful of literature is available and they are mentioned in the footnotes. As usual the X-only results for triplet and singlet states are given in columns two and six respectively. Again the ³P state corroborates with the QGA-RHF energies [6]. Moreover, akin to the previous two cases, the extent of convergence (with literature energies) promotes

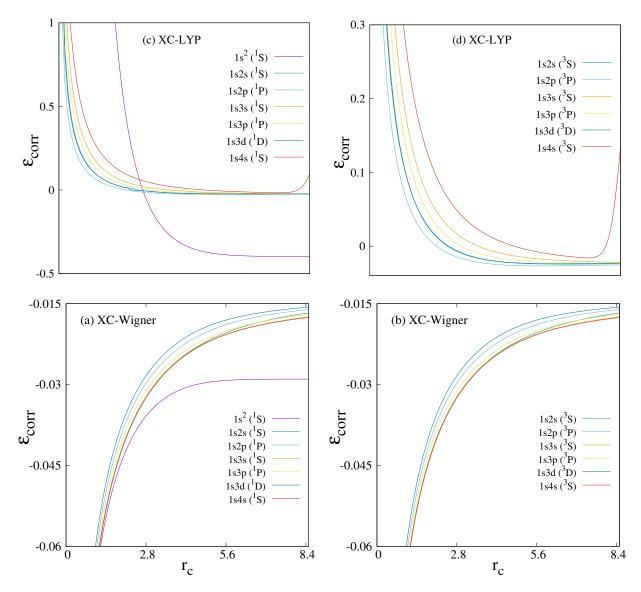


FIG. 2: Correlation energies, with changes in r_c , for singly excited states of confined H⁻, in panels (a) singlet (b) triplet states for Wigner correlation, while (c), (d) give same for LYP functional.

with growth in r_c . Here also no literature is available to check the ¹P results. Correlated energies for ³P and ¹P are presented in columns 3, 4 and 7, 8. The absolute difference between the two correlated results are 0.0046-1.257 and 0.0032-1.2567 respectively. Moreover, both values approach each other with relaxation in confinement. In either of the cases GHB results are available for $r_c = 5, 6, 8$ [14], which offer reasonable agreement with PR.

These results of Tables I–III encourage us to investigate the impact of confinement on excited states in a qualitative manner. Therefore, such energies are plotted in panels (a) and (b) of Fig. 1 for a few singlet and triplet singly excited states as a function of r_c . In addition to the states investigated in above three tables, in this occasion, we have considered

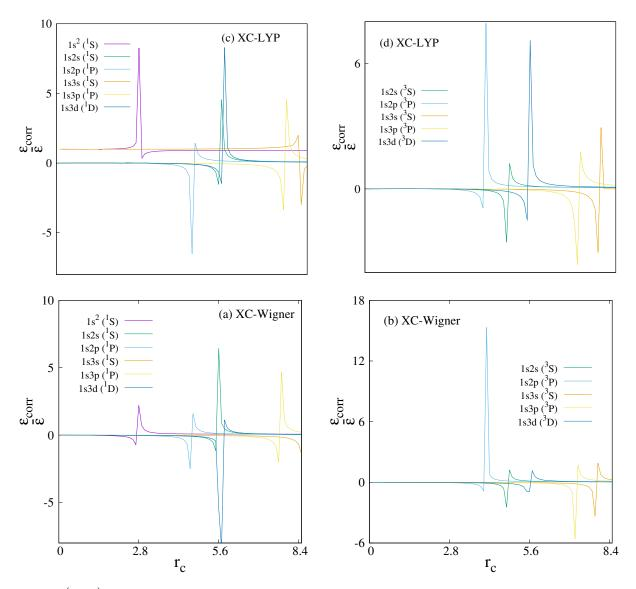


FIG. 3: $\left(\frac{\epsilon_{corr}}{\epsilon}\right)$ for singly excited states of confined H⁻, w.r.t. box size, in panels (a) singlet (b) triplet states for Wigner correlation, while (c), (d) give these for LYP functional.

some additional states, such as, 1s3s and 1s4s ^{3,1}S, 1s3p ^{3,1}P and 1s3d ^{3,1}D. In order to get a better insight about the crossing amongst various states, an amplified region ($\epsilon \leq 0.2$) of panel (a) is demonstrated in panel (b) with improved resolution. X-only, XC-Wigner, XC-LYP energies generate qualitatively resembling plots. Hence, we take liberty to use X-only energies to point out some general features. In a free H⁻ ion the possible ordering of states under consideration is: $\epsilon_{1s4s}(^{1}S) > \epsilon_{1s4s}(^{3}S) > \epsilon_{1s3d}(^{1}D) > \epsilon_{1s3d}(^{3}D) > \epsilon_{1s3p}(^{1}P) >$ $\epsilon_{1s3p}(^{3}P) > \epsilon_{1s3s}(^{1}S) > \epsilon_{1s2p}(^{1}P) > \epsilon_{1s2p}(^{3}P) > \epsilon_{1s2s}(^{3}S) > \epsilon_{1s2s}(^{3}S) > \epsilon_{1s^{2}}(^{1}S)$. It has been found earlier that the influence of confinement seems to be more pronounced on valence orbitals leading to the rearrangement of atomic states at strong confinement regime [10, 82]. Once we move from free to confinement limit, multiple crossover between states occur, and the above order gets dissolved. This ordering is a function of r_c . From panel (a) it can be checked that at $r_c = 4$, 5.6, 7.2 and 8.1 crossover between 1s2s ¹S, 1s3d ¹D; 1s2s ¹S, 1s3d ³D; 1s2s ³S, 1s2p ³P; 1s2s ³S, 1s2p ¹P occur respectively. Moreover, the last three crossings are clearly visible from panel (b). It is to be noted that, beyond the range of r_c plotted here, several other crossings happen, which are not given this figure, to avoid clumsiness.

The outcomes of Fig. 1 motivate us to explore the ordering of various singly excited singlet and triplet states at strong confinement region. In this context, the energies for first thirty two singly excited triplet and singlet states arising from different singly excited configurations are provided in ascending order at $r_c = 0.1$ in Table IV. The third, fourth and fifth columns provide the X-only, XC-Wigner and XC-LYP results respectively. It has been verified thoroughly that, apart from the presented states, no intermediate singly excited state can be found to lie in between them. It is to be noted here that, in this limit of confinement, for all the states under consideration, Hund's rule is satisfied; singlet states possess higher energy than the triplets.

Till now we were involved in exploring the impact of confinement on total energy of H⁻ ion. It has been found that, both X-only and correlated energies diminish with increase in r_c and merge to respective free limits. At this point, it is sensible to investigate the variation in correlation with change in confinement strength. In this regard, Wigner and LYP correlation energies are plotted in panels (a), (b) and (c), (d) of Fig. 2 respectively. The left panels (a), (c) represent corresponding singlet states and right panels (b), (d) indicate respective triplet states. From (a) and (b) it is evident that for both singlet and triplet states Wigner correlation energies accelerate with growth in r_c . This observation corroborates the pattern from a Hylleraas calculation [19]. Moreover, through out the range in r_c the Wigner correlation energies remain *negative* for all these states. It is noteworthy that, correlation energy is the difference between *exact* energy and HF energy. Further, HF energy is always upper bound to the *exact* energy. Therefore, correlation energy should be *negative*. Here, Wigner correlation energies obey this criteria. Now we move to analyze the LYP correlation energy. On the contrary, from panels (c) and (d) it can be seen that, except for 1s4s ^{3,1}S states, LYP correlation energies for all other states decrease with progress in r_c . However, for 1s4s 3,1 S states it initially decreases with r_c , attains a flat minimum and then increases

r_c	X-or	nly	XC-W	igner	XC-I	ХР	Literature		
	$S_{\mathbf{r}}$	$S_{\mathbf{p}}$	$S_{\mathbf{r}}$	$S_{\mathbf{p}}$	$S_{\mathbf{r}}$	$S_{\mathbf{p}}$	$S_{\mathbf{r}}^{(a)}$	$S_{\mathbf{p}}^{(a)}$	
0.1	-6.2407	12.847	-6.2407	12.8500	-6.2407	12.8500	-	-	
0.2	-4.1701	10.7750	-4.1702	10.7750	-4.1701	10.7750	-	-	
0.3	-2.9628	9.5621	-2.9629	9.5621	-2.9628	9.5621	-2.948	9.394	
0.5	-1.4493	8.0373	-1.4495	8.0373	-1.4493	8.0373	-1.423	7.954	
0.8	-0.06968	6.6413	-0.07027	6.6416	-0.06977	6.6413	-0.032	6.593	
1	0.5781	5.9832	0.5771	5.9838	0.5779	5.9833	0.6209	5.943	
1.2	1.1023	5.4494	1.1007	5.4503	1.1020	5.4495	1.1486	5.414	
1.5	1.7353	4.8034	1.7327	4.8051	1.7347	4.8039	-	-	
1.8	2.2430	4.2848	2.2391	4.2874	2.2421	4.2854	2.2912	4.255	
2	2.5313	3.9904	2.5263	3.9940	2.5300	3.9913	2.5777	3.963	
2.5	3.1253	3.3872	3.1171	3.3939	3.1230	3.3890	3.1633	3.366	
3	3.5883	2.9228	3.5760	2.9337	3.5843	2.9263	3.6133	2.913	
3.5	3.9583	2.5570	3.9409	2.5731	3.9517	2.5629	3.9672	2.563	
4	4.2583	2.2653	4.2350	2.2876	4.2479	2.2750	4.2494	2.29	
5	4.7051	1.8433	4.6675	1.8801	4.6818	1.8652	4.6607	1.908	
7	5.2132	1.3942	5.1425	1.4627	5.1432	1.4570	5.1139	1.522	
8	5.3524	1.2811	5.2657	1.3636	5.2568	1.3649	5.2423	1.423	
10	5.5097	1.1623	5.3958	1.2666	5.3769	1.2755	-	-	
15	5.6180	1.0911	5.4709	1.2180	5.4494	1.2309	-	-	
25	5.6300	1.0852	5.4753	1.2162	5.4507	1.2330	-	-	

TABLE V: $S_{\mathbf{r}}, S_{\mathbf{p}}$ in ground state of confined H⁻. See text for details.

^(a)Ref. [25].

again. However, in the entire range of r_c such energies for all these given states attain both positive as well as negative values.

We have also examined the ratio of correlation energy and respective total energy in Fig. 3 for Wigner (panels (a), (b)) and LYP (panels (c),(d)) functionals for the same set of excited states studied in Fig. 2. Here also panels (a), (c) refer to singlet states and (b), (d) signify triplet states. For each of these states involving either of the functionals, a sudden jump occurs at a characteristic r_c . This jump is not due to the sign change in either of the energies. Because, Wigner correlation energies are always negative, but LYP can be both positive and negative. Thus, for all these states these two energies connected to XC-Wigner changes their domain from negative correlation energy and positive total energy in low r_c to negative correlation energy and negative total energy in free limit. However, for XC-LYP case, same change occurs from positive correlation energy and positive total energy region to negative correlation energy and negative total energy.

			1s2s ³	³ S		1s2p ³ P							
r_c	r _c X-only		XC-W	igner	XC-I	XC-LYP		X-only		XC-Wigner		XC-LYP	
	$S_{\mathbf{r}}$	$S_{\mathbf{p}}$	$S_{\mathbf{r}}$	$S_{\mathbf{p}}$	$S_{\mathbf{r}}$	$S_{\mathbf{p}}$	$S_{\mathbf{r}}$	$S_{\mathbf{p}}$	$S_{\mathbf{r}}$	$S_{\mathbf{p}}$	$S_{\mathbf{r}}$	$S_{\mathbf{p}}$	
0.1	-6.21007	14.1888	-6.21007	14.1888	-6.21007	14.1888	-6.16304	13.0692	-6.16304	13.0711	-6.16304	13.0708	
0.2	-4.13691	12.1115	-4.13691	12.1113	-4.1369	12.1112	-4.08845	10.9927	-4.08846	10.9927	-4.0884	10.9927	
0.3	-2.92690	10.8967	-2.92692	10.8964	-2.9269	10.8977	-2.87704	9.7777	-2.87707	9.7722	-2.8770	9.7774	
0.5	-1.40751	9.3668	-1.40758	9.3655	-1.4075	9.3671	-1.35498	8.2477	-1.35507	8.2474	-1.3549	8.2474	
0.7	-0.41162	8.3593	-0.41177	8.3593	-0.4116	8.3592	-0.35658	7.2412	-0.35680	7.2411	-0.3566	7.2412	
1	0.63727	7.2955	0.63690	7.2956	0.63721	7.2948	0.69568	6.1776	0.6951	6.1779	0.69559	6.1777	
1.2	1.16957	6.7534	1.16902	6.7535	1.1694	6.7527	1.22992	5.6364	1.229152	5.6368	1.2297	5.6365	
1.5	1.81613	6.0918	1.81523	6.0923	1.81598	6.0923	1.87883	4.9779	1.87755	4.9785	1.8785	4.9781	
1.8	2.33915	5.5559	2.33780	5.5565	2.33891	5.5561	2.40340	4.4451	2.40149	4.4462	2.4029	4.4453	
2	2.63865	0.1578	2.63697	5.2493	2.6383	5.2485	2.70343	4.1406	2.70102	4.1421	2.7028	4.1409	
2.5	3.26448	4.6048	3.26181	4.6065	3.2639	4.6051	3.32850	3.5086	3.32455	3.5114	3.3275	3.5092	
3	3.76475	4.0903	3.76088	4.0929	3.76398	4.0907	3.82454	3.0127	3.43221	3.4032	3.8228	3.0139	
5	5.08159	2.7464	5.07112	2.7555	5.0747	2.7515	5.08496	1.8241	5.06728	1.8428	5.0721	1.8357	
6	5.50678	2.3211	5.492351	2.3341	5.4877	2.3350	5.46497	1.5157	5.44087	1.5426	5.4369	1.5381	
8	6.11312	1.7284	6.090808	1.7495	6.0292	1.7884	5.9898	1.1630	5.95727	1.2011	5.9018	1.2115	
10	6.52773	1.3347	6.4987	1.3619	6.3378	1.4698	6.3630	0.9543	6.3269	0.9964	-	-	
15	7.18923	0.7177	7.1486	0.7528	-	-	7.0703	0.5437	6.9781	0.6208	-	-	
25	7.9460	-0.05128	7.8851	0.0932	-	-	7.8138	-0.00327	7.7680	0.04055	-	-	

TABLE VI: $S_{\mathbf{r}}, S_{\mathbf{p}}$ in 1s2s ³S and 1s2p ³P states of confined H⁻. See text for details.

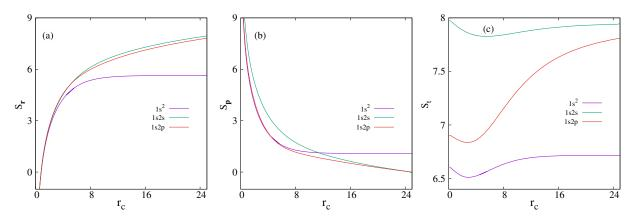


FIG. 4: Variation of $(a)S_r, (b)S_p, (c)S_t$ with change in r_c for H⁻ ion. See text for details.

B. Shannon entropy and Onicescu energy

Now we apply this method to compute S, E in conjugate r and p spaces. This gives a scope to verify and assess the quality of density in such states under hard confinement. Because, they act as descriptor in interpreting various chemical phenomena. Moreover, it will help us to understand the correlation contribution in present endeavor.

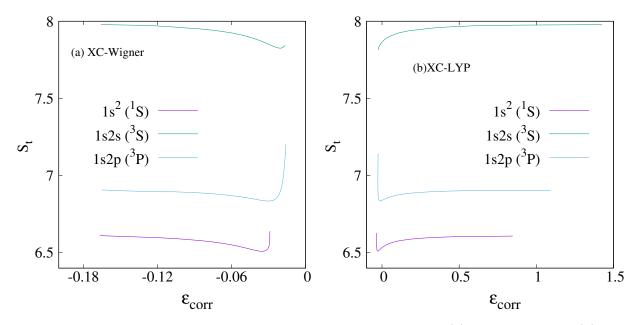


FIG. 5: Variation of S_t with change in correlation energy employing (a) XC-Wigner and (b) XC-LYP functional. See text for details.

Table V tabulates the numerical values of $S_{\mathbf{r}}$ and $S_{\mathbf{p}}$ for H⁻ ion in ground state at certain selected r_c values. In all three occasions (X-only, XC-Wigner, XC-LYP) $S_{\mathbf{r}}$ increases and $S_{\mathbf{p}}$ decreases with growth in r_c . This amplifies the conclusion that, electron density gets compressed with strengthening of confinement effect. At strong confinement zone, both X-only and correlated results in either space become identical. However, with increase in r_c this situation alters indicating the contribution of correlation effect in density. Similar observation was also reported in [58] for He-isoelectronic series involving He, Li⁺ and Be⁺. At $r_c \geq 1$ regime, X-only values of $S_{\mathbf{r}}$ are higher compared to both Wigner and LYP results. However, in *p*-space, a reverse behavior is noticed. X-only values are smaller relative to correlated results. The BLYP [25] $S_{\mathbf{r}}$ and $S_{\mathbf{p}}$ are quoted in last two columns of table. The Wigner and LYP Shannon entropies are in complete correspondence with these cited values. It is evident that, $(S_{\mathbf{r}} + S_{\mathbf{p}})$ always remains greater that its limiting value of $3(1 + \ln \pi)$.

Next, $S_{\mathbf{r}}$, $S_{\mathbf{p}}$ values for 1s2s ³S and 1s2p ³P states are reported in Table VI. The second to seventh columns represent ³S, whereas last six columns indicates ³P. No previous literature is available to match with our results. Analogous to the ground state, here also for either of the states, X-only and correlated entropies are uniform at strong confinement zone and the correlation contribution grows with rise in r_c . Further, at $r_c \geq 1$ region, the X-only results are comparatively higher than those from Wigner and LYP. It has been found that, at low

r_c	X-c	only	XC-V	Vigner	XC-	LYP
	$E_{\mathbf{r}}$	$E_{\mathbf{p}}$	$E_{\mathbf{r}}$	$E_{\mathbf{p}}$	$E_{\mathbf{r}}$	$E_{\mathbf{p}}$
0.1	681.5854	0.000003	681.5874	0.000003	681.5855	0.000003
0.2	86.4424	0.00003	86.4442	0.00003	86.4426	0.00003
0.3	25.9984	0.0001	26.00007	0.0001	25.9985	0.0001
0.5	5.7942	0.0004	5.7956	0.0004	5.7944	0.0004
0.8	1.4880	0.0019	1.4892	0.0019	1.4882	0.0019
1	0.7901	0.0037	0.7911	0.0037	0.7902	0.0037
1.2	0.4751	0.0064	0.4761	0.0064	0.4753	0.0064
1.5	0.2588	0.0122	0.2597	0.0122	0.2590	0.0122
1.8	0.1601	0.0206	0.1610	0.0206	0.1396	0.0240
2	0.1224	0.0278	0.1232	0.0277	0.1226	0.0278
2.5	0.0713	0.0518	0.0721	0.0515	0.0715	0.0517
3	0.0476	0.0847	0.0484	0.0840	0.0479	0.0845
3.5	0.0350	0.1266	0.0358	0.1250	0.0353	0.1260
4	0.0277	0.1766	0.0285	0.1736	0.0281	0.1753
5	0.0202	0.2954	0.0211	0.2872	0.0207	0.2903
7	0.0151	0.5624	0.0162	0.5296	0.0160	0.5277
8	0.0142	0.6862	0.0154	0.6350	0.0153	0.6257
10	0.0135	0.8837	0.0147	0.7898	0.0147	0.7681
15	0.0132	1.1022	0.0145	0.9284	0.0144	0.9017
25	0.0132	1.1445	0.0143	0.9443	0.0145	0.9179

TABLE VII: $E_{\mathbf{r}}, E_{\mathbf{p}}$ in ground state of confined H⁻. See text for details.

to moderate r_c region energies of 1s2s ³S state are larger than 1s2p ³P, and crossing occurs when r_c value lies in between 5 and 6. However, an exactly opposite trend is encountered here in the context of $S_{\mathbf{r}}$. These values for the former state is less than that of the latter, and a crossover happens at $r_c \approx 6$. However, $S_{\mathbf{p}}$ obeys the same pattern as observed in energy. As usual the sum of r- and p-space S is higher than the bound value of 6.43418.

In order to get a better insight about the influence of confinement on entropies, $S_{\mathbf{r}}$, $S_{\mathbf{p}}$, S_t are plotted as function of r_c , in panels (a)–(c) of Fig. 4, for 1s² ¹S, 1s2s ³S, 1s2p ³P states. The correlation effect does not alter the qualitative nature of the graph. Hence, X-only results suffice. As seen, $S_{\mathbf{r}}$ progresses with gain in r_c , while $S_{\mathbf{p}}$ declines. In conformity with Table VI, panel (a) also indicates the crossover between 1s2s ³S, 1s2p ³P states at around $r_c = 6$. However, multiple crossovers between 1s² ¹S, 1s2s ³S; 1s² ¹S, 1s2p ³P are seen at $r_c \approx 6, 11$ respectively in panel (b). S_t in all these three cases, initially decline, then attain a minimum and finally increase.

In one-electron system, S_t is independent of effective nuclear charge Z. However, in a

				0		1			0			
			1s2	$^{\rm s}$ $^{3}{\rm S}$					1s2	1s2p ³ P		
r_c	X-0	only	XC-V	Vigner	XC-	LYP	X-0	only	XC-V	Vigner	XC-	LYP
	$E_{\mathbf{r}}$	$E_{\mathbf{p}}$	$E_{\mathbf{r}}$	$E_{\mathbf{p}}$	$E_{\mathbf{r}}$	$E_{\mathbf{p}}$	$E_{\mathbf{r}}$	$E_{\mathbf{p}}$	$E_{\mathbf{r}}$	$E_{\mathbf{p}}$	$E_{\mathbf{r}}$	$E_{\mathbf{p}}$
0.1	898.6345	$1{ imes}10^{-8}$	898.6358	$1{ imes}10^{-8}$	898.6346	$1{ imes}10^{-8}$	931.7284	$3{ imes}10^{-7}$	931.7299	$3 \ \times 10^{-7}$	931.7285	$3{ imes}10^{-7}$
0.2	114.0409	$1{ imes}10^{-7}$	114.0421	$1{ imes}10^{-7}$	114.0410	$1{ imes}10^{-7}$	117.3172	$2{ imes}10^{-7}$	117.3185	$2{ imes}10^{-7}$	117.3173	$2{ imes}10^{-7}$
0.3	34.3147	3×10^{-7}	34.3158	3×10^{-7}	34.3148	3×10^{-7}	35.0239	$9{ imes}10^{-7}$	35.0251	$9{\times}10^{-7}$	35.0240	$9{ imes}10^{-7}$
0.5	7.6508	$1{\times}10^{-6}$	7.6517	$1{\times}10^{-6}$	7.6509	1×10^{-6}	7.6867	4×10^{-6}	7.6876	$4{\times}10^{-6}$	7.6868	4×10^{-6}
0.7	2.8815	$4{\times}10^{-6}$	2.8823	$4{ imes}10^{-6}$	2.8816	$4{\times}10^{-6}$	2.8497	$12{ imes}10^{-5}$	2.8505	$12{ imes}10^{-5}$	2.8498	$12{ imes}10^{-5}$
1	1.0408	13×10^{-5}	1.0415	13×10^{-5}	1.0409	13×10^{-5}	1.0055	3×10^{-5}	1.0062	3×10^{-5}	1.0056	3×10^{-5}
1.2	0.6244	$2{ imes}10^{-5}$	0.6250	$2{ imes}10^{-5}$	0.6245	$2{ imes}10^{-5}$	0.5941	$6{ imes}10^{-5}$	0.5947	$6{ imes}10^{-5}$	0.5942	$6{ imes}10^{-5}$
1.5	0.3382	$4{ imes}10^{-5}$	0.3388	$4{ imes}10^{-5}$	0.3384	$4{ imes}10^{-5}$	0.3148	0.0116	0.3153	0.0116	0.3149	0.0116
1.8	0.2077	$8{\times}10^{-5}$	0.2082	$8{ imes}10^{-5}$	0.2078	8×10^{-5}	0.1893	0.0198	0.1898	0.0197	0.1894	0.0198
2	0.1578	$1{\times}10^{-4}$	0.1583	$1{\times}10^{-4}$	0.1579	1×10^{-4}	0.1420	0.0268	0.1425	0.0267	0.1421	0.0268
2.5	0.0900	0.0212	0.0905	0.0212	0.0901	0.0212	0.0789	0.0504	0.0794	0.0502	0.0790	0.0503
3	0.0585	0.0365	0.0590	0.0364	0.0586	0.0365	0.0504	0.0832	0.0719	0.0560	0.0506	0.0830
5	0.0215	0.1635	0.0219	0.1630	0.0217	0.1631	0.0199	0.2972	0.0204	0.2924	0.0202	0.2939
6	0.0166	0.2771	0.0170	0.2760	0.0169	0.2741	0.0171	0.4352	0.0177	0.4254	0.0175	0.4248
8	0.0126	0.6312	0.0130	0.6273	0.0132	0.5892	0.0162	0.7373	0.0170	0.7149	0.0166	0.6862
10	0.0112	1.1891	0.0169	1.1789	0.0121	0.9950	0.0166	1.0942	0.0175	1.0592	-	-
15	0.0102	3.7657	0.0108	3.7078	-	-	0.0175	2.5014	0.0184	2.4285	-	-
25	0.0100	16.3659	0.0106	15.7532	-	-	0.0179	9.2563	0.0189	8.9927	-	-

TABLE VIII: $E_{\mathbf{r}}, E_{\mathbf{p}}$ in 1s2s ³S and 1s2p ³P states of confined H⁻. See text for details.

many-electron system, this situation alters and it depends on Z. Previously S_t was employed in explaining the correlation effect in both free and confined conditions [52]. Now, S_t has been plotted as a function of correlation energy in Fig. 5. Panels (a)-(b) represent Wigner and LYP functionals. In the former case, for all these three states, it decays with rise in ϵ_{corr} , then reaches a minimum and then sharply increases thereafter. On the contrary, for LYP functional involving 1s² ¹S, 1s2s ³S states, it sharply decreases to a minimum and then gradually increases with rise in ϵ_{corr} . Further, for 1s2p ³P state, it always rises with ϵ_{corr} .

Now, we are interested to investigate E in the same three representative (1s² ¹S, 1s2s ³S, 1s2p ³P) states of confined H⁻ ion. It generally complements S by showing an opposite behavior. To the best of our knowledge, E for confined H⁻ ion has never been investigated before. Therefore, in future, the present work may offer important guideline in this context.

Next, Table VII provides $E_{\mathbf{r}}$ and $E_{\mathbf{p}}$ for H⁻ ion in ground state at the same r_c values chosen in Table V. X-only (columns 2, 3), Wigner (columns 4, 5) and LYP (columns 6, 7) results are given. $E_{\mathbf{r}}$ progresses and $E_{\mathbf{p}}$ abates with growth in r_c . At $r_c \to 0$ region, X-only and correlated results in both spaces become very similar. Akin to S, with increase in r_c this

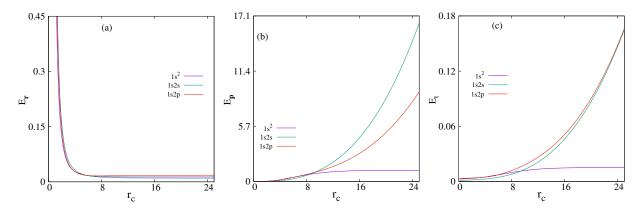


FIG. 6: Variation of (a) $E_{\mathbf{r}}(b)E_{\mathbf{p}}(c)E_t$ with change in r_c for H⁻ ion. See text for details.

situation alters implying the participation of correlation contribution in density. Then $E_{\mathbf{r}}$, $E_{\mathbf{p}}$ for 1s2s ³S and 1s2p ³P states are presented in Table VIII. The arrangement is similar to Table VI. ³S values are given in second to seventh columns, while ³P results are given in last six columns. Similar to the ground state, here also for both states, the X-only and correlated results resemble each other at strong confinement limit. At low to moderate r_c region, $E_{\mathbf{r}}$ values of 1s2s ³S state lie higher than 1s2p ³P state and crossing occurs in between $r_c = 5$ to 6. However, $E_{\mathbf{p}}$ follows a reverse pattern.

Finally, $E_{\mathbf{r}}$, $E_{\mathbf{p}}$, E_t for 1s² ¹S, 1s2s ³S, 1s2p ³P states are plotted as functions of r_c in panels (a)-(c) of Fig. 6 respectively. As usual here also consideration of X-only results are sufficient to illustrate the essential purpose. $E_{\mathbf{r}}$ declines with gain in r_c , while $E_{\mathbf{p}}$ accelerates. As expected, multiple crossings between states takes place but they are not prominent from panel (a). However, panel (b) indicates the crossover between 1s² ¹S, 1s2s ³S and 1s² ¹S, 1s2p ³P. E_t in all these three cases increase with r_c .

IV. FUTURE AND OUTLOOK

An appropriate and effective KS DFT method is presented for calculation of H⁻ ion trapped inside an impenetrable spherical cavity of varying radius. The proposed recipe is computationally achievable and can easily be applied to other atoms in both ground and excited states. Energies are reported for ground and selected singly excited (1s2s ^{3,1}S, 1s2p ^{3,1}P) states of H⁻ ion in wide range of r_c covering strong, moderate and weak confinement regime. Accurate results for a given state can be achieved, provided the exchange contribution is properly taken into account, which, of course, is the key reason behind the general success of this approach. Wigner correlation energies show qualitative similar behavior with the high-quality result of Hylleraas method. The results are generally in good agreement with the available literature. X-only results are very close to HF. A detailed investigation involving the singly excited states has been done to understand the rearrangement of atomic orbitals in strong confinement region.

In order to test the quality of the constructed density, S, E in composite r and p-spaces has been studied for ground and 1s2s ³S, 1s2p ³P states. To the best of our knowledge, this is the first reporting of information entropy in both ground and excited state of confined atoms in very strong confinement ($r_c \leq 0.1$) region. This study reinforces the previous conclusion [58] that, at strong confinement zone, contribution of correlation effect in density is small. In order to increase the correctness and accuracy of the method, better correlation energy functionals are required to be designed and incorporated. In future present method may be extended to other atoms as well. Further, it is encouraging to probe the current procedure for other important realistic confinement scenario (such as encapsulation of an atom in supramolacular cavity). Investigation of multipole polarisability, atomic avoided crossing, hyperpolarisability, influence of electric and magnetic field through dynamical study is highly desirable, some of which may be undertaken later.

V. ACKNOWLEDGEMENT

Financial support from BRNS, India (sanction order: 58/14/03/2019-BRNS/10255) is gratefully acknowledged. SM is obliged to IISER-K for her Senior Research Fellowship. NM thanks CSIR, New Delhi, India, for a Senior Research Associateship (Pool No. 9033A).

- [1] A. Michels, J. de Boer, and A. Bijl. *Physica*, 4:981, 1937.
- [2] A. Sommerfeld and H. Welker. Ann. Phys., 32:56, 1938.
- [3] C. Laughlin and S. I. Chu. J. Phys. A, 42:265004, 2009.
- [4] J. Sabin, E. Brändas, and S. Cruz (Eds.). Adv. Quant. Chem., volume 57 & 58. Academic Press, New York, 2009.
- [5] A. Flores-Riveros, N. Aquino, and H. E. Montgomery Jr. Phys. Lett. A, 374:1246, 2010.
- [6] Y. Yakar, B. Çakir, and A. Özmen. Int. J. Quant. Chem., 111:4139, 2011.

- [7] H. E. Montgomery Jr., and V. I. Pupyshev. Phys. Lett. A, 377:2880, 2013.
- [8] S. Bhattacharyya, J. K. Saha, P. K. Mukherjee, and T. K. Mukherjee. Phys. Scr., 87:065305, 2013.
- K. D. Sen (Ed.). Electronic Structure of Quantum Confined Atoms and Molecules. Springer International Publishing, Switzerland, 2014.
- [10] H. E. Montgomery Jr., and V. I. Pupyshev. Theor. Chem. Acc., 134:1598, 2015.
- [11] J. Saha, S. Bhattacharyya, and T. K. Mukherjee. Int. J. Quant. Chem., 116:1802, 2016.
- [12] F. J. Gálvez, E. Buendía, and A. Sarsa. Int. J. Quant. Chem., 117:e25421, 2017.
- [13] L. G. Jiao, L. R. Zan, Y. Z. Zhang, and Y. K. Ho. Int. J. Quant. Chem., 117:e25375, 2017.
- [14] R. Chandra, B. Dutta, J. K. Saha, S. Bhattacharyya, and T. K. Mukherjee. Int. J. Quant. Chem., 118:e25597, 2018.
- [15] W. Jaskólski. Phys. Rep., 271:1, 1996.
- [16] E. Ley-Koo. Revista Mexicana de Física, 64:326, 2018.
- [17] S. J. Buckman and C. W. Clark. Rev. Mod. Phys., 66:539, 1994.
- [18] T. J. Miller, C. Walsh, and T. A. Field. Chem. Rev., 117:1765, 2017.
- [19] C. L. Wilson, H. E. Montgomery Jr., K. D. Sen, and D. C. Thompson. Phys. Lett. A, 374:4415, 2010.
- [20] B. M. Gimarc. J. Chem. Phys., 47:5110, 1967.
- [21] C. Joslin and S. Goldman. J. Phys. B, 25:1965, 1992.
- [22] C. Le Sech and A. Banerjee. J. Phys. B, 44:105003, 2011.
- [23] A. Flores-Riveros and A. Rodríguez-Contreras. Phys. Lett. A, 372:6175, 2008.
- [24] S. Ting-Yun, B. Cheng-Guang, and L. Bai-Wen. Commun. Theor. Phys., 35:195, 2001.
- [25] K. D. Sen. J. Chem. Phys., 123:074110, 2005.
- [26] T. Sako and G. H. F. Diercksen. J. Phys. B, 36:1681, 2003.
- [27] W.-F. Xie. Commun. Theor. Phys., 47:1111, 2007.
- [28] F. Holka, P. Neogrády, V. Kellö, M. Urban, and G. H. F. Diercksen. Mol. Phys., 103:2747, 2005.
- [29] M. Chołuj, W. Bartkowiak, P. Nacikażek, and K. Strasburger. J. Chem. Phys., 146:194301, 2017.
- [30] R. L. Melingui Melono, C. F. Lukong, and O. Motapon. J. Phys. B, 51:205005, 2018.
- [31] Li. Zhang and P. Winkler. Int. J. Quant. Chem., 60:1643, 1996.

- [32] P. Winkler. Phys. Rev. E, 53:5517, 1996.
- [33] S. Kar and Y. K. Ho. *Phys. Rev. E*, 70:066411, 2004.
- [34] S. Kar and Y K Ho. New J. Phys., 7:141, 2005.
- [35] S. Kar and Y. K. Ho. Piers Online, 3:343, 2007.
- [36] S. Kar and Y. K. Ho. *Phys. Plasmas*, 15:013301, 2008.
- [37] S. Kar and Y. K. Ho. Phys. Lett. A, 372:4253, 2008.
- [38] S. Kar and Y. K. Ho. Phys. Rev. A, 80:062511, 2009.
- [39] S. Kar and Y. K. Ho. Phys. Rev. A, 83:042506, 2011.
- [40] Y. K. Ho and S. Kar. Few-Body Systems, 53:445, 2012.
- [41] S. Kar, H. W. Li, and P. Jiang. Phys. Plasmas, 20:083302, 2013.
- [42] P. Jiang, S. Kar, and Y. Zhou. Phys. Plasmas, 20:012126, 2013.
- [43] L. G. Jiao and Y. K. Ho. J. Quant. Spectrosc. Radiat. Transfer, 144:27, 2014.
- [44] S. Kar, Y.-S. Wang, Y. Wang, and Y. K. Ho. Int. J. Quant. Chem., 118:e25515, 2017.
- [45] S. B. Sears, R. G. Parr, and U. Dinur. Israel J. Chem., 19:165, 1980.
- [46] E. Romera and J. S. Dehesa. J. Chem. Phys., 120:8906, 2004.
- [47] E. Romera, P. Sánchez-Morena, and J. S. Dehesa. Chem. Phys. Lett., 414:468, 2005.
- [48] A. Nagy and S. B. Liu. Phys. Lett. A, 372:1654, 2008.
- [49] L. M. Ghiringhelli, L. Delle, R. A. Mosna, and L. P. Hamilton. J. Math. Chem., 48:78, 2010.
- [50] A. Nagy and E. Romera. Chem. Phys. Lett., 597:139, 2014.
- [51] A. Nagy. Int. J. Quant. Chem., 115:1392, 2014.
- [52] N. L. Guevara, R. P. Sagar, and R. O. Esquivel. J. Chem. Phys., 119:7030, 2003.
- [53] N. L. Guevara, R. P. Sagar, and R. Q. Esquivel. J. Chem. Phys., 122:084101, 2005.
- [54] Ch. C. Moustakidis and S. E. Massen. Phys. Rev. B, 71:045102, 2005.
- [55] N. Mukherjee and A. K. Roy. Int. J. Quant. Chem., 118:e25596, 2018.
- [56] N. Mukherjee and A. K. Roy. Eur. Phys. J. D, 72:118, 2018.
- [57] M.-A. Martínez-Sánchez, R. Vargas, and J. Garza. Quant. Rep., 1:208, 2019.
- [58] S. Majumdar and A. K. Roy. Quant. Rep., 2:189, 2020.
- [59] J.-H. Ou and Y. K. Ho. Atoms, 5:15, 2017.
- [60] J.-H. Ou and Y. K. Ho. Chem. Phys. Lett., 689:116, 2017.
- [61] A. K. Roy, R. Singh, and B. M. Deb. J. Phys. B, 30:4763, 1997.
- [62] A. K. Roy, R. Singh, and B. M. Deb. Int. J. Quant. Chem., 65:317, 1997.

- [63] A. K. Roy and B. M. Deb. Phys. Lett. A, 234:465, 1997.
- [64] A. K. Roy and S. I. Chu. Phys. Rev. A, 65:052508, 2002.
- [65] A. K. Roy. J. Phys. B, 37:4369, 2004.
- [66] A. K. Roy. J. Phys. B., 38:1591, 2005.
- [67] A. K. Roy and A. F. Jalbout. Chem. Phys. Lett., 445:355, 2007.
- [68] V. Sahni and M. Harbola. Int. J. Quant. Chem. Symp., 24:569, 1990.
- [69] V. Sahni, Y. Li, and M. Harbola. Phys. Rev. A, 45:1434, 1992.
- [70] G. Brual and S. M. Rothstein. J. Chem. Phys., 69:1177, 1978.
- [71] C. Lee, Y. Wang, and R. G. Parr. Phys. Rev. B, 37:785, 1988.
- [72] A. K. Roy. Phys. Lett. A, 321:231, 2004.
- [73] A. K. Roy. J. Phys. G, 30:269, 2004.
- [74] A. K. Roy. Pramana-J. Phys., 38:2189, 2005.
- [75] A. K. Roy. Int. J. Quant. Chem., 104:861, 2005.
- [76] K. D. Sen and A. K. Roy. Phys. Lett. A, 357:112, 2006.
- [77] A. K. Roy. Int. J. Quant. Chem., 115:937, 2015.
- [78] A. K. Roy. Int. J. Quant. Chem., 116:953, 2016.
- [79] T.-Y. Si, C.-G. Bao, and B.-W. Li. Commun. Theor. Phys., 35:195, 2001.
- [80] J. L. Marín and S. A. Cruz. J. Phys. B, 25:4365, 1992.
- [81] E. V. Ludeña. J. Chem. Phys., 69:1770, 1978.
- [82] S. Majumdar and A. K. Roy. to be published.