## Random matrices theory elucidates the critical nonequilibrium phenomena

Roberto da Silva

Instituto de Física, Universidade Federal do Rio Grande do Sul, Av. Bento Gonçalves,

9500 - CEP 91501-970, Porto Alegre, Rio Grande do Sul, Brazil

The earlier times of evolution of a magnetic system contain more information than we can imagine. Capturing correlation matrices G of different time evolutions of a simple testbed spin system, as the Ising model, we analyzed the density of eigenvalues of  $G^T G$  for different temperatures. We observe a transition of the shape of the distribution that presents a gap of eigenvalues from critical temperature with a continuous migration to the Marchenko-Pastur law for the paramagnetic phase. We consider the analysis a promising method to be applied in other spin systems to characterize phase transitions. Our approach is different from alternatives in the literature since it uses the magnetization matrix and not the spatial matrix of spins.

Keywords: Random Matrices, Time-dependent Monte Carlo simulations,

**1** - Introduction: The study of the phase transitions and critical [1, 2] phenomena cover a considerable part of the studies in Statistical Physics given its importance that goes beyond the physics of the so-called "natural" phenomena, approaching also the physics on the economy, society, and biological systems [3–5].

Studies about the criticality of a system are intensely concentrated on the equilibrium regime or, particularly for systems without defined Hamiltonian, in its steadystate.

However, many authors have supported dynamic scaling laws for systems far from equilibrium. In this case, they consider the relaxation of systems, initially at an infinite temperature, suddenly placed at critical temperature [6–9], or for nonequilibrium phase transitions of nonequilibrium models, the initial regime out of steadystate [10, 11].

Nevertheless, how important are the earlier times of a spin system's evolution to respond to phase transitions of the systems? Based on this question, we intend to go beyond asking how the spectral properties of statistical mechanics systems can be affected, or more precisely, if the traces of criticality in the earlier times can influence the spectral properties of suitable correlation matrices defined on the systems.

Definitively, the question is fundamental since it explores if the spectral properties can capture nuances that are not only intrinsically linked to the steady-state of such systems.

In this case, what kind of correlation matrices are enjoyable to perform in this study? Fortunately, we will answer these points in this paper, showing a method that allows working with small systems compared with those traditionally used by extrapolating systems to a thermodynamic limit.

Firstly, we know that spectral properties have a vital role in describing and characterizing physical systems from a general point of view. For example, in the context of random matrices, E. Wigner was the first to observe that the distribution of eigenvalues of symmetric/hermitian matrices, under well-behaved random entries [12, 13], could describe the energy spectra of the

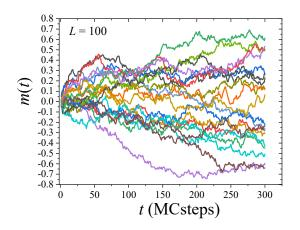


Figure 1. An example of different time evolutions of magnetization used to build the magnetization matrix M.

heavy atomic nucleus.

In an exciting application of random matrices, Stanley and collaborators [14, 15], using the known approach developed by Marcenko and Pastur [16, 17], showed that deviates from the bulk of spectra of random correlation matrices built with financial market assets are related to genuine correlations from Stock Market

Recently, some authors [18] interestingly investigated spectral properties of correlation matrices in nearequilibrium phase transitions. In this case, they studied correlation matrices of the  $N = L^2$  spins of the Ising model in the two-dimensional lattice under  $\tau$  time steps of evolution to evidence the power-law spatial correlations at a phase transition display.

Similarly, [19] explored similar results in the steadystate for the correlation matrix of the asymmetric simple exclusion process. However, we believe that information about phase transitions in spin systems is still more "primitive" than we can imagine. The traces of the phase transition should reflect in properties of random matrices built from time evolutions simulated via MC simulations far from thermalization.

Thus, can we use alternative matrices differently from the ones considered in [18, 19], i.e., considering the critical behavior far from equilibrium? In addition, can we use the spectral properties to determine the critical parameter of the spin model studied?

Our goal in this paper is to show that it is possible. The success of our approach is to use the correct matrix that considers magnetization time series and not a matrix of the individual spins.

Thus, using this matrix that captures the collective character of the system, we show that the density of eigenvalues presents an eigenvalues gap intimately linked to the proximity of the critical system.

One performs that by first building a matrix M that stores a number  $N_{sample}$  of time series with  $N_{MC}$  Monte Carlo (MC) steps. With this in hand, we show that the density of eigenvalues of the correlation magnetization matrix of the Ising model, built from M, presents a minimum strictly at its critical temperature, which corroborates the inflection point of the dispersion of eigenvalues.

In the following, we show how to define the magnetization matrix M for a correct analysis of the spectra for the localization of the critical parameter of the Ising model in the earlier times of evolution. In the sequence, we present our results, followed by some summaries and our conclusions.

2-Marcenko-Pastur's theorem and magnetization matrix: Here we define the main object for our analysis, the magnetization matrix element  $m_{ij}$  that denotes the magnetization of the *j*th time series at the *i*th MC step of a system with  $N = L^d$  spins. For simplicity, we used d = 2 (the minimal dimension to appear phase transition in the simple Ising model) in this work. Here  $i = 1, ..., N_{MC}$ , and  $j = 1, ..., N_{sample}$ . So the magnetization matrix M is  $N_{MC} \times N_{sample}$ . In order to analyze spectral properties, an interesting alternative is to consider not M but the square matrix  $N_{sample} \times N_{sample}$ :

$$G = \frac{1}{N_{MC}} M^T M$$

such that  $G_{ij} = \frac{1}{N_{MC}} \sum_{k=1}^{N_{MC}} m_{ki} m_{kj}$ . At this point, instead of working with  $m_{ij}$ , it is more convenient to take the Matrix  $M^*$ , defining its elements by the standard variables:

$$m_{ij}^{*} = rac{m_{ij} - \langle m_j 
angle}{\sqrt{\left\langle m_j^2 \right\rangle - \left\langle m_j 
ight
angle^2}}$$

where:

$$\left\langle m_{j}^{k}\right\rangle =\frac{1}{N_{MC}}\sum_{i=1}^{N_{MC}}m_{ij}^{k}$$

Thereby:

$$G_{ij}^{*} = \frac{1}{N_{MC}} \sum_{k=1}^{N_{MC}} \frac{m_{ki} - \langle m_i \rangle}{\sqrt{\langle m_i^2 \rangle - \langle m_i \rangle^2}} \frac{m_{kj} - \langle m_j \rangle}{\sqrt{\langle m_j^2 \rangle - \langle m_j \rangle^2}}$$
$$= \frac{\langle m_i m_j \rangle - \langle m_i \rangle \langle m_j \rangle}{\sigma_i \sigma_j}$$

where  $\langle m_i m_j \rangle = \frac{1}{N_{MC}} \sum_{k=1}^{N_{MC}} m_{ki} m_{kj}$  and  $\sigma_i = \sqrt{\langle m_i^2 \rangle - \langle m_i \rangle^2}$ . Analytically, if  $m_{ij}^*$  are uncorrelated random variables, the density of eigenvalues  $\rho(\lambda)$  of the

random variables, the density of eigenvalues  $\rho(\lambda)$  of the matrix  $G = \frac{1}{N_{MC}} M^{*T} M^*$  follows the known Marcenko-Pastur distribution [16], which for our case we write as:

$$\rho(\lambda) = \begin{cases} \frac{N_{MC}}{2\pi N_{sample}} \frac{\sqrt{(\lambda - \lambda_{-})(\lambda_{+} - \lambda)}}{\lambda} & \text{if } \lambda_{-} \leq \lambda \leq \lambda_{+} \\ 0 & \text{otherwise} \end{cases}$$
(1)

where

$$\lambda_{\pm} = 1 + \frac{N_{sample}}{N_{MC}} \pm 2\sqrt{\frac{N_{sample}}{N_{MC}}}$$

Sure, in the case of  $m_{ij}$  is the averaged magnetization, we expect that for  $T >> T_c$  the density of eigenvalues  $\rho^{\exp}(\lambda)$  obtained from computational simulations must follow  $\rho(\lambda)$  in Eq. 1. The question is what happens when  $T \approx T_c$ . Moreover, it would be more interesting if the density  $\rho^{\exp}(\lambda)$ , the one obtained from computer simulations, should be used to obtain the critical parameter of spin models.

**3** - **Results**: We simulated different time evolutions of magnetization of the Ising model. We used L = 100, or  $N = 10^4$  spins in this work, except when explicitly mentioned. Fig. 1 shows 20 different time series simulated at  $T = T_C$  but starting from a random initial condition such that:  $p(\uparrow) = p(\downarrow) = 1/2$   $(T \to \infty)$ .

Thus, for each temperature T, we simulated the Ising model building an ensemble  $N_{run} = 1000$  square matrices  $G^*$ , built from rectangular matrices  $N_{sample} \times N_{MC}$ , with  $N_{sample} = 100$  and  $N_{MC} = 300$ , except when explicitly mentioned. Thus we calculated the density of eigenvalues  $\rho^{\exp}(\lambda)$  for each temperature as shown in Fig. 2.

We can observe that for  $T < T_C$ , a gap of eigenvalues characterizes the density of eigenvalues. This gap occurs until the proximity of  $T_C$ . For  $T = 1.05T_C$  the gap almost disappears, which entirely happens for  $T = 1.10T_C$ . Thus we observe a migration in the density of eigenvalues as Tincreases. The Marchenko-Pastur law 1 (red points) fits the density of eigenvalues for large T as can be observed, for example, for  $T = 6.5 T_C$ .

An essential computational detail is that the density of eigenvalues seems to be similar for the different number of MC steps as observed in Fig. 3 (a) for small systems (b).

Although the density of eigenvalues changes with temperature and the gap after  $T_C$  disappears, we would like

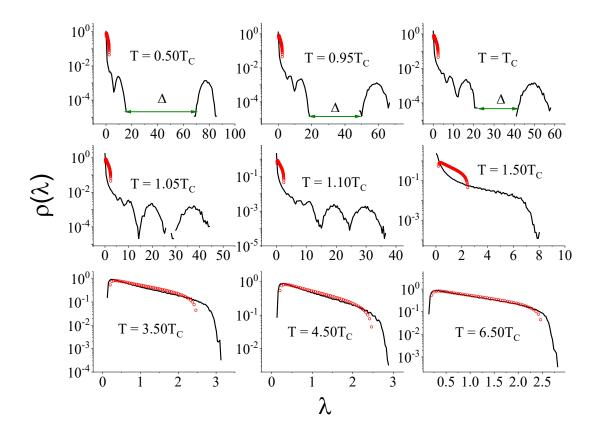


Figure 2. The density of eigenvalues for different temperatures. Gaps of eigenvalues disappear for  $T > T_C$ . One observes Marchenko-Pastur law when T is large enough.

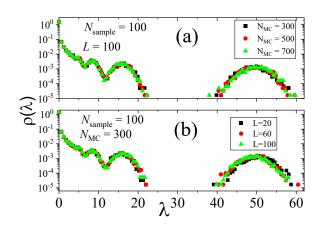


Figure 3. Effects of the size lattice (L) and number of MC steps  $(N_{MC})$ .

to obtain a more precise parameter to localize the criti-

cal temperature of the system quantitatively. A natural choice is to compute the moments of the density of eigenvalues:

$$\left\langle \lambda^{k} \right\rangle = \int_{-\infty}^{\infty} \lambda^{k} \rho_{\exp}(\lambda) d\lambda$$

where observe  $\langle \lambda \rangle$  and  $var(\lambda) = \langle \lambda^2 \rangle - \langle \lambda \rangle^2$  as function of T which is shown in 4 (a) and (b). We observe a notorious minimal value of  $\langle \lambda \rangle$  (Fig. 4 (a) ) exactly at  $T = T_C$ , showing this amount captures the evolution of the density of eigenvalues and the gap of the eigenvalues that appears for  $T \leq T_C$ . This minimal seems to ocurr at  $T = T_C$  independently on  $N_{sample}$ , keeping constant the ratio  $Q = \frac{N_{sample}}{N_{MC}}$ . Fig. 4 (b) shows that at  $T = T_C$ we have a corresponding inflection point.

**4** - **Conclusions**: These results corroborate that the spectrum of correlation matrices built from the time series of magnetization of the Ising model in the earlier times of the evolution can precisely identify the critical temperature of the model. The moments of the density of eigenvalues seem to be suitable amounts to perform that.

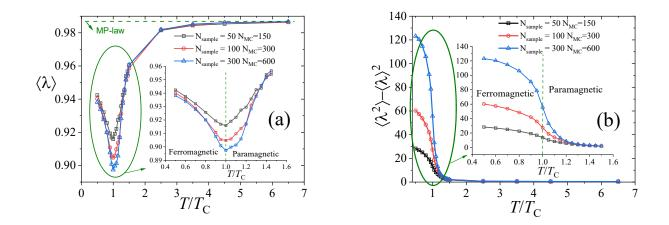


Figure 4. (a) The minimal value of the average eigenvalue corresponds phase transition (b) The inflection point occurs strictly at the critical temperature.

The model is promising, and it deserves an exploration of other spin systems. Acknowledgements R.d.S. thanks CNPq for financial support under Grant No. 311236/2018-9.

- [1] H.E. Stanley, Introduction to Phase Transitions and Critical Phenomena, Oxford University Press, Oxford (1971)
- [2] H. E. Stanley, Rev. Mod. Phys. 71, 358 (1999)
- [3] J. P. Bouchaud, M. Potters, Theory of Financial Risk, Cambridge University Press, Cambridge (2000)
- [4] C. Castellano, S. Fortunato, V. Loreto, Rev. Mod. Phys. 81, 591 (2009)
- [5] W. Sung, Statistical Physics for Biological Matter, Springer (2018)
- [6] H. K. Janssen, B. Schaub, and B. Schmittmann, Z. Phys. B: Condens. Matter 73, 539 (1989)
- [7] H. K. Janssen, K. Oerding, J. Phys. A: Math. Gen. 27, 715 (1994)
- [8] B. Zheng, Int. J. Mod. Phys. B 12, 1419 (1998)
- [9] E. V. Albano, M. A. Bab, G. Baglietto, R. A. Borzi, T. S. Grigera, E. S. Loscar, D. E. Rodriguez, M. L. R. Puzzo, G. P. Saracco, Rep. Prog. Phys. 74, 026501 (2011)
- [10] H. Hinrichsen Adv. Phys. 49, 815-958 (2000)

- [11] J. Marro, R. Dickman, Nonequilibrium Phase Transitions in Lattice Models, Cambridge (1999)
- [12] E.P. Wigner, Ann. Math. 53, 36 (1951)
- [13] M. L. Mehta, Random Matrices, Academic Press, Boston, 1991.
- [14] V. Plerou, P. Gopikrishnan, B. Rosenow, L. N. Amaral,
   H. E. Stanley, Phys. Rev. Lett. 83, 1471 (1999), Physica
   A 287, 374 (2000)
- [15] H.E. Stanley , P. Gopikrishnan, V. Plerou, L.A.N. Amaral, Physica A 287 339 (2000)
- [16] V. A. Marcenko, L. A. Pastur, Math. USSR Sb. 1 457 (1967)
- [17] A.M. Sengupta, P.P. Mitra, Phys. Rev. E 60 3389 (1999)
- [18] T. Vinayak, T. Prosen, B. Buca, T. H. Seligman, EPL 108, 20006 (2014)
- [19] S. Biswas, F. Leyvraz, P.M. Castillero, T.H. Seligman, Sci. Rep. 7 40506 (2017)