LIMIT CONSISTENCY OF LATTICE BOLTZMANN EQUATIONS

A PREPRINT

 Stephan Simonis*
 Institute for Applied and Numerical Mathematics Karlsruhe Institute of Technology 76131 Karlsruhe, Germany stephan.simonis@kit.edu Mathias J. Krause Lattice Boltzmann Research Group Karlsruhe Institute of Technology 76131 Karlsruhe, Germany

December 21, 2023

ABSTRACT

We establish the notion of limit consistency as a modular part in proving the consistency of lattice Boltzmann equations (LBEs) with respect to a given partial differential equation (PDE) system. The incompressible Navier–Stokes equations (NSE) are used as paragon. Based upon the hydrodynamic limit of the Bhatnagar–Gross–Krook (BGK) Boltzmann equation towards the NSE, we provide a successive discretization by nesting conventional Taylor expansions and finite differences. We track the discretization state of the domain for the particle distribution functions and measure truncation errors at all levels within the derivation procedure. Via parametrizing equations and proving the limit consistency of the respective families of equations, we retain the path towards the targeted PDE at each step of discretization, i.e. for the discrete velocity BGK Boltzmann equations and the space-time discretized LBEs. As a direct result, we unfold the discretization technique of lattice Boltzmann methods as chaining finite differences and provide a generic top-down derivation of the numerical scheme which upholds the continuous limit.

Keywords lattice Boltzmann methods · consistency · Navier-Stokes equations

2020 Mathematics Subject Classification 65M12, 35Q20, 35Q30, 76D05

1 Introduction

Due to the interlacing of discretization and relaxation, the lattice Boltzmann method (LBM) renders distinct advantages in terms of parallelizability [30, 55]. Primarily out of this reason, meanwhile the LBM has become an established alternative to conventional approximation tools for the incompressible Navier-Stokes equations (NSE) [34] where optimized scalability to high performance computers (HPC) is crucial. As such, LBM has been used with various extensions for applicative scenarios [12, 21, 31, 32, 39, 46], such as transient computer simulations of turbulent fluid flow with the help of assistive numerical diffusion [20, 48] or large eddy simulation in space [51] and in time [49]. Nonetheless, the LBM's relaxation principle does come at the price of inducing a bottom-up method, which stands in contrast to conventional top-down discretization techniques such as finite difference methods. This intrinsic feature complicates the rigorous numerical analysis of LBM. Although several contributions towards this aim exist (see for example [2, 13–15, 22, 25–27, 33, 53] and recently [38, 54]), limitations to specific target equations or LBM formulations persist and thus, to the knowledge of the authors, no generic theory has been established. In addition, non-predictable stability and thus convergence limitations for multi-relaxation-time LBM have been indicated by exploratory computing [48] with the help of the highly parallel C++ data structure OpenLB [31]. As a first step towards an analytical toolbox which is both, rigorous and modular, the recent works [47, 50] shift the perspective on LBM from being exclusively suited for computational fluid dynamics towards a standalone numerical method for approximating partial differential equations (PDE) in general. Therein, the authors propose an inverse path from the target

^{*}Corresponding author

PDE towards top-down constructed moment systems with generalized Maxwellians which partly form the basis of LBM. Here, we continue this path by top-down discretization on condition of limit preservation.

To that end, the present work establishes the abstract concept of limit consistency for the purpose of proving that the LBM-discretization retains an *a priori* given continuous limit. In particular, we recall and elaborate the initial idea of Krause [30], where the classical consistency notion is modulated to analyze truncation errors with respect to families of equations. Based upon the proven diffusive limit [44] of the parametrized Bhatnagar–Gross–Krook Boltzmann equation (BGKBE) towards the NSE, we provide a successive discretization by nesting conventional Taylor expansions and finite differences. We measure truncation errors at all levels within the derivation procedure, via keeping track of the discretization state of the domain for the particle distribution functions. Parametrizing the equations and proving the limit consistency of the respective families, we uphold the path towards the targeted PDE at each step of discretization, i.e. for the discretization technique of lattice Boltzmann methods as chaining finite differences and provide a generic top-down derivation of the numerical scheme. Validating our approach, the finite difference interpretation of LBM matches the previous [24] and current rigorous observations [5, 6] in the literature. Notably, the presented approach has been applied successfully to derive limit consistent LBMs for advection–diffusion equations and homogenized Navier–Stokes equations [45].

The rest of this paper is structured as follows. In Section 2, we introduce the continuous equations on mesoscopic and macroscopic levels, and recall the formality of the passage from one to the other. In Section 3, the notion of limit consistency is defined. Consequently, we discretize the mesoscopic equations and prove that the diffusive limit is consistently upheld in each level of discretization. Section 4 summarizes and assesses the presented results and suggests future studies.

2 Continuous mathematical models

2.1 Targeted partial differential equation system

We aim to approximate the *d*-dimensional incompressible Navier–Stokes equations (NSE) as an initial value problem (IVP)

$$\begin{cases} \boldsymbol{\nabla} \cdot \boldsymbol{u} = 0 & \text{in } I \times \Omega, \\ \partial_t \boldsymbol{u} + \frac{1}{\rho} \boldsymbol{\nabla} p + \boldsymbol{\nabla} \cdot (\boldsymbol{u} \otimes \boldsymbol{u}) - \nu \boldsymbol{\Delta} \boldsymbol{u} = \boldsymbol{F} & \text{in } I \times \Omega, \\ \boldsymbol{u} \left(0, \cdot \right) = \boldsymbol{u}_0 & \text{in } \Omega, \end{cases}$$
(1)

where the spatial domain $\Omega \subseteq \mathbb{R}^d$ is periodically embedded in reals, $I \subseteq \mathbb{R}_{\geq 0}$ denotes the time interval, and $(t, x) \in I \times \Omega$. Further, $u: I \times \Omega \to \mathbb{R}^3$ is the velocity field with a smooth initial value $u_0, p: I \times \Omega \to \mathbb{R}$ is the scalar pressure, $\nu > 0$ prescribes a given viscosity, $\rho: I \times \Omega \to \mathbb{R}$ is an assumingly constant density, and $F: I \times \Omega \to \mathbb{R}^d$ denotes a given force field. Unless stated otherwise, ∇ is the gradient operator and Δ the Laplace operator, respectively in space, and partial derivatives with respect to \cdot are abbreviated with $\partial_{\cdot} := \partial/(\partial_{\cdot})$.

2.2 Kinetic equation system

To render this work self-standing, we first recall the results of Krause [30] and Saint-Raymond [44] at the continuous level and proceed in Section 3 with the successive discretization down to the LBE. At all discretization levels, we reassure that the continuous limiting system (1) is sustained up to the desired order of magnitude in the parameter h > 0 which is to be affiliated with the discretization.

Let the domain $\Omega \subseteq \mathbb{R}^d$, with dimension d = 3 unless stated otherwise, frame a large number of particles interacting through the compound of a rarefield gas. Equalizing the mass $m \in \mathbb{R}_{>0}$, the particles are interpreted as molecules.

Definition 1. The state of a one-particle system is assumed to depend on position $x \in \Omega$ and velocity $v \in \Xi$ at time $t \in I = [t_0, t_1] \subseteq \mathbb{R}$ with $t_1 > t_0 > 0$, where $\Omega \subseteq \mathbb{R}^d$ denotes the positional space, $\Xi = \mathbb{R}^d$ is the velocity space, $\mathfrak{P} \coloneqq \Omega \times \Xi$ is the phase space, and the crossing $\mathfrak{R} \coloneqq I \times \Omega \times \Xi$ defines the time-phase tuple. The probability density function

$$f: \mathfrak{R} \to \mathbb{R}_{>0}, (t, \boldsymbol{x}, \boldsymbol{v}) \mapsto f(t, \boldsymbol{x}, \boldsymbol{v})$$
(2)

tracks the dynamics of the particle distribution and hence defines the state of the system. The thus evoked evolution of probability density is reigned by the Boltzmann equation (BE)

$$\left(\partial_t + \boldsymbol{v} \cdot \boldsymbol{\nabla}_{\boldsymbol{x}} + \frac{\boldsymbol{F}}{m} \cdot \boldsymbol{\nabla}_{\boldsymbol{v}}\right) f = J(f, f),\tag{3}$$

where $f(0, \cdot, \cdot) = f_0$ supplements a suitable initial condition. The operator

$$J(f,f) = \int_{\mathbb{R}^3} \int_{S^2} |\boldsymbol{v} - \boldsymbol{w}| \left[f(t, \boldsymbol{x}, \boldsymbol{v}') f(t, \boldsymbol{x}, \boldsymbol{w}') - f(t, \boldsymbol{x}, \boldsymbol{v}) f(t, \boldsymbol{x}, \boldsymbol{w}) \right] d\boldsymbol{N} d\boldsymbol{w}$$
(4)

models the collision, where dN is the normalized surface integral with the unit vector $N \in S^2$ and $(v', w')^{T} = T_N (v, w)^{T}$ result from the transformation T_N that models hard sphere collision [1].

The following quantities are moments of f created through integration over velocity.

Definition 2. Let f be given in the sense of (2). Then we define the moments

$$n_f: \begin{cases} I \times \Omega \to \mathbb{R}_{>0}, \\ (t, \boldsymbol{x}) \mapsto n_f(t, \boldsymbol{x}) \coloneqq \int_{\mathbb{R}^d} f(t, \boldsymbol{x}, v) \, \mathrm{d}\boldsymbol{v}, \end{cases}$$
(5)

$$\rho_f \colon \begin{cases} I \times \Omega \to \mathbb{R}_{>0}, \\ (t, \boldsymbol{x}) \mapsto \rho_f(t, \boldsymbol{x}) \coloneqq mn_f(t, \boldsymbol{x}), \end{cases}$$
(6)

$$\boldsymbol{u}_{f} \colon \begin{cases} I \times \Omega \to \mathbb{R}^{d}, \\ (t, \boldsymbol{x}) \mapsto u_{f}(t, \boldsymbol{x}) \coloneqq \frac{1}{n_{f}(t, \boldsymbol{x})} \int_{\mathbb{R}^{d}} \boldsymbol{v} f(t, \boldsymbol{x}, \boldsymbol{v}) \, \mathrm{d}\boldsymbol{v}, \end{cases}$$
(7)

$$\mathbf{P}_{f} \colon \begin{cases} I \times \Omega \to \mathbb{R}^{d \times d}, \\ (t, \boldsymbol{x}) \mapsto \mathbf{P}_{f}(t, \boldsymbol{x}) \coloneqq m \int_{\mathbb{R}^{d}} \left[\boldsymbol{v} - \boldsymbol{u}_{f}(t, \boldsymbol{x}) \right] \otimes \left[\boldsymbol{v} - \boldsymbol{u}_{f}(t, \boldsymbol{x}) \right] f(t, \boldsymbol{x}, \boldsymbol{v}) \, \mathrm{d}\boldsymbol{v}, \end{cases}$$
(8)

$$p_{f} \colon \begin{cases} I \times \Omega \to \mathbb{R}_{>0}, \\ (t, \boldsymbol{x}) \mapsto p_{f}(t, \boldsymbol{x}) \coloneqq \frac{1}{d} \sum_{i=1}^{d} (\mathbf{P}_{f})_{i,i}(t, \boldsymbol{x}), \end{cases}$$
(9)

respectively as particle density, mass density, velocity, stress tensor, and pressure. Here and in the following, the moments of f are indexed correspondingly with \cdot_f .

Notably, the absolute temperature T is determined implicitly by an ideal gas assumption

$$p_f = n_f RT,\tag{10}$$

where R > 0 is the universal gas constant. To a dedicated order of magnitude in characteristic scales, the above moments approximate the macroscopic quantities conserved by the incompressible NSE [17]. Equilibrium states f^{eq} such that

$$J(f^{\rm eq}, f^{\rm eq}) = 0 \quad \text{in } I \times \Omega, \tag{11}$$

exist [17]. Via the gas constant $R = k_B/m \in \mathbb{R}_{>0}$ (where k_B is the Boltzmann constant, and m is the particle mass), and $T \in \mathbb{R}_{>0}$, n_f and u_f , the equilibrium state is found to be of Maxwellian form

$$f^{\text{eq}}(t, \boldsymbol{x}, \boldsymbol{v}) \colon \mathfrak{R} \to \mathbb{R}, (t, \boldsymbol{x}, \boldsymbol{v}) \mapsto \frac{n_f(t, \boldsymbol{x})}{(2\pi RT)^{\frac{d}{2}}} \exp\left(-\frac{[\boldsymbol{v} - \boldsymbol{u}_f(t, \boldsymbol{x})]^2}{2RT}\right).$$
(12)

Remark 1. We identify f^{eq}/n_f as *d*-dimensional normal distribution for $v \in \mathbb{R}^d$ with expectation u_f and covariance RTI_d . In this regard, the arguments of f^{eq} regularly appear in terms of moments $f^{eq}(n_f, u_f, T)$ (e.g. [22, 27, 30, 33]).

From $f^{\rm eq}/n_f$ being a density function, we find

$$\rho_{f^{\text{eq}}} \stackrel{(6)}{=} m \int_{\mathbb{R}^d} f^{\text{eq}}(t, \boldsymbol{x}, \boldsymbol{v}) \, \mathrm{d}\boldsymbol{v} = mn_f = \rho_f.$$
(13)

Thus

$$\boldsymbol{u}_{f^{\text{eq}}} \stackrel{(7)}{=} \frac{1}{n_{f^{\text{eq}}}} \int_{\mathbb{R}^d} \boldsymbol{v} f^{\text{eq}}(t, \boldsymbol{x}, \boldsymbol{v}) \, \mathrm{d}\boldsymbol{v} = \boldsymbol{u}_f.$$
(14)

The covariance matrix of $f^{\rm eq}/n_f$ for a perfect gas (10), verifies the conservation of pressure

$$p_{f^{eq}} \stackrel{(9)}{=} \frac{1}{d} m \int_{\mathbb{R}^d} (\boldsymbol{v} - \boldsymbol{u}_{f^{eq}})^2 f^{eq}(t, \boldsymbol{x}, \boldsymbol{v}) \, \mathrm{d}\boldsymbol{v}$$

$$= \frac{1}{d} m \int_{\mathbb{R}^d} (\boldsymbol{v} - \boldsymbol{u}_f)^2 f^{eq}(t, \boldsymbol{x}, \boldsymbol{v}) \, \mathrm{d}\boldsymbol{v}$$

$$= \frac{1}{d} m n_f \sum_{i=1}^d RT$$

$$= p_f.$$
(15)

Definition 3. According to Bhatnagar, Gross and Krook (BGK) [7] we can simplify the collision operator J in (3) to

$$Q(f) \coloneqq -\frac{1}{\tau} (f - M_f^{\text{eq}}) \quad \text{in } \mathfrak{R},$$
(16)

where τ denotes the relaxation time between collisions, and $M_f^{\text{eq}} \coloneqq f^{\text{eq}}(t, \boldsymbol{x}, \boldsymbol{v})$ is a formal particular Maxwellian determined by the zeroth and first order moments of f, n_f and \boldsymbol{u}_f , respectively.

Remark 2. The conservation of both, ρ_f and u_f , respectively (13) and (14), is upheld, since $\ln(M_f^{eq})$ is a collision invariant of Q (cf. [30, Theorem 1.5]).

Definition 4. With Q from (16) implanted in (3), the BGK Boltzmann equation (BGKBE) reads

$$\underbrace{\left(\partial_t + \boldsymbol{v} \cdot \boldsymbol{\nabla}_{\boldsymbol{x}} + \frac{\boldsymbol{F}}{m} \cdot \boldsymbol{\nabla}_{\boldsymbol{x}}\right)}_{=: \frac{D}{Dt}} \boldsymbol{f} = Q(\boldsymbol{f}) \quad \text{in } \mathfrak{R},$$
(17)

where D/(Dt) is referred to as material derivative, and $f(0, \cdot, \cdot) = f_0$ sets a suitable initial condition.

Here and below, the variable f is renamed to obey (17) instead of (3).

Remark 3. The global existence of solutions to the BGKBE (17) has been rigorously proven in [41]. Weighted L^{∞} bounds and uniqueness have later been established on bounded domains [42] and in \mathbb{R}^d [40].

2.3 Diffusive limit

We connect the BGKBE (17) to the NSE (1) via diffusive limiting. To this end, a formal verification of the continuum balance equations (1) for the moments ρ_f and u_f in Definition 2 is conducted. Parts of the following derivation are taken from [30]. The limiting is done in three steps. As suggested in [45], we stress that neither the derivation, nor the references follow the aim of completeness, but rather are meant to illustrate the scale-bridging from the BGKBE toward the incompressible NSE only. The limiting is done in three steps (see e.g. [30]).

2.3.1 Step 1: Mass conservation and momentum balance

Let f^* be a solution to the BGKBE (17). Multiplying $m \times (17)$ and integrating over $\Xi = \mathbb{R}^d$ yields

$$\partial_t \rho_{f^\star} + \nabla_{\boldsymbol{x}} \cdot (\rho_{f^\star} \boldsymbol{u}_{f^\star}) + \int_{\mathbb{R}^d} \boldsymbol{F} \cdot \nabla_{\boldsymbol{v}} f^\star \, \mathrm{d}\boldsymbol{v} = -\frac{1}{\tau} \underbrace{\left(\rho_{f^\star} - \rho_{M_{f^\star}^{\mathrm{eq}}}\right)}_{=0} \tag{18}$$

$$\iff \partial_t \rho_{f^\star} + \boldsymbol{\nabla}_{\boldsymbol{x}} \cdot (\rho_{f^\star} \boldsymbol{u}_{f^\star}) = 0 \quad \text{in } I \times \Omega, \tag{19}$$

where the force term nulls out (cf. [30, Corollary 5.2] with g = 1 and a = F in the respective notation). Dividing by the constant ρ_{f^*} , the conservation of mass in the NSE is verified. To balance momentum, we integrate $mv \times (17)$ over $\Xi = \mathbb{R}^d$ and obtain that

$$\partial_t \left(\rho_{f^*} \boldsymbol{u}_{f^*} \right) + \boldsymbol{\nabla}_{\boldsymbol{x}} \cdot \mathbf{P}_{f^*} + \left(\rho_{f^*} \boldsymbol{u}_{f^*} \cdot \boldsymbol{\nabla}_{\boldsymbol{x}} \right) \boldsymbol{u}_{f^*} + \boldsymbol{F} = 0 \quad \text{in } I \times \Omega.$$
(20)

The derivation of (20) closely follows a standard procedure documented for example in [30, Subsection 1.3.1]. Finally, via $(20)/\rho_{f^*}$ a balance law of momentum in conservative form is recovered. Thus, when suitably defining and simplifying \mathbf{P}_{f^*} according to the assumption of incompressible Newtonian flow, the incompressible NSE appears as the diffusive limiting system.

2.3.2 Step 2: Incompressible limit

The incompressible limit regime of the BGKBE (17) is obtained via aligning parameters to the diffusion terms (see e.g. [30]). Let l_f be the mean free path, \bar{c} the mean absolute thermal velocity, and $\nu > 0$ a kinematic viscosity. Assuming that a characteristic length L and a characteristic velocity U are given, we define the Knudsen number, the Mach number and the Reynolds number, respectively

$$Kn \coloneqq \frac{l_{\rm f}}{L},\tag{21}$$

$$Ma := \frac{U}{c_{\rm s}},\tag{22}$$

$$Re := \frac{UL}{\nu}.$$
(23)

These non-dimensional numbers relate as

$$Re = \frac{l_{\rm f}c_{\rm s}}{\nu}\frac{Ma}{Kn} = \sqrt{\frac{24}{\pi}}\frac{Ma}{Kn},\tag{24}$$

via defining $\nu \coloneqq \pi \overline{c}l_f/8$ and the isothermal speed of sound $c_s \coloneqq \sqrt{3RT}$ (see also [44] and references therein). **Definition 5.** To link the mesoscopic distributions with the macroscopic continuum we inversely substitute c_s with an artificial parameter $\epsilon \in \mathbb{R}_{>0}$ through

$$c_{\rm s} \leftarrow \frac{1}{\epsilon}.$$
 (25)

Here, and in the following the symbol \leftrightarrow denotes the assignment operator.

In the limit $\epsilon \searrow 0$, the incompressible continuum is reached, since Kn and Ma tend to zero while Re remains constant [44]. Based on that, we assign

$$\overline{c} = \sqrt{\frac{8k_{\rm B}T}{m\pi}} \leftrightarrow \sqrt{\frac{8}{3\pi}} \frac{1}{\epsilon}.$$
(26)

Further,

$$l_{\rm f} \leftarrow \sqrt{\frac{24}{\pi}} \nu \epsilon \tag{27}$$

and (26) unfold the relaxation time

$$\tau = \frac{l_{\rm f}}{\overline{c}} \leftrightarrow 3\nu\epsilon^2. \tag{28}$$

Definition 6. Consequently, we define the ϵ -parametrized BGKBE (17) as

$$\frac{\mathrm{D}}{\mathrm{D}t}f = -\frac{1}{3\nu\epsilon^2}\left(f - M_f^{\mathrm{eq}}\right) \quad \text{in }\mathfrak{R},\tag{29}$$

where the ϵ -parametrized Maxwellian distribution evaluated at (n_f, u_f) is

$$M_f^{\rm eq} = \frac{n_f \epsilon^d}{\left(\frac{2}{3}\pi\right)^{\frac{d}{2}}} \exp\left(-\frac{3}{2} \left(\boldsymbol{v}\epsilon - \boldsymbol{u}_f \epsilon\right)^2\right) \quad \text{in } \mathfrak{R}.$$
(30)

The BGKBE (29) transforms to

$$f = M_f^{\rm eq} - 3\nu\epsilon^2 \frac{\rm D}{{\rm D}t} f \quad \text{in } \mathfrak{R}.$$
(31)

Repeating (D/(Dt))(31) gives

$$\frac{\mathrm{D}}{\mathrm{D}t}f = \frac{\mathrm{D}}{\mathrm{D}t}M_f^{\mathrm{eq}} - 3\nu\epsilon^2 \left(\frac{\mathrm{D}}{\mathrm{D}t}\right)^2 f \quad \text{in }\mathfrak{R}.$$
(32)

The expression (32) substitutes (D/(Dt))f in (31). Thus

$$f = M_f^{\rm eq} - 3\nu\epsilon^2 \frac{\mathrm{D}}{\mathrm{D}t} M_f^{\rm eq} + \left(3\nu\epsilon^2 \frac{\mathrm{D}}{\mathrm{D}t}\right)^2 f \quad \text{in }\mathfrak{R}.$$
(33)

Subsequent repetition produces higher order terms and substitutions. The appearing power series in ϵ around t reads

$$f = \sum_{i=0}^{\infty} \left(-3\nu\epsilon^2 \frac{\mathrm{D}}{\mathrm{D}t} \right)^i M_f^{\mathrm{eq}} \quad \text{in } \mathfrak{R}.$$
(34)

Remark 4. Up to lower order, equation (34) can also be obtained via Maxwell iteration [56] and references therein. The derivation in [56] is however based on an initial Taylor expansion of the material derivative, whereas the present formulation starts with repeated application of the material derivative. Further, similarities to classical Chapman–Enskog expansion (see e.g. [55] and references therein) are present. Comparisons of several expansion techniques for a discretized model based on the BGKBE can be found for example in [11].

2.3.3 Step 3: Newton's hypothesis

For a solution f^* of (17) the remaining stress tensor \mathbf{P}_{f^*} in (20) has to fulfill Newton's hypothesis

$$\mathbf{P}_{f^{\star}} \stackrel{!}{=} -p_{f^{\star}} \mathbf{I}_{d} + 2\nu\rho \mathbf{D}_{f^{\star}} + \mathcal{O}\left(\epsilon^{b}\right) \quad \text{in } I \times \Omega$$
(35)

up to order b > 0, where the rate of strain is denoted by

$$\mathbf{D}_{f} = \frac{1}{2} \left[\boldsymbol{\nabla}_{\boldsymbol{x}} \boldsymbol{u}_{f} + \left(\boldsymbol{\nabla}_{\boldsymbol{x}} \boldsymbol{u}_{f} \right)^{\mathrm{T}} \right].$$
(36)

Proposition 1. With a cutoff at order b = 2 we formally obtain

$$\mathbf{P} = p\mathbf{I}_d - 2\nu\rho\mathbf{D}.\tag{37}$$

Proof. Equation (34), provides an ansatz

$$f^{\star} = M_{f^{\star}}^{\mathrm{eq}} - 3\nu\epsilon^2 \frac{\mathrm{D}}{\mathrm{D}t} M_{f^{\star}}^{\mathrm{eq}} \quad \text{in } \mathfrak{R}.$$
(38)

Due to the assumption that for $\epsilon \searrow 0$ higher order terms become sufficiently small, the order b is large enough. To validate (35), the stress tensor is computed by its definition (8). Unless stated otherwise, f-indices at moments are omitted below. First, the material derivative and (18) is used to obtain

$$\frac{\mathbf{D}}{\mathbf{D}t}M_{f}^{\mathrm{eq}} = \left(\frac{1}{\rho}\frac{\mathbf{D}}{\mathbf{D}t}\rho + 3\epsilon^{2}\boldsymbol{c}\cdot\frac{\mathbf{D}}{\mathbf{D}t}\boldsymbol{u} - \frac{3\epsilon^{2}}{m}\boldsymbol{c}\cdot\boldsymbol{F}\right)M_{f}^{\mathrm{eq}}$$

$$= \left[\frac{1}{\rho}\left(\partial_{t} + \boldsymbol{v}\cdot\boldsymbol{\nabla}_{\boldsymbol{x}}\right)\rho + 3\epsilon^{2}\boldsymbol{c}\cdot\left(\partial_{t} + \boldsymbol{v}\cdot\boldsymbol{\nabla}_{\boldsymbol{x}}\right)\boldsymbol{u} - \frac{3\epsilon^{2}}{m}\boldsymbol{c}\cdot\boldsymbol{F}\right]M_{f}^{\mathrm{eq}}$$

$$= \left[\frac{1}{\rho}\left(-\boldsymbol{u}\cdot\boldsymbol{\nabla}_{\boldsymbol{x}}\rho - \rho\boldsymbol{\nabla}_{\boldsymbol{x}}\cdot\boldsymbol{u} + \boldsymbol{v}\cdot\boldsymbol{\nabla}_{\boldsymbol{x}}\rho\right) + 3\epsilon^{2}\boldsymbol{c}\cdot\left(\partial_{t} + \boldsymbol{v}\cdot\boldsymbol{\nabla}_{\boldsymbol{x}}\right)\boldsymbol{u} - \frac{3\epsilon^{2}}{m}\boldsymbol{c}\cdot\boldsymbol{F}\right]M_{f}^{\mathrm{eq}}$$

$$= \left[-\underbrace{\boldsymbol{\nabla}_{\boldsymbol{x}}\cdot\boldsymbol{u}}_{=:a_{f}} + \underbrace{\boldsymbol{c}}_{=:c_{f}}\cdot\boldsymbol{\nabla}_{\boldsymbol{x}}\rho + \underbrace{3\epsilon^{2}\boldsymbol{c}\cdot\partial_{t}\boldsymbol{u}}_{=:c_{f}} + \underbrace{3\epsilon^{2}\boldsymbol{c}\cdot\left(\boldsymbol{v}\cdot\boldsymbol{\nabla}_{\boldsymbol{x}}\right)\boldsymbol{u}}_{=:d_{f}} - \underbrace{\frac{3\epsilon^{2}\boldsymbol{c}}{m}\boldsymbol{c}\cdot\boldsymbol{F}}_{=:e_{f}}\right]M_{f}^{\mathrm{eq}}$$
(39)

in R, where

$$\boldsymbol{c} \coloneqq \boldsymbol{v} - \boldsymbol{u} \tag{40}$$

defines the relative velocity. Plugging the derivative (39) into (38) gives

$$f = M_f^{\rm eq} \left[1 - 3\epsilon^2 \nu \left(-a_f + b_f + c_f + d_f + e_f \right) \right] \quad \text{in } \mathfrak{R}.$$
(41)

Second, the velocity integrals of terms a_f, b_f, \ldots, e_f are individually evaluated. We use the symmetry of M_f^{eq} and that M_f^{eq}/n is a normal distribution with covariance $1/(3\epsilon^2)\mathbf{I}_d$. In $I \times \Omega$ and for any $i, j, k, l \in \{1, 2, ..., d\}$ holds

$$m \int_{\mathbb{R}^d} c_i c_j M_f^{\text{eq}} \, \mathrm{d}\boldsymbol{v} = \frac{\rho}{3\epsilon^2} \delta_{ij},\tag{42}$$

$$m \int_{\mathbb{R}^d} c_i c_j c_k M_f^{\text{eq}} \, \mathrm{d}\boldsymbol{v} = 0, \tag{43}$$

$$m \int_{\mathbb{R}^d} c_i c_j c_k v_l M_f^{\text{eq}} \, \mathrm{d}\boldsymbol{v} = \frac{\rho}{9\epsilon^4} \left(\delta_{ij} \delta_{kl} + \delta_{ik} \delta_{jl} + \delta_{il} \delta_{jk} \right).$$
(44)

Hence, we obtain

$$m \int_{\mathbb{R}^d} c_i c_j a_f M_f^{\text{eq}} \, \mathrm{d}\boldsymbol{v} = \left(m \int_{\mathbb{R}^d} c_i c_j M_f^{\text{eq}} \, \mathrm{d}\boldsymbol{v} \right) \partial_{x_k} u_k \stackrel{(42)}{=} \frac{\rho}{3\epsilon^2} \partial_{x_k} \boldsymbol{u}_k, \tag{45}$$

$$m \int_{\mathbb{R}^d} c_i c_j b_f M_f^{\text{eq}} \, \mathrm{d}\boldsymbol{v} = \left(m \int_{\mathbb{R}^d} c_i c_j c_k M_f^{\text{eq}} \, \mathrm{d}\boldsymbol{v} \right) \frac{1}{\rho} \partial_{x_k} \rho \stackrel{(43)}{=} 0, \tag{46}$$

$$m \int_{\mathbb{R}^d} c_i c_j c_f M_f^{\text{eq}} \, \mathrm{d}\boldsymbol{v} = \left(m \int_{\mathbb{R}^d} c_i c_j c_k M_f^{\text{eq}} \, \mathrm{d}\boldsymbol{v} \right) 3\epsilon^2 \partial_t u_k \stackrel{(43)}{=} 0, \tag{47}$$

$$m \int_{\mathbb{R}^d} c_i c_j d_f M_f^{\text{eq}} \, \mathrm{d}\boldsymbol{v} = \left(m \int_{\mathbb{R}^d} c_i c_j c_k v_l M_f^{\text{eq}} \, \mathrm{d}\boldsymbol{v} \right) 3\epsilon^2 \partial_{x_l} u_k$$
$$\stackrel{(44)}{=} \frac{\rho}{3\epsilon^2} \left(\delta_{ij} \delta_{kl} + \delta_{ik} \delta_{jl} + \delta_{il} \delta_{jk} \right) \partial_{x_l} u_k, \tag{48}$$

$$m \int_{\mathbb{R}^d} c_i c_j e_f M_f^{\text{eq}} \, \mathrm{d}\boldsymbol{v} = \left(m \int_{\mathbb{R}^d} c_i c_j c_k M_f^{\text{eq}} \, \mathrm{d}\boldsymbol{v} \right) \frac{3\epsilon^2}{m} F_k \stackrel{(43)}{=} 0.$$
(49)

Third, for any $i, j \in \{1, 2, ..., d\}$, the component $P_{ij} \coloneqq (\mathbf{P})_{i,j}$ can be computed in \mathfrak{R} . Reordering its terms, we achieve

$$P_{ij} = m \int_{\mathbb{R}^d} c_i c_j \left[1 - 3\nu\epsilon^2 \left(-a_f + b_f + c_f + d_f + e_f \right) \right] M_f^{\text{eq}} \, \mathrm{d}\boldsymbol{v}$$

$$= p\delta_{ij} - 3\nu\epsilon^2 \left[-\frac{\rho}{3\epsilon^2} \partial_{x_k} u_k + \partial_{x_l} u_k \frac{\rho}{3\epsilon^2} \left(\delta_{ij} \delta_{kl} + \delta_{ik} \delta_{jl} + \delta_{il} \delta_{jk} \right) \right]$$

$$= p\delta_{ij} + \nu\rho \left[\delta_{ij} \partial_{x_k} u_k - \partial_{x_l} u_k \left(\delta_{ij} \delta_{kl} + \delta_{ik} \delta_{jl} + \delta_{il} \delta_{jk} \right) \right]$$

$$= p\delta_{ij} - \nu\rho \left(\partial_{x_i} u_j + \partial_{x_j} u_i \right), \qquad (50)$$

which proves the claim.

Remark 5. Extending the formal result, the vanishing of higher order terms in the hydrodynamic limit $\epsilon \searrow 0$ is rigorously proven in [44, Notation: ε instead of ϵ] for the case $\Omega = \mathbb{R}^3$ and initial condition

$$f_{\epsilon}(0, \boldsymbol{x}, \boldsymbol{v}) = M\left(1 + \epsilon g_{\epsilon}^{0}\left(\boldsymbol{x}, \boldsymbol{v}\right)\right)$$
(51)

close to an absolute equilibrium

$$M(\boldsymbol{v}) = \frac{1}{(2\pi)^{d/2}} \exp\left(-\frac{|\boldsymbol{v}|^2}{2}\right)$$
(52)

with $u_f = 0$, and $\rho_f = 1 = RT$ and initial fluctuations g_{ϵ}^0 . There, solutions f_{ϵ} to the ϵ -scaled BGKBE are passed to the limit, where the corresponding velocity moments $u_{f_{\epsilon}}$ are consequently identified as limiting to Leray's weak solutions [36] of the incompressible NSE [44, Theorem 1.2]. It is to be noted that we adapted the initial wording "hydrodynamic limit" from [44] toward the more generic term "diffusive limit" to underline the presence of diffusion terms in the limiting equation.

For the sake of clarity, we recall the main result of Saint-Raymond [44] in the present notation. It is to be stressed that the present work neglects the additional temperature equation appearing in the limit via imposing an ideal gas. Let the Hilbert space $L^2(\mathbb{R}^d, M \, \mathrm{d} \boldsymbol{v})$ be defined by the scalar product

$$(f,g) \mapsto \int_{\mathbb{R}^d} f(\boldsymbol{v}) g(\boldsymbol{v}) M(\boldsymbol{v}) \, \mathrm{d}\boldsymbol{v},$$
(53)

where M dv is a positive unit measure on \mathbb{R}^d which allows the definition of an average

$$\langle \xi \rangle \coloneqq \int_{\mathbb{R}^d} \xi \left(\boldsymbol{v} \right) M \left(\boldsymbol{v} \right) \, \mathrm{d} \boldsymbol{v}$$
(54)

over $\Xi = \mathbb{R}$ for any integrable function ξ .

Definition 7. For any pair (f, g) of functions which are measurable and almost everywhere non-negative on \mathfrak{P} , define the relative entropy

$$H(f \mid g) \coloneqq \iint_{\mathbb{R}^d} \iint_{\mathbb{R}^d} \left(f \log\left(\frac{f}{g}\right) - f + g \right) \, \mathrm{d}\boldsymbol{v} \, \mathrm{d}\boldsymbol{x} \ge 0 \tag{55}$$

Based on that, we recall the following preparative result from [43]. Note that locally integrable functions on $X \subseteq \mathbb{R}^d$ and Sobolev spaces based on L^2 are denoted with

$$L^{1}_{\text{loc}}(X) = \left\{ f \colon X \to \mathbb{R} \mid \forall \boldsymbol{x} \in X \exists r > 0 \colon B_{r}(\boldsymbol{x}) \subseteq X \land f|_{B_{r}(\boldsymbol{x})} \in L^{1}(B_{r}(\boldsymbol{x})) \right\},$$
(56)

$$H^{k}(X) = W^{k,2}(X) = \left\{ f \in L^{2}(X) \mid \forall |\alpha| \le k \exists \text{ weak derivative } \partial^{\alpha} f \in L^{2}(X) \right\},$$
(57)

respectively. The latter are Hilbert spaces and the dual of $H^k(X)$ is denoted with $H^{-k}(X)$. **Theorem 1.** Let $\epsilon > 0$ and $0 \le f_{\epsilon}^0 \in L^1_{loc}(\mathfrak{P})$ such that the entropy is bounded $H(f_{\epsilon}^0 \mid M) < \infty$. Then $\exists f_{\epsilon} a$ global, non-negative, and weak solution of (29) which fulfills

$$f_{\epsilon} - M \in C\left(\mathbb{R}_{>0}, L^{2}\left(\mathfrak{P}\right) + L^{1}\left(\mathfrak{P}\right)\right)$$
(58)

and $\forall t > 0$:

$$H\left(f_{\epsilon}(t) \mid M\right) + \frac{1}{\epsilon^{2}\nu} \int_{0}^{t} \int_{\mathbb{R}^{d}} \int_{\mathbb{R}^{d}} D\left(f_{\epsilon}\right)(s) \, \mathrm{d}\boldsymbol{v} \, \mathrm{d}\boldsymbol{x} \, \mathrm{d}\boldsymbol{s} \leq H\left(f_{\epsilon}^{0} \mid M\right),\tag{59}$$

where the dissipation $D(f_{\epsilon})$ is defined by

$$D(f_{\epsilon}) = (M_{f_{\epsilon}} - f_{\epsilon}) \log\left(\frac{Mf_{\epsilon}}{f_{\epsilon}}\right) \ge 0.$$
(60)

Additionally, the weak solution fulfills the typical moment integrated conservation laws (13), (14), and (15) at zeroth, first, and second order, respectively.

Proof. This theorem has been stated and proven in [43].

Via a boundedness assumption in $L^2(\mathfrak{P}, \mathrm{d}\boldsymbol{x} M \mathrm{d}\boldsymbol{v})$ of initial sequential fluctuation data (g^0_{ϵ}) defined from

$$g_{\epsilon}^{0} = \frac{1}{\epsilon} \left(\frac{f_{\epsilon}^{0}}{M} - 1 \right), \tag{61}$$

a constantly prefactored entropy bound $C_0 \epsilon^2$ is obtained and in turn weak compactness on (Mg_ϵ) holds in $L^1_{loc}(\mathbb{R}_{>0} \times \mathbb{R}^d, L^1(\mathbb{R}^d))$ [3, 44]. Within this setting, for $1 \ge p \ge \infty$ define

$$w - L^{p} \coloneqq \begin{cases} \text{weak topology } \sigma\left(L^{p}, L^{p'}\right) & \text{if } p < \infty, \\ \text{weak-* topology } \sigma\left(L^{\infty}, L^{1}\right) & \text{if } p = \infty, \end{cases}$$
(62)

to restate the following main result of [44].

Theorem 2. Let (g_{ϵ}^0) be a family of measurable functions on \mathfrak{P} which satisfy

$$1 + \epsilon g_{\epsilon}^0 \ge 0 \text{ almost everywhere}, \tag{63}$$

$$H\left(M\left(1+\epsilon g_{\epsilon}^{0}\right)\mid M\right) \leq C_{0}\epsilon^{2},\tag{64}$$

and with $\nabla_{x} \cdot u_{0} = 0$ additionally fulfill that

$$\left\langle g_{\epsilon}^{0}\boldsymbol{v}\right\rangle \xrightarrow[w-L^{2}(\mathbb{R}^{d})]{}\boldsymbol{u}_{0}$$
(65)

Further, let $f_{\epsilon} = M(1 + \epsilon g_{\epsilon})$ be a solution of (29). Then

$$\exists \rho, \boldsymbol{u} \in L^{\infty}\left(\mathbb{R}_{>0}, L^{2}\left(\mathbb{R}^{d}\right)\right) \cap L^{2}\left(\mathbb{R}_{>0}, H^{1}\left(\mathbb{R}^{d}\right)\right)$$

$$(66)$$

we have weak convergence such that, modulo a zero-limiting subsequence (ϵ_n) ,

$$\langle g_{\epsilon} \rangle \xrightarrow{\epsilon \searrow 0}{w - L^1_{\text{loc}}(\mathbb{R}_{>0} \times \mathbb{R}^d)}
ho,$$
(67)

$$\langle g_{\epsilon} \boldsymbol{v} \rangle \xrightarrow[w-L^1_{\text{loc}}(\mathbb{R}_{>0} \times \mathbb{R}^d)]{\boldsymbol{w}} \boldsymbol{u}.$$
 (68)

In addition, ρ and u are weak solutions of the incompressible NSE (1), where the pressure is determined from the solenoidal condition.

Proof. An extended version of this theorem (considering nonuniform temperature) has been stated and proven in [44].

Anticipating the discretization of velocity, space, and time, we explicitly state the ϵ -parametrized continuous BGKBE in terms of a family of differential equations.

Definition 8. With $\epsilon^2 \times (29)$, we construct the family of BGKBEs

$$\mathcal{F} := \left(\epsilon^2 \frac{\mathrm{D}}{\mathrm{D}t} f^{\epsilon} + \frac{1}{3\nu} \left(f^{\epsilon} - M_{f^{\epsilon}}^{\mathrm{eq}} \right) = 0 \quad \mathrm{in} \,\mathfrak{R} \right)_{\epsilon > 0},\tag{69}$$

where the conservable f^{ϵ} in (69) now displays an upper index ϵ to stress the dependence on the artificial parametrization.

3 Numerical methodology

3.1 Limit consistency

In general, the term consistency is often used to describe a limiting approach for discrete equations to a single continuous one. Since, in the present framework we instead aim to verify conformity of families of equations in terms of a weak solution limits under discretization (see Figure 1), we adjust the definition of consistency below. The necessity of doing so has been initially motivated in [30, Definition 2.1.]. Further supporting this redefinition, we stress the modular character of the notion of limit consistency. Based on the here proposed methodology, we enable the consistency analysis of discretized kinetic equations in terms of limiting towards a target PDE with a previously imposed parametrization or scaling. In the present context, we use the novel methodology to obtain a limit consistent, intrinsically parallel discrete evolution equation that forms the centerpiece of many LBMs.

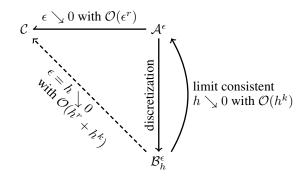


Figure 1: Schematic concept of limit consistency. The targeted PDE of is denoted with C, the kinetic equation or relaxation system is denoted with \mathcal{A}^{ϵ} , the kinetic scheme or relaxation scheme is denoted with \mathcal{B}^{ϵ}_h . The diagonal limit $\mathcal{B}^{\epsilon}_h \rightarrow \mathcal{C}$ for $\epsilon = h \searrow 0$ is presently focused.

Remark 6. Compared to previous approaches which regard the space-time and velocity discretizations by separate methods, the distinct feature of the present methodology is thus manifested in its generic modularity. Hence, we enable to use thermodynamic information only if necessary to approximate the model PDE. Notably, in [45] limit consistency is successfully used for analyzing both, convergence of discretized, mathematically abstract relaxation systems without thermodynamic information as well as limit information of discretized, BGKBE-based models.

Remark 7. In order to underline the novelty of the present approach, we compare the idea to established ones with the help of Figure 2. The illustration is based on a given relaxation or kinetic limit $\mathcal{A}^{\epsilon} \to \mathcal{C}$ for $\epsilon \searrow 0$ from a relaxation system or kinetic equation \mathcal{A}^{ϵ} to its targeted PDE \mathcal{C} . For example, the well-established property of asymptotic preserving defines whether a stable and consistent space-time discretization \mathcal{D}_h exists in the macroscopic limit $\epsilon \searrow 0$ of a space-time discretized relaxation scheme \mathcal{B}^{ϵ}_h [19, 23, 24] with discretization parameter h > 0. If this is the case, the formal limit equality of equations

$$\lim_{h \searrow 0} \underbrace{\left(\lim_{\epsilon \searrow 0} \mathcal{B}_{h}^{\epsilon}\right)}_{=\mathcal{D}_{h}} \stackrel{!}{=} \lim_{\epsilon \searrow 0} \underbrace{\left(\lim_{h \searrow 0} \mathcal{B}_{h}^{\epsilon}\right)}_{=\mathcal{A}^{\epsilon}} = \mathcal{C}$$
(70)

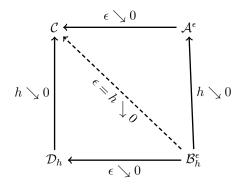


Figure 2: Schematic concept of coupled kinetic (relaxation) and discretization limits. The targeted PDE of is denoted with C, the kinetic equation or relaxation system is denoted with \mathcal{A}^{ϵ} , the kinetic scheme or relaxation scheme is denoted with $\mathcal{B}^{\epsilon}_{h}$ and the corresponding macroscopic scheme or relaxed scheme is \mathcal{D}_{h} . Here, h defines a velocity or space-time discretization. The diagonal limit $\mathcal{B}^{\epsilon}_{h} \longrightarrow C$ for $\epsilon = h \searrow 0$ is presently focused.

should hold. In contrast to that, here the parameter ϵ is glued to the grid, i.e. $\epsilon \leftarrow h$, such that, in the context of LBMs we work with the formal limit equality

$$\lim_{\substack{\epsilon=h\\h\searrow 0}} \mathcal{B}_{h}^{\epsilon} \stackrel{!}{=} \lim_{\epsilon\searrow 0} \underbrace{\left(\lim_{h\searrow 0} \mathcal{B}_{h}^{\epsilon}\right)}_{=\mathcal{A}^{\epsilon}} = \mathcal{C}, \tag{71}$$

rather than with (70). Drawing the analogy to limits and continuity of multivariate functions [16] (via $\mathcal{B}_{h}^{\epsilon} = \mathcal{B}(\epsilon, h)$), we expect that other shapes of paths than $\epsilon = h$ can be used. In fact, the mapping function $h \leftrightarrow \mathcal{O}(\epsilon^{\alpha_0})$ is analyzed in [19]. The overall order α_0 is the minimum of exponents from space Δx and time Δt discretization in the order of ϵ , respectively, and leads to distinct features of the scheme $\mathcal{B}_{h}^{\epsilon}$. Presently, we focus on the order at which the limit point is approximated by the diagonal path ($\epsilon = h$). Notably, hybrid schemes have been derived e.g. by Klar [29], which are based on a discrete velocity Boltzmann equation but completed with an asymptotic preserving discretization to achieve uniform functionality for all ranges in ϵ .

Definition 9. Let $d \in \mathbb{N}$ and $X \subseteq \mathbb{R}^d$ with a discretization $X_h \subseteq X$ for any $h \in \mathbb{R}_{>0}$. Let U(X) and $W_h(X_h)$ denote Hilbert spaces on X and X_h , respectively, where W_h contains the grid functions of $\{v_h \colon X_h \to \mathbb{R}\}$. Via

$$\mathcal{A}^{\epsilon} = \left(A^{\epsilon}\left(\cdot\right) = 0 \quad \text{in } U\right)_{\epsilon > 0},\tag{72}$$

$$\mathcal{B}_{h}^{\epsilon} = \left(B_{h}^{\epsilon}\left(\cdot\right) = 0 \quad \text{in } W_{h}\right)_{\epsilon > 0, h > 0},\tag{73}$$

families of PDEs are defined by continuous and discrete operators A^{ϵ} and B_{h}^{ϵ} , respectively. Solutions to instances of (72) and (73) are denoted with $a^{\epsilon} \in U$ for all $\epsilon > 0$ and $b_{h}^{\epsilon} \in W_{h}$ for all $\epsilon, h > 0$, respectively.

Conforming to Definition 9, we occasionally adopt the notation

$$\mathcal{C} = \left(C\left(\cdot \right) = 0 \quad \text{in } \tilde{U} \right) \tag{74}$$

for a single PDE with a solution c in the Hilbert space $\tilde{U}(X)$.

Definition 10. Let \mathcal{A}^{ϵ} and \mathcal{C} be given as in (72) and (74), respectively. The abstracted solution limit of a solution a^{ϵ} to \mathcal{A}^{ϵ} toward a solution c to \mathcal{C} for $\epsilon \searrow 0$ is denoted with

$$a^{\epsilon} \rightharpoonup c$$
 (75)

and defines convergence in the broadest sense (e.g. formal, weak or strong). The formal order $r \ge 0$ of this convergence is $A^{\epsilon}(c) \in \mathcal{O}(\epsilon^r)$. The information of both, the formal PDE convergence and the solution convergence is compressed in the notation

$$\mathcal{A}^{\epsilon} \xrightarrow{\epsilon \searrow 0}_{\mathcal{O}(\epsilon^{r})} \mathcal{C}.$$
(76)

Based on the abstracted but formally determined background limit in Definition 10, we propose the following specialized notion of consistency. **Definition 11.** Let \mathcal{A}^{ϵ} admit an abstracted solution limit of order $\mathcal{O}(\epsilon^{r})$ in $\epsilon \searrow 0$ to a solution c of a PDE system \mathcal{C} as in Definition 10. Then, $\mathcal{B}^{\epsilon}_{h}$ is called limit consistent of order k > 0 to \mathcal{A}^{ϵ} in $W_{h}(X_{h})$, if for any fixed $\epsilon > 0$ holds that

- (i) $B_h^{\epsilon}(a^{\epsilon}|_{X_h}) \in \mathcal{O}(h^k)$ in W_h , and
- (ii) $k \ge r$.

The residual expression $B_h^{\epsilon}(a^{\epsilon}|_{X_h})$ is called truncation error. Lemma 1. Let \mathcal{B}_h^{ϵ} be limit consistent of order k to \mathcal{A}^{ϵ} in $W_h(X_h)$. Then for any fixed $\epsilon > 0$ we have

$$\begin{bmatrix} B_{h}^{\epsilon}\left(a^{\epsilon}\mid X_{h}\right)\in\mathcal{O}\left(h^{k}\right) & \text{in } W_{h}\end{bmatrix} \iff \lim_{h\searrow 0}\sup_{x\in X_{h}}\left|\frac{B_{h}^{\epsilon}\left(a^{\epsilon}\mid X_{h}\right)\left(x\right)}{h^{k}}\right|<\infty.$$

$$(77)$$

Proof. We interpret the operation

$$|_{X_h}: U \to W_h, f \mapsto f|_{X_h} \tag{78}$$

as an interpolation which is exact at the grid nodes of X_h . Let $\epsilon > 0$ be fixed. Forming the local truncation error of B_h^{ϵ} with respect to A^{ϵ} , via insertion of the exact solution a^{ϵ} evaluated at the grid nodes [37], gives

$$B_h^{\epsilon}(a^{\epsilon}|_{X_h}) = Kh^k + \mathcal{O}\left(h^{k+1}\right),\tag{79}$$

with a constant $K < \infty$. Due to consistency, i.e. the local truncation nulling out for $h \searrow 0$, we can limit

$$\lim_{h \searrow 0} \|B_h^{\epsilon}(a^{\epsilon}|_{X_h})\| = 0, \tag{80}$$

where $\|\cdot\| \coloneqq \sup_{x \in X_h} |\cdot|$ defines a supremum norm on W_h . Similarly, we have that

$$\lim_{h \searrow 0} \left\| \frac{B_h^{\epsilon} \left(a^{\epsilon} |_{X_h} \right)}{h^k} \right\| = \lim_{h \searrow 0} \left\| \frac{Kh^k + \mathcal{O} \left(h^{k+1} \right)}{h^k} \right\| = K + \mathcal{O}(1) < \infty.$$

$$(81)$$

Remark 8. It is to be stressed, that the difference to classical consistency is with respect to the exact solution a^{ϵ} being already parametrized in ϵ . Via the assignment of the artificial parameter $\epsilon \leftrightarrow h$ and the interpolation $a^{\epsilon \leftarrow h}|_{X_h}$ onto the grid nodes, the kinetic/relaxation parametrization is irreversibly coupled to the discretization. The process of discretization has thus to be consistent to or at least uphold this limit. If this is the case, the limit consistency implies classical consistency with concatenated orders.

Remark 9. Note that, in Definition 11, we have purposely not specified the limit $\mathcal{A}^{\epsilon} \xrightarrow{\epsilon \searrow 0} \mathcal{C}$ further. Dependent on the situation at hand, this limit can be e.g. weak or strong. For example, the former is the case when approximating weak solutions of the incompressible NSE (1) with the BGKBE (17) [44] in diffusive scaling. The latter is given when using a relaxation system (or the corresponding BGK model [47]), for the approximation of scalar, linear, *d*-dimensional ADE [50]. The limit can also be in terms of unique entropy solutions, if F is nonlinear [9].

Remark 10. By Lemma 1, we have identified $B_h^{\epsilon}(a^{\epsilon}|_{X_h})$ as the abstracted local truncation error

$$-T_{h}^{\epsilon} \coloneqq \underbrace{B_{h}^{\epsilon}(b_{h}^{\epsilon})}_{=0} - B_{h}^{\epsilon}(a^{\epsilon}|_{X_{h}})$$

$$\tag{82}$$

(e.g. see [4, 37]) with an additional relaxation limit running in the background. As a consequence, demanding stability seems natural to complete the convergence result.

Let the global error be defined by

$$E_h^{\epsilon} = b_h^{\epsilon} - a^{\epsilon}|_{X_h}.$$
(83)

We cut off the Taylor expansion of $B_h^{\epsilon}(b_h^{\epsilon})$ at $a^{\epsilon}|_{X_h}$ given by

$$B_{h}^{\epsilon}(b_{h}^{\epsilon}) = \sum_{n=0}^{\infty} \frac{1}{n!} \left(\partial_{b_{h}^{\epsilon}}\right)^{n} B_{h}^{\epsilon} \left(a^{\epsilon}|_{X_{h}}\right) \left(E_{h}^{\epsilon}\right)^{n}$$

$$(84)$$

to obtain a linearized expression

$$J_{B_h^{\epsilon}}\left(a^{\epsilon}|_{X_h}\right)E_h^{\epsilon} = -T_h^{\epsilon} + \mathcal{O}\left(\|E_h^{\epsilon}\|^2\right),\tag{85}$$

where $J_{B_h^{\epsilon}}(a^{\epsilon}|_{X_h})$ denotes the Jacobian of the discrete operator B_h^{ϵ} at exact solutions a^{ϵ} of A^{ϵ} evaluated on the grid. The nonlinear terms are gathered in $\mathcal{O}(||E_h^{\epsilon}||^2)$. Following [37] we can define the a notion of stability with respect to the linearized discretization. **Definition 12.** For fixed ϵ , the linearized discrete operator B_h^{ϵ} is stable in some norm $\|\cdot\|_{W_h}$ on W_h if its inverse Jacobian at the exact solution evaluated at X_h is uniformly bounded for $h \searrow 0$ in the sense that there exist constants K > 0 and h_0 such that

$$\left\| \left(J_{B_h^{\epsilon}} \left(a^{\epsilon} |_{X_h} \right) \right)^{-1} \right\| \le K \quad \text{for all } h < h_0.$$
(86)

Remark 11. In the context of the LBM, where B_h^{ϵ} is the space-time-velocity discrete lattice Boltzmann equation (LBE) for $\epsilon \leftrightarrow h$, several previous works derived bounds for linearized amplification matrices in the sense of von Neumann (e.g. [47]) and proved weighted L^2 -stability [26] for linearized collisions which admit a stability structure. As a matter of fact, nonlinear stability estimates for LBMs naturally involve the notion of entropy in a mathematical (relaxation) [10] or thermodynamical (dynamical system) [8] sense.

Remark 12. Upon condition that the lattice Boltzmann discretizations are stable in some norm, limit consistency can be used to infer classical consistency and hence convergence [37, 52] toward the target PDE. Below, the overall notion

of convergence is to be understood in terms of the kind of relaxation or kinetic background limit $\mathcal{A}^{\epsilon} \xrightarrow{\epsilon \searrow 0} \mathcal{C}$ only (e.g. formal, weak or strong).

Lemma 2. Let \mathcal{A}_h^{ϵ} and \mathcal{B}_h^{ϵ} be given as in Definition 11 and let

- (i) $\mathcal{B}_{h}^{\epsilon}$ be limit consistent of order k to \mathcal{A}^{ϵ} ,
- (ii) B_h^{ϵ} be stable and linear in the terms of Definition 12.

Then we obtain an overall convergence result of solutions in the sense of

$$\mathcal{B}_{h}^{\epsilon} \xrightarrow{(\epsilon,h)\searrow(0,0)} \mathcal{C} \equiv \left(\mathcal{A}^{\epsilon} \xrightarrow{\epsilon\searrow 0}_{\mathcal{O}(\epsilon^{r})} \mathcal{C}\right) \circ \left(\mathcal{B}_{h}^{\epsilon} \xrightarrow{h\searrow 0}_{\mathcal{O}(h^{k})} \mathcal{A}^{\epsilon}\right), \tag{87}$$

where the symbol \equiv denotes arrow equality irrespective of the nature of the mappings. Further, if $\epsilon = \iota(h)$ via $\iota = id$, b_h^{ϵ} converges at order r to c.

Proof. For fixed $\epsilon > 0$, limit consistency of $\mathcal{B}_{h}^{\epsilon}$ and the stability of $\mathcal{B}_{h}^{\epsilon}$ imply classically [35] that

$$\begin{aligned} |E_{h}^{\epsilon}\| &= \left\| - \left(J_{B_{h}^{\epsilon}} \left(a^{\epsilon} |_{X_{h}} \right) \right)^{-1} T_{h}^{\epsilon} + \mathcal{O} \left(\left\| E_{h}^{\epsilon} \right\|^{2} \right) \right\| \\ &\leq \left\| \left(J_{B_{h}^{\epsilon}} \left(a^{\epsilon} |_{X_{h}} \right) \right)^{-1} \right\| \left\| T_{h}^{\epsilon} \right\| \\ &\leq K\mathcal{O} \left(h^{k} \right) \end{aligned}$$

$$\tag{88}$$

and hence

$$b_{h}^{\epsilon} = a^{\epsilon}|_{X_{h}} + \mathcal{O}\left(h^{k}\right).$$
(89)

Similarly, from the background (relaxation or kinetic) limit, we have that

$$a^{\epsilon} = c + \mathcal{O}\left(\epsilon^{r}\right). \tag{90}$$

Combining (89) and (90) we obtain

$$b_{h}^{\epsilon} = c|_{X_{h}} + \mathcal{O}\left(\epsilon^{r}\right)|_{X_{h}} + \mathcal{O}\left(h^{k}\right).$$

$$(91)$$

Now let $\epsilon \leftrightarrow \iota(h)$. Thus, since $\mathcal{O}(\epsilon^r)|_{X_h}$ are higher order terms interpolated on the grid nodes, we see that their leading order in h is r. Conclusively, (91) becomes

$$b_{h}^{\epsilon} = c|_{X_{h}} + \mathcal{O}\left(\iota(h)^{r} + h^{k}\right)$$
$$= c|_{X_{h}} + \mathcal{O}\left(h^{\min\{r,k\}}\right)$$
$$= c|_{X_{h}} + \mathcal{O}\left(h^{r}\right), \tag{92}$$

due to the limit consistent discretization.

Remark 13. Having established the definition of limit consistency, we utilize it below to provide limit consistent discretizations of families of BGK Boltzmann equations, as suggested in Figure 3. In particular, we elaborate the previous work of Krause [30] via reconstructing the discretizations and validating the procedure in terms of limit consistency.

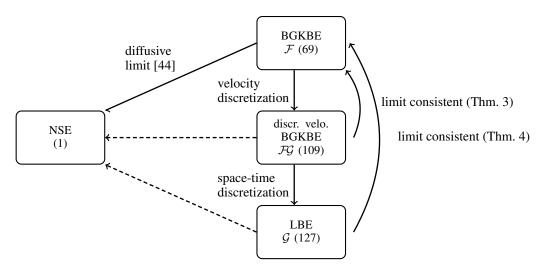


Figure 3: Illustration of limit consistency for the present BGKBE discretizations.

3.2 Discretization of velocity

Classically, the discrete velocity BGKBE is a result of reducing the velocity space Ξ of the BGKBE (17) to a countable finite set. Let $\epsilon \in \mathbb{R}_{>0}$ and ν be fixed, and define the set

$$Q = \{ \boldsymbol{v}_i \mid i = 0, 1, \dots, q-1 \} \subseteq \Xi = \mathbb{R}^d$$
(93)

which is countable and finite with $q := \#Q < \infty$. Below, we regularly denote Q as DdQq instead. Unless stated

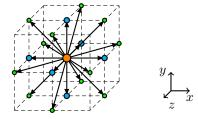


Figure 4: The D3Q19 discrete velocity set. Coloring refers to energy shells: orange, cyan, green denote zeroth, first, second order, respectively.

otherwise, in the present work we use Q = D3Q19 which is depicted in Figure 4 and defined as follows. **Definition 13.** The D3Q19 stencil is defined through its elements

$$\mathbb{R}^{3} \ni \boldsymbol{v}_{i} = \frac{1}{\epsilon} \begin{cases} (0,0,0)^{\mathrm{T}} & \text{if } i = 0, \\ (\pm 1,0,0)^{\mathrm{T}}, (0,\pm 1,0)^{\mathrm{T}}, (0,0,\pm 1)^{\mathrm{T}} & \text{if } i = 1,2,\dots,6, \\ (0,\pm 1,\pm 1)^{\mathrm{T}}, (\pm 1,\pm 1,0)^{\mathrm{T}}, (\pm 1,0,\pm 1)^{\mathrm{T}} & \text{if } i = 7,8,\dots,18, \end{cases}$$
(94)

distributed on three energy shells [28].

In the following, we assume that a solution f^{ϵ} to (29) exists and is integrable to well-defined hydrodynamic moments $n_{f^{\epsilon}}$ and $u_{f^{h}}$. The dependence of f^{ϵ} on ϵ transfers to its moments, such that $n_{f^{\epsilon}}, u_{f^{\epsilon}} \in \mathcal{O}(1)$ is not assumed, but holds by construction instead. Taylor expanding $M_{f^{\epsilon}}^{eq}(t, \boldsymbol{x}, \boldsymbol{v}_i)$ in ϵ such that in $I \times \Omega \times Q$ a separation at order two yields

$$M_{f^{\epsilon}}^{\text{eq}}(t, \boldsymbol{x}, \boldsymbol{v}_{i}) = \frac{n_{f^{\epsilon}} \epsilon^{d}}{\left(\frac{2}{3}\pi\right)^{\frac{d}{2}}} \exp\left(-\frac{3}{2} \widetilde{\boldsymbol{v}}_{i}^{2}\right) \exp\left(3\epsilon \widetilde{\boldsymbol{v}}_{i} \cdot \boldsymbol{u}_{f^{\epsilon}} - \frac{3}{2} \epsilon^{2} \boldsymbol{u}_{f^{\epsilon}}^{2}\right)$$
$$= \frac{n_{f^{\epsilon}} \epsilon^{d}}{\left(\frac{2}{3}\pi\right)^{\frac{d}{2}}} \exp\left(-\frac{3}{2} \widetilde{\boldsymbol{v}}_{i}^{2}\right) \left[1 + 3\epsilon \widetilde{\boldsymbol{v}}_{i} \cdot \boldsymbol{u}_{f^{\epsilon}} - \frac{3}{2} \epsilon^{2} \boldsymbol{u}_{f^{\epsilon}}^{2} + \frac{9}{2} \epsilon^{2} \left(\widetilde{\boldsymbol{v}}_{i} \cdot \boldsymbol{u}_{f^{\epsilon}}\right)^{2}\right]$$
$$=: \widetilde{M}_{t^{\epsilon}}^{\text{eq}}$$
(95)

$$+ R_{t,\boldsymbol{x},\boldsymbol{v}_i}^{(0)},$$

where $R_{t,\boldsymbol{x},\boldsymbol{v}_i}^{(0)} \in \mathcal{O}(\epsilon^{d+3})$ defines the a remainder term for any $(t,\boldsymbol{x},\boldsymbol{v}_i) \in I \times \Omega \times Q$. Where unambiguous, we drop the corresponding indexes below. Note that the prefactorization $\tilde{\boldsymbol{v}}_i := \epsilon \boldsymbol{v}_i$ removes the ϵ -dependence. To uphold conservation properties inherited by the evaluated Maxwellian distribution $M_{f^{\epsilon}}^{\text{eq}}$ we introduce the weights $w_i \in \mathbb{R}_{>0}$ for i = 0, 1, ..., q - 1 such that in $I \times \Omega$

$$n_{f^{\epsilon}} = \sum_{i=0}^{q-1} w_i \widetilde{M}_{f^{\epsilon}}^{\text{eq}},\tag{96}$$

$$n_{f^{\epsilon}} \boldsymbol{u}_{f^{\epsilon}} = \sum_{i=0}^{q-1} w_i \boldsymbol{v}_i \widetilde{M}_{f^{\epsilon}}^{\text{eq}}.$$
(97)

Using Gauss–Hermite quadrature the weights w_i for D3Q19 are deduced as

$$w_{i} = w \begin{cases} \frac{1}{3} & \text{if } i = 0, \\ \frac{1}{18} & \text{if } i = 1, 2, \dots, 6, \\ \frac{1}{36} & \text{if } i = 7, 8, \dots, 18, \end{cases}$$
(98)

where

$$w\left(\tilde{\boldsymbol{v}}_{i}\right) \coloneqq \left(\frac{2}{3}\pi\right)^{\frac{d}{2}} \epsilon^{-d} \exp\left(\frac{3}{2}\tilde{\boldsymbol{v}}_{i}^{2}\right).$$
(99)

Lemma 3. With the above, the integral moments of f^{ϵ} are approximated in $I \times \Omega$ by sums over the discrete velocities. In particular, for zeroth and first order this gives

$$n_{f^{\epsilon}} - \sum_{i=0}^{q-1} w_i f^{\epsilon} \in \mathcal{O}\left(\epsilon^2\right), \tag{100}$$

$$\boldsymbol{u}_{f^{\epsilon}} - \frac{\sum_{i=0}^{q-1} w_i \boldsymbol{v}_i f^{\epsilon}}{\sum_{i=0}^{q-1} w_i f^{\epsilon}} \in \mathcal{O}\left(\epsilon\right).$$
(101)

Proof. In $I \times \Omega$ we can classify

$$\int_{\mathbb{R}^d} f^{\epsilon} \,\mathrm{d}\boldsymbol{v} = n_{f^{\epsilon}} = \sum_{i=0}^{q-1} w_i \widetilde{M}_{f^{\epsilon}}^{\mathrm{eq}} = \sum_{i=0}^{q-1} w_i M_{f^{\epsilon}}^{\mathrm{eq}} + R_{t,\boldsymbol{x}}^{(1)}$$
$$= \sum_{i=0}^{q-1} w_i \left(f^{\epsilon} + 3\nu\epsilon^2 \frac{\mathrm{D}}{\mathrm{D}t} f^{\epsilon} \right) + R_{t,\boldsymbol{x}}^{(1)}$$
$$= \sum_{i=0}^{q-1} w_i f^{\epsilon} + R_{t,\boldsymbol{x}}^{(2)}$$
(102)

and

$$\int_{\mathbb{R}^d} \boldsymbol{v} f^{\epsilon} \, \mathrm{d} \boldsymbol{v} = n_{f^{\epsilon}} \boldsymbol{u}_{f^{\epsilon}} = \sum_{i=0}^{q-1} w_i \boldsymbol{v}_i \widetilde{M}_{f^{\epsilon}}^{\mathrm{eq}} = \sum_{i=0}^{q-1} w_i \boldsymbol{v}_i M_{f^{\epsilon}}^{\mathrm{eq}} + R_{t,\boldsymbol{x}}^{(3)}$$
$$= \sum_{i=0}^{q-1} w_i \boldsymbol{v}_i \left(f^{\epsilon} + 3\nu\epsilon^2 \frac{\mathrm{D}}{\mathrm{D}t} f^{\epsilon} \right) + R_{t,\boldsymbol{x}}^{(3)}$$
$$= \sum_{i=0}^{q-1} (w_i \boldsymbol{v}_i f^{\epsilon}) + R_{t,\boldsymbol{x}}^{(4)}, \tag{103}$$

respectively. We categorize the remainder terms $R_{\cdot,\cdot,\cdot}^{(\cdot)}$ as follows. For all i = 0, 1, ..., q - 1, the weight w_i defined in (98) is seen as a function of ϵ in the sense of (99) such that $w_i \in \mathcal{O}(\epsilon^{-d})$. Thus, the product $w_i(D/(Dt))f^{\epsilon}(t, \boldsymbol{x}, \boldsymbol{v}_i)$ is also a function of ϵ and hence in $\mathcal{O}(1)$ for all $(t, \boldsymbol{x}, \boldsymbol{v}_i) \in I \times \Omega \times Q$. Further, recall from (95) that $M_{f^{\epsilon}}^{eq}$ is approximated by $\widetilde{M}_{f^{\epsilon}}^{eq}$ with an error in $\mathcal{O}(\epsilon^{3+d})$ for all $(t, \boldsymbol{x}, \boldsymbol{v}_i) \in I \times \Omega \times Q$. Henceforth, with $\boldsymbol{v}_i \in \mathcal{O}(\epsilon^{-1})$ by construction, we obtain for all $(t, \boldsymbol{x}) \in I \times \Omega$ that

• $R_{t,\boldsymbol{x}}^{(1)} \in \mathcal{O}(\epsilon^3)$,

•
$$R_{t,\boldsymbol{x}}^{(2)} \in \mathcal{O}(\epsilon^2)$$

• $R_{t,\boldsymbol{x}}^{(3)} \in \mathcal{O}(\epsilon^2)$, and

•
$$R_{t,\boldsymbol{x}}^{(4)} \in \mathcal{O}(\epsilon)$$

which completes the proof.

Definition 14. For i = 0, 1, ..., q - 1 and in $I \times \Omega$ we define

$$f_i^{\epsilon}(t, \boldsymbol{x}) \coloneqq w_i f^{\epsilon}(t, \boldsymbol{x}, \boldsymbol{v}_i), \qquad (104)$$

$$n_{\boldsymbol{f}^{\epsilon}}(t,\boldsymbol{x}) \coloneqq \sum_{i=0}^{q-1} f_i^{\epsilon}(t,\boldsymbol{x}), \tag{105}$$

$$\boldsymbol{u}_{\boldsymbol{f}^{\epsilon}}(t,\boldsymbol{x}) \coloneqq \frac{1}{n_{\boldsymbol{f}^{\epsilon}}(t,\boldsymbol{x})} \sum_{i=0}^{q-1} \boldsymbol{v}_{i} f_{i}^{\epsilon}(t,\boldsymbol{x}),$$
(106)

$$\overline{M}_{\boldsymbol{f}^{\epsilon},i}^{\mathrm{eq}}(t,\boldsymbol{x}) \coloneqq \left\{ \frac{w_i}{w} n_{\boldsymbol{f}^{\epsilon}} \left[1 + 3\epsilon^2 \boldsymbol{v}_i \cdot \boldsymbol{u}_{\boldsymbol{f}^{\epsilon}} - \frac{3}{2}\epsilon^2 \boldsymbol{u}_{\boldsymbol{f}^{\epsilon}}^2 + \frac{9}{2}\epsilon^4 \left(\boldsymbol{v}_i \cdot \boldsymbol{u}_{\boldsymbol{f}^{\epsilon}} \right)^2 \right] \right\} (t,\boldsymbol{x}).$$
(107)

Definition 15. Multiplication $w_i \times (29)$ and injection of Definition 14, we obtain the discrete velocity BGKBE as a system of q equations

$$\frac{\mathrm{D}}{\mathrm{D}t}f_{i}^{\epsilon} = -\frac{1}{3\nu\epsilon^{2}}\left(f_{i}^{\epsilon} - \overline{M}_{\boldsymbol{f}^{\epsilon},i}^{\mathrm{eq}}\right) \quad \text{in } I \times \Omega,$$
(108)

for $i = 0, 1, \ldots, q - 1$. The upheld parametrization with ϵ generates the family of discrete velocity BGKBE

$$\mathcal{FG} := \left(\frac{\mathrm{D}}{\mathrm{D}t}f_i^{\epsilon} + \frac{1}{3\nu\epsilon^2}\left(f_i^{\epsilon} - \overline{M}_{\boldsymbol{f}^{\epsilon},i}^{\mathrm{eq}}\right) = 0 \quad \text{in } I \times \Omega \times Q\right)_{\epsilon > 0}.$$
(109)

Theorem 3. Suppose that for given $\epsilon, \nu \in \mathbb{R}_{>0}$, f^{ϵ} is a weak solution of the BGKBE (29) with well-defined integral moments $n_{f^{\epsilon}}$ and $u_{f^{\epsilon}}$ and that for $n_{f^{\epsilon}}$, $u_{f^{\epsilon}}$, $w_i \frac{D}{Dt} f^{\epsilon}$ understood as functions of ϵ holds

$$n_{f^{\epsilon}} \in \mathcal{O}(1) \quad \text{in } I \times \Omega,$$

$$\tag{110}$$

$$\boldsymbol{u}_{f^{\epsilon}} \in \mathcal{O}(1) \quad \text{in } I \times \Omega, \tag{111}$$

$$w_i \frac{\mathrm{D}}{\mathrm{D}t} f^{\epsilon} \in \mathcal{O}(1) \quad \text{in } I \times \Omega \times Q.$$
(112)

Then, the family \mathcal{FG} of discrete velocity BGKBEs (109) is limit consistent of order two to the family \mathcal{F} of BGKBEs (69) in $I \times \Omega \times Q$.

Proof. As a direct consequence of measuring the remainder terms which gives (100) and (101) in Lemma 3, we obtain the overall truncation error

$$\epsilon^{2} \frac{\mathrm{D}}{\mathrm{D}t} f_{i}^{\epsilon} + \frac{1}{3\nu} \left(f_{i}^{\epsilon} - \overline{M}_{\boldsymbol{f}^{\epsilon},i}^{\mathrm{eq}} \right) \in \mathcal{O}\left(\epsilon^{2}\right) \quad \text{in } I \times \Omega \times Q \tag{113}$$

for i = 0, 1, ..., q - 1. Thus, the conditions in Definition 11 are verified at order k = 2.

Proposition 2. Under the premise of linear stability of the velocity discretization, solutions of the family of discrete velocity BGKBEs \mathcal{FG} (109) converge weakly to solutions of the incompressible NSE (1) with second-order limit consistency.

Proof. With Lemma 2, we can unfold the convergence of FG with second order consistent discretization, i.e.

$$\mathcal{FG} \xrightarrow{\epsilon \searrow 0}{\mathcal{O}(\epsilon^2)} \text{NSE} \equiv \left(\mathcal{F} \xrightarrow{\epsilon \searrow 0}{\mathcal{O}(\epsilon^2)} \text{NSE} \right) \circ \left(\mathcal{FG} \xrightarrow{\epsilon \searrow 0}{\mathcal{O}(\epsilon^2)} \mathcal{F} \right). \tag{114}$$

3.3 Discretization of space and time

Through completing the discretization, the parameter ϵ is glued to the space-time grid. This procedure resembles the typical connection of relaxation and discretization limit in LBM [47] to uphold the consistency to the initially targeted NSE (1). In the following, we provide a consistent discretization in exactly that sense.

Let Ω be uniformly discretized by a Cartesian grid Ω_h with N + 1 nodes x per dimensional direction, where h denotes the grid parameter (as abstracted in Figure 1). For the largest cubic subdomain $\tilde{\Omega}_h \subseteq \Omega_h \subseteq \Omega$ we define $\Delta x = |\tilde{\Omega}_h|^{1/d}/N$. Via imposing the spatio-temporal coupling $\Delta t \sim \Delta x^2$, we retain a positioning constraint $v_{i\alpha} = b\Delta x/\Delta t$ on the grid nodes for $b \in \{0, \pm 1\}$ (up to three shells) and define the discrete time interval $I_{\Delta t} := \{t = t_0 + k\Delta t \mid t_0 \in I, k \in \mathbb{N}\} \subseteq I$. Here and below, the continuous ϵ -parametrization is linked with the grid parameters by mapping $\epsilon \leftrightarrow h = \Delta x \sim \sqrt{\Delta t}$.

Definition 16. Let $I_h \times \Omega_h \times Q$ be the discrete version of \mathfrak{R} and constructed as above. Assume that f^h denotes a solution to the BGKBE (29). Continuing from (104), for i = 0, 1, ..., q - 1 and $\chi \in \mathbb{R}$, we define the *i*-th population

$$f_i^h\left(t + \chi h^2\right) = f_i^h\left(t + \chi h^2, \cdot\right) \coloneqq f_i^h\left(t + \chi h^2, \boldsymbol{x} + \boldsymbol{v}_i \chi h\right)$$
(115)

on the space-time cylinder $(t, x) \in I_h \times \Omega_h$.

Below, external forces F = 0 are neglected. For the inclusion of forces, we refer the interested reader to classical results on forcing schemes (e.g. [18]).

Let f^h be at least of class C^3 with respect to D/(Dt). We successively assume that $(D/(Dt))^3 f_i^h \in O(1)$ for $i = 0, 1, \ldots, q-1$ as functions of h. To derive the LBE, we use three discrete points in time $(t, t + h^2/2, t + h^2)$ (see Figure 5), where the midpoint $t + h^2/2$ is a ghost node for the derivation and cancels in the final evolution equation of the scheme. Since the width of the stencil is mapped from the initial ϵ -scaling, limit consistency is ensured.

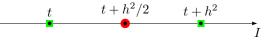


Figure 5: Time steps used for the space-time discretization. The final LBE operates on the green squares only. Red points are canceled in the derivation.

Definition 17. Let $g: \mathbb{R} \to \mathbb{R}, y \mapsto g(y)$ denote a C^{∞} -function and $a \in \mathbb{R}_{\geq 0}$ be a point on the non-negative real line. We define the following finite difference operations:

1. central difference

$$g'(y) = \frac{1}{a} \left(g\left(y + \frac{a}{2}\right) - g\left(y - \frac{a}{2}\right) \right) + \mathcal{O}\left(a^2\right), \tag{116}$$

2. forward difference

$$g'(y) = \frac{1}{a} \left(g(y+a) - g(y) \right) + \mathcal{O}(a) , \qquad (117)$$

3. Taylor's theorem

$$g(y) = g(a) + g'(a)(y-a) + \mathcal{O}\left(|y-a|^2\right).$$
(118)

Starting with a central difference of $D/(Dt)f_i^h$ at $t + h^2/2$ yields

$$h^{2} \frac{\mathrm{D}}{\mathrm{D}t} f_{i}^{h} \left(t + \frac{1}{2} h^{2} \right) = f_{i}^{h} \left(t + h^{2} \right) - f_{i}^{h} \left(t \right) + R_{t,\boldsymbol{x}}^{(5)} \quad \text{in } I_{h} \times \Omega_{h}.$$
(119)

Taylor's theorem applied to f_i^h at at $t + h^2/2$ with the expansion point t, and a forward difference $(D/(Dt))f_i^h$ at t yields

$$f_{i}^{h}\left(t+\frac{1}{2}h^{2}\right) = f_{i}^{h}\left(t\right) + \frac{1}{2}h^{2}\frac{\mathrm{D}}{\mathrm{D}t}f_{i}^{h}\left(t\right) + R_{t,\boldsymbol{x}}^{(6)}$$
$$= f_{i}^{h}\left(t\right) + \frac{1}{2}\left[f_{i}^{h}\left(t+h^{2}\right) - f_{i}^{h}\left(t\right)\right] + R_{t,\boldsymbol{x}}^{(7)}$$
(120)

in $I_h \times \Omega_h$. Provided that $(D/(Dt))^2 f_i^h \in \mathcal{O}(1)$ and $(D/(Dt))^3 f_i^h \in \mathcal{O}(1)$, we deduce

- $R_{t,\boldsymbol{x}}^{(5)} \in \mathcal{O}(h^6)$,
- $R_{t, \boldsymbol{x}}^{(6)} \in \mathcal{O}(h^4)$, and
- $R_{t,\boldsymbol{x}}^{(7)} \in \mathcal{O}(h^4)$ for $(t,\boldsymbol{x}) \in I_h \times \Omega_h$.

To match the observation point for the discrete moments as functions of h, we shift n_{f^h} and u_{f^h} by $h^2/2$, respectively in space-time. Recalling the diffusive limit (cf. (18) and (20)), $(D/(Dt))n_{f^h} = 0$ and $(D/(Dt))u_{f^h} = 0$ instantly follows. Via (D/(Dt))(100) and (D/(Dt))(101), we have for $(t, x) \in I_h \times \Omega_h$ that

$$\frac{\mathrm{D}}{\mathrm{D}t}n_{\boldsymbol{f}^h} = \mathcal{O}(h^2),\tag{121}$$

$$\frac{\mathrm{D}}{\mathrm{D}t}\boldsymbol{u_{f^{h}}} = \mathcal{O}(h), \tag{122}$$

Taylor expanding both, (121) and (122) for $(t, x) \in I_h \times \Omega_h$ leads to the respective approximations

$$n_{f^{h}}\left(t+\frac{1}{2}h^{2}\right) = n_{f^{h}}\left(t\right) + \frac{1}{2}h^{2}\frac{D}{Dt}n_{f^{h}}\left(t\right) + R_{t,\boldsymbol{x}}^{(8)}$$

$$= n_{f^{h}}\left(t\right) + R_{t,\boldsymbol{x}}^{(9)}, \qquad (123)$$

$$\boldsymbol{u_{f^{h}}}\left(t+\frac{1}{2}h^{2}\right) = \boldsymbol{u_{f^{h}}}\left(t\right) + \frac{1}{2}h^{2}\frac{D}{Dt}\boldsymbol{u_{f^{h}}}\left(t\right) + R_{t,\boldsymbol{x}}^{(10)}$$

$$= \boldsymbol{u_{f^{h}}}\left(t\right) + R_{t,\boldsymbol{x}}^{(11)}. \qquad (124)$$

with remainder terms $R_{t,\boldsymbol{x}}^{(8)}, R_{t,\boldsymbol{x}}^{(9)}, R_{t,\boldsymbol{x}}^{(10)} \in \mathcal{O}(h^4)$ and $R_{t,\boldsymbol{x}}^{(11)} \in \mathcal{O}(h^3)$. At last, we compute the lattice Maxwellian for $(t,x) \in I_h \times \Omega_h$ with Taylor's theorem of (107) as

$$\overline{M}_{\boldsymbol{f}^{h},i}^{\text{eq}}\left(t + \frac{1}{2}h^{2}, x + v_{i}\frac{1}{2}h^{2}\right) = \overline{M}_{\boldsymbol{f}^{h},i}^{\text{eq}}\left(t, x\right) + R_{t,\boldsymbol{x}}^{(12)}$$
(125)

To specify the error we use (123) and (124) for $\overline{M}_{f_{i}^{h}}^{\text{eq}}$ as given in (125). Further, from the meanwhile gathered assumptions that $(D/(Dt))^{j}f_{i}^{h} \in \mathcal{O}(1)$ for j = 0, 1, 2, 3 we deduce that $(D/(Dt))\overline{M}_{f_{i}^{h}}^{\text{eq}} \in \mathcal{O}(1)$. Hence, being prefactored by h^{2} in the leading order, the remainder $R_{t,\boldsymbol{x}}^{(12)} \in \mathcal{O}(h^{2})$ for all $(t,\boldsymbol{x}) \in I_{h} \times \Omega_{h}$.

Definition 18. Based on the above discretizations (115), (119), (120), and (125), we construct the lattice Boltzmann equation (LBE) for a space-time cylinder $I_h \times \Omega_h$ and i = 0, 1, ..., q - 1 discrete velocities via reordering the terms of $(108)|_{(t+(1/2)h^2, x+v_i(1/2)h^2)}$ to

$$f_{i}^{h}\left(t+h^{2}\right)-f_{i}^{h}\left(t\right)=-\frac{1}{3\nu+\frac{1}{2}}\left[f_{i}^{h}\left(t\right)-\overline{M}_{\boldsymbol{f}^{h},i}^{\mathrm{eq}}\left(t\right)\right].$$
(126)

Consequently, the family of LBEs reads

$$\mathcal{G} := \left(f_i^h \left(t + h^2 \right) - f_i^h \left(t \right) + \frac{1}{3\nu + \frac{1}{2}} \left[f_i^h \left(t \right) - \overline{M}_{f_i^h}^{\text{eq}} \left(t \right) \right] = 0 \quad \text{in } I_h \times \Omega_h \times Q \right)_{h>0}.$$
 (127)

3.4 Consistent lattice Boltzmann equations

Theorem 4. Suppose that for given $h, \nu \in \mathbb{R}_{>0}$, f^h is a weak solution of the BGKBE (29) with moments n_{f^h} and u_{f^h} . Further, let n_{f^h} , u_{f^h} , $(D/(Dt))^j f_i^h$ understood as functions of h fulfill that

$$n_{f^h} \in \mathcal{O}(1) \quad \text{in } I_h \times \Omega_h, \tag{128}$$

$$\boldsymbol{u}_{f^h} \in \mathcal{O}(1) \quad \text{in } I_h \times \Omega_h, \tag{129}$$

$$\left(\frac{\mathrm{D}}{\mathrm{D}t}\right)^{j} f_{i}^{h} \in \mathcal{O}(1) \quad \text{in } I_{h} \times \Omega_{h}, \quad \text{for } j = 0, 1, 2, 3,$$
(130)

for i = 0, 1, ..., q - 1. Then, the family \mathcal{G} of LBEs is limit consistent of order two to the family \mathcal{F} of BGKBEs in $I_h \times \Omega_h \times Q$.

Proof. Let f^h be a solution of the BGKBE (29) as specified above. Then, Theorem 3 dictates the truncation error for discretizing Ξ down to Q. In particular, for all i = 0, 1, ..., q - 1

$$\mathcal{E}(h) \equiv \frac{6\nu}{6\nu+1} \left[h^2 \frac{\mathrm{D}}{\mathrm{D}t} f_i^h + \frac{1}{3\nu} \left(f_i^h - \overline{M}_{\boldsymbol{f}^h,i}^{\mathrm{eq}} \right) \right] \in \mathcal{O}\left(h^2\right) \quad \text{in } I \times \Omega \times Q.$$
(131)

Considering $\mathcal{E}(h)|_{(t+(1/2)h^2,x+v_i(1/2)h^2)}$ and substituting the Taylor expansions and finite differences constructed in (119), (120), and (125), unfolds that

$$\frac{6\nu}{6\nu+1} \left\{ h^2 \frac{D}{Dt} f_i^h \left(t + \frac{1}{2} h^2 \right) + \frac{1}{3\nu} \left[f_i^h \left(t + \frac{1}{2} h^2 \right) - \overline{M}_{\mathbf{f}^h,i}^{eq} \left(t + \frac{1}{2} h^2 \right) \right] \right\} \\
\approx \frac{6\nu}{6\nu+1} \left(f_i^h \left(t + h^2 \right) - f_i^h(t) + \frac{1}{3\nu} \left\{ f_i^h(t) + \frac{1}{2} \left[f_i^h \left(t + h^2 \right) - f_i^h(t) \right] - \overline{M}_{\mathbf{f}^h,i}^{eq}(t) \right\} \right) \\
= f_i^h \left(t + h^2 \right) - f_i^h(t) + \frac{1}{3\nu+\frac{1}{2}} \left[f_i^h(t) - \overline{M}_{\mathbf{f}^h,i}^{eq}(t) \right] \in \mathcal{O} \left(h^2 \right) \tag{132}$$

for i = 0, 1, ..., q-1 and for all $t \in I_h$. The truncation error order is obtained from inserting the respective error terms $R_{t,x,v}^{(j)}$ for j = 0, 1, ..., 12.

Proposition 3. Assuming stability in terms of Definition 12, solutions to the family of LBEs \mathcal{G} converge weakly to solutions of the incompressible NSE (1) with second order limit-consistency and a truncation error $\mathcal{O}(\Delta x^2)$.

Proof. The weak convergence of \mathcal{G} with second order consistent discretization with $\epsilon \leftrightarrow h = \Delta x \sim \sqrt{\Delta t}$ is determined via the concatenation of weak solution functors

$$\mathcal{G} \xrightarrow{h\searrow 0}_{\mathcal{O}(h^2)} \text{NSE} \equiv \left(\mathcal{F} \xrightarrow{\epsilon\searrow 0}_{\mathcal{O}(\epsilon^2)} \text{NSE} \right) \circ \left(\mathcal{G} \xrightarrow{h\searrow 0}_{\mathcal{O}(h^2)} \mathcal{F} \right)$$
(133)

according to Lemma 2.

Remark 14. Here, we effectively derive the LBE by chaining Taylor expansions and finite differences with the inclusion of a shift by half a space-time grid spacing. As suggested in the literature [13, 53], the latter substitutes the implicity, resembles a Crank–Nicolson scheme, and unfolds the LBE as a finite difference discretization of the BGKBE. In addition, we couple the discretization to a sequencing parameter which is responsible for the weak convergence of mesoscopic solutions to solutions of the macroscopic target PDE. This finding aligns with recent works [5, 6] which rigorously express lattice Boltzmann methods in terms of finite differences for the macroscopic variables.

4 Conclusion

The notion of limit consistency is introduced for the constructive discretization towards an LBM for a given PDE. In particular, a family of LBEs G is consistently derived from a family of BGKBEs F which is known to rigorously limit towards a given partial differential IVP in the sense of weak solutions. Preparatively, the discrete velocity BGKBE FG is constructed by replacing the velocity space with a discrete subset. When completed, we discretize continuous space and time via chaining several finite difference approximations which leads to G. In the present example, all of the discrete operations retain the rigorously proven diffusive limit of the BGKBE towards the NSE on the continuous level.

It is to be noted that the term consistency in the derivation process refers to the level-by-level preservation of the *a priori* rigorously proven limit. As such, our approach presents itself as mathematically rigorous discretization procedure, which produces a numerical scheme with a proven limit towards the target equation under diffusive scaling. Albeit the incompressible Navier–Stokes equations (NSE) are used as an example target system, the current approach is extendable to any other PDE. In addition, the notion of limit consistency is flexible in the sense that it can be applied to relaxation systems without the knowledge of an underlying kinetic equation system limiting to the targeted PDE.

Hence, the sole constraint remaining, is the existence of an *a priori* known continuous moment limit which rigorously dictates the relaxation process.

Further, we provide a successive discretization by nesting conventional Taylor expansions and finite differences. The measuring of the truncation errors at all levels within the derivation enables to track the discretization state of the equations. Parametrizing the latter in advance allows to predetermine the link of discrete and relaxation parameters, which is primarily relevant to uphold the path towards the targeted PDE. The unfolding of LBM as a chain of finite differences and Taylor expansions under the relaxation constraint matches with results in the literature [6, 24] and thus validates the present work. Although, similarities to well-established references [25, 27] are present, it is to be stressed that the purpose of limit consistency is to touch base with the previous construction steps [47, 50] and enable a generic top-down design of LBM. Future studies as prepared in [45] will complete the coherent top-down procedure to derive LBMs for large classes of PDEs via assembling the perturbative construction of generic relaxation systems proposed in [47, 50] with the here derived consistent discretization.

Funding: This work was partially funded by the "Deutsche Forschungsgemeinschaft" (DFG, German Research Foundation) – project 382064892, KR 4259/8-2.

Author contribution statement: S. Simonis: Conceptualization, Methodology, Formal analysis, Validation, Investigation, Visualization, Writing - Original draft, Project administration, Resources; M. J. Krause: Conceptualization, Writing - Review & Editing, Supervision, Funding acquisition. All authors read and approved the final manuscript.

References

- [1] H. Babovsky. *Die Boltzmann-Gleichung: Modellbildung-Numerik-Anwendungen*. Springer/Vieweg+Teubner, 1998. doi:10.1007/978-3-663-12034-6.
- [2] M. Banda, A. Klar, L. Pareschi, and M. Seaid. Lattice-Boltzmann type relaxation systems and high order relaxation schemes for the incompressible Navier-Stokes equations. *Mathematics of Computation*, 77(262):943–965, 2008. doi:10.1090/S0025-5718-07-02034-0.
- [3] C. Bardos, F. Golse, and C. D. Levermore. Fluid dynamic limits of kinetic equations II: Convergence proofs for the Boltzmann equation. *Communications on Pure and Applied Mathematics*, 46(5):667–753, 1993. doi:10.1002/cpa.3160460503.
- [4] S. Bartels. *Numerical methods for nonlinear partial differential equations*, volume 47. Springer Cham, 2015. doi:10.1007/978-3-319-13797-1.
- [5] T. Bellotti. Truncation errors and modified equations for the lattice Boltzmann method via the corresponding Finite Difference schemes. *ESAIM: Mathematical Modelling and Numerical Analysis*, 57(3):1225–1255, 2023. doi:10.1051/m2an/2023008.
- [6] T. Bellotti, B. Graille, and M. Massot. Finite Difference formulation of any lattice Boltzmann scheme. Numerische Mathematik, 152:1–40, 2022. doi:10.1007/s00211-022-01302-2.
- [7] P. L. Bhatnagar, E. P. Gross, and M. Krook. A Model for Collision Processes in Gases. I. Small Amplitude Processes in Charged and Neutral One-Component Systems. *Physical Review E*, 94:511–525, 1954. doi:10.1103/PhysRev.94.511.
- [8] B. M. Boghosian, J. Yepez, P. V. Coveney, and A. Wagner. Entropic lattice Boltzmann methods. Proceedings of the Royal Society A, 457(2007):717–766, 2001. doi:10.1098/rspa.2000.0689.
- [9] F. Bouchut, F. R. Guarguaglini, and R. Natalini. Diffusive BGK approximations for nonlinear multidimensional parabolic equations. *Indiana University Mathematics Journal*, 49(2):723–749, 2000. doi:10.1512/iumj.2000.49.1811.
- [10] F. Caetano, F. Dubois, and B. Graille. A result of convergence for a mono-dimensional two-velocities lattice Boltzmann scheme. *Discrete and Continuous Dynamical Systems - S*, 2023. doi:10.3934/dcdss.2023072.
- [11] A. Caiazzo, M. Junk, and M. Rheinländer. Comparison of analysis techniques for the lattice Boltzmann method. Computers & Mathematics with Applications, 58(5):883–897, 2009. doi:10.1016/j.camwa.2009.02.011.
- [12] D. Dapelo, S. Simonis, M. J. Krause, and J. Bridgeman. Lattice-Boltzmann coupled models for advection-diffusion flow on a wide range of Péclet numbers. *Journal of Computational Science*, 51:101363, 2021. doi:10.1016/j.jocs.2021.101363.
- [13] P. J. Dellar. An interpretation and derivation of the lattice Boltzmann method using Strang splitting. *Computers & Mathematics with Applications*, 65(2):129–141, 2013. doi:10.1016/j.camwa.2011.08.047.

- [14] F. Dubois. Equivalent partial differential equations of a lattice Boltzmann scheme. Computers & Mathematics with Applications, 55(7):1441–1449, 2008. doi:10.1016/j.camwa.2007.08.003.
- [15] B. H. Elton, C. D. Levermore, and G. H. Rodrigue. Convergence of Convective–Diffusive Lattice Boltzmann Methods. SIAM Journal on Numerical Analysis, 32(5):1327–1354, 1995. doi:10.1137/0732062.
- [16] G. B. Folland. Advanced Calculus. Pearson Education (US), 2001.
- [17] A. N. Gorban. Hilbert's sixth problem: the endless road to rigour. *Philosophical Transactions of the Royal Society of London, Series A: Mathematical, Physical and Engineering Sciences*, 376(2118):20170238, 2018. doi:10.1098/rsta.2017.0238.
- [18] Z. Guo, C. Zheng, and B. Shi. Discrete lattice effects on the forcing term in the lattice Boltzmann method. *Physical Review E*, 65:046308, 2002. doi:10.1103/PhysRevE.65.046308.
- [19] Z. Guo, J. Li, and K. Xu. Unified preserving properties of kinetic schemes. *Physical Review E*, 107:025301, 2023. doi:10.1103/PhysRevE.107.025301.
- [20] M. Haussmann, S. Simonis, H. Nirschl, and M. J. Krause. Direct numerical simulation of decaying homogeneous isotropic turbulence—numerical experiments on stability, consistency and accuracy of distinct lattice Boltzmann methods. *International Journal of Modern Physics C*, 30(09):1950074, 2019. doi:10.1142/S0129183119500748.
- [21] M. Haussmann, P. Reinshaus, S. Simonis, H. Nirschl, and M. J. Krause. Fluid–Structure Interaction Simulation of a Coriolis Mass Flowmeter Using a Lattice Boltzmann Method. *Fluids*, 6(4):167, 2021. doi:10.3390/fluids6040167.
- [22] X. He and L.-S. Luo. Theory of the lattice Boltzmann method: From the Boltzmann equation to the lattice Boltzmann equation. *Physical Review E*, 56:6811–6817, 1997. doi:10.1103/PhysRevE.56.6811.
- [23] S. Jin. Asymptotic preserving (AP) schemes for multiscale kinetic and hyperbolic equations: a review. Rivista di Matematica della Universita di Parma, 3:177-216, 2012. URL https://ins.sjtu.edu.cn/people/ shijin/PS/AP.pdf.
- [24] M. Junk. A finite difference interpretation of the lattice Boltzmann method. *Numerical Methods for Partial Differential Equations*, 17(4):383–402, 2001. doi:10.1002/num.1018.
- [25] M. Junk and A. Klar. Discretizations for the Incompressible Navier-Stokes Equations Based on the Lattice Boltzmann Method. SIAM Journal of Scientific Computing, 22(1):1–19, 2000. doi:10.1137/S1064827599357188.
- [26] M. Junk and W.-A. Yong. Weighted L²-Stability of the Lattice Boltzmann Method. SIAM Journal on Numerical Analysis, 47(3):1651–1665, 2009. doi:10.1137/060675216.
- [27] M. Junk, A. Klar, and L.-S. Luo. Asymptotic analysis of the lattice Boltzmann equation. Journal of Computational Physics, 210(2):676–704, 2005. doi:10.1016/j.jcp.2005.05.003.
- [28] I. V. Karlin, A. Ferrante, and H. C. Öttinger. Perfect entropy functions of the Lattice Boltzmann method. *Europhysics Letters*, 47(2):182–188, 1999. doi:10.1209/epl/i1999-00370-1.
- [29] A. Klar. Relaxation Scheme for a Lattice–Boltzmann-type Discrete Velocity Model and Numerical Navier–Stokes Limit. *Journal of Computational Physics*, 148(2):416–432, 1999. doi:10.1006/jcph.1998.6123.
- [30] M. J. Krause. Fluid Flow Simulation and Optimisation with Lattice Boltzmann Methods on High Performance Computers - Application to the Human Respiratory System. Doctoral thesis, Karlsruhe Institute of Technology (KIT), 2010. URL https://publikationen.bibliothek.kit.edu/1000019768.
- [31] M. J. Krause, A. Kummerländer, S. J. Avis, H. Kusumaatmaja, D. Dapelo, F. Klemens, M. Gaedtke, N. Hafen, A. Mink, R. Trunk, J. E. Marquardt, M.-L. Maier, M. Haussmann, and S. Simonis. OpenLB—Open source lattice Boltzmann code. *Computers & Mathematics with Applications*, 81:258–288, 2021. doi:10.1016/j.camwa.2020.04.033.
- [32] A. Kummerländer, S. Avis, H. Kusumaatmaja, F. Bukreev, D. Dapelo, S. Großmann, N. Hafen, C. Holeksa, A. Husfeldt, J. Jeßberger, L. Kronberg, J. Marquardt, J. Mödl, J. Nguyen, T. Pertzel, S. Simonis, L. Springmann, N. Suntoyo, D. Teutscher, M. Zhong, and M. Krause. OpenLB Release 1.5: Open Source Lattice Boltzmann Code, Nov. 2022. URL https://doi.org/10.5281/zenodo.6469606.
- [33] P. Lallemand and L.-S. Luo. Theory of the lattice Boltzmann method: Dispersion, dissipation, isotropy, Galilean invariance, and stability. *Physical Review E*, 61:6546–6562, 2000. doi:10.1103/PhysRevE.61.6546.
- [34] P. Lallemand, L.-S. Luo, M. Krafczyk, and W.-A. Yong. The lattice Boltzmann method for nearly incompressible flows. *Journal of Computational Physics*, 431:109713, 2021. doi:10.1016/j.jcp.2020.109713.
- [35] P. D. Lax and R. D. Richtmyer. Survey of the stability of linear finite difference equations. *Communications on Pure and Applied Mathematics*, 9(2):267–293, 1956. doi:10.1002/cpa.3160090206.

- [36] J. Leray. Sur le mouvement d'un liquide visqueux emplissant l'espace. Acta Mathematica, 63:193–248, 1934. doi:10.1007/BF02547354.
- [37] R. J. LeVeque. Finite difference methods for ordinary and partial differential equations: steady-state and timedependent problems. SIAM, 2007. doi:10.1137/1.9780898717839.
- [38] P.-A. Masset and G. Wissocq. Linear hydrodynamics and stability of the discrete velocity Boltzmann equations. *Journal of Fluid Mechanics*, 897:A29, 2020. doi:10.1017/jfm.2020.374.
- [39] A. Mink, K. Schediwy, C. Posten, H. Nirschl, S. Simonis, and M. J. Krause. Comprehensive Computational Model for Coupled Fluid Flow, Mass Transfer, and Light Supply in Tubular Photobioreactors Equipped with Glass Sponges. *Energies*, 15(20):7671, 2022. doi:10.3390/en15207671.
- [40] S. Mischler. Uniqueness for the BGK-equation in \mathbb{R}^N and rate of convergence for a semi-discrete scheme. *Differential and Integral Equations*, 9(5):1119–1138, 1996. doi:10.57262/die/1367871533.
- [41] B. Perthame. Global existence to the BGK model of Boltzmann equation. *Journal of Differential Equations*, 82 (1):191–205, 1989. doi:10.1016/0022-0396(89)90173-3.
- [42] B. Perthame and M. Pulvirenti. Weighted L^{∞} bounds and uniqueness for the Boltzmann BGK model. Archive for Rational Mechanics and Analysis, 125:289–295, 1993. doi:10.1007/BF00383223.
- [43] L. Saint-Raymond. Discrete time Navier–Stokes limit for the BGK Boltzmann equation. *Communications in Partial Differential Equations*, 27(1-2):149–184, 2002. doi:10.1081/PDE-120002785.
- [44] L. Saint-Raymond. From the BGK model to the Navier-Stokes equations. Annales Scientifiques de le Ecole Normale Superieure, Ser. 4, 36(2):271–317, 2003. doi:10.1016/S0012-9593(03)00010-7.
- [45] S. Simonis. Lattice Boltzmann Methods for Partial Differential Equations. Doctoral thesis, Karlsruhe Institute of Technology (KIT), 2023. URL https://publikationen.bibliothek.kit.edu/1000161726.
- [46] S. Simonis and M. J. Krause. Forschungsnahe Lehre unter Pandemiebedingungen. Mitteilungen der Deutschen Mathematiker-Vereinigung, 30(1):43–45, 2022. doi:10.1515/dmvm-2022-0015.
- [47] S. Simonis, M. Frank, and M. J. Krause. On relaxation systems and their relation to discrete velocity Boltzmann models for scalar advection–diffusion equations. *Philosophical Transactions of the Royal Society of London*, *Series A*, 378(2175):20190400, 2020. doi:10.1098/rsta.2019.0400.
- [48] S. Simonis, M. Haussmann, L. Kronberg, W. Dörfler, and M. J. Krause. Linear and brute force stability of orthogonal moment multiple-relaxation-time lattice Boltzmann methods applied to homogeneous isotropic turbulence. *Philosophical Transactions of the Royal Society of London, Series A*, 379(2208):20200405, 2021. doi:10.1098/rsta.2020.0405.
- [49] S. Simonis, D. Oberle, M. Gaedtke, P. Jenny, and M. J. Krause. Temporal large eddy simulation with lattice Boltzmann methods. *Journal of Computational Physics*, 454:110991, 2022. doi:10.1016/j.jcp.2022.110991.
- [50] S. Simonis, M. Frank, and M. J. Krause. Constructing relaxation systems for lattice Boltzmann methods. Applied Mathematics Letters, 137:108484, 2023. doi:10.1016/j.aml.2022.108484.
- [51] M. Siodlaczek, M. Gaedtke, S. Simonis, M. Schweiker, N. Homma, and M. J. Krause. Numerical evaluation of thermal comfort using a large eddy lattice Boltzmann method. *Building and Environment*, 192:107618, 2021. doi:10.1016/j.buildenv.2021.107618.
- [52] E. Tadmor. A review of numerical methods for nonlinear partial differential equations. *Bulletin of the American Mathematical Society*, 49(4):507–554, 2012. doi:10.1090/S0273-0979-2012-01379-4.
- [53] S. Ubertini, P. Asinari, and S. Succi. Three ways to lattice Boltzmann: A unified time-marching picture. *Physical Review E*, 81:016311, 2010. doi:10.1103/PhysRevE.81.016311.
- [54] G. Wissocq and P. Sagaut. Hydrodynamic limits and numerical errors of isothermal lattice Boltzmann schemes. *Journal of Computational Physics*, 450:110858, 2022. doi:10.1016/j.jcp.2021.110858.
- [55] D. A. Wolf-Gladrow. Lattice-Gas Cellular Automata and Lattice Boltzmann Models: An Introduction. Lecture Notes in Mathematics. Springer Berlin, Heidelberg, 2000. doi:10.1007/b72010.
- [56] W. Zhao and W.-A. Yong. Maxwell iteration for the lattice Boltzmann method with diffusive scaling. *Physical Review E*, 95:033311, 2017. doi:10.1103/PhysRevE.95.033311.