Multiferroic Ti₃C₂T_x MXene with Tunable Ferroelectric-controlled High Performance Resistive Memory Devices

Rabia Tahir,^a Sabeen Fatima,^a Syedah Afsheen Zahra,^a Deji Akinwande,^b Syed Rizwan^a*
^a Physics Characterization and Simulations Lab (PCSL), Department of Physics, School of Natural Sciences, National University of Sciences and Technology (NUST), H-12 Islamabad, Pakistan.
^b Microelectronics Research Center, The University of Texas at Austin, Austin, TX 78758, USA.

Corresponding author: Syed Rizwan; Email: syedrizwanh83@gmail.com

Abstract

Multiferroic (MF) devices based on simultaneous ferroelectric and ferromagnetic phenomena are considered to be promising candidates for future bi-functional micro/nano-electronics. The multiferroic phenomena in two-dimensional materials is rarely reported in literature. We reported a simple approach to reveal frequency-dependent ferroelectricity and mutiferroicity in $Ti_3C_2T_x$ MXene film at room-temperature. To study the frequency and poling effect on ferroelectricity as well as multiferroicity, we performed electric polarization vs. electric field measurement at different external frequencies measured under zero and non-zero static magnetic fields. In order to further investigate this effect, the magneto-electric (ME) coupling was also performed to confirm the multiferroic nature of our synthesized Ti₃C₂T_x MXene film. The ferroelectric hysteresis effect was attributed to the switching of electric domain walls under low frequencies that continue to respond to at much extent to the higher frequencies. The coupling between disordered electric dipoles with local spin moments could cause presence of strong magneto-electric coupling. Moreover, the bipolar resistive switching in trilayer memory devices also supports the ferroelectric behavior of HT- Ti₃C₂T_x MXene film and showed uniform repeatability in switching behavior due to minimum dielectric loss inside ferroelectric HT-Ti₃C₂T_x MXene along with improved on/off ratio in comparison to non-ferroelectric Ti₃C₂T_x MXene. The unique multiferroic behavior along with ferroelectric-tuned memristor devices reported here at room temperature will help understand the intrinsic nature of 2D materials and will establish novel data storage devices.

Keywords: Ferroelectricity, MXene Multiferroic, Ferroelectric-Memristors, Magnetoelectric Coupling

Introduction

Materials that primarily exhibit more than one ferroic orders (ferroelectric, ferromagnetic, etc) simultaneously are referred to as mutiferroics (MF) offering massive technological benefits [1, 2]. In MF materials, either an external electric field can switch/ tune the magnetic spins and/or an external magnetic field can polarize the electric domains. As a consequence of this coupling between different ferroic orders, these MF materials can also generate strong magneto-electric (ME) coefficient [3]. Consequently, MF offer bi-functional logic states which are used in wide spectrum of new electronics applications [4] which are absent in mono-ferroic ordered systems. Hence, the data can be stored in both electric and magnetic states and the ferroelectric polarization can be used to write data with the help of electric field and can be read using a magnetic field [5].

An additional degree of freedom is provided by MF systems in the designing of novel devices such as energy storage, actuators and transducers [3]. Theoretically, an intrinsic ferroelectricity is predicted in many 2D materials such as $InSe_3$, $1T-MoS_2$ and $CulnP_2S_6$ [6] however, experimental observation of such an effect is still rare. The new emerging class of 2D materials, i.e. MXenes with the general representative formula $M_{n+1}X_nT_x$ (n=1-3), where M belongs to early transition metal (Ti, Mo, Nb, and so on), X shows the presence of carbon or nitrogen and in some cases both of them while T_x represents the surface termination (-O,-F,-OH) groups, have attracted considerable attention owing to variety of physical properties [7]. Until now, MXenes offer great potential for applications such as electrochemical energy conversion (batteries, supercapacitors) [8], sensors (bio, electrochemical) [9], optical (photonics, lasers) [10] and electromagnetic (EMI effect) [11] however, lack of understanding forbid MXenes to be a suitable candidate for data storage application.

Here in this work, we have reported a detailed study on dependence of newly discovered ferroelectricity and multiferroicity in 2D $Ti_3C_2T_x$ MXene on factors such as frequency, electric-poling, effect of static magnetic field on ferroelectric curves, etc at room temperature [12]. We

believe our report will help understand further the multiferroic effect in 2D materials which are key to develop future data storage devices and next generation photovoltaic technology. Also, both the air exposed MXene ($Ti_3C_2T_x$ - non-ferroelectric) and heat-treated MXene (HT- $Ti_3C_2T_x$) were further implemented in resistive random access memory devices and observed high on/off ratio with an excellent reproducibility at room temperature.

Experimentation

Firstly, the $Ti_3C_2T_x$ MXene was prepared by selective etching of Al from Ti_3AlC_2 MAX phase. The process of etching was started by slowly adding 1g of Ti₃AlC₂ MAX powder in Teflon-lined vessel containing 1:3:5 volume ratio of 48 wt % of hydrofluoric acid (HF, 1ml), de-ionized water (DI H₂O, 3ml) and 37 wt % of hydrochloric acid (HCl, 2ml) under constant stirring at 450 rpm and 35 °C. After 24 hours, the obtained solution was washed with DI H_2O until pH>7 is obtained. After every washing, the supernatant was discarded in order to get rid of any impure ion. The obtained $Ti_3C_2T_x$ MXene was then filtered and dried overnight in vacuum oven at room temperature. Second, for the delamination, $Ti_3C_2T_x$ MXene was dispersed in lithium chloride (LiCl, 99%) and DI H₂O (20ml) and continuously shaken for about 10 min. Then the solution was left for 24 hours under constant stirring of 300 rpm. After this process, the intercalated disperse solution was dispersed in DI H₂O and centrifuged for 5 min at 3500 rpm. A stable colloidal MXene solution was obtained after the repeated process of centrifuge and complete removal of supernatant. This process is repeated until clay like sediment is obtained. Then, sediment was diluted with DI H_2O and centrifuge for 30 min at 3500 rpm. Once done, the obtained supernatant was vacuum filtered with the help of Celguard membrane in order to form free standing film. The obtained $Ti_3C_2T_x$ MXene free standing film was heated at 100 °C under ambient environment in order to get optimum oxidation of our sample [12, 13]. The synthesis of $Ti_3C_2T_x$ MXene Free-standing film and its oxidation is shown in Figure 1.



Figure 1: Synthesis and oxidation of $Ti_3C_2T_x$ MXene free-standing film.

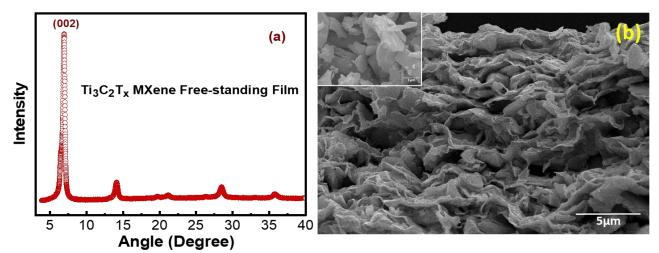


Figure 2: (a) XRD pattern of $Ti_3C_2T_x$ MXene Free-standing Film, (b) SEM image of $Ti_3C_2T_x$ MXene Free-standing film.

Device Fabrication

For fabrication of the memory device, palladium (Pd) metal was deposited over the SiO_2/Si substrate as bottom electrode. Further, the air exposed non-ferroelectric MXene ($Ti_3C_2T_x$) and heat-treated ferroelectric MXene (HT- $Ti_3C_2T_x$) were implemented as middle insulated layers followed by spin-coated rGO employed as top metal electrode to complete the trilayer rGO/MXene/Pd memory scheme.

Result and discussion

Figure 2(a) shows the X-ray diffraction (XRD) pattern of $Ti_3C_2T_x$ MXene free-standing film measured using Drone X-ray diffractometer. The intensity of the (002) plane is the highest among all that exists at around 60° which is an indication of successful chemical etching and delamination processes [14]. **Figure 2(b)** presents the surface morphology images taken using

scanning electron microscope (SEM) of $Ti_3C_2T_x$ MXene free-standing film whereas the inset shows the image of MAX powder. It is evident from the morphology that the $Ti_3C_2T_x$ MXene successfully formed the layered structure with clear spread among the sheets.

To test the frequency-dependent ferroelectric and multiferroic behavior of free-standing $Ti_3C_2T_x$ MXene film, the Precision Multiferroic II (Precision Material Analyzer) by Radiant Technologies Inc. tester was used at room-temperature. The free-standing $Ti_3C_2T_x$ MXene film of about 20 μ m thick was mounted on the ferroelectric test stage to observe the ferroelectric response.

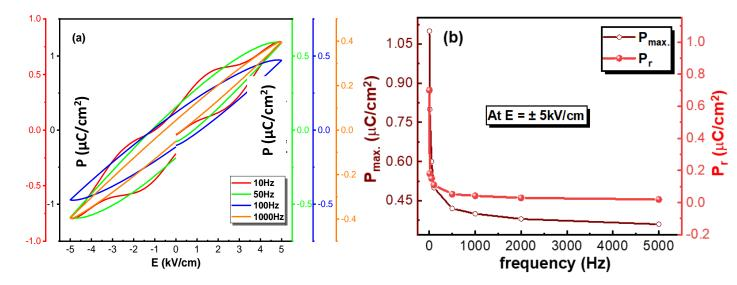


Figure 3: (a) Ferroelectric hysteresis loops at different frequency ranges, (b) P_r , P_{max} versus frequency ranges at ± 5 kV/cm of heat treated $Ti_3C_2T_x$ MXene film measured at room temperature.

Figure 3(a) presents the polarization vs. electric field (P-E) hysteresis loops for Ti₃C₂T_x MXene film measured at different frequencies ranging from 10 Hz to 1 kHz at room–temperature. The curves clearly show typical ferroelectric behavior. At different frequencies, the polarization values increase due to electric dipole alignment in the direction of the applied electric field reaching to their respective maximum polarization (P_{max}) values. It can be seen from the figure that the polarization curve measured at 10 Hz is wavy that maybe perhaps due to the leakage current because of contribution of the free charges on conductive surface of Ti₃C₂T_x MXene film [15]. In literature, researchers have discussed this effect due to either the coexistence of ferroelectric-antiferroelectric phase [16, 17] or constraints on ferroelectric domain walls due to structural defects [18]. We believe that the wavy ferroelectric curves in our case is due to the structural defects induced in the heat-treated samples. The P-E curves retain their ferroelectric

nature at all frequencies however, at relatively higher frequencies, the P-E curve becomes more linear keeping intact its remanence effect. This can be due to suppression of dipole switching [19]. One possibility of the presence of ferroelectricity was recently attributed to the formation of TiO₂ layer on top of the Ti₃C₂T_x MXene after heat treatment [12]. Besides, it was also theoretically predicted that TiO₂ can establish ferroelectricity as a result of induced (non-axial) strain which can produce the large polarization [20]. Also, the Ti-O bond length plays a key role as minor perturbation could possibly induce the ferroelectricity in the system [21-23].

The good quality ferroelectric behavior can be concluded from symmetric and well-shaped P-E hysteresis loops. The area of P-E loops is found to decrease with increase in frequency of the applied electric field. The reason of this effect might be the presence of free mobile charges and parasitic charges that create high concentration of charge traps [24]. At low frequency, the total

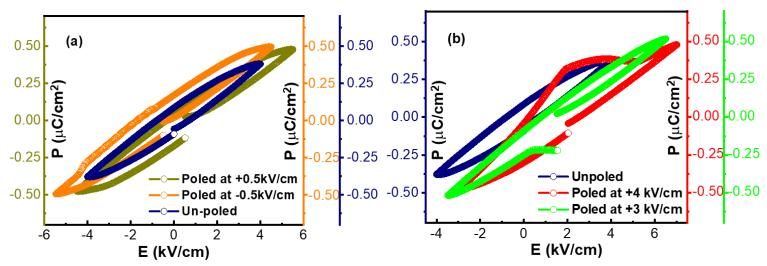


Figure 4(a): P-E hysteresis loop of un-poled and poled sample at ± 0.5 kV/cm electric field, (b) Un-poled and poled sample at +3 and +4 kV/cm electric field at 100 Hz frequency of heat treated Ti₃C₂T_x MXene film measured at room temperature.

polarization effect arises from these free charges. Hence, the P_r values are increased with the decrease of frequency. In **Figure 3(b)**, the remanence polarization (P_r) and saturation polarization (P_{max}) at fixed applied electric field are shown under different frequency ranges. It can be seen that the polarization values decrease as the frequency of electric field is increased. The reason that polarization values are strongly dependent on frequency is essentially because of switching of the domain walls under different frequencies [25]. At low frequency, the ferroelectric domains switch their orientation along the field but during the alignment of electric dipoles, an opposing

force is faced by the domain walls just like viscosity or resistive forces. When the frequency is further increased, the domain wall switching speed also increases therefore, these forces play a key role as more field is required to surpass these forces. At higher frequency, the clear degradation of polarization values can be seen owing to a few domain walls that are unable to respond to applied field [26].

Figure 4 shows P-E hysteresis loops under un-poled and poled electric fields at 100 Hz. There is an obvious change that can be observed in both the cases. The phenomena of poling help in the alignment of domains in the direction of poled field which produces the same domain structure as for the single crystal [27]. Generally, if the poling time is long enough then it will stabilize the orientation of electric dipoles [28]. During this phenomena, the motion of free mobile charges help to compensate the electric displacement which is discontinued at the interface of domain walls [29-30]. However, the electric dipoles can be aligned in the absence of interfacial charges but due to depolarization fields, these domains are relaxed back to their random (original) orientations. Theoretically, the interfacial charges play an important role if the poling time exceeds from the relaxation time of domains. These charges help domains to fully align despite the fact that applied poled electric field is small [31].

In **Figure 4(a)**, the P_r at low poled values of -0.5 kV/cm (orange color) can be attributed to the two factors; firstly, the alignment of electric dipoles and secondly, the interfacial charges. Furthermore, the increase in the P_r value might be resulted from the poling field which favored the domain orientations by inducing the strain domain structure [27]. The P_r value decreases at higher poled values of +3 kV/cm and +4 kV/cm (green and red colors in **Figure 4(b)**), which is the value around coercive field, that may be because of the unwanted excess interfacial charges which are unstable and thus, unable to respond to the poled electric field [28]. Also, the reason of slightly unsaturated P-E loops is because of conducting nature of $Ti_3C_2T_x$ MXene film which results in constant constraints on domain switching [32].

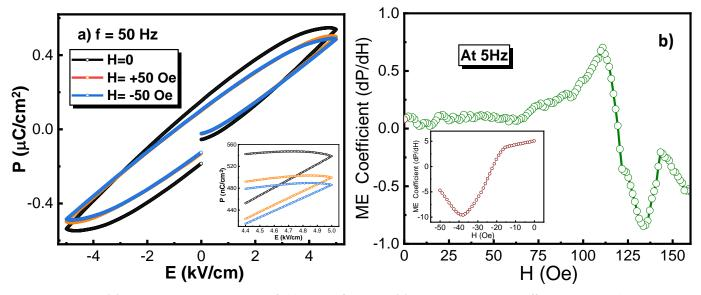


Figure 5: (a) The P-E loop in static magnetic field at 50 Hz frequency, (b) The magnetoelectric coefficient versus applied DC magnetic field at 5Hz frequency of heat treated Ti₃C₂T_x MXene film measured at room temperature.

Figure 5(a) shows the Polarization vs. electric field loops measured under static magnetic fields, i.e. 0 Oe, and ± 50 Oe, respectively. The asymmetry in P-E curves in the absence and presence of magnetic fields clearly indicates the magnetic field control of electric polarization. The change in polarization values such as P_{max} and P_r, as shown in the inset of Figure 5(a), indicates that it is possible to tune and switch the ferroelectric domains in the presence of static magnetic field. This is also an evidence of possibility of strong ME coupling [33] in Ti₃C₂T_x MXene film at room temperature. One possible explanation for the decrease in polarization value by applying static \pm 50 Oe magnetic field could be the fact that even small magnetic field can trigger the magnetic spin states to develop [34]. Figure 5(b) shows the magnetoelectric coupling versus applied DC magnetic field at 5 Hz frequency. In order to explain the ME coupling, some models are suggested based on the magnetic symmetry [35]. Among these suggested models, the spin-orbital coupling comes into play for introducing the ME effect [36]. It is expected that the cause of ME phenomena is the coupling between disordered electric dipoles with local spin moments. Additionally, the spin-pair correspondence between ME coupling and neighboring spins causes the existence of negative value of ME coupling [37] as shown in Figure 5(b). The possible presence of different phases of TiO, TiO₂ and Ti₃C₂/TiO₂ may further cause the ferromagnetic effect at room temperature [12, 38]. While the magnetic field dependence on magnetostriction causes initial increase in ME coefficient by increase in the magnetic field but further increase in field results in degradation of ME coefficient [39]. Also, when the magnetic field is applied, the domains start to grow which causes increase in ME coefficient. However, after the saturation point of domain

growth, further increase in magnetic field causes the deformation of domains and decreases ME coupling. This phenomenon happens because the deformation of domains and ME effect are directly proportional to each other [40-42]. Furthermore, the large and small peaks observed around 100 Oe and 150 Oe are possibly due to the existence of different phases namely TiO, TiO₂ and Ti₃C₂/TiO₂. Our report presents an in-depth analysis of very recent report on the effect which extends further understanding of 2D layered MXenes for potential data storage applications.

Figure 6(a) shows the basic trilayer schematic of rGO/ MXene/Pd memory device in which both, the air exposed non-ferroelectric $Ti_3C_2T_x$ as well as heat-treated ferroelectric $HT-Ti_3C_2T_x$ films were used as middle active layer to test two separate memory devices to explore tenability of the device using ferroelectricity derived in our MXene. In Figure 6(b-c), first 4 switching cycles of rGO/air exposed $Ti_3C_2T_x/Pd$ as well as rGO/HT- $Ti_3C_2T_x/Pd$ are represented. Both the devices showed bipolar resistive switching with positive SET and negative RESET states. In rGO/air exposed $Ti_3C_2T_x/Pd$ device, the bias of ±4V is applied across the loop to check switching behavior for which, SET state is achieved at approximately 2.5 V and the RESET state at 2.3 V. The maximum current in device is higher in both SET and RESET states for the first switching cycle. After that, the switching behavior becomes approximately symmetric from 2^{nd} to 4^{th} cycles for both positive as well as negative bias polarities. In rGO/HT- $Ti_3C_2T_x/Pd$ device, a positive bias of +12 V is applied to achieve SET state while -8 V is applied to achieve RESET state of the memory device. Also, there is no difference in device behavior for first and last switching cycle that shows its good reproducibility.

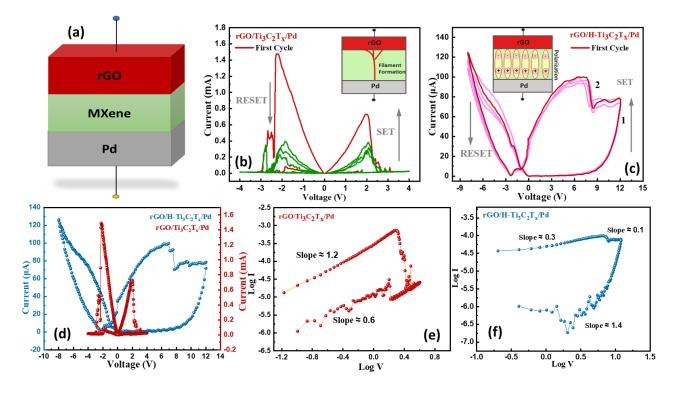


Figure 6: (a) schematic representation of trilayer memory device. (b) Resistive switching behavior of rGO/ $Ti_3C_2T_x$ /Pd and (c) $rGO/HT-Ti_3C_2T_x/Pd$, (d) first cycle of both rGO/ $Ti_3C_2T_x/Pd$ and rGO/HT- $Ti_3C_2T_x/Pd$ memory devices, (e) double logarithmic graph of $rGO/Ti_3C_2T_x/Pd$ as well as (f) rGO/HT- $Ti_3C_2T_x/Pd$ memory device.

Figure 6(d) shows the comparison of the very first cycle of both, rGO/Ti₃C₂T_x/Pd and rGO/HT-Ti₃C₂T_x/Pd memory devices. In rGO/Ti₃C₂T_x/Pd, the maximum current in SET state is lower in comparison to RESET state which may be attributed to the more carrier conduction when the negative voltage is applied to rGO top electrode. As a result of which, the charge carriers (absorbed during low resistance state (LRS) from MXene middle layer) along with trapped electrons inside the rGO layers [43] will be desorbed and travel along the conducting filament providing more current at negative bias. In rGO/HT-Ti₃C₂T_x/Pd device, at first, there is zero current at zero volt while on increasing the bias along with the switching carrier, the polar domains also help in establishing the SET states. The non-zero current at zero volt may be attributed to the remanence effect of the ferroelectric domains inside HT-Ti₃C₂T_x. On reversing the voltage, RESET state was achieved with rupturing of carrier conduction filament. In RESET state, the zero current has been achieved at around -2.3 V. This asymmetric switching behavior inside the device [44]. MXene (Ti₃C₂T_x) along with small terminations can act as a dielectric medium but with its conducting nature, also possess leakage

current as a result of dielectric loss [45]. This loss may be attributed to the decrease in current level for rGO/Ti₃C₂T_x/Pd device in second to last switching cycle. The loss can be minimized by its coupling with ferroelectric domains [46]. Here, with the heat-treatment, MXene itself converted into a ferroelectric medium which upon using as the middle layer within rGO/HT-Ti₃C₂T_x/Pd memory device, provided an overall improved switching behavior with better on/off ratio. In both the devices, the SET switching voltages are in compliment with the electric field values applied to MXene for polarization. The double logarithmic graphs of both devices are also presented inside figure 6(e-f) for illustration of conduction mechanism. The slope values equal to 1 support Ohmic conduction while the values greater than 1 support charge trapped SCLC conduction mechanism.

Conclusion

The $Ti_3C_2T_x$ MXene free-standing film was synthesized and heat-treated at optimized temperature in order to explore hidden multiferroic nature. To investigate the ferroelectricity at room temperature, the polarization vs. electric field (P-E) loops were measured at different frequencies that showed typical ferroelectric behavior at all frequencies. Furthermore, the magneto-electric coupling was confirmed by asymmetric P-E loops measured under static magnetic field which was further confirmed by performing ME coupling measurement. The reason that polarization values are strongly dependent on frequency is essentially because of switching of the domain walls under different frequencies. Furthermore, it is possible to tune and switch the ferroelectric domains in the presence of static magnetic field. While either an external electric field can tune or switch the magnetic spins and/or an external magnetic field can polarize the electric domains. As a consequence of the coupling between different ferric orders ME coefficient is originated. Therefore, the MF nature of $Ti_3C_2T_x$ MXene free standing film at room temperature, opens the new gate for researcher to further investigate and utilization of multifunctional properties of prepared sample in future micro-electronic devices. The memristive device testing also showed a clear switching behavior in the presence of ferroelectric MXene that provided improved switching behavior with minimized dielectric loss inside the $rGO/HT-Ti_3C_2T_x/Pd$ device.

Authors contribution

Rabia Tahir performed testing, analysis and write-up of results, Sabeen Fatima helped in device fabrication, memory testing & analyzing, Syedah Afsheen Zahra helped in materials synthesis,

Deji Akinwande helped understand the memory phenomena and Syed Rizwan conceived the idea and supervised the project.

Acknowledgement

The authors thank the Higher Education Commission (HEC) of Pakistan for providing research funding under the Project No.: 20-14784/NRPU/R&D/HEC/2021.

Data Availability

The data will be available on demand.

References

- 1. Eerenstein, Wilma, N. D. Mathur, and James F. Scott. "Multiferroic and magnetoelectric materials." *nature* 442, no. 7104 (2006): 759-765.
- Zhou, Y., Y. X. Ye, S. H. Zhou, Z. J. Feng, S. J. Yu, M. G. Chen, and J. C. Zhang. "Frequency and field dependence of magnetoelectric coupling in multiferroic particulate composites." *The European Physical Journal Applied Physics* 56, no. 3 (2011): 30201.
- Ortega, N., Ashok Kumar, J. F. Scott, and Ram S. Katiyar. "Multifunctional magnetoelectric materials for device applications." *Journal of Physics: Condensed Matter* 27, no. 50 (2015): 504002.
- 4. Ramesh, Ramaroorthy, and Nicola A. Spaldin. "Multiferroics: progress and prospects in thin films." *Nature materials* 6, no. 1 (2007): 21-29.
- 5. Wood V E and Austin A E 1975 Magnetoelectric Interaction Phenomena in Crystals ed A J Freeman and H Schmid (Newark, NY: Gordon and Breach)
- Guan, Zhao, He Hu, Xinwei Shen, Pinghua Xiang, Ni Zhong, Junhao Chu, and Chungang Duan. "Recent progress in two-dimensional ferroelectric materials." *Advanced Electronic Materials* 6, no. 1 (2020): 1900818.
- Gogotsi, Yury, and Babak Anasori. "The rise of MXenes." ACS nano 13, no. 8 (2019): 8491-8494.
- 8. Pang, Jinbo, Rafael G. Mendes, Alicja Bachmatiuk, Liang Zhao, Huy Q. Ta, Thomas Gemming, Hong Liu, Zhongfan Liu, and Mark H. Rummeli. "Applications of 2D MXenes in

energy conversion and storage systems." *Chemical Society Reviews* 48, no. 1 (2019): 72-133.

- Szuplewska, Aleksandra, Dominika Kulpińska, Artur Dybko, Michał Chudy, Agnieszka Maria Jastrzębska, Andrzej Olszyna, and Zbigniew Brzózka. "Future applications of MXenes in biotechnology, nanomedicine, and sensors." *Trends in biotechnology* 38, no. 3 (2020): 264-279.
- Fu, Bo, Jingxuan Sun, Cong Wang, Ce Shang, Lijun Xu, Jiebo Li, and Han Zhang. "MXenes: Synthesis, optical properties, and applications in ultrafast photonics." *Small* 17, no. 11 (2021): 2006054.
- Shahzad, Faisal, Mohamed Alhabeb, Christine B. Hatter, Babak Anasori, Soon Man Hong, Chong Min Koo, and Yury Gogotsi. "Electromagnetic interference shielding with 2D transition metal carbides (MXenes)." *Science* 353, no. 6304 (2016): 1137-1140.
- R. Tahir, S. A. Zahra, U. Naeem, and Syed Rizwan. "Emergence of strong roomtemperature ferroelectricity and multiferroicity in 2D-Ti₃C₂T_x free-standing MXene film." arXiv:2207.00893 (2022).
- Low, Jingxiang, Liuyang Zhang, Tong Tong, Baojia Shen, and Jiaguo Yu. "TiO₂/MXene Ti₃C₂ composite with excellent photocatalytic CO₂ reduction activity." *Journal of Catalysis* 361 (2018): 255-266.
- 14. Shuck, Christopher E., Asia Sarycheva, Mark Anayee, Ariana Levitt, Yuanzhe Zhu, Simge Uzun, Vitaliy Balitskiy, Veronika Zahorodna, Oleksiy Gogotsi, and Yury Gogotsi. "Scalable synthesis of Ti₃C₂T_x mxene." *Advanced Engineering Materials* 22, no. 3 (2020): 1901241.
- Prajapati, Pragyanand, and Akhilesh Kumar Singh. "Band gap tuning of ferroelectric PbTiO₃ by Mo doping." *Journal of Materials Science: Materials in Electronics* 33, no. 5 (2022): 2550-2565.
- Merz, Walter J. "Double Hysteresis Loop of BaTi O₃ at the Curie Point." *Physical Review* 91, no. 3 (1953): 513.
- Yun, Sining. "Double Hysteresis Loop in BaTiO₃-Based Ferroelectric Ceramics" In Ferroele ctrics: Characterization and Modeling, edited by Mickaël Lallart. London: IntechOpen, (2011). 10.5772/16502.

- 18. Tan, Qi, Jianxing Li, and Dwight Viehland. "Role of lower valent substituent-oxygen vacancy complexes in polarization pinning in potassium-modified lead zirconate titanate." *Applied physics letters* 75, no. 3 (1999): 418-420.
- 19. Mai, Manfang, Andreas Leschhorn, and Herbert Kliem. "The field and temperature dependence of hysteresis loops in P (VDF–TrFE) copolymer films." *Physica B: Condensed Matter* 456 (2015): 306-311.
- 20. Liu, Yong, Lihong Ni, Zhaohui Ren, Gang Xu, Chenlu Song, and Gaorong Han. "Negative pressure induced ferroelectric phase transition in rutile TiO₂." *Journal of Physics: Condensed Matter* 21, no. 27 (2009): 275901.
- Barrett, John H. "Dielectric constant in perovskite type crystals." *Physical Review* 86, no. 1 (1952): 118.
- 22. Ang, Chen, Zhi Yu, P. M. Vilarinho, and J. L. Baptista. "B i: SrTiO₃: A quantum ferroelectric and a relaxor." *Physical Review B* 57, no. 13 (1998): 7403.
- 23. Mitsui, T., and William Blackburn Westphal. "Dielectric and X-Ray Studies of Ca_xBa _{1- x}Ti₃ and Ca_x Sr_{1- x}TiO₃." *Physical Review* 124, no. 5 (1961): 1354.
- 24. Mukherjee, Ayan, Soumen Basu, P. K. Manna, S. M. Yusuf, and Mrinal Pal. "Giant magnetodielectric and enhanced multiferroic properties of Sm doped bismuth ferrite nanoparticles." *Journal of Materials Chemistry C* 2, no. 29 (2014): 5885-5891.
- 25. Scott, J. F. "Models for the frequency dependence of coercive field and the size dependence of remanent polarization in ferroelectric thin films." *Integrated Ferroelectrics* 12, no. 2-4 (1996): 71-81.
- 26. Hussain, Abid, Nidhi Sinha, Abhilash J. Joseph, Sahil Goel, and Binay Kumar. "Ferroelectric Sb-doped PMN-PT crystal: high electromechanical response with true-remanent polarization and resistive leakage analyses." *Journal of Materials Science: Materials in Electronics* 29, no. 22 (2018): 19567-19577.
- 27. Rachakom, A., S. Jiansirisomboon, and A. Watcharapasorn. "Effect of poling on piezoelectric and ferroelectric properties of Bi0. 5Na0. 5Ti1-xZrxO3 ceramics." *Journal of Electroceramics* 33, no. 1 (2014): 105-110.

- Kwok, Kin Wing, S. T. Lau, C. K. Wong, and F. G. Shin. "Effects of electrical conductivity on poling of ferroelectric composites." *Journal of Physics D: Applied Physics* 40, no. 21 (2007): 6818.
- 29. Mohanty, Hari Sankar, Tapabrata Dam, Hitesh Borkar, Dhiren K. Pradhan, K. K. Mishra, Ashok Kumar, Balaram Sahoo et al. "Structural transformations and physical properties of (1– x) Na_{0.5}Bi_{0.} TiO_{3-x}BaTiO₃ solid solutions near a morphotropic phase boundary." *Journal* of Physics: Condensed Matter 31, no. 7 (2018): 075401.
- 30. Borkar, Hitesh, M. Tomar, Vinay Gupta, James Floyd Scott, and Ashok Kumar. "Anomalous change in leakage and displacement currents after electrical poling on lead-free ferroelectric ceramics." *Applied Physics Letters* 107, no. 12 (2015): 122904.
- 31. Kwok, K.W., Wong, C.K., Zeng, R. and Shin, F.G., 2005. AC Poling study of lead zirconate titanate/vinylidene fluoride-trifluoroethylene composites. *Applied Physics A*, 81(1), pp.217-222.
- 32. Chowdhury, Ujjal, Sudipta Goswami, Dipten Bhattacharya, Arindam Midya, and P. Mandal. "Determination of intrinsic ferroelectric polarization in lossy improper ferroelectric systems." *Applied Physics Letters* 109, no. 9 (2016): 092902.
- Mandal, M., Sriparna Chatterjee, and V. R. Palkar. "Multifunctional behavior of ZnO supported Bi1– xDyxFeO3 nanorods." *Journal of Applied Physics* 110, no. 5 (2011): 054313.
- Ruff, Alexander, Alois Loidl, and Stephan Krohns. "Multiferroic hysteresis loop." *Materials* 10, no. 11 (2017): 1318.
- 35. Ortega, N., Kumar, A., Scott, J.F. and Katiyar, R.S., 2015. Multifunctional magnetoelectric materials for device applications. *Journal of Physics: Condensed Matter*, *27*(50), p.504002.
- 36. Hemberger, Joachim, Peter Lunkenheimer, Robert Fichtl, H-A. Krug von Nidda, Vladimir Tsurkan, and Alois Loidl. "Relaxor ferroelectricity and colossal magnetocapacitive coupling in ferromagnetic CdCr₂S₄." *Nature* 434, no. 7031 (2005): 364-367.
- Pradhan, Dhiren K., Venkata S. Puli, Satya Narayan Tripathy, Dillip K. Pradhan, J. F. Scott, and Ram S. Katiyar. "Room temperature multiferroic properties of Pb (Fe0. 5Nb0. 5) O₃– Co_{0. 56}Zn_{0. 35}Fe₂O₄ composites." *Journal of Applied Physics* 114, no. 23 (2013): 234106.

- Wei, Xiaohui, Ralph Skomski, B. Balamurugan, Z. G. Sun, Stephen Ducharme, and David J. Sellmyer. "Magnetism of TiO and TiO₂ nanoclusters." *Journal of Applied Physics* 105, no. 7 (2009): 07C517.
- Pradhan, D. K., R. N. P. Chowdhury, and T. K. Nath. "Magnetoelectric properties of PbZr_{0.} ₅₃Ti_{0. 47}O₃-Ni_{0. 65}Zn_{0. 35}Fe₂O₄ multiferroic nanocomposites." *Applied Nanoscience* 2, no. 3 (2012): 261-273.
- 40. Van Suchtelen, J. "Product properties: a new application of composite materials." *Phillips Research Reports* 27 (1972): 28-37.
- 41. Fiebig, Manfred. "Revival of the magnetoelectric effect." *Journal of physics D: applied physics* 38, no. 8 (2005): R123.
- 42. Gualdi, A. J., F. L. Zabotto, D. Garcia, A. Bhalla, R. Guo, P. C. de Camargo, and A. J. A. de Oliveira. "Understanding the dynamic magnetization process for the magnetoelectric effect in multiferroic composites." *Journal of Applied Physics* 119, no. 12 (2016): 124110.
- Fatima S., Bin X., Mohammad M. A., Akinwande D., and Rizwan S. "Graphene and MXene Based Free-Standing Carbon Memristors for Flexible 2D Memory Applications." Advanced Electronic Materials 8, no. 1. (2021): 2100549.
- Mengdi Qian, Ignasi Fina, Florencio Sánchez, and Josep Fontcuberta, Asymmetric Resistive Switching Dynamics in BaTiO3 Tunnel Junctions, Advanced Electronic Materials 5, no. 1. (2019): 1800407.
- 45. Tu, S.; Jiang, Q.; Zhang, X.; Alshareef, H. N. Large Dielectric Constant Enhancement in MXene Percolative Polymer Composites. ACS Nano 2018, 12 (4), 3369–3377.
- Sujoy Kumar Ghosh, Jinyoung Kim, Minsoo P. Kim, Sangyun Na, Jeonghoon Cho, Jae Joon Kim, and Hyunhyub Ko, Ferroelectric Multilayer Nanocomposites with Polarization and Stress Concentration Structures for Enhanced Triboelectric Performances, *ACS Nano* 2020, 14, 6, 7101–7110.