TENSOR REGULARIZED TOTAL LEAST SQUARES METHOD WITH APPLICATIONS TO IMAGE AND VIDEO DEBLURRING

FEIYANG HAN *, YIMIN WEI[†], AND PENGPENG XIE[‡]

Abstract. Total least squares (TLS) is an effective method for solving linear equations with the situations, when noise is not just in observation matrices but also in mapping matrices. Moreover, the Tikhonov regularization is widely used in plenty of ill-posed problems. In this paper, we extend the regularized total least squares (RTLS) method from the matrix form due to Golub, Hansen and O'Leary, to the tensor form proposing the tensor regularized total least squares (TR-TLS) method for solving ill-conditioned tensor systems of equations. Properties and algorithms about the solution of the TR-TLS problem, which might be similar to those of the RTLS, are also presented and proved. Based on this method, some applications in image and video deblurring are explored. Numerical examples illustrate the TR-TLS, compared with the existing methods.

Key words. Tikhonov Regularization, Total Least Squares, Tensor T-product, Image Processing, Video Deblurring

AMS subject classifications. 15A18, 15A69, 65F15, 65F10.

1. Introduction. Regularized total least squares method (RTLS) is a practical technique for solving ill-conditioned overdetermined linear problems and discrete linear ill-posed problems. This method consists of two important parts, the total least squares (TLS) and the Tikhonov regularization. Among them, the TLS method was proposed by Golub and Van Loan in 1980 [19]. Different from the more traditional least squares (LS) problem, the TLS considers that in the linear equations $Ax \approx b$, not only the right-hand vector b is affected by the error vector f, but also the coefficient matrix A is affected by the error matrix E. The LS is aimed to solve the computational problems,

$$\min_{x,\varepsilon} \|\varepsilon\|_2 \quad \text{s.t.} \quad Ax = b + \varepsilon, \tag{1.1}$$

where $A \in \mathbb{R}^{m \times n}$, $x \in \mathbb{R}^n$, b and $\varepsilon \in \mathbb{R}^m$, while the TLS is designed to solve the following issues,

$$\min_{x,E,f} \| (E,f) \|_F \quad \text{s.t.} \quad (A+E)x = b+f,$$
(1.2)

where $A, E \in \mathbb{R}^{m \times n}, x \in \mathbb{R}^n, b$ and $f \in \mathbb{R}^m$.

In 1987 [55], Van Huffel analyzed the relationships between TLS and LS solutions of linear equations, $Ax \approx b$. There are two essential monographs [40, 56] and plenty of papers [1, 16, 21, 26, 27, 34, 42, 54, 66] to summarize the properties and varieties of TLS method. Since the TLS was proposed, it has gained wide attention and applications in signal processing [11], data mining [24, 32] and image processing [5, 14, 40, 57].

When the coefficient matrix A tends to be ill-conditioned, the solution is very sensitive to perturbation. As a consequence, a regularization constraint is required for the original problem. The Tikhonov regularization is a common method to deal with ill-conditioned problems [10, 52, 60, 61]. In 1999 [18], Golub, Hansen and O'Leary provided Tikhonov regularization methods to keep the solution stable for the highly ill-conditioned linear TLS problem and proposed RTLS method. The RTLS problem holds the form as follows,

$$\min_{\tilde{A},\tilde{b},x} \| (A,b) - (\tilde{A},\tilde{b}) \|_F \quad \text{s.t.} \quad \tilde{b} = \tilde{A}x, \quad \| Lx \|_2 \le \delta,$$
(1.3)

with its corresponding Lagrange multiplier formulation,

$$\hat{\mathcal{L}}(\tilde{A}, x, \mu) = \|(A, b) - (\tilde{A}, \tilde{A}x)\|_F^2 + \mu \left(\|Lx\|_2^2 - \delta^2\right),$$
(1.4)

where μ is the Lagrange multiplier. Since the RTLS was raised, there have been plenty of results for solving the RTLS problem in the matrix form. In 2001 and 2005 respectively, Guo and Renaut [23, 51] generated

^{*}E-mail: 19110180030@fudan.edu.cn. School of Mathematical Sciences, Fudan University, Shanghai, 200433, P. R. of China. This author is supported by the National Natural Science Foundation of China under grant 12271108.

[†]Corresponding author (Y. Wei). E-mail: ymwei@fudan.edu.cn and yimin.wei@gmail.com. School of Mathematical Sciences and Key Laboratory of Mathematics for Nonlinear Sciences, Fudan University, Shanghai, 200433, P. R. China. This author is supported by Innovation Program of Shanghai Municipal Education Commission and the National Natural Science Foundation of China under grant 12271108.

[‡]E-Mail: xie@ouc.edu.cn. School of Mathematical Sciences, Ocean University of China, Qingdao 266100, P.R. of China. This author is supported by the National Natural Science Foundation of China under grant 12271108.

two different algorithms. Sima, Van Huffel and Golub [53] presented a computational approach for solving the RTLS in 2003. Beck and Ben-Tal [2] discussed more properties in 2006. Besides, Zare and Hajarian considered the RTLS as an optimization problem and generated a Gauss-Newton algorithm in 2022 [63].

In data science, the term "tensor" often refers to multidimensional arrays [59]. The first order tensor refers to vector (one-dimensional array), the second order tensor refers to matrix (two-dimensional array), and the third or higher order tensor refers to high-dimensional array. Tensors have an innate advantage in the regression analysis [22, 31, 32, 35, 50, 67]. There are plenty of essential applications in tensor images and video modeling [3, 4, 5]. On the one hand, using tensor structures to store data can preserve the spatial structure properties of higher-order data as much as possible [68]. On the other hand, using tensor operators to fit the behavior of the system can enhance the representation ability of the model. Miao *et al.* [45] introduced the tensor TLS and discussed the stochastic perturbation bounds for the tensor Moore-Penrose inverse based on the tensor-tensor product (T-product). Tensor T-product is also widely used in the fields of tensor linear systems, the tensor recovery and traffic models [9, 33, 39]. Besides, the tensor Krylov subspace and Golub-Kahan-Tikhonov methods are used to speed up the computation in real applications [13, 15, 48, 49]. Recent results on the tensor decompositions via the tensor-tensor product can be found in [6, 7, 8, 58].

Based on the tensor T-product [29, 30, 41], we propose a tensor regularized total least squares (TR-TLS) and provide the corresponding numerical algorithm. The TR-TLS has the similar form with the matrix RTLS,

$$\min_{\tilde{\mathcal{A}},\tilde{\mathcal{B}},\mathcal{X}} \left\| (\mathcal{A},\mathcal{B}) - \left(\tilde{\mathcal{A}}, \tilde{\mathcal{A}} *_{\mathrm{T}} \mathcal{X} \right) \right\|_{F} \quad \text{s.t.} \quad \tilde{\mathcal{B}} = \tilde{\mathcal{A}} *_{\mathrm{T}} \mathcal{X}, \quad \left\| \mathcal{K} *_{\mathrm{T}} \mathcal{X} \right\|_{F} \le \delta,$$
(1.5)

where " $*_{T}$ " is the tensor T-product, which will be introduced in Section 2. In (1.5), $\tilde{\mathcal{A}}$ and $\tilde{\mathcal{B}}$ are true data, while \mathcal{A} and \mathcal{B} are observed data with errors. Some relative works were studied by El Guide *et al.* [14] to generate the tensor regularized LS problem, using the generalized tensor Golub-Kahan and the GMRES. The tensor regularized LS problem could be transferred into ridge regression methods [17].

This paper is organized as follows. In Section 2, some fundamental definitions, properties and notations of T-product operator are listed for convenience. At the same time, some main results are reviewed. The TR-TLS problem and some important theorems are derived in Section 3. Besides, an iterative algorithm is proposed to solve the TR-TLS problem, not only for single lateral slices but also for multi lateral slices. The numerical experiments which explore the applications in ill-posed images and video deblurring problems are designed in Section 4. Finally, in Section 5, we summarize and analyze all of the results. Furthermore, some future research directions are investigated.

2. Notations and Preliminaries. In this section, notations and the tensor-tensor T-product from the numerical linear algebra will be introduced. At the same time, some essential lemmas, theorems and properties [25, 29, 30, 46] will be analyzed.

DEFINITION 2.1. Given a tensor $\mathcal{A} \in \mathbb{R}^{m \times n \times p}$. Its frontal, horizontal and lateral slices are defined respectively by

$$\begin{cases} \mathcal{A}[:, :, i] \in \mathbb{R}^{m \times n \times 1}, \quad i = 1, 2, \dots, p \\ \mathcal{A}[j, :, :] \in \mathbb{R}^{1 \times n \times p}, \quad j = 1, 2, \dots, m \\ \mathcal{A}[:, k, :] \in \mathbb{R}^{m \times 1 \times p}, \quad k = 1, 2, \dots, n. \end{cases}$$

This can be illuminated more clearly by Fig. 2.1.

Taking real number field as an example, we introduce the notations used in this paper.

	Table 2.1	
Some	essential not	tations

Item	Number Fields	Examples	Notations
Scalar	\mathbb{R}^{1}	a, b, c	Lowercase letters
Vector	\mathbb{R}^n	$^{\mathrm{a,b,c}}$	Bold lowercase letters
Matrix	$\mathbb{R}^{m imes n}$	A, B, C	Capital letters
Tensor	$\mathbb{R}^{m imes n imes p}$	$\mathcal{A}, \mathcal{B}, \mathcal{C}$	Fraktur Capital Letters
Tube of Tensor	$\mathbb{R}^{1 \times 1 \times p}$	$ ilde{a}, ilde{b}, ilde{c}$	Lowercase letters with tilde
Slice of Tensor	$\mathbb{R}^{m \times 1 \times p}$	A, B, C	Bold capital letters

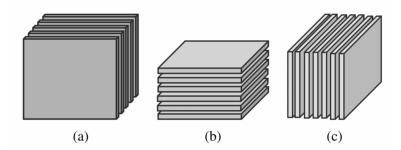


FIG. 2.1. (a) frontal, (b) horizontal, (c) lateral slices of a third order tensor

However, if we want to emphasize that an array is a tensor, we will adopt the notation associated with tensors, the fraktur capital letters.

DEFINITION 2.2. (Tensor Block Circulant Operator) The definition of tensor block circulant operators can be presented as follows,

$$\operatorname{bcirc}(\mathcal{A}) = \begin{bmatrix} A^{(1)} & A^{(p)} & A^{(p-1)} & \cdots & A^{(2)} \\ A^{(2)} & A^{(1)} & A^{(p)} & \cdots & A^{(3)} \\ A^{(3)} & A^{(2)} & A^{(1)} & \cdots & A^{(4)} \\ \vdots & \vdots & \vdots & \ddots & \vdots \\ A^{(p)} & A^{(p-1)} & A^{(p-2)} & \cdots & A^{(1)} \end{bmatrix}$$

$$= \left(F_p^{\mathrm{H}} \otimes I_m\right) \begin{bmatrix} A_1 & & & \\ & A_2 & & \\ & & \ddots & & \\ & & & & A_p \end{bmatrix} (F_p \otimes I_n) \in \mathbb{R}^{mp \times np},$$
(2.1)

where $\mathcal{A} \in \mathbb{R}^{m \times n \times p}$, $A^{(i)} \in \mathbb{R}^{m \times n}$, $A_i \in \mathbb{C}^{m \times n}$, (i = 1, 2, ..., p) and $F_p = \frac{1}{\sqrt{p}} \left(\omega^{(i-1)(j-1)} \right)_{i=1,j=1}^p$ is the discrete Fourier matrix, where $\omega = e^{-2\pi i/p}$ is a primitive p-th root of unity in which $i^2 = -1$, I_m is the identity matrix of order m.

$$F_{p} = \frac{1}{\sqrt{p}} \begin{bmatrix} 1 & 1 & 1 & 1 & \cdots & 1\\ 1 & \omega^{1} & \omega^{2} & \omega^{3} & \cdots & \omega^{p-1}\\ 1 & \omega^{2} & \omega^{4} & \omega^{6} & \cdots & \omega^{2(p-1)}\\ 1 & \omega^{3} & \omega^{6} & \omega^{9} & \cdots & \omega^{3(p-1)}\\ \vdots & \vdots & \vdots & \vdots & \ddots & \vdots\\ 1 & \omega^{p-1} & \omega^{2(p-1)} & \omega^{3(p-1)} & \cdots & \omega^{(p-1)(p-1)} \end{bmatrix} \in \mathbb{R}^{p \times p}.$$

DEFINITION 2.3. (Tensor T-product) Suppose $\mathcal{A} \in \mathbb{R}^{m \times n \times p}$ and $\mathcal{B} \in \mathbb{R}^{n \times s \times p}$. Then the tensor product (*T*-product) can be defined as

$$\mathcal{A} *_{\mathrm{T}} \mathcal{B} = \mathrm{fold}(\mathrm{bcric}(\mathcal{A})\mathrm{unfold}(\mathcal{B})), \tag{2.2}$$

where "fold" is the inverse operation of

unfold(
$$\mathcal{B}$$
) := $\begin{bmatrix} \mathcal{B}^{(1)} \\ \mathcal{B}^{(2)} \\ \vdots \\ \mathcal{B}^{(p)} \end{bmatrix} \in \mathbb{R}^{np \times s}, \qquad \mathcal{B}^{(i)} \in \mathbb{R}^{n \times s}.$

From now, unless stated otherwise, the T-product is written in shorthand as "*". Considering the (i, j)-th tube of the tensor $\mathcal{C} \in \mathbb{R}^{1 \times 1 \times p}$, the T-product in (2.2) is similar to matrix multiplications,

$$\mathcal{C}(i,j,:) = \sum_{k=1}^{n} \mathcal{A}(i,k,:) * \mathcal{B}(k,j,:).$$

$$(2.3)$$

Using notations from MATLAB, we define

$$\mathcal{A} = \mathrm{fft}(\mathcal{A}, [], 3).$$

as the discrete Fast Fourier Transform (FFT) of a given tensor \mathcal{A} along the third dimension and the T-product can be written in the FFT form, which is more economical for numerical computations. Symmetrically, the inverse Fast Fourier Transform (IFFT) can be defined.

DEFINITION 2.4. (Tensor T-product in FFT form) Suppose the fast Fourier transforms of the given tensors $\mathcal{A} \in \mathbb{R}^{m \times n \times p}$ and $\mathcal{B} \in \mathbb{R}^{n \times s \times p}$ are

$$\widehat{\mathcal{A}} = \text{fft}(\mathcal{A}, [], 3), \quad \widehat{\mathcal{B}} = \text{fft}(\mathcal{B}, [], 3).$$
(2.4)

The T-product between \mathcal{A} and \mathcal{B} is computed by

$$\mathcal{C}(:,:,i) = (\mathcal{A} * \mathcal{B})(:,:,i) = \operatorname{ifft}\left(\hat{\mathcal{A}}(:,:,i)\hat{\mathcal{B}}(:,:,i)\right),$$
(2.5)

for i = 1, 2, ..., p, where $\hat{\mathcal{A}}(:, :, i)$ and $\hat{\mathcal{B}}(:, :, i)$ can be seen as matrices.

Combining the above analysis and definitions, we can summarize the algorithm [36] as follows.

Algorithm 1 T-product Algorithm based on the FFT

Inputs: $\mathcal{A} \in \mathbb{R}^{m \times n \times p}$ and $\mathcal{B} \in \mathbb{R}^{n \times s \times p}$ **Outputs:** $\mathcal{C} = \mathcal{A} * \mathcal{B} \in \mathbb{R}^{m \times s \times p}$ **Step 1:** Compute $\widehat{\mathcal{A}} = \operatorname{fft}(\mathcal{A}, [], 3)$ and $\widehat{\mathcal{B}} = \operatorname{fft}(\mathcal{B}, [], 3)$ **Step 2:** Compute each frontal slice of \mathcal{C}

$$\hat{\mathcal{C}}^{(i)} = \begin{cases} \hat{\mathcal{A}}^{(i)} \hat{\mathcal{B}}^{(i)}, & i = 1, 2, \dots, \left\lceil \frac{p+1}{2} \right\rceil, \\ \operatorname{conj} \left(\hat{\mathcal{C}}^{(p-i+2)} \right), & i = \left\lceil \frac{p+1}{2} \right\rceil + 1, \dots, p. \end{cases}$$

Step 3: Transform $\hat{\mathcal{C}}$ by ifft operator, $\mathcal{C} = \text{ifft}(\hat{\mathcal{C}}, [], 3)$

DEFINITION 2.5. (Transpose and Conjugate Transpose) If \mathcal{A} is a third order tensor, whose size is $m \times n \times p$, then the transpose \mathcal{A}^{\top} could be defined from transposing all of the frontal slices and reversing the order of the transposed frontal slices from 2 to p. Similarly, the conjugate transpose \mathcal{A}^{H} could also be defined from conjugating all of the frontal slices and reversing the order of the transposed frontal slices from 2 to p. Writing these two relationships in MATLAB mathematical forms, we have

$$\begin{cases} \mathcal{A}^{\top}[:,:,1] &= \mathcal{A}[:,:,1]^{\top}, \\ \mathcal{A}^{\top}[:,:,i] &= \mathcal{A}[:,:,p+2-i]^{\top} \text{ for } i = 2,3,\dots,p, \\ \mathcal{A}^{\mathrm{H}}[:,:,1] &= \mathcal{A}[:,:,1]^{\mathrm{H}}, \\ \mathcal{A}^{\mathrm{H}}[:,:,i] &= \mathcal{A}[:,:,p+2-i]^{\mathrm{H}} \text{ for } i = 2,3,\dots,p. \end{cases}$$

DEFINITION 2.6. (Identity Tensor) The $n \times n \times p$ identity tensor \mathcal{I}_{nnp} is defined as a tensor whose first frontal slice is the $n \times n$ identity matrix, and whose other frontal slices are all zeros.

It is easy to check that for all $\mathcal{A} \in \mathbb{R}^{m \times n \times p}$, $\mathcal{A} * \mathcal{I}_{nnp} = \mathcal{I}_{mmp} * \mathcal{A} = \mathcal{A}$.

DEFINITION 2.7. (Orthogonal Tensor) Tensor \mathcal{P} is orthogonal if and only if \mathcal{P} satisfies

$$\mathcal{P}^{ op} * \mathcal{P} = \mathcal{P} * \mathcal{P}^{ op} = \mathcal{I}.$$

DEFINITION 2.8. (Tensor T-Inverse) The inverse tensor of frontal square tensor $\mathcal{A} \in \mathbb{R}^{n \times n \times p}$ can be defined as \mathcal{A}^{-1} , which satisfies

$$\mathcal{A}^{-1} * \mathcal{A} = \mathcal{I}_{nnp}, \quad \mathcal{A} * \mathcal{A}^{-1} = \mathcal{I}_{nnp}.$$

LEMMA 2.9. [38] Using the above definitions of T-product and bcric operator, it holds that

beric(A * B) = beric(A) · beric(B),
 (A * B)^H = B^H * A^H, (A * B)^T = B^T * A^T,
 beric(A^T) = beric(A)^T,
 beric(A^H) = beric(A)^H.
 DEFINITION 2.10. [43] (Tensor Moore-Penrose Inverse) Suppose A ∈ ℝ^{m×n×p}. If B ∈ ℝ^{n×m×p} satisfies

$$\mathcal{A} * \mathcal{B} * \mathcal{A} = \mathcal{A}, \ \mathcal{B} * \mathcal{A} * \mathcal{B} = \mathcal{B}, \ (\mathcal{A} * \mathcal{B})^{\top} = \mathcal{A} * \mathcal{B}, \ (\mathcal{B} * \mathcal{A})^{\top} = \mathcal{B} * \mathcal{A}.$$
(2.6)

then \mathcal{B} is called as the tensor Moore-Penrose inverse of \mathcal{A} , which is denoted by

$$\mathcal{B}=\mathcal{A}^{\dagger}.$$

The singular value decomposition (SVD) has a lot of applications in plenty of fields [20]. We transform $bcirc(\mathcal{A})$ into the Fourier domain and take the SVD into each diagonal blocks,

$$\begin{bmatrix} D_1 & & & \\ & D_2 & & \\ & & \ddots & \\ & & & D_{n_3} \end{bmatrix} = \begin{bmatrix} U_1 & & & \\ & U_2 & & \\ & & \ddots & \\ & & & U_{n_3} \end{bmatrix} \begin{bmatrix} \Sigma_1 & & & \\ & \Sigma_2 & & \\ & & \ddots & \\ & & & \Sigma_{n_3} \end{bmatrix} \begin{bmatrix} V_1^\top & & & \\ & V_2^\top & & \\ & & \ddots & \\ & & & V_{n_3}^\top \end{bmatrix}.$$

We could gain the tensor singular value decomposition (T-SVD), which has been studied in recent years [36, 37, 44, 47, 64, 65].

THEOREM 2.11. The tensor $\mathcal{A} \in \mathbb{R}^{m \times n \times p}$ can be factored as

$$\mathcal{A} = \mathcal{U} * \mathcal{S} * \mathcal{V}^{\top}, \tag{2.7}$$

where \mathcal{U} , \mathcal{V} are orthogonal $m \times m \times p$ and $n \times n \times p$ tensors, respectively, and \mathcal{S} is an $m \times n \times p$ f-diagonal tensor. Here, f-diagonal means that the elements of tensor \mathcal{A} satisfy $\mathcal{A}[i, i, :] \neq 0$ and $\mathcal{A}[i, j, :] = 0$ for $i \neq j$. The factorization (2.7) is called the T-SVD (i.e., tensor SVD).

DEFINITION 2.12. (vec operation of Tensor) The "vec" operation of tensor $\mathcal{A} \in \mathbb{R}^{m \times n \times p}$ concatenates the first column through the last column in each frontal slice of the tensor and combines all of the slices together, *i.e.*,

$$\operatorname{vec}(\mathcal{A}) = \left(\mathcal{A}[:,1,1]^{\top},\ldots,\mathcal{A}[:,n,1]^{\top},\ldots,\mathcal{A}[:,1,p]^{\top},\ldots,\mathcal{A}[:,n,p]^{\top}\right)^{\top}.$$

DEFINITION 2.13. [28] (Tensor Kronecker Product based on T-product) Suppose $\mathcal{A} \in \mathbb{R}^{m \times n \times p}$ and $\mathcal{B} \in \mathbb{R}^{t \times s \times p}$, whose decompositions are

$$\mathcal{A} = \operatorname{bcirc}^{-1} \left(\begin{pmatrix} F_p^{\mathrm{H}} \otimes I_m \end{pmatrix} \begin{bmatrix} A_1 & & & \\ & A_2 & & \\ & & \ddots & \\ & & & A_p \end{bmatrix} (F_p \otimes I_n) \right)$$
$$\mathcal{B} = \operatorname{bcirc}^{-1} \left(\begin{pmatrix} F_p^{\mathrm{H}} \otimes I_t \end{pmatrix} \begin{bmatrix} B_1 & & & \\ & B_2 & & \\ & & \ddots & \\ & & & B_p \end{bmatrix} (F_p \otimes I_s) \right).$$

Their Kronecker product based on T-product can be defined as

$$\mathcal{A} \otimes \mathcal{B} = \operatorname{bcirc}^{-1} \left(\left(F_p^{\mathrm{H}} \otimes I_{mt} \right) \begin{bmatrix} A_1 \otimes B_1 & & \\ & A_2 \otimes B_2 & \\ & & \ddots & \\ & & & A_p \otimes B_p \end{bmatrix} (F_p \otimes I_{sn}) \right).$$
(2.8)

DEFINITION 2.14. The Frobenius norm of a tensor $\mathcal{X} \in \mathbb{R}^{m \times n \times p}$ is

$$\|\mathcal{X}\|_F = \sqrt{\sum_{i=1}^m \sum_{j=1}^n \sum_{k=1}^p x_{ijk}^2}.$$

LEMMA 2.15. For the T-product of two tensors $\mathcal{A} \in \mathbb{R}^{m \times n \times p}$, $\mathcal{X} \in \mathbb{R}^{n \times s \times p}$, the half of Frobenius norm of $\mathcal{A} * \mathcal{X}$ is noted as

$$\frac{1}{2} \|\mathcal{A} * \mathcal{X}\|_F =: \mathcal{F}(\mathcal{X})$$

Then the partial derivative of \mathcal{F} with respect to \mathcal{X} is

$$\frac{\partial \mathcal{F}}{\partial \mathcal{X}} = \mathcal{A}^\top * \mathcal{A} * \mathcal{X}.$$

Proof. From the definition of the tensor-tensor T-product,

$$\operatorname{vec}(\mathcal{A} * \mathcal{X}) = [\operatorname{bcric}(\mathcal{A}) \otimes I_s] \cdot \operatorname{vec}(\mathcal{X}).$$

Note that

$$A = \operatorname{bcric}(\mathcal{A}) \otimes I_s, \ X = \operatorname{vec}(\mathcal{X}),$$

then we have

$$\hat{\mathcal{F}}(X) = \mathcal{F}(\mathcal{X}) = \frac{1}{2} \|AX\|_2^2.$$

Combining with the above equations, we obtain

$$\frac{\partial \mathcal{F}}{\partial \operatorname{vec}(\mathcal{X})} = \frac{\partial \mathcal{F}}{\partial X}$$

$$= A^{\top} A X$$

$$= \begin{bmatrix} \operatorname{bcric}(\mathcal{A})^{\top} \operatorname{bcric}(\mathcal{A}) & & \\ & \ddots & \\ & & \operatorname{bcric}(\mathcal{A})^{\top} \operatorname{bcric}(\mathcal{A}) \end{bmatrix} \operatorname{vec}(\mathcal{X})$$

$$= \begin{bmatrix} \operatorname{bcric}(\mathcal{A}^{\top} * \mathcal{A}) & & \\ & \ddots & \\ & & \operatorname{bcric}(\mathcal{A}^{\top} * \mathcal{A}) \end{bmatrix} \operatorname{vec}(\mathcal{X})$$

$$= \operatorname{vec}(\mathcal{A}^{\top} * \mathcal{A} * \mathcal{X}).$$

Take the vec^{-1} operation on both sides of the above equations,

$$\frac{\partial \mathcal{F}}{\partial \mathcal{X}} = \operatorname{vec}^{-1} \left(\frac{\partial \mathcal{F}}{\partial \operatorname{vec}(\mathcal{X})} \right) = \mathcal{A}^{\top} * \mathcal{A} * \mathcal{X}.$$

Now the whole proof has been finished. \Box

Remark 1. This property provides us with a lot of convenience in the following analysis and derivation. Here we introduce a theorem that will be important for the rest of our analysis to show that the tensor

T-product has the same block multiplication property as traditional matrix multiplications. THEOREM 2.16. [43] (Tensor Block Multiplication based on T-product) Suppose that

$$\begin{cases} \mathcal{A}_1 \in \mathbb{C}^{n_1 \times m_1 \times p}, \quad \mathcal{B}_1 \in \mathbb{C}^{n_1 \times m_2 \times p}, \quad \mathcal{C}_1 \in \mathbb{C}^{n_2 \times m_1 \times p}, \quad \mathcal{D}_1 \in \mathbb{C}_1^{n_2 \times m_2 \times p}, \\ \mathcal{A}_2 \in \mathbb{C}^{m_1 \times r_1 \times p}, \quad \mathcal{B}_2 \in \mathbb{C}^{m_1 \times r_2 \times p}, \quad \mathcal{C}_2 \in \mathbb{C}^{m_2 \times r_1 \times p}, \quad \mathcal{D}_2 \in \mathbb{C}_1^{m_2 \times r_2 \times p}, \end{cases}$$

then the tensor block multiplication based on T-product shares the similar form with traditional matrix multiplications,

$$\begin{bmatrix} \mathcal{A}_1 & \mathcal{B}_1 \\ \mathcal{C}_1 & \mathcal{D}_1 \end{bmatrix} * \begin{bmatrix} \mathcal{A}_2 & \mathcal{B}_2 \\ \mathcal{C}_2 & \mathcal{D}_2 \end{bmatrix} = \begin{bmatrix} \mathcal{A}_1 * \mathcal{A}_2 + \mathcal{B}_1 * \mathcal{C}_2 & \mathcal{A}_1 * \mathcal{B}_2 + \mathcal{B}_1 * \mathcal{D}_2 \\ \mathcal{C}_1 * \mathcal{A}_2 + \mathcal{D}_1 * \mathcal{C}_2 & \mathcal{C}_1 * \mathcal{B}_2 + \mathcal{D}_1 * \mathcal{D}_2 \end{bmatrix}.$$
 (2.9)

3. Tensor Regularized TLS methods. Golub and Van Loan [19] took errors of A into consideration and established the total least squares for matrix linear equations. It is aimed to solve the following problem,

$$\min_{E,r} \|[E r]\|_F \quad \text{s.t.} \quad b+r \in \mathcal{R}(A+E).$$

The Tikhonov method [18] is to solve the above question takes the form

$$\min \left\| (A, b) - \left(\tilde{A}, \tilde{A}x \right) \right\|_F \quad \text{s.t.} \quad \tilde{b} = \tilde{A}x, \quad \|Lx\|_2 \le \delta.$$

Using the Lagrange multiplier formulation, the Lagrange function is

$$\hat{\mathcal{L}}(\tilde{A}, x, \mu) = \left\| (A, b) - \left(\tilde{A}, \tilde{A}x \right) \right\|_F^2 + \mu(\|Lx\|_2^2 - \delta^2),$$

where μ is the Lagrange multiplier and $\mu = 0$ holds if the inequality constraint is inactive.

Let us review the matrix result of the RTLS, which was first derived by Golub, Hessen and O'Leary in 1999.

THEOREM 3.1. [18, Theorem 2.1] For the RTLS problem, if the constraint is active, the solution x^* satisfies

$$\left(A^{\top}A + \lambda_I I + \lambda_L L^{\top}L\right)x^* = A^{\top}b,$$

where the parameters are given by

$$\begin{cases} \lambda_I = -\frac{\|Ax^* - b\|_2^2}{1 + \|x^*\|_2^2}, \\ \lambda_L = \mu \left(1 + \|x^*\|_2^2 \right), \\ \mu = -\frac{1}{\delta^2} \left(\frac{b^\top (Ax^* - b)}{1 + \|x^*\|_2^2} + \frac{\|Ax^* - b\|_2^2}{(1 + \|x^*\|_2^2)^2} \right). \end{cases}$$

In 2002, Guo and Renaut presented an iterative algorithm based on the following theorem.

THEOREM 3.2. [23] If the constraint is active, the solution x^* of the RTLS problem satisfies

$$B(x^*)\left(\begin{array}{c}x^*\\-1\end{array}\right) = -\lambda_I\left(\begin{array}{c}x^*\\-1\end{array}\right),$$

where

$$B\left(x^{*}\right) = \left(\begin{array}{cc}A^{\top}A + \lambda_{L}\left(x^{*}\right)L^{\top}L & A^{\top}b\\b^{\top}A & -\lambda_{L}\left(x^{*}\right)\delta^{2} + b^{\top}b\end{array}\right)$$

and λ_L is determined in Theorem 3.1.

From now on, we will extend the above two theorems to the tensor form.

3.1. Case I: Single Lateral Slices. As for the tensor, the tensor total least squares (TTLS) is aimed to solve the tensor equations based on the T-product [45],

$$\mathcal{A} * \mathcal{X} \approx \mathcal{B},\tag{3.1}$$

where $\mathcal{A} \in \mathbb{R}^{m \times n \times p}$, $\mathcal{X} \in \mathbb{R}^{n \times 1 \times p}$ and $\mathcal{B} \in \mathbb{R}^{m \times 1 \times p}$. Similar to the matrix scenarios, the regularized TTLS (R-TTLS) problem has the form,

$$\min_{\tilde{\mathcal{A}},\tilde{\mathcal{B}},\mathcal{X}} \left\| (\mathcal{A},\mathcal{B}) - \left(\tilde{\mathcal{A}}, \tilde{\mathcal{A}} * \mathcal{X} \right) \right\|_{F} \quad \text{s.t.} \quad \tilde{\mathcal{B}} = \tilde{\mathcal{A}} * \mathcal{X}, \quad \left\| \mathcal{K} * \mathcal{X} \right\|_{F} \le \delta.$$
(3.2)

The corresponding Lagrange multiplier formulation is

$$\hat{\mathcal{L}}(\tilde{\mathcal{A}}, \mathcal{X}, \mu) = \left\| (\mathcal{A}, \mathcal{B}) - \left(\tilde{\mathcal{A}}, \tilde{\mathcal{A}} * \mathcal{X} \right) \right\|_{F}^{2} + \mu(\|\mathcal{K} * \mathcal{X}\|_{F}^{2} - \delta^{2}),$$
(3.3)

where μ is the Lagrange multiplier.

Let us introduce an important lemma, which will be useful for later analysis.

LEMMA 3.3. Whenever it is assumed that $\mathcal{A} \in \mathbb{R}^{m \times 1 \times p}$ and $\mathcal{B} \in \mathbb{R}^{1 \times 1 \times p}$, the T-product between \mathcal{A} and \mathcal{B} satisfies an equation,

$$\mathcal{A} * \mathcal{B} = (\mathcal{B} \otimes \mathcal{I}_{mmp}) * \mathcal{A},$$

where $\mathcal{I}_{mmp} \in \mathbb{R}^{m \times m \times p}$. Proof.

bcirc(A * B) = bcirc(A)bcirc(B)

$$\begin{split} &= \left(F_p^{\mathrm{H}} \otimes I_m\right) \begin{bmatrix} A_1 & & & \\ & A_2 & & \\ & & A_p \end{bmatrix} \left(F_p \otimes I_1\right) \left(F_p^{\mathrm{H}} \otimes I_1\right) \begin{bmatrix} b_1 & & & \\ & b_2 & & \\ & & b_p \end{bmatrix} \left(F_p \otimes I_1\right) \\ &= \left(F_p^{\mathrm{H}} \otimes I_m\right) \begin{bmatrix} A_1 & & & & \\ & A_2 & & & \\ & & A_p \end{bmatrix} \begin{bmatrix} b_1 & & & \\ & b_2 & & \\ & & b_p \end{bmatrix} \left(F_p \otimes I_1\right) \\ &= \left(F_p^{\mathrm{H}} \otimes I_m\right) \begin{bmatrix} b_1 A_1 & & & & \\ & b_2 A_2 & & & \\ & & & b_p A_p \end{bmatrix} \left(F_p \otimes I_1\right) \\ &= \left(F_p^{\mathrm{H}} \otimes I_m\right) \begin{bmatrix} b_1 I_m & & & & \\ & b_2 I_m & & & \\ & & & b_p I_m \end{bmatrix} \begin{bmatrix} A_1 & A_2 & & \\ & A_p \end{bmatrix} \left(F_p \otimes I_1\right) \\ &= \left(F_p^{\mathrm{H}} \otimes I_m\right) \begin{bmatrix} b_1 I_m & & & & \\ & b_2 I_m & & \\ & & & b_p I_m \end{bmatrix} \left(F_p \otimes I_m\right) \left(F_p^{\mathrm{H}} \otimes I_m\right) \begin{bmatrix} A_1 & A_2 & & \\ & A_p \end{bmatrix} \left(F_p \otimes I_1\right) \\ &= \operatorname{cric}(\mathcal{B} \otimes \mathcal{I}_{mmp})\operatorname{beric}(\mathcal{A}) \\ &= \operatorname{beric}\left[(\mathcal{B} \otimes \mathcal{I}_{mmp}) * \mathcal{A}\right]. \end{split}$$

THEOREM 3.4. When the inequality constraint in (3.2) degenerates into an equality, the TR-TLS solution x_{δ} is a solution to the following tensor equations

$$\left[\mathcal{A}^{\top} * \mathcal{A} + \widetilde{\lambda_{I}} \otimes \mathcal{I}_{nnp} + \mathcal{K}^{\top} * \mathcal{K} * (\widetilde{\lambda_{K}} \otimes \mathcal{I}_{nnp})\right] * \mathcal{X} = \mathcal{A}^{\top} * \mathcal{B}.$$
(3.4)

In the above equation (3.4), there are two tube parameters $\widetilde{\lambda_I} \in \mathbb{R}^{1 \times 1 \times p}$ and $\widetilde{\lambda_K} \in \mathbb{R}^{1 \times 1 \times p}$,

$$\begin{cases} \widetilde{\lambda_{I}} = \mu \mathcal{X}^{\top} * \mathcal{K}^{\top} * \mathcal{K} * \mathcal{X} - \mathbf{R}^{\top} * \mathbf{R} * \mathcal{X}^{\top} * \mathcal{X} - \mathbf{R}^{\top} * \mathcal{B}, \\ \widetilde{\lambda_{K}} = \mu (\mathcal{I}_{11p} + \mathcal{X}^{\top} * \mathcal{X}), \\ \mathcal{B}^{\top} * \mathbf{R} - \mathbf{R}^{\top} * \mathbf{R} = \mu \mathcal{X}^{\top} * \mathcal{K}^{\top} * \mathcal{K} * \mathcal{X}, \end{cases}$$
(3.5)

when the system reaches a steady state.

Moreover,

$$\boldsymbol{R} = (\boldsymbol{\mathcal{B}} - \boldsymbol{\mathcal{A}} * \boldsymbol{\mathcal{X}}) * (\boldsymbol{\mathcal{I}} + \boldsymbol{\mathcal{X}}^{\top} * \boldsymbol{\mathcal{X}})^{-1},$$
(3.6)

and

$$\widetilde{\lambda_K} * \mathcal{X}^\top * \mathcal{K}^\top * \mathcal{K} * \mathcal{X} = \mathcal{B}^\top * (\mathcal{B} - \mathcal{A} * \mathcal{X}) + \widetilde{\lambda_I}.$$
(3.7)

Proof. Take the partial derivative of (3.3) and set them to zeros, ~

$$\frac{\partial \mathcal{L}}{\partial \tilde{\mathcal{A}}} = \tilde{\mathcal{A}} - \mathcal{A} - (\mathcal{B} - \tilde{\mathcal{A}} * \mathcal{X}) * \mathcal{X}^{\top}
= \tilde{\mathcal{A}} - \mathcal{A} - \mathcal{B} * \mathcal{X}^{\top} + \tilde{\mathcal{A}} * \mathcal{X} * \mathcal{X}^{\top} = \mathcal{O},$$
(3.8)

and

$$\frac{\partial \hat{\mathcal{L}}}{\partial \mathcal{X}} = -\tilde{\mathcal{A}}^{\top} * (\mathcal{B} - \tilde{\mathcal{A}} * \mathcal{X}) + \mu \mathcal{K}^{\top} * \mathcal{K} * \mathcal{X} = 0.$$
(3.9)

It is obvious that (3.9) is similar to the norm equation of the tensor least squares problem,

$$\left(\tilde{\mathcal{A}}^{\top} * \tilde{\mathcal{A}} + \mu \mathcal{K}^{\top} * \mathcal{K}\right) * \mathcal{X} = \tilde{\mathcal{A}}^{\top} * \mathcal{B}.$$
(3.10)

Combining (3.8) and noting **R** as $\mathbf{R} := \mathcal{B} - \tilde{\mathcal{A}} * \mathcal{X}$, we arrive at

$$\mathcal{A}^{\top} * \mathcal{A} = \left(\tilde{\mathcal{A}}^{\top} - \mathcal{X} * \mathbf{R}^{\top}\right) * \left(\tilde{\mathcal{A}} - \mathbf{R} * \mathcal{X}^{\top}\right).$$
(3.11)

Multiply both sides of the above equation by \mathcal{X} ,

$$\mathcal{A}^{\top} * \mathcal{A} * \mathcal{X}$$

$$= \tilde{\mathcal{A}}^{\top} * \tilde{\mathcal{A}} * \mathcal{X} - \mu \mathcal{X} * \mathcal{X}^{\top} * \mathcal{K}^{\top} * \mathcal{K} * \mathcal{X} + \mathcal{X} * \mathbf{R}^{\top} * \mathbf{R} * \mathcal{X}^{\top} * \mathcal{X}$$

$$- \mu \mathcal{K}^{\top} * \mathcal{K} * \mathcal{X} * \mathcal{X}^{\top} * \mathcal{X}$$

$$= \tilde{\mathcal{A}}^{\top} * \mathcal{B} - \mu \mathcal{K}^{\top} * \mathcal{K} * \mathcal{X} - \mu \mathcal{X} * \mathcal{X}^{\top} * \mathcal{K}^{\top} * \mathcal{K} * \mathcal{X}$$

$$+ \mathcal{X} * \mathbf{R}^{\top} * \mathbf{R} * \mathcal{X}^{\top} * \mathcal{X} - \mu \mathcal{K}^{\top} * \mathcal{K} * \mathcal{X} + \mathcal{X}^{\top} * \mathcal{K}^{\top} * \mathcal{K} * \mathcal{X}$$

$$= \mathcal{A}^{\top} * \mathcal{B} + \mathcal{X} * \mathbf{R}^{\top} * \mathcal{B} - \mu \mathcal{K}^{\top} * \mathcal{K} * \mathcal{X} - \mu \mathcal{X} * \mathcal{X}^{\top} * \mathcal{K} * \mathcal{X}$$

$$+ \mathcal{X} * \mathbf{R}^{\top} * \mathbf{R} * \mathcal{X}^{\top} * \mathcal{X} - \mu \mathcal{K}^{\top} * \mathcal{K} * \mathcal{X} * \mathcal{X}^{\top} * \mathcal{X},$$
(3.12)

which combines $\tilde{\mathcal{A}} * \mathcal{X} = \tilde{\mathcal{B}}$ and (3.8). As a direct result of

$$\mathbf{R} \in \mathbb{R}^{m \times 1 \times p}, \quad \mathcal{B} \quad \in \mathbb{R}^{m \times 1 \times p},$$

 $\mathbf{R}^{\top} * \mathcal{B}$ is a tube, i.e.,

$$\mathbf{R}^{\top} * \mathcal{B} \in \mathbb{R}^{1 \times 1 \times p}$$

In a similar way, we obtain

$$\begin{cases} \mathcal{X}^{\top} * \mathcal{K}^{\top} * \mathcal{K} * \mathcal{X} & \in \mathbb{R}^{1 \times 1 \times p} \\ \mathbf{R}^{\top} * \mathbf{R} * \mathcal{X}^{\top} * \mathcal{X} & \in \mathbb{R}^{1 \times 1 \times p} \\ \mathcal{X}^{\top} * \mathcal{X} & \in \mathbb{R}^{1 \times 1 \times p}. \end{cases}$$

In combination with Lemma 3.3, (3.12) is transformed to

$$\left(\mathcal{A}^{\top} * \mathcal{A} + \widetilde{\lambda_{I}} \otimes \mathcal{I}_{nnp} + \mathcal{K}^{\top} * \mathcal{K} * \widetilde{\lambda_{K}} \otimes \mathcal{I}_{nnp}\right) * \mathcal{X} = \mathcal{A}^{\top} * \mathcal{B},$$
(3.13)

where

$$\widetilde{\lambda_I} = \mu \mathcal{X}^\top * \mathcal{K}^\top * \mathcal{K} * \mathcal{X} - \mathbf{R}^\top * \mathbf{R} * \mathcal{X}^\top * \mathcal{X} - \mathbf{R}^\top * \mathcal{B}$$
(3.14)

$$\widetilde{\lambda_K} = \mu(\mathcal{I}_{11p} + \mathcal{X}^\top * \mathcal{X}).$$
(3.15)

Consider μ from (3.9),

$$\mu \mathcal{X}^{\top} * \mathcal{L}^{\top} * \mathcal{L} * \mathcal{X} = \mathcal{X}^{\top} * \tilde{\mathcal{A}}^{\top} * \mathbf{R} = \mathcal{B}^{\top} * \mathbf{R} - \mathbf{R}^{\top} * \mathbf{R}.$$
(3.16)

Notice that

$$\mathbf{R} = \mathcal{B} - \tilde{\mathcal{A}} * \mathcal{X} = \mathcal{B} - (\mathcal{A} + \mathbf{R} * \mathcal{X}^{\top}) * \mathcal{X}$$

= $\mathcal{B} - \mathcal{A} * \mathcal{X} - \mathbf{R} * \mathcal{X}^{\top} * \mathcal{X},$ (3.17)

and we can obtain the relation

$$\mathbf{R} = (\mathcal{B} - \mathcal{A} * \mathcal{X}) * (\mathcal{I} + \mathcal{X}^{\top} * \mathcal{X})^{-1}.$$

Finally, the difference between $(3.15) * \mathcal{X}^{\top} * \mathcal{K}^{\top} * \mathcal{K} * \mathcal{X}$ and (3.14) can reach the relationship (3.7)

$$\begin{split} &\widetilde{\lambda_{K}} * \mathcal{X}^{\top} * \mathcal{K}^{\top} * \mathcal{K} * \mathcal{X} - \widetilde{\lambda_{I}} \\ = & \mathbf{R}^{\top} * \mathbf{R} * \mathcal{X}^{\top} * \mathcal{K} + \mathbf{R}^{\top} * \mathcal{B} + \mu * \mathcal{X}^{\top} * \mathcal{K}^{\top} * \mathcal{K} * \mathcal{X} * \mathcal{X}^{\top} * \mathcal{X} \\ = & \mathbf{R}^{\top} * \mathbf{R} * \mathcal{X}^{\top} * \mathcal{X} + \mathcal{B}^{\top} * \mathbf{R} + \mu * \mathcal{X}^{\top} * \mathcal{K}^{\top} * \mathcal{K} * \mathcal{X} * \mathcal{X}^{\top} * \mathcal{X} \\ = & \mathbf{R}^{\top} * \mathbf{R} * \mathcal{X}^{\top} * \mathcal{X} + \mathcal{B}^{\top} * (\mathcal{B} - \tilde{\mathcal{A}} * \mathcal{X}) + \mu * \mathcal{X}^{\top} * \mathcal{K}^{\top} * \mathcal{K} * \mathcal{X} * \mathcal{X}^{\top} * \mathcal{X} \\ = & \mathbf{R}^{\top} * \mathbf{R} * \mathcal{X}^{\top} * \mathcal{X} + \mathcal{B}^{\top} * (\mathcal{B} - \tilde{\mathcal{A}} * \mathcal{X}) + \mu * \mathcal{X}^{\top} * \mathcal{K}^{\top} * \mathcal{K} * \mathcal{X} * \mathcal{X}^{\top} * \mathcal{X} \\ = & \mathbf{R}^{\top} * \mathbf{R} * \mathcal{X}^{\top} * \mathcal{X} + \mathcal{B}^{\top} * (\mathcal{B} - \mathcal{A} * \mathcal{X}) + \mu * \mathcal{X}^{\top} * \mathcal{K}^{\top} * \mathcal{K} * \mathcal{X} * \mathcal{X}^{\top} * \mathcal{X} + \mathcal{B}^{\top} * (\mathcal{A} - \tilde{\mathcal{A}}) * \mathcal{X}. \end{split}$$

Combining with (3.8), all of the theorem have been proved. \Box

THEOREM 3.5. If the constraint $\|\mathcal{K} * \mathcal{X}\|_F \leq \delta$ is active, the solution \mathcal{X}^* of the TR-TLS satisfies,

$$\Psi(\mathcal{X}^*) * \begin{pmatrix} \mathcal{X}^* \\ -\mathcal{I}_{11p} \end{pmatrix} = - \begin{pmatrix} \mathcal{X}^* \\ -\mathcal{I}_{11p} \end{pmatrix} * \widetilde{\lambda_I}, \qquad (3.18)$$

where

$$\Psi(\mathcal{X}^*) = \begin{pmatrix} \mathcal{A}^\top * \mathcal{A} + \mathcal{K}^\top * \mathcal{K} * \left(\widetilde{\lambda_K} \otimes \mathcal{I}_{nnp}\right) & \mathcal{A}^\top * \mathcal{B} \\ \mathcal{B}^\top * \mathcal{A} & -\widetilde{\lambda_K} * \mathcal{X}^\top * \mathcal{K}^\top * \mathcal{K} * \mathcal{X} + \mathcal{B}^\top * \mathcal{B} \end{pmatrix}$$
(3.19)

where $\widetilde{\lambda_I}$ and $\widetilde{\lambda_K}$ are determined in (3.5). Proof. From two equations, (3.4) and (3.7), they could be transformed into,

$$\left(\mathcal{A}^{\top} * \mathcal{A} + \mathcal{K}^{\top} * \mathcal{K} * \left(\widetilde{\lambda_K} \otimes \mathcal{I}_{nnp}\right)\right) * \mathcal{X} - \mathcal{A}^{\top} * \mathcal{B} = -\left(\widetilde{\lambda_I} \otimes \mathcal{I}_{nnp}\right) * \mathcal{X} = -\mathcal{X} * \widetilde{\lambda_I}$$

and

$$\mathcal{B}^{\top} * \mathcal{A} * \mathcal{X} + \widetilde{\lambda_{K}} * \mathcal{X}^{\top} * \mathcal{K}^{\top} * \mathcal{K} * \mathcal{X} - \mathcal{B}^{\top} * \mathcal{B} = \widetilde{\lambda_{I}}$$

Together with Theorem 2.16, our proof has been completed. \square

Algorithm 2 Iterative Algorithm for the TR-TLS in Tensor Form

Inputs: $\mathcal{A} \in \mathbb{R}^{m \times n \times p}, \ \mathcal{B} \in \mathbb{R}^{m \times 1 \times p}$, initial value $\mathcal{X}^{(0)} \in \mathbb{R}^{n \times 1 \times p}$, error bound δ_0 , maximum of iteration steps K_{\max}

Outputs: Final value of $\mathcal{X} \in \mathbb{R}^{n \times 1 \times p}$

For $k = 0, 1, 2, \dots, K_{\max}$ Step 1. Calculate $\Psi(\mathcal{X}^{(k)})$

Step 2. Compute

$$\hat{\mathcal{X}}^{(k+1)} = \Psi(\mathcal{X}^{(k)}) * \begin{pmatrix} \mathcal{X}^{(k)} \\ -\mathcal{I}_{11p} \end{pmatrix}$$

Step 3. Normalize the $\mathcal{X}^{(k+1)}$,

$$\mathcal{X}^{(k+1)} = \hat{\mathcal{X}}^{(k+1)}(1:n,1,:) / \hat{\mathcal{X}}^{(k+1)}(n+1,1,1)$$

Step 4. If

$$\frac{\|\mathcal{X}^{(k+1)} - \mathcal{X}^{(k)}\|_F}{\|\mathcal{X}^{(k)}\|_F} \le \delta_0$$

Break End For.

> Moreover, a theorem in the matrix form is introduced. THEOREM 3.6. If the constraint $\|\mathcal{K} * \mathcal{X}\|_F \leq \delta$ is active, the solution \mathcal{X}^* of the TR-TLS satisfies,

$$\Gamma(\mathcal{X}^*) \begin{pmatrix} \text{unfold}(\mathcal{X}) \\ -\text{unfold}(\mathcal{I}_{11p}) \end{pmatrix} = -\Lambda \begin{pmatrix} \text{unfold}(\mathcal{X}) \\ -\text{unfold}(\mathcal{I}_{11p}) \end{pmatrix},$$

where

$$\Gamma(\mathcal{X}^*) = \begin{pmatrix} M & N \\ N^\top & P \end{pmatrix}, \qquad \Lambda = \begin{pmatrix} \Lambda_1 & 0 \\ 0 & \Lambda_2 \end{pmatrix},$$

and

$$\begin{cases} M &= \operatorname{bcric} \left(\mathcal{A}^{\top} * \mathcal{A} + \mathcal{K}^{\top} * \mathcal{K} * (\widetilde{\lambda_{K}}(\mathcal{X}^{*}) \otimes \mathcal{I}_{nnp}) \right) \\ N &= \operatorname{bcric} \left(\mathcal{A}^{\top} * \mathcal{B} \right) \\ P &= \operatorname{bcric} \left(-\widetilde{\lambda_{K}}(\mathcal{X}^{*}) * \mathcal{X}^{\top} * \mathcal{K}^{\top} * \mathcal{K} * \mathcal{X} + \mathcal{B}^{\top} * \mathcal{B} \right) \\ \Lambda_{1} &= \operatorname{bcric} \left(\widetilde{\lambda_{I}} \otimes \mathcal{I}_{nnp} \right) \\ \Lambda_{2} &= \operatorname{bcric} \left(\widetilde{\lambda_{I}} \right). \end{cases}$$

Proof. Taking the "unfold" operator on the equations (3.4) and (3.7), we can gain that,

$$\begin{cases} M \text{ unfold}(\mathcal{X}) - N \text{ unfold}(\mathcal{I}_{11p}) &= -\Lambda_1 \text{ unfold}(\mathcal{X}) \\ N^{\top} \text{ unfold}(\mathcal{X}) - P \text{ unfold}(\mathcal{I}_{11p}) &= -\Lambda_2 \text{ unfold}(-\mathcal{I}_{11p}) \end{cases}$$

Writing the above formula into block forms,

$$\begin{pmatrix} M & N \\ N^{\top} & P \end{pmatrix} \begin{pmatrix} \text{unfold}(\mathcal{X}) \\ -\text{unfold}(\mathcal{I}_{11p}) \end{pmatrix} = - \begin{pmatrix} \Lambda_1 & 0 \\ 0 & \Lambda_2 \end{pmatrix} \begin{pmatrix} \text{unfold}(\mathcal{X}) \\ -\text{unfold}(\mathcal{I}_{11p}) \end{pmatrix}.$$

Then we finish the proof of this theorem. \Box

The estimate of the normalized eigenvector of $\Gamma(\mathcal{X})$ is given by

$$z^{(k)} = \frac{1}{1 + \|\mathcal{X}\|_F^2} \begin{pmatrix} \text{unfold}(\mathcal{X}) \\ -\text{unfold}(\mathcal{I}_{11\text{p}}) \end{pmatrix}$$

and we define the residual at step k by

$$\rho^{(k)} = \left\| \Gamma(\mathcal{X})^{(k)} z^{(k)} + \Lambda(\mathcal{X}^{(k)}) z^{(k)} \right\|_{F}^{2}.$$
(3.20)

Algorithm 3 Iterative Algorithm for the TR-TLS in Matrix Form

break End For.

Remark 2. This Algorithm shares the similar form with Algorithm 1 in [23].

3.2. Case II: Multi Lateral Slices. The situation in multi lateral slices are often discussed in both color image and video deblurring. We repeat the calculation in the single lateral slices to achieve our goals. In next section, the numerical experiments of both color image and video deblurring are designed to illuminate the benefits of TR-TLS. Denote the map of computation in single lateral slices as

$$\Phi(\mathcal{A}, \mathbf{B}_i, \delta, K_{\max}) = \mathbf{X}_i, \tag{3.21}$$

where \mathbf{X}_i is the *i*-th lateral slice of tensor \mathcal{X} , i.e., $\mathbf{X}_i = \mathcal{X}(:, i, :)$. Then the algorithm in multi lateral slices could be summarized as follows.

Algorithm 4 Iterative Algorithm for the TR-TLS in multi lateral slices

Inputs: $\mathcal{A} \in \mathbb{R}^{m \times n \times p}$, $\mathcal{B} \in \mathbb{R}^{n \times s \times p}$, initial value of $\mathcal{X}^{(0)}$, error bound δ_0 , maximum of iteration steps K_{\max} **Outputs:** Final value of \mathcal{X}

For $i = 0, 1, 2, \dots, s$ Compute

$$\mathbf{X}_i = \Phi(\mathcal{A}, \mathbf{B}_i, \delta_0, K_{\max})$$

End For.

4. Applications and Numerical Examples. In this section, we will test the algorithms mentioned above to demonstrate the effectiveness of TR-TLS method in applications to image and video deblurring. All experiments are carried out based on MATLAB-2021a on MacOS. The processor is Intel Core i5 with 8 GB RAM.

In this section, the original data is a tensor $\mathcal{X} \in \mathbb{R}^{n \times s \times p}$. Then after the map of the tensor $\mathcal{A} \in \mathbb{R}^{m \times n \times p}$, the observation is denoted as $\mathcal{B} \in \mathbb{R}^{m \times s \times p}$, i.e.,

$$\mathcal{A}_{\text{true}} * \mathcal{X}_{\text{true}} = \mathcal{B}_{\text{blur}}.$$
(4.1)

However, in practice, the observations of tensors \mathcal{A} and \mathcal{B} are usually subject to errors. Let us construct the error for two tensors \mathcal{A} and \mathcal{B} , respectively. We first give the error tensor \mathcal{E} with each element satisfying the standard normal distribution. Then the error tensors of \mathcal{A} and \mathcal{B} can be defined as follows,

$$\mathcal{E}_{\mathcal{A},j} := \eta \frac{\mathcal{E}_j}{\|\mathcal{E}_j\|_F} \|\mathcal{A}_{\text{true },j}\|_F, \quad j = 1, 2, \dots, p,$$

and

$$\mathcal{E}_{\mathcal{B},j} := \eta \frac{\mathcal{E}_j}{\|\mathcal{E}_j\|_F} \|\mathcal{B}_{\text{true },j}\|_F, \quad j = 1, 2, \dots, p,$$

where η is set as $\eta = 0.001$ in this section.

What we should solve is a tensor regularized total least squares problem,

$$\min_{\tilde{\mathcal{A}},\tilde{\mathcal{B}},\mathcal{X}} \left\| (\mathcal{A},\mathcal{B}) - \left(\tilde{\mathcal{A}}, \tilde{\mathcal{A}} * \mathcal{X} \right) \right\|_{F} \quad \text{s.t. } \tilde{\mathcal{B}} = \tilde{\mathcal{A}} * \mathcal{X}, \quad \left\| \mathcal{K} * \mathcal{X} \right\|_{F} \le \delta,$$
(4.2)

of the given equations,

$$(\mathcal{A}_{\text{true}} + \mathcal{E}_{\mathcal{A}}) * \mathcal{X} \approx \mathcal{B}_{\text{true}} + \mathcal{E}_{\mathcal{B}}.$$
(4.3)

Here, the tensor \mathcal{A}_{true} is generated [12] by

$$\begin{cases} z = \left[\exp\left(-\left([0: \operatorname{band} - 1].^2\right) / (2\sigma^2)\right), \operatorname{zeros}(1, \operatorname{N-band}) \right], \\ A = \frac{1}{\sigma\sqrt{2\pi}} \operatorname{toeplitz}\left([z(1)\operatorname{fliplr}(z(2: \operatorname{end}))], z\right), \\ \mathcal{A}_{true}^{(i)} = A(i, 1)A, \quad i = 1, 2, \dots, 256, \end{cases}$$

where $N = 256, \sigma = 4$, band = 7 and A(i, 1) means the first column in the matrix A. Following these operations, the condition number for *i*-th tensor frontal slice $\mathcal{A}^{(i)}$ satisfies that cond $(\mathcal{A}^{(i)}) \approx 5.35 \times 10^9$, for $i = 1, 2, \ldots, 12$. The other slices have infinite condition number, i.e., cond $(\mathcal{A}^{(i)}) = +\infty$, for i > 12. Moreover, after the FFT operation, the condition number of each tensor frontal slice satisfies cond $(\hat{\mathcal{A}}^{(i)}) \approx 5.35 \times 10^9$, for $i = 1, 2, \ldots, 256$, where $\hat{\mathcal{A}} = \text{fft}(\mathcal{A}, [], 3)$.

Meanwhile, we will use two regularization operators $\mathcal{K}_1 \in \mathbb{R}^{(m-2) \times m \times n}$ and $\mathcal{K}_2 \in \mathbb{R}^{(m-1) \times m \times n}$. The tensor \mathcal{K}_1 has a tridiagonal matrix as its first frontal slice,

$$\mathcal{K}_{1}^{(1)} = \frac{1}{4} \begin{bmatrix} -1 & 2 & -1 & & \\ & -1 & 2 & -1 & \\ & & \ddots & \ddots & \ddots \\ & & & -1 & 2 & -1 \end{bmatrix} \in \mathbb{R}^{(m-2) \times m}$$

and the remaining frontal slices $\mathcal{K}_1^{(i)} \in \mathbb{R}^{(m-2) \times m}$, (i = 2, 3, ..., n), are zero matrices. The first frontal slice of the regularization operator $\mathcal{K}_2 \in \mathbb{R}^{(m-1) \times m \times n}$ is the bidiagonal matrix

and the remaining frontal slices $\mathcal{K}_2^{(i)} \in \mathbb{R}^{(m-1) \times m}$, $(i = 2, 3, \dots, n)$ are zero matrices. Other regularization operators of interest can be defined similarly.

4.1. Applications in Image and Video Deblurring. In this section, we mainly show the intuitive image deblurring results of the experiment. The data of grayscale images are stored by single lateral slice tensor. Color images and video data are stored by multi lateral slices and higher order tensors. All data is normalized into the interval as [0, 1].

4.1.1. Grayscale Images. We utilize the TR-TLS method in the single lateral slices to model the deblurring problem of grayscale images. Single lateral slice tensor $\mathcal{X} \in \mathbb{R}^{m \times 1 \times n}$ stores the data of image after "twist" operation, where "twist" is the inverse operation of "squeeze"

$$\mathcal{X} = \text{twist}(X) \Rightarrow \mathcal{X}(i, 1, j) = X(i, j).$$
(4.4)

The operations, "twist" and "squeeze", build the bridge between single lateral slice tensor $\mathcal{X} \in \mathbb{R}^{m \times 1 \times n}$ and the matrix $X \in \mathbb{R}^{m \times n}$ [29].

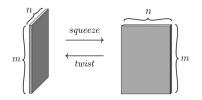


FIG. 4.1. $m \times 1 \times n$ tensors and $m \times n$ matrices related through the squeeze and twist operations.

There are two images tested in this case, using Algorithm 2. The following figures are listed to illuminate the effectiveness of the TR-TLS method. After the TR-TLS, we use "squeeze" operation to convert the tensor into a displayable image matrix.



(a) Original Image

FIG. 4.2. Blurred and Deblurred results of City Image




FIG. 4.3. Blurred and Deblurred results of Artificial Satellite Image

4.1.2. Color Images. For solving deblurring problems, storage and modeling methods in color image are similar to those of grayscale image cases. The RGB image could be modeled as a third order tensor $\mathcal{X} \in \mathbb{R}^{m \times n \times 3}$, which need to be twisted into a tensor as $\hat{\mathcal{X}} \in \mathbb{R}^{m \times 3 \times n}$. We only need to deblur three layers of RGB data respectively, and then concatenate them together to get the required restored image, using the TR-TLS in multi lateral slices with Algorithm 4.

4.1.3. Videos. Video data deblurring adopts the same strategy as color image deblurring. The only difference is the number of lateral layers on the model. Gray video data is stored in $\mathcal{X}_{\text{video}} \in \mathbb{R}^{n \times s \times p}$, while



(a) Original Image



(d) Debluurred Image in R-Dimension



(b) Blurred Imgae



(e) Debluurred Image in G-Dimension



(c) Debluurred Image



(f) Debluurred Imgae in B-Dimension





(a) Original Image



(d) Debluurred Image in R-Dimension



(b) Blurred Imgae



(e) Debluurred Image in G-Dimension



(c) Debluurred Image



(f) Debluurred Imgae in B-Dimension

 ${\rm Fig.}$ 4.5. Blurred and Deblurred results of Lena in RGB dimensions

image data is stored in $\mathcal{X}_{image} \in \mathbb{R}^{n \times 1 \times p}$ or $\mathcal{X}_{image} \in \mathbb{R}^{n \times 3 \times p}$, where s could be any positive integer. Meanwhile, color video deblurring problems can be solved by the TR-TLS based on the T-product in higher-order cases [41], which repeats the TR-TLS in single lateral slices, too.

Mean Square Error (MSE) is a common evaluation index in the field of image processing,

$$MSE(\mathcal{X}_1, \mathcal{X}_2) = \frac{\|\mathcal{X}_1 - \mathcal{X}_2\|_F^2}{mnp},$$
(4.5)

where $\mathcal{X}_1, \mathcal{X}_2 \in \mathbb{R}^{m \times n \times p}$. MSE values before and after deblurring by the TR-TLS are compared with those of

E I		-		
-	E di	E S	6	6-1
	6		- 2-1	
			5 La	6-1
e i	-	A A	-	

FIG. 4.6. Original, Blurred and Deblurred Videos

the original images as shown in Table 4.1.

TABLE 4.1 MSE Results of Deblurring by TR-TLS Method

Data Category	Data Name	Blurred MSE	Deblurred MSE	Restoring Proportion
Gray Image	City	0.0596	0.0056	90.6%
Gray Image	Artificial Satellite	0.0525	0.0064	87.8%
Color Image	Pepper	0.0566	0.0057	89.9%
Color Image	Lena	0.0573	0.0061	89.3%
Video	Video	0.1143	0.0121	89.4%

From all of these results, we can see that the TR-TLS method does make the effect of image and video deblurring. The deblurring operation by the TR-TLS can reduce the MSE index by about 90%.

4.2. Comparisons between TR-TLS and Existing Methods. In this subsection, we will take the experimental numerical data of color image Pepper as an example to show the advantages of the TR-TLS algorithm in terms of time cost and the MSE. In following figures, the horizontal axis is the MSE and the vertical axis is the CPU time of the program running.

We compare the TR-TLS with existing TTSVD [3, 16], RTTSVD [62] and TGGKB, TGGMRES [49] methods. Among them, the TTSVD is the abbreviation for truncated tensor SVD, while RTTSVD is generated from TTSVD, improved by randomized algorithms. Besides, both tensor global Golub-Kahan bidiagonalization algorithm (TGGKB) and generalized minimum residual method with tensor generalizations (TGGMRES) are iterative algorithms to solve the TR-TLS problem, considering it as a tensor regularized LS problem and ignoring the errors in mapping tensor \mathcal{A} . For convenience, "TGGKB_5" is utilized to mean the experiment results after 5 iteration steps, using the TGGKB algorithm.

As the following two images show, the closer the data points are to the plane rectangular coordinate system, the lower the MSE is achieved at a smaller time cost in the numerical examples. The TR-TLS method has obvious advantages, which proves the correctness and effectiveness of our theory.

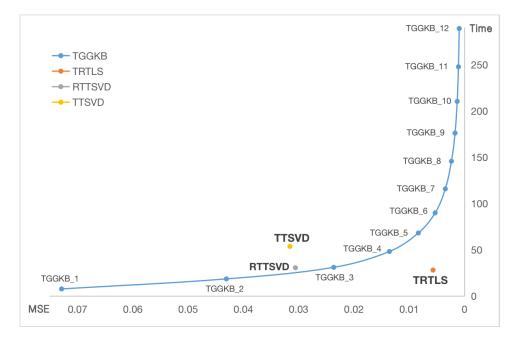


FIG. 4.7. Comparisons among TGGKB, RTTSVD, TTSVD and TR-TLS

5. Conclusions and Future Researches. In this paper, the regularized TLS based on the tensor T-product is established. We extend the related theorems and properties of classical RTLS in the matrix form to the tensor form. Based on these theorems, numerical algorithms for the TR-TLS problem are proposed. In addition, we explore the applications of the TR-TLS method in the field of image and video deblurring. Through numerical experiments, the TR-TLS is proved to have obvious advantages over solving such ill-conditioned problems.

For further improving the iterative algorithms mentioned in this paper, we may consider both algorithmic adjustments and stability analysis. We would like to focus on a rigorous convergence theory. Another topic of investigation is to conduct perturbation analysis for the TR-TLS problem. Since the TLS is also known as the errors-in-variables model in the statistical literature, we expect that new algorithms will show potential advantages for parameter estimation. Also, it is natural to consider a generalization of nonlinear TLS.

In addition to these mentioned above, future attention will also be paid to deeper mining of more randomized and preserving-structure algorithms, and wider applications of the TR-TLS in the real world.

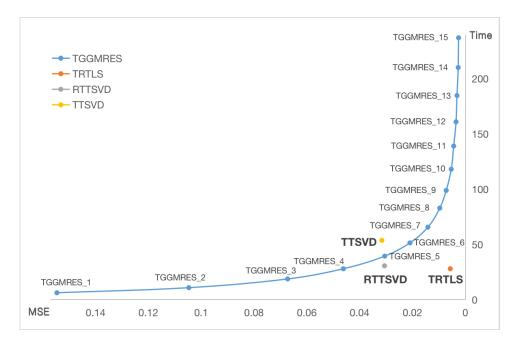


FIG. 4.8. Comparisons among TGGMRES, RTTSVD, TTSVD and TR-TLS

REFERENCES

- A. BECK AND A. BEN-TAL, A global solution for the structured total least squares problem with block circulant matrices, SIAM Journal on Matrix Analysis and Applications, 27 (2005), pp. 238–255.
- [2] —, On the solution of the Tikhonov regularization of the total least squares problem, SIAM Journal on Optimization, 17 (2006), pp. 98–118.
- F. P. A. BEIK, A. EL ICHI, K. JBILOU, AND R. SADAKA, Tensor extrapolation methods with applications, Numerical Algorithms, 87 (2021), pp. 1421–1444.
- [4] F. P. A. BEIK, K. JBILOU, M. NAJAFI-KALYANI, AND L. REICHEL, Golub-Kahan bidiagonalization for ill-conditioned tensor equations with applications, Numerical Algorithms, 84 (2020), pp. 1535–1563.
- [5] A. H. BENTBIB, A. E. HACHIMI, K. JBILOU, AND A. RATNANI, A tensor regularized nuclear norm method for image and video completion, Journal of Optimization Theory and Applications, 192 (2022), pp. 401–425.
- [6] M. CHE, X. WANG, Y. WEI, AND X. ZHAO, Fast randomized tensor singular value thresholding for low-rank tensor optimization, Numerical Linear Algebra with Applications, 29 (2022), p. e2444.
- M. CHE AND Y. WEI, An efficient algorithm for computing the approximate t-URV and its applications, Journal of Scientific Computing, 92 (2022), p. 27. Id/No 93.
- [8] J. CHEN, Y. WEI, AND Y. XU, Tensor CUR decomposition under T-product and its perturbation, Numerical Functional Analysis and Optimization, 43 (2022), pp. 698–722.
- X. CHEN AND J. QIN, Regularized Kaczmarz algorithms for tensor recovery, SIAM Journal on Imaging Sciences, 14 (2021), pp. 1439–1471.
- [10] D. CHU, L. LIN, R. C. TAN, AND Y. WEI, Condition numbers and perturbation analysis for the Tikhonov regularization of discrete ill-posed problems, Numerical Linear Algebra with Applications, 18 (2011), pp. 87–103.
- [11] L. DE LATHAUWER AND A. DE BAYNAST, Blind deconvolution of ds-cdma signals by means of decomposition in rank-(1, l, l) terms, IEEE Transactions on Signal Processing, 56 (2008), pp. 1562–1571.
- [12] A. DOICU, T. TRAUTMANN, AND F. SCHREIER, Numerical Regularization for Atmospheric Inverse Problems, Springer Science & Business Media, 2010.
- [13] M. EL GUIDE, A. EL ICHI, K. JBILOU, AND F. P. A. BEIK, Tensor Krylov subspace methods via the Einstein product with applications to image and video processing, Applied Numerical Mathematics, 181 (2022), pp. 347–363.
- [14] M. EL GUIDE, A. EL ICHI, K. JBILOU, AND R. SADAKA, On tensor GMRES and Golub-Kahan methods via the t-product for color image processing, The Electronic Journal of Linear Algebra, 37 (2021), pp. 524–543.
- [15] M. EL GUIDE, K. JBILOU, AND A. RATNANI, RBF approximation of three dimensional PDEs using tensor Krylov subspace methods, Engineering Analysis with Boundary Elements, 139 (2022), pp. 77–85.
- [16] R. D. FIERRO, G. H. GOLUB, P. C. HANSEN, AND D. P. O'LEARY, Regularization by truncated total least squares, SIAM Journal on Scientific Computing, 18 (1997), pp. 1223–1241.
- [17] N. GAZAGNADOU, M. IBRAHIM, AND R. M. GOWER, Ridgesketch: A fast sketching based solver for large scale ridge regression, SIAM Journal on Matrix Analysis and Applications, 43 (2022), pp. 1440–1468.

- [18] G. H. GOLUB, P. C. HANSEN, AND D. P. O'LEARY, Tikhonov regularization and total least squares, SIAM Journal on Matrix Analysis and Applications, 21 (1999), pp. 185–194.
- [19] G. H. GOLUB AND C. F. VAN LOAN, An analysis of the total least squares problem, SIAM Journal on Numerical Analysis, 17 (1980), pp. 883–893.
- [20] —, Matrix Computations, Baltimore, MD: The Johns Hopkins University Press, 4th ed. ed., 2013.
- [21] S. GRATTON, D. TITLEY-PELOQUIN, AND J. T. ILUNGA, Sensitivity and conditioning of the truncated total least squares solution, SIAM Journal on Matrix Analysis and Applications, 34 (2013), pp. 1257–1276.
- [22] R. GUHANIYOGI, S. QAMAR, AND D. B. DUNSON, Bayesian tensor regression, The Journal of Machine Learning Research, 18 (2017), pp. 2733–2763.
- [23] H. GUO AND R. A. RENAUT, A regularized total least squares algorithm, in Total Least Squares and Errors-in-Variables Modeling, Springer, 2002, pp. 57–66.
- [24] F. HAN AND Y. WEI, TLS-EM algorithm of mixture density models for exponential families, Journal of Computational and Applied Mathematics, 403 (2022), p. 113829.
- [25] N. HAO, M. E. KILMER, K. BRAMAN, AND R. C. HOOVER, Facial recognition using tensor-tensor decompositions, SIAM Journal on Imaging Sciences, 6 (2013), pp. 437–463.
- [26] I. HNĚTYNKOVÁ, M. PLEŠINGER, AND D. M. SIMA, Solvability of the core problem with multiple right-hand sides in the TLS sense, SIAM Journal on Matrix Analysis and Applications, 37 (2016), pp. 861–876.
- [27] I. HNĚTYNKOVÁ, M. PLEŠINGER, D. M. SIMA, Z. STRAKOŠ, AND S. VAN HUFFEL, The total least squares problem in AX ≈ B: A new classification with the relationship to the classical works, SIAM Journal on Matrix Analysis and Applications, 32 (2011), pp. 748–770.
- [28] A. E. ICHI, K. JBILOU, AND R. SADAKA, On tensor tubal-krylov subspace methods, Linear and Multilinear Algebra, 0 (2021), pp. 1–24.
- [29] M. E. KILMER, K. BRAMAN, N. HAO, AND R. C. HOOVER, Third-order tensors as operators on matrices: A theoretical and computational framework with applications in imaging, SIAM Journal on Matrix Analysis and Applications, 34 (2013), pp. 148–172.
- [30] M. E. KILMER AND C. D. MARTIN, Factorization strategies for third-order tensors, Linear Algebra and its Applications, 435 (2011), pp. 641–658.
- [31] N. LI, S. KINDERMANN, AND C. NAVASCA, Some convergence results on the regularized alternating least-squares method for tensor decomposition, Linear Algebra and its Applications, 438 (2013), pp. 796–812.
- [32] X. LI AND M. K. NG, Solving sparse non-negative tensor equations: algorithms and applications, Frontiers of Mathematics in China, 10 (2015), pp. 649–680.
- [33] C. LING, G. YU, L. QI, AND Y. XU, T-product factorization method for internet traffic data completion with spatio-temporal regularization, Computational Optimization and Applications, 80 (2021), pp. 883–913.
- [34] Q. LIU, Z. JIA, AND Y. WEI, Multidimensional total least squares problem with linear equality constraints, SIAM Journal on Matrix Analysis and Applications, 43 (2022), pp. 124–150.
- [35] E. F. LOCK, Tensor-on-tensor regression, Journal of Computational and Graphical Statistics, 27 (2018), pp. 638–647.
- [36] C. LU, J. FENG, Y. CHEN, W. LIU, Z. LIN, AND S. YAN, Tensor robust principal component analysis: Exact recovery of corrupted low-rank tensors via convex optimization, in Proceedings of the IEEE Conference on Computer Vision and Pattern Recognition, 2016, pp. 5249–5257.
- [37] ——, Tensor robust principal component analysis with a new tensor nuclear norm, IEEE Transactions on Pattern Analysis and Machine Intelligence, 42 (2019), pp. 925–938.
- [38] K. LUND, The tensor t-function: A definition for functions of third-order tensors, Numerical Linear Algebra with Applications, 27 (2020), p. e2288.
- [39] A. MA AND D. MOLITOR, Randomized Kaczmarz for tensor linear systems, BIT Numerical Mathematics, 62 (2022), pp. 171– 194.
- [40] I. MARKOVSKY AND S. VAN HUFFEL, Overview of total least-squares methods, Signal Processing, 87 (2007), pp. 2283–2302.
- [41] C. D. MARTIN, R. SHAFER, AND B. LARUE, An order-p tensor factorization with applications in imaging, SIAM Journal on Scientific Computing, 35 (2013), pp. A474–A490.
- [42] N. MASTRONARDI, P. LEMMERLING, AND S. VAN HUFFEL, Fast structured total least squares algorithm for solving the basic deconvolution problem, SIAM Journal on Matrix Analysis and Applications, 22 (2000), pp. 533–553.
- [43] Y. MIAO, L. QI, AND Y. WEI, Generalized tensor function via the tensor singular value decomposition based on the T-product, Linear Algebra and its Applications, 590 (2020), pp. 258–303.
- [44] —, *T-Jordan canonical form and T-Drazin inverse based on the T-product*, Communications on Applied Mathematics and Computation, 3 (2021), pp. 201–220.
- [45] Y. MIAO, T. WANG, AND Y. WEI, Stochastic conditioning of tensor functions based on the tensor-tensor product, Pacific Journal of Optimization, to appear (2023).
- [46] E. NEWMAN, L. HORESH, H. AVRON, AND M. KILMER, Stable tensor neural networks for rapid deep learning, arXiv preprint arXiv:1811.06569, (2018).
- [47] E. NEWMAN, M. KILMER, AND L. HORESH, Image classification using local tensor singular value decompositions, in 2017 IEEE 7th International Workshop on Computational Advances in Multi-Sensor Adaptive Processing (CAMSAP), 2017, pp. 1–5.
- [48] L. REICHEL AND U. O. UGWU, Tensor Krylov subspace methods with an invertible linear transform product applied to image processing, Applied Numerical Mathematics, 166 (2021), pp. 186–207.

- [49] L. REICHEL AND U. O. UGWU, The tensor Golub-Kahan-Tikhonov method applied to the solution of ill-posed problems with a t-product structure, Numerical Linear Algebra with Applications, 29 (2022), p. e2412.
- [50] L. REICHEL AND U. O. UGWU, Weighted tensor Golub-Kahan-Tikhonov-type methods applied to image processing using a t-product, Journal of Computational and Applied Mathematics, 415 (2022), p. 21. Id/No 114488.
- [51] R. A. RENAUT AND H. GUO, Efficient algorithms for solution of regularized total least squares, SIAM Journal on Matrix Analysis and Applications, 26 (2004), pp. 457–476.
- [52] B. SCHAFFRIN AND K. SNOW, Total least-squares regularization of Tykhonov type and an ancient racetrack in corinth, Linear Algebra and its Applications, 432 (2010), pp. 2061–2076.
- [53] D. M. SIMA, S. VAN HUFFEL, AND G. H. GOLUB, Regularized total least squares based on quadratic eigenvalue problem solvers, BIT Numerical Mathematics, 44 (2004), pp. 793–812.
- [54] S. VAN HUFFEL AND P. LEMMERLING, eds., Total least squares and errors-in-variables modeling. Analysis, algorithms and applications, Dordrecht: Kluwer Academic Publishers, 2002.
- [55] S. VAN HUFFEL AND J. VANDEWALLE, Algebraic relationships between classical regression and total least-squares estimation, Linear Algebra and its Applications, 93 (1987), pp. 149–160.
- [56] ——, The Total Least Squares Problem: Computational Aspects and Analysis, SIAM, 1991.
- [57] M. A. O. VASILESCU AND D. TERZOPOULOS, Multilinear analysis of image ensembles: Tensorfaces, in European conference on computer vision, Springer, 2002, pp. 447–460.
- [58] X. WANG, M. CHE, AND Y. WEI, Tensor neural network models for tensor singular value decompositions, Computational Optimization and Applications, 75 (2020), pp. 753–777.
- [59] Y. WEI AND W. DING, Theory and Computation of Tensors. Multi-Dimensional Arrays, Amsterdam: Elsevier/Academic Press, 2016.
- [60] Y. WEI, P. XIE, AND L. ZHANG, Tikhonov regularization and randomized gsvd, SIAM Journal on Matrix Analysis and Applications, 37 (2016), pp. 649–675.
- [61] H. XIANG AND J. ZOU, Randomized algorithms for large-scale inverse problems with general Tikhonov regularizations, Inverse Problems, 31 (2015), p. 085008.
- [62] P. XIE, H. XIANG, AND Y. WEI, Randomized algorithms for total least squares problems, Numerical Linear Algebra with Applications, 26 (2019), p. e2219.
- [63] H. ZARE AND M. HAJARIAN, An efficient Gauss-Newton algorithm for solving regularized total least squares problems, Numerical Algorithms, 89 (2022), pp. 1049–1073.
- [64] Z. ZHANG AND S. AERON, Exact tensor completion using t-svd, IEEE Transactions on Signal Processing, 65 (2016), pp. 1511– 1526.
- [65] Z. ZHANG, G. ELY, S. AERON, N. HAO, AND M. KILMER, Novel methods for multilinear data completion and de-noising based on tensor-svd, in Proceedings of the IEEE Conference on Computer Vision and Pattern Recognition, 2014, pp. 3842–3849.
- [66] B. ZHENG, L. MENG, AND Y. WEI, Condition numbers of the multidimensional total least squares problem, SIAM Journal on Matrix Analysis and Applications, 38 (2017), pp. 924–948.
- [67] H. ZHOU, L. LI, AND H. ZHU, Tensor regression with applications in neuroimaging data analysis, Journal of the American Statistical Association, 108 (2013), pp. 540–552.
- [68] P. ZHOU, C. LU, Z. LIN, AND C. ZHANG, Tensor factorization for low-rank tensor completion, IEEE Transactions on Image Processing, 27 (2017), pp. 1152–1163.