PREPARED FOR SUBMISSION TO JHEP

Resolving the Flavor Structure in the MFV-SMEFT

Sebastian Bruggisser,^{1,2} Danny van Dyk,^{3,4} Susanne Westhoff^{1,5,6}

- ³Physik Department T31, Technische Universität München, 85748 Garching, Germany
- ⁴Institute for Particle Physics Phenomenology, Durham University, Durham DH1 3LE, UK and Department of Physics, Durham University, Durham DH1 3LE, UK
- ⁵Institute for Mathematics, Astrophysics and Particle Physics, Radboud University, 6500 GL Nijmegen, The Netherlands
- ⁶Nikhef, Science Park 105, 1098 XG Amsterdam, The Netherlands

E-mail: bruggisser@thphys.uni-heidelberg.de, danny.van.dyk@gmail.com, susanne.westhoff@ru.nl

ABSTRACT: We constrain the flavor structure of Wilson coefficients in the Standard Model Effective Field Theory (SMEFT) from data. In the SMEFT, new physics effects in couplings of up-type and down-type quarks are related through the Cabibbo-Kobayashi-Maskawa mixing matrix. We exploit this relation to pin down potential new sources of flavor symmetry breaking in a global analysis of high- and low-energy data from the LHC, LEP, and b factory experiments. We demonstrate the power of such an analysis by performing a combined fit of effective four-quark and two-quark couplings contributing to a large set of flavor, top-quark, electroweak, and dijet observables. All four sectors are needed to fully resolve the flavor structure of the four-quark couplings without leaving blind directions in the parameter space. Although we work in the framework of minimal flavor violation, our strategy applies as well to other flavor patterns, like U(2) flavor symmetry or leptoquark scenarios.

¹Institute for Theoretical Physics, Heidelberg University, 69120 Heidelberg, Germany

²Department of Physics and Astronomy, Uppsala University, 75120 Uppsala, Sweden

Contents

1	Introduction	2
2	Flavor in the SMEFT	3
3	GeV scale: flavor observables	6
	3.1 The sb sector	8
	3.2 The $sb\mu\mu$ sector	9
	3.3 The $sbsb$ sector	10
4	Weak scale: top and Z -pole observables	12
	4.1 Top-antitop, $t\bar{t}Z$, $t\bar{t}W$ and single-top production	13
	4.2 $t\bar{t}b\bar{b}$ and $t\bar{t}t\bar{t}$ production	13
	4.3 Z -pole observables	14
5	TeV scale: dijets	16
6	Global analysis of flavor structure	19
7	Conclusions	25
\mathbf{A}	Flavor observables in the MFV-SMEFT	27

1 Introduction

The Standard Model Effective Field Theory (SMEFT) [1, 2] is about to take on the role of a Standard Model for New Physics. Its purpose is to reveal or constrain patterns of subtle discrepancies with the Standard Model (SM) in several observables by probing virtual effects of heavy new physics in effective couplings of known particles. At the LHC, increasingly comprehensive and precise analyses of the parameter space of Wilson coefficients have been performed with top observables [3–5], with Higgs and electroweak observables [6–8], as well as with combinations of these sectors [9]. Combined fits of high-energy and flavor observables are particularly powerful in resolving the SMEFT parameter space [10–15].

One of the biggest challenges in SMEFT analyses is the large number of effective couplings, which renders a global fit of the full parameter space computationally costly. The huge number of SMEFT parameters is mostly due to the unknown flavor structure of the underlying theory. In reality, however, the flavor structure of the Wilson coefficients is strongly constrained by the observed flavor hierarchies in mass and mixing among the SM fermions [1, 16]. In addition, in any concrete UV completion of the Standard Model, it seems likely that particle interactions follow a particular flavor pattern, as for instance in models addressing the origin of neutrino masses, the strong CP problem, or baryogenesis. Pinning down the flavor structure of the Wilson coefficients in SMEFT gives us insight into what the nature of such new interactions might be.

The flavor problem in SMEFT has been recently addressed by constructing flavor patterns for the Wilson coefficients that preserve the fermion masses and mixings in the Standard Model. Viable flavor patterns include Minimal Flavor Violation (MFV) [14, 15, 17, 18], U(2) or U(3) symmetries [19–21], flavor alignment [1, 22], and Froggatt-Nielsen scenarios including leptoquark couplings [16, 23–25]. Assuming such an underlying pattern reduces the number of independent flavor parameters in the SMEFT and allows us to perform a global analysis of phenomenologically viable flavor structures in the first place.

Several analyses have investigated the leading SMEFT effects in the framework of specific flavor scenarios, see for instance Refs. [9, 14, 26]. This approach allows to identify differences between the various flavor scenarios. However, to *resolve* the flavor structure of a given scenario, one has to disentangle flavor-conserving from flavor-breaking contributions to the Wilson coefficients. Within MFV, this has been demonstrated in Ref. [15] with a joint analysis of top-quark and flavor observables. In general, combined fits of observables involving up- and down-type quarks are a powerful tool to pin down the flavor structure of Wilson coefficients in the quark sector, because the effects are related through Cabibbo-Kobayashi-Maskawa (CKM) mixing. Similarly, the flavor structure of SMEFT coefficients in the lepton sector can be constrained by exploring correlated effects in processes with charged leptons and neutrinos.

In this work, we fully resolve the flavor structure of four-quark and two-quark SMEFT coefficients within the MFV framework. To this end, we perform a combined fit of top, flavor, Z-pole and dijet observables to data from the LHC, LEP, and b factory experiments. We show how to disentangle flavor-conserving and flavor-breaking contributions and pin

down the flavor structure of possible UV completions of the Standard Model.

This article is organized as follows. In Sec. 2, we parametrize the flavor structure of Wilson coefficients in MFV and introduce the framework for our analysis. In Sec. 3, we discuss SMEFT effects in b - s transitions, reviewing the rare decays $B_s \rightarrow \mu^+\mu^-$ and $B \rightarrow X_s \gamma$ used previously in Ref. [15] and introducing $B_s - \bar{B}_s$ meson mixing. More details on the flavor observables can be found in App. A. In Sec. 4, we consider observables at the weak scale. We review the top observables used in Ref. [15] and analyze in addition the flavor structure in $t\bar{t}b\bar{b}$ production and in Z-pole observables. In Sec. 5, we investigate dijet angular distributions at the LHC, which probe SMEFT contributions at the TeV scale. The results of our global fit are presented in Sec. 6. For the first time, we constrain the full flavor structure of effective four-quark couplings in MFV. We conclude in Sec. 7.

2 Flavor in the SMEFT

Our starting point is the general effective Lagrangian in the SMEFT,

$$\mathcal{L}_{\text{SMEFT}} = \sum_{a} \frac{C_a}{\Lambda^2} O_a + \dots$$
 (2.1)

It describes low-energy effects of potential new physics above a cutoff scale Λ in terms of local operators O_a and their Wilson coefficients C_a . The sum runs over all dimension-six operators that respect the SM gauge symmetries. The dots stand for higher-dimensional operators, which we do not consider in this work. Hermiticity of the SMEFT Lagrangian is implied and leads to relations between the Wilson coefficients as discussed below.

We focus on four-quark operators with only left-handed quark fields, which feature a particularly rich flavor structure. A similar analysis could be conducted for four-quark operators with only right-handed quarks or mixed chiralities. Since four-quark operators mix with two-quark operators under the renormalization group (RG), we consider a set of four-quark and two-quark operators that is closed under the RG evolution to leadinglogarithmic (LL) accuracy [27]. In the Warsaw basis [2], these operators are defined as

$$O_{qq}^{(1),klmn} = (\overline{Q}^k \gamma^\mu Q^l) (\overline{Q}^m \gamma_\mu Q^n)$$

$$O_{qq}^{(3),klmn} = (\overline{Q}^k \gamma^\mu \tau^I Q^l) (\overline{Q}^m \gamma_\mu \tau^I Q^n)$$
(2.2)

$$\begin{aligned}
O_{\phi q}^{(1),kl} &= (\phi^{\dagger} \stackrel{\longleftrightarrow}{iD_{\mu}} \phi)(\overline{Q}^{k} \gamma^{\mu} Q^{l}) \\
O_{\phi q}^{(3),kl} &= (\phi^{\dagger} \stackrel{\longleftrightarrow}{iD_{\mu}^{I}} \phi)(\overline{Q}^{k} \gamma^{\mu} \tau^{I} Q^{l}).
\end{aligned}$$
(2.3)

Here Q is a weak doublet of left-handed quarks; ϕ is the Higgs doublet; and τ^{I} are the generators of weak interactions. The indices $\{k, l, m, n\} \in \{1, 2, 3\}$ denote the three quark generations. In what follows, we use $w = \{1, 3\}$ to denote operators $O^{(w)}$ or their Wilson coefficients $C^{(w)}$ with either a weak gauge singlet or triplet structure.

The Wilson coefficients $C_{\phi q}^{(w)}$ are 3×3 matrices and $C_{qq}^{(w)}$ are $3 \times 3 \times 3 \times 3$ tensors in flavor space. For the two-quark coefficients, hermiticity of the SMEFT Lagrangian requires

that

$$(C_{\phi q}^{(w)})_{kl} = (C_{\phi q}^{(w)})_{lk}^*.$$
(2.4)

The number of independent real parameters per operator is thus 9. For four-quark couplings with identical quark fields, the following relations hold [28]

$$(C_{qq}^{(w)})_{klmn} = (C_{qq}^{(w)})_{lknm}^*$$
 and $(C_{qq}^{(w)})_{klmn} = (C_{qq}^{(w)})_{mnkl}$. (2.5)

The number of independent parameters per operator is thus 27 [29]. In total, the Wilson coefficients for the operator set from Eq. (2.2) and Eq. (2.3) introduce 72 independent real parameters.

Besides these theory constraints, some of the directions in flavor space are strongly constrained by the observation of quark mass hierarchies and CKM mixing. To ensure that this pattern is reflected in new particle interactions, we apply the principle of Minimal Flavor Violation to the flavor structure of the Wilson coefficients [17, 18].

All gauge interactions of quarks in the Standard Model respect the flavor symmetry

$$\mathcal{G}_F = U(3)_Q \times U(3)_U \times U(3)_D.$$
(2.6)

This symmetry is broken by the Yukawa couplings, which transform under \mathcal{G}_F as

$$Y_U: (3,\overline{3},1), \qquad Y_D: (3,1,\overline{3}).$$
 (2.7)

The MFV framework is based on the idea that the Yukawa couplings are the only sources of flavor symmetry breaking, in the Standard Model and also in extensions. Under the assumption of MFV, we can describe the flavor structure of left-handed quark currents $\overline{Q} \dots Q$ in terms of a 3 × 3 matrix, transforming under \mathcal{G}_F as

$$\mathcal{A}_Q: (3 \times \overline{3}, 1, 1). \tag{2.8}$$

Expanding in terms of the Yukawa matrices, we obtain

$$\mathcal{A}_Q = a \,\mathbf{1} + b \,Y_U Y_U^{\dagger} + c \,Y_D Y_D^{\dagger} + \dots$$
(2.9)

where a, b, c are in general complex parameters. Here we have kept only the leading terms in Y_U, Y_D . Higher orders in Y_U up to the fourth power are included in our analysis; higher orders in Y_D are neglected, because they are suppressed by the small down-quark Yukawa couplings.

For two-quark operators, we obtain the flavor structure in MFV directly from \mathcal{A}_Q ,

$$(\mathcal{A}_Q)_{kl} \left(\overline{Q}^k \gamma_\mu Q^l \right).$$
(2.10)

For four-quark operators, the flavor structure reads

$$\left[(\mathcal{A}_Q)_{kl} (\mathcal{A}_Q)_{mn} + (\widetilde{\mathcal{A}}_Q)_{kn} (\widetilde{\mathcal{A}}_Q)_{ml} \right] (\overline{Q}^k \gamma^\mu Q^l) (\overline{Q}^m \gamma_\mu Q^n) , \qquad (2.11)$$

where \mathcal{A} and $\widetilde{\mathcal{A}}$ refer to two possible flavor contractions (kl)(mn) and (kn)(ml).

Without losing generality, we work in the Warsaw $up \ mass \ basis^1$, where the gauge eigenstates of left-handed quarks are aligned with the mass eigenstates of up-type quarks,

$$Q^k = \begin{pmatrix} u_L^k \\ V_{kl} d_L^l \end{pmatrix}, \tag{2.12}$$

where V is the CKM matrix and u_L, d_L are the mass eigenstates of (left-handed) up- and down-type quarks. In the up mass basis, the Yukawa matrices are

$$Y_U = Y_u , \quad Y_D = V Y_d , \qquad (2.13)$$

with the physical Yukawa couplings $Y_u = \text{diag}(y_u, y_c, y_t)$, $Y_d = \text{diag}(y_d, y_s, y_b)$. In this framework, we write the Wilson coefficients for the two-quark operators in Eq. (2.3) as

$$(C_{\phi q}^{(w)})_{kk} = a^{(w)} + b^{(w)} y_t^2 \,\delta_{k3} \,. \tag{2.14}$$

For the four-quark operators in Eq. (2.2), we parametrize the flavor structure as

$$(C_{qq}^{(w)})_{kkii} = (aa)^{(w)} + (ba)^{(w)} y_t^2 \,\delta_{k3} (C_{qq}^{(w)})_{kiik} = (\widetilde{aa})^{(w)} + (\widetilde{ba})^{(w)} y_t^2 \,\delta_{k3} (C_{qq}^{(w)})_{3333} = (\overline{aa})^{(w)} + 2 \,(\overline{ba})^{(w)} y_t^2 + (\overline{bb})^{(w)} y_t^4 \,,$$
(2.15)

where $i = \{1, 2\}$ labels quarks from the first and second generation. Coefficients with other flavor indices are zero. We have introduced the combinations

$$(\overline{aa})^{(w)} = (aa)^{(w)} + (\widetilde{aa})^{(w)}, \quad (\overline{ba})^{(w)} = (ba)^{(w)} + (\widetilde{ba})^{(w)}, \tag{2.16}$$

where parameters with and without a tilde originate from $\mathcal{A}_Q \mathcal{A}_Q$ and $\mathcal{A}_Q \mathcal{A}_Q$, see Eq. (2.11). For general flavor structures, there are also two possible flavor contractions $(bb)^{(w)}$ and $(\overline{bb})^{(w)}$. In MFV, however, they can only be probed in the combination

$$(\overline{bb})^{(w)} = (bb)^{(w)} + (\overline{bb})^{(w)}.$$
(2.17)

We call this setup the *MFV-SMEFT* and refer to its parameters as *flavor parameters*.² The MFV assumption implies that the SMEFT coefficients C and the flavor parameters $a, b, \ldots, (\overline{bb})$ are real-valued. For the Wilson coefficients in Eq. (2.14) and Eq. (2.15), the flavor structure is thus described by 2×2 real parameters for the two-quark operators

$$\{a^{(w)}, b^{(w)}\}$$
 (2.18)

and 2×5 real parameters for the four-quark operators

$$\{(aa)^{(w)}, \ (\widetilde{aa})^{(w)}, \ (ba)^{(w)}, \ (\widetilde{ba})^{(w)}, \ (\overline{bb})^{(w)}\}.$$
(2.19)

In total, in the MFV-SMEFT the set of operators in Eq. (2.2) and Eq. (2.3) is described by 14 flavor parameters. Among them, the parameters $a^{(w)}$, $(aa)^{(w)}$ and $(\tilde{aa})^{(w)}$ denote

¹see e.g. the definition as part of the WCxf software [30].

²For earlier approaches to the MFV-SMEFT, see Refs. [14, 20].

flavor-universal contributions. Flavor breaking in one quark bilinear is encoded in $b^{(w)}$, $(ba)^{(w)}$ and $(\overline{ba})^{(w)}$; flavor breaking in both bilinears is parametrized by $(\overline{bb})^{(w)}$. Here and throughout our analysis, we only consider flavor-breaking terms from the top Yukawa coupling and neglect subleading contributions of $\mathcal{O}(y_b^2)$. For later convenience, we introduce the combinations

$$a^{(+)} = a^{(1)} + a^{(3)}, \qquad a^{(-)} = a^{(1)} - a^{(3)},$$
(2.20)

and analogously for all remaining flavor parameters. At tree level, the combinations (-) and (+) are probed in weak neutral currents with two up-type quarks and down-type quarks, respectively. Beyond tree level, small corrections to this assignment occur.

In order to probe this 14-dimensional parameter space, observables from different sectors in particle physics need to be combined. For example, several flavor and LHC observables are sensitive to the four-quark operators from Eq. (2.2), but involve quarks with different charges under the gauge and flavor groups. Electroweak observables are very sensitive to the two-quark operators from Eq. (2.3). We resolve the full flavor space by combining a variety of observables at different energy scales in a global analysis: flavor observables at the GeV scale, Z-pole and top observables around the weak scale, and dijet production observables at the TeV scale. This combination requires a consistent treatment of the RG evolution and mixing of operators across the different scales.³ We report the bounds on the flavor parameters from Eq. (2.18) and Eq. (2.19) defined at the scale $\mu_0 = 2.4 \text{ TeV}$ in units of TeV²/\Lambda². This common reference scale μ_0 is motivated by the observables that probe the highest energies, namely angular distributions of dijets at the LHC (see Sec. 5).⁴

To prepare for the global analysis, we analyze the SMEFT effects in selected observables from each sector and determine which directions in flavor space they probe.

3 GeV scale: flavor observables

To describe flavor observables in our analysis, we match the relevant SMEFT amplitudes onto the Weak Effective Theory (WET). The flavor observables are expressed in terms of WET coefficients, which are linear combinations of SMEFT coefficients. We combine the predictions and measurements of several flavor observables in a likelihood function, which can be evaluated at any point in the parameter space of the SMEFT coefficients from Eq. (2.2) and (2.3). Our treatment of the flavor observables and the RG evolution of the involved Wilson coefficients closely follows the setup of Ref. [15].

The WET is commonly split into so-called *sectors* of operators, which are distinguished by the flavor quantum numbers of the involved fields [32, 33]. For this analysis, we use the sectors sb, $sb\mu\mu$, and sbsb. The effective Lagrangian for each sector takes the form

$$\mathcal{L}_{\mathcal{S}} = \sum_{\alpha} \mathcal{C}_{\alpha}^{\mathcal{S}} \mathcal{O}_{\alpha}^{\mathcal{S}} + h.c. + \dots, \qquad (3.1)$$

 $^{^{3}}$ The RG evolution of the flavor structure of SMEFT coefficients has been investigated more generally in Ref. [31].

⁴Notice that this scale choice differs from Ref. [15], where $\mu_0 = m_t$ was used.

where $\mathcal{O}^{\mathcal{S}}_{\alpha}$ are dimension-six WET operators in the sector $\mathcal{S} = \{sb, sb\mu\mu, sbsb\}$, and the dots indicate operators of mass dimension larger than six. The Wilson coefficients $\mathcal{C}^{\mathcal{S}}_{\alpha}$ contain both SM and SMEFT contributions.

To obtain the SM contribution to the WET coefficients, we match the full amplitude in the electroweak theory onto the WET amplitude at the scale M_Z . We then RG-evolve the WET coefficients to a low-energy scale of a few GeV, μ_S . For the RG evolution of the SM coefficients in the WET, we use at least next-to-leading logarithmic (NLL) accuracy. Next-to-next-to-leading logarithmic (NNLL) accuracy is used if available.

To obtain the SMEFT contribution to the WET coefficients, we follow a two-step procedure. First, we perform the SMEFT-to-WET matching at the scale M_Z , using matching relations at the one-loop level [34]. For SMEFT contributions of $\mathcal{O}(\Lambda^{-2})$, the matching conditions are linear in the SMEFT coefficients. We do not consider SMEFT contributions to WET coefficients beyond $\mathcal{O}(\Lambda^{-2})$, which in general would require including dimension-eight SMEFT operators to renormalize. In a second step, we express the SMEFT coefficients at the scale M_Z in terms of SMEFT coefficients at the higher scale $\mu_0 = 2.4$ TeV. The RG evolution between M_Z and μ_0 is done at leading-logarithmic (LL) accuracy [32]. As discussed in Ref. [15], this procedure can and should be improved to NLL accuracy as soon as the two-loop anomalous dimensions for the full basis of WET operators become available. This would be particularly relevant for some observables in our analysis, for which we find a strong dependence on the renormalization scale, see Sec. 3.3.

With this procedure, we obtain the WET coefficients at the low scale $\mu_{\mathcal{S}}$ as a *linear* combination of the SMEFT coefficients at the high scale μ_0 ,

$$\mathcal{C}^{\mathcal{S}}_{\alpha}(\mu_{\mathcal{S}}) = \mathcal{C}^{\mathcal{S}}_{\alpha,\mathrm{SM}}(\mu_{\mathcal{S}}) + \sum_{a} M_{\alpha a}(\mu_{\mathcal{S}},\mu_{0}) C_{a}(\mu_{0}), \qquad (3.2)$$

where $C_{\alpha,\text{SM}}^{S}$ is the SM contribution to the WET coefficient and the factors $M_{\alpha a}$ encode the running and matching. The SMEFT coefficients C_a are linear combinations of the flavor parameters from Eq. (2.18) and Eq. (2.19), defined at $\mu_0 = 2.4$ TeV. The index *a* runs over all relevant SMEFT operators. For the low scale, we use $\mu_{S} = 4.2$ GeV in all three flavor sectors.

To leading order in the WET, the decay rates Γ of flavor-changing processes are sesquilinear polynomials of the dimension-six WET coefficients from Eq. (3.2),

$$\Gamma = \sum_{\alpha,\beta} \mathcal{C}_{\alpha} \mathcal{C}_{\beta}^* \, \Gamma^{\alpha\beta}, \tag{3.3}$$

where $\Gamma^{\alpha\beta}$ are the corresponding contributions to the observable. Contributions of dimension-four interactions are absent here; they only occur in flavor-conserving processes. As a consequence, no interference of such amplitudes with dimension-eight operators is possible, so that dimension-eight operators do not contribute in Eq. (3.3).

Inserting the WET coefficients from Eq. (3.2) into Eq. (3.3), we finally obtain the

decay rates as sesquilinear polynomials in the dimension-six SMEFT coefficients,

$$\Gamma = \Gamma_{\rm SM} + \sum_{a} \frac{C_a}{\Lambda^2} \Gamma^a_{\rm int} + \sum_{a,b} \frac{C_a C_b}{\Lambda^4} \Gamma^{ab}_{\rm SMEFT}.$$
(3.4)

Here $\Gamma_{\rm SM}$ denotes the decay rate in the Standard Model, and $\Gamma_{\rm int}^a$, $\Gamma_{\rm SMEFT}^{ab}$ are the (normalized) contributions from SM-SMEFT and SMEFT-SMEFT operator interference, respectively. For meson decays, the measurements of partial rates Γ_i are typically reported as branching ratios $\mathcal{B}_i = \Gamma_i / \Gamma_{\rm tot}$. Since an accurate prediction of the total decay rate $\Gamma_{\rm tot}$ is impossible due to large hadronic uncertainties, we follow the common procedure to use the measurement of $\Gamma_{\rm tot}$ to predict \mathcal{B}_i . The flavor structure of the branching ratios in SMEFT is thus the same as for the partial decay rates.

While some SMEFT analyses of high-energy observables choose to truncate the power expansion of the observables at $\mathcal{O}(\Lambda^{-2})$, this is not an option for the meson decays. Removing the quadratic contributions in the SMEFT coefficients in Eq. (3.4) would require to treat the SM and SMEFT contributions to the WET coefficients in Eq. (3.2) differently. This is inconsistent with the idea of WET as an effective field theory for flavor observables, whose structure is agnostic of UV completions above the weak scale.

On the technical side, for the RG evolution of the Wilson coefficients in SMEFT and WET we use the wilson software [35]. The predictions of flavor observables in terms of WET coefficients are obtained using the EOS software [36]. These predictions involve hadronic matrix elements that introduce hadronic parametric uncertainties. Unless otherwise stated, we treat these uncertainties as in Ref. [15].

In what follows, we provide details on each of the WET sectors. In particular, we discuss the relevant operators and their flavor structure, the implementation of the flavor observables in our analysis, and the likelihood of flavor observables used in the fit.

3.1 The sb sector

The *sb* sector is comprised of four WET operators with a dipole structure: the electromagnetic dipole operator \mathcal{O}_7^{sb} , its chiral counterpart $\mathcal{O}_{7'}^{sb}$, the chromomagnetic dipole operator \mathcal{O}_8^{sb} , and its chiral counterpart $\mathcal{O}_{8'}^{sb}$. In our convention they read

$$\mathcal{O}_{7}^{sb} = \frac{4G_{F}}{\sqrt{2}} V_{tb} V_{ts}^{*} \frac{e}{16\pi^{2}} m_{b} \left(\bar{s} \,\sigma^{\mu\nu} P_{R} b\right) F_{\mu\nu} ,$$

$$\mathcal{O}_{7'}^{sb} = \frac{4G_{F}}{\sqrt{2}} V_{tb} V_{ts}^{*} \frac{e}{16\pi^{2}} m_{b} \left(\bar{s} \,\sigma^{\mu\nu} P_{L} b\right) F_{\mu\nu} ,$$

$$\mathcal{O}_{8}^{sb} = \frac{4G_{F}}{\sqrt{2}} V_{tb} V_{ts}^{*} \frac{g_{s}}{16\pi^{2}} m_{b} \left(\bar{s} \,\sigma^{\mu\nu} T^{A} P_{R} b\right) G_{\mu\nu}^{A} ,$$

$$\mathcal{O}_{8'}^{sb} = \frac{4G_{F}}{\sqrt{2}} V_{tb} V_{ts}^{*} \frac{g_{s}}{16\pi^{2}} m_{b} \left(\bar{s} \,\sigma^{\mu\nu} T^{A} P_{L} b\right) G_{\mu\nu}^{A} .$$
(3.5)

Here, e and g_s are the electromagnetic and QCD coupling constants, $F_{\mu\nu}$ and $G^A_{\mu\nu}$ are the field strength tensors, T^A are the $SU(3)_C$ generators, V_{ij} are the CKM matrix elements, and P_L , P_R are chiral projectors. For the Fermi constant G_F , we use the value extracted

from muon decay. The Wilson coefficients C_{α}^{sb} are renormalized in the $\overline{\text{MS}}$ scheme at the scale $\mu_{\mathcal{S}} = 4.2 \text{ GeV}$.

The inclusive decay $\bar{B} \to X_s \gamma$ is sensitive to these four operators. The world average for measurements of its branching fraction is [37–44]

$$\mathcal{B}(\bar{B} \to X_s \gamma) \big|_{E_{\gamma} \ge 1.9 \,\text{GeV}} = (3.49 \pm 0.19) \times 10^{-4} \,.$$
 (3.6)

The branching ratio $\mathcal{B}(\bar{B} \to X_s \gamma)$ is particularly sensitive to \mathcal{C}_7^{sb} and $\mathcal{C}_{7'}^{sb}$, with numerically sub-leading contributions of \mathcal{C}_8^{sb} and $\mathcal{C}_{8'}^{sb}$. The matching procedure and RG evolution translates this into a sensitivity to the SMEFT parameters. In the MFV-SMEFT, the branching ratio is a sesquilinear polynomial in the flavor parameters, following the structure of Eq. (3.4). We find a dominant sensitivity to the interference between the SM contribution and the parameters $b^{(+)}$ and $a^{(3)}$, with a relative suppression compared to the SM term by roughly one order of magnitude. Somewhat further suppressed enter the parameters $(\tilde{aa})^{(3)}$, $(\tilde{ba})^{(3)}$, and $(\bar{bb})^{(3)}$. In Tab. 2 in the appendix, we give the numerically leading contributions to this polynomial.⁵

3.2 The $sb\mu\mu$ sector

In our analysis, we include two operators from the $sb\mu\mu$ sector of the WET,

$$\mathcal{O}_{10}^{sb\mu\mu} = \frac{4G_F}{\sqrt{2}} V_{tb} V_{ts}^* \frac{e^2}{16\pi^2} \left(\overline{s} \, \gamma_\mu P_{L(R)} b \right) \left(\overline{\mu} \gamma^\mu \gamma_5 \mu \right) ,$$

$$\mathcal{O}_{10'}^{sb\mu\mu} = \frac{4G_F}{\sqrt{2}} V_{tb} V_{ts}^* \frac{e^2}{16\pi^2} \left(\overline{s} \, \gamma_\mu P_{L(R)} b \right) \left(\overline{\mu} \gamma^\mu \gamma_5 \mu \right) .$$
 (3.7)

We constrain the Wilson coefficients $C_{10}(\mu_S)$, $C_{10'}(\mu_S)$ from measurements of the branching fraction for $\bar{B}_s \to \mu^+ \mu^-$ decays. The world average of measurements [45–48] is given by⁶

$$\mathcal{B}(\bar{B}_s \to \mu^+ \mu^-) = \left(2.69^{+0.37}_{-0.35}\right) \times 10^{-9} \,. \tag{3.8}$$

Other WET coefficients within the $sb\mu\mu$ sector are not relevant to our discussion, since they either do not contribute to the prediction of $\mathcal{B}(\bar{B}_s \to \mu^+ \mu^-)^7$ or do not receive contributions of our set of MFV-SMEFT parameters Eq. (2.14) and Eq. (2.15) in the SMEFT-to-WET matching.

The theory expression for the $\bar{B}_s \to \mu^+ \mu^-$ branching ratio is a sesquilinear polynomial in the flavor parameters, see Tab. 3 in the appendix. The sensitivity to $b^{(+)}$ is particularly strong: Quadratic and linear contributions of $b^{(+)}$ are enhanced by factors of about 30 and 10 with respect to the SM contribution, respectively. Interference of $b^{(+)}$ with contributions of $a^{(3)}$ and various four-quark parameters are also about ten-fold enhanced compared to the Standard Model.

⁵The numerical results differ from the predictions in Ref. [15], due to the change of the scale μ_0 and due to including the full contributions of four-quark operators.

⁶As in Ref. [15], we symmetrize the uncertainties around the central value by using the larger uncertainty in both directions. This is required for compatibility with the treatment of uncertainties in the **sfitter** software [49].

⁷In particular, C_9 and four-quark operators do not contribute to $\mathcal{B}(\bar{B}_s \to \mu^+ \mu^-)$ at leading order in α_e .

3.3 The sbsb sector

The *sbsb* sector of the WET is crucial to describe $B_s - \overline{B}_s$ meson mixing. Since $B_s - \overline{B}_s$ mixing was not included in our previous analysis [15], we discuss this sector in more detail. For *sbsb* interactions, we normalize the WET Lagrangian as

$$\mathcal{L}_{sbsb} = \frac{4G_F}{\sqrt{2}} \left(V_{tb} V_{ts}^* \right)^2 \sum_{\alpha} \mathcal{C}_{\alpha}^{sbsb} \mathcal{O}_{\alpha}^{sbsb} + h.c.$$
(3.9)

We define the operators $\mathcal{O}_{\alpha}^{sbsb}$ by closely following the so-called Bern basis,⁸

$$\mathcal{O}_{1^{(\prime)}}^{sbsb} = \left[\bar{q}\gamma_{\mu}P_{L(R)}b\right] \left[\bar{q}\gamma^{\mu}P_{L(R)}b\right], \qquad \mathcal{O}_{2^{(\prime)}}^{sbsb} = \left[\bar{q}P_{L(R)}b\right] \left[\bar{q}P_{L(R)}b\right], \qquad (3.10) \\
\mathcal{O}_{3^{(\prime)}}^{sbsb} = \left[\bar{q}_{r}P_{L(R)}b_{s}\right] \left[\bar{q}_{s}P_{L(R)}b_{r}\right], \qquad \mathcal{O}_{4}^{sbsb} = \left[\bar{q}P_{L}b\right] \left[\bar{q}P_{R}b\right], \\
\mathcal{O}_{5}^{sbsb} = \left[\bar{q}_{r}P_{L}b_{s}\right] \left[\bar{q}_{s}P_{R}b_{r}\right],$$

where $\{r, s\}$ are color indices in the fundamental representation of $SU(3)_C$.

To constrain the WET coefficients, we use the difference of mass eigenstates in the $B_s-\overline{B}_s$ system, Δm_s . The PDG world average of measurements of Δm_s is [44, 50–57]

$$\Delta m_s = 17.746 \pm 0.029 \,\mathrm{ps}^{-1} \,. \tag{3.11}$$

The prediction of Δm_s involves a number of hadronic matrix elements [58]

$$R_s^{(i)} \equiv \frac{4 \left\langle B_s \right| \mathcal{O}_i^{sbsb} \left| \bar{B}_s \right\rangle}{\left(f_{B_s} M_{B_s} \right)^2} \,, \tag{3.12}$$

which are normalized to the B_s decay constant, $f_{B_s} = (230.7 \pm 1.3)$ MeV [59]. For our analysis, we only need the matrix element $R_s^{(1)}$ that multiplies C_1^{sbsb} , for which we use the lattice QCD results from Ref. [58]. We do not account for the correlation between f_{B_s} and $R_s^{(1)}$, since the uncertainty on $R_s^{(1)}$ induced by f_{B_s} is negligible compared to the (still) sizeable uncertainties on the hadronic matrix elements. The decay constant f_{B_s} also enters the prediction of $\mathcal{B}(\bar{B}_s \to \mu^+\mu^-)$, where we include the uncertainty on f_{B_s} as the only hadronic uncertainty.

In the Standard Model, the only Wilson coefficient that contributes to Δm_s is [60]

$$C_{1.SM}^{sbsb}(4.2\,\text{GeV}) = 1.31 \times 10^{-3}.$$
 (3.13)

In the MFV-SMEFT, the operators from Eq. (2.2) and Eq. (2.3) contribute to C_1^{sbsb} through tree-level SMEFT-to-WET matching and through the RG evolution within the SMEFT.⁹ Contributions to all other WET operators from Eq. (3.10) are suppressed by powers of y_b or y_s and will not be considered here.

In Figure 1, we show examples of SMEFT four-quark operators contributing to C_1^{sbsb} , both at tree level (left) and at one-loop level (right). At tree level, only four-quark

⁸Compared to the Bern basis [32], we have factored out the CKM matrix elements to be consistent with the notation used for the other sectors and with the normalisation used in the EOS software.

⁹For a comprehensive general analysis of SMEFT contributions to meson mixing, see Refs. [61, 62].

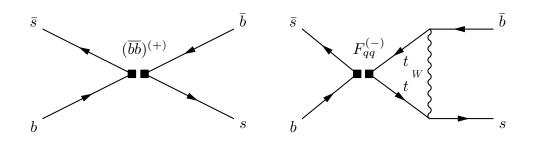


Figure 1. Illustration of SMEFT operator contributions to B_s mixing observables. Left: tree-level topology, with insertion of $(\overline{bb})^{(+)}$. Right: one-loop topology, involving a charged current with the insertion of $F_{qq}^{(-)}$; see Eq. (3.15). The operator insertion is illustrated by two filled squares, each indicating a quark bilinear.

operators contribute to Δm_s . The matching condition for the SMEFT coefficients onto C_1^{sbsb} schematically reads

$$\mathcal{C}_{1,\text{tree}}^{sbsb} \sim V_{k2}^* V_{k3} V_{32}^* V_{33} \left((C_{qq}^{(+)})_{33kk} + (C_{qq}^{(+)})_{3kk3} \right)$$

$$= (V_{ts}^* V_{tb})^2 (\overline{bb})^{(+)} y_t^4 + \mathcal{O}(y_b) .$$
(3.14)

At the one-loop level, C_1^{sbsb} is sensitive to further SMEFT contributions [34], which we include in our analysis. The four-quark operators $O_{qq}^{(1)}$ and $O_{qq}^{(3)}$, which enter C_1^{sbsb} at tree level in two specific combinations, contribute at one-loop level with different gauge structures. In the MFV-SMEFT, these two types of structures yield contributions of the form

$$(\bar{s}\gamma_{\mu}P_{L}b)(\bar{t}\gamma^{\mu}P_{L}t): \mathcal{C}_{1,\text{loop}}^{sbsb} \sim V_{k2}^{*}V_{k3}V_{32}^{*}V_{33} (C_{qq}^{(-)})_{33kk}$$

$$= (V_{ts}^{*}V_{tb})^{2} \left((\tilde{a}\tilde{a})^{(-)} + (\tilde{b}\tilde{a})^{(-)}y_{t}^{2} + (\bar{b}\tilde{a})^{(-)}y_{t}^{2} + (\bar{b}\tilde{b})^{(-)}y_{t}^{4} \right)$$

$$\equiv (V_{ts}^{*}V_{tb})^{2}F_{qq}^{(-)},$$

$$(\bar{s}\gamma_{\mu}P_{L}t)(\bar{t}\gamma^{\mu}P_{L}b): \mathcal{C}_{1,\text{loop}}^{sbsb} \sim V_{k2}^{*}V_{k3}V_{32}^{*}V_{33} (C_{qq}^{(3)})_{3kk3}$$

$$= (V_{ts}^{*}V_{tb})^{2} \left((aa)^{(3)} + (ba)^{(3)}y_{t}^{2} + (\bar{b}a)^{(3)}y_{t}^{2} + (\bar{b}\bar{b})^{(3)}y_{t}^{4} \right)$$

$$\equiv (V_{ts}^{*}V_{tb})^{2}F_{qq}^{(3)},$$

$$(3.15)$$

up to contributions of $\mathcal{O}(y_b^2)$ or smaller. The flavor structures $F_{qq}^{(-)}$ and $F_{qq}^{(3)}$ appearing in Eq. (3.15) are also probed by $\mathcal{C}_{10}^{sb\mu\mu}$ in $\mathcal{B}(B_s \to \mu^+\mu^-)$ [15], but with different relative contributions. Combining Δm_s and $\mathcal{B}(B_s \to \mu^+\mu^-)$ allows us to distinguish between these two structures, but not to disentangle the individual flavor parameters within $F_{qq}^{(-)}$ and $F_{qq}^{(3)}$.

Combining tree-level and one-loop contributions, four-quark operators in the MFV-SMEFT contribute to \mathcal{C}_1^{sbsb} as

$$\mathcal{C}_1^{sbsb} \sim (V_{ts}^* V_{tb})^2 \left[(\overline{bb})^{(+)} y_t^4 + \frac{g^2}{16\pi^2} \left(L_{qq}^{(-)} F_{qq}^{(-)} + L_{qq}^{(3)} F_{qq}^{(3)} \right) \right], \tag{3.16}$$

where $L_{qq}^{(-)}$ and $L_{qq}^{(3)}$ are loop functions.

The two-quark operators $O_{\phi q}^{(1)}$ and $O_{\phi q}^{(3)}$ modify the tsW, tbW and bsZ couplings in oneloop diagrams with internal electroweak gauge bosons and top quarks. Their contributions match onto C_1^{sbsb} as

$$tbW, tsW : \quad \mathcal{C}_{1,\text{loop}}^{sbsb} \sim 2V_{ts}^* V_{tb} \left(V_{k2}^* V_{33} \left(C_{\phi q}^{(3)} \right)_{k3} + V_{32}^* V_{k3} \left(C_{\phi q}^{(3)} \right)_{3k} \right)$$
(3.17)
$$= (V_{ts}^* V_{tb})^2 \, 4 (C_{\phi q}^{(3)})_{33} = (V_{ts}^* V_{tb})^2 4 \left(a^{(3)} + b^{(3)} y_t^2 \right)$$
$$bsZ : \quad \mathcal{C}_{1,\text{loop}}^{sbsb} \sim V_{ts}^* V_{tb} V_{k2}^* V_{k3} (C_{\phi q}^{(+)})_{kk}$$
$$= (V_{ts}^* V_{tb})^2 \, b^{(+)} y_t^2.$$

The full contribution of two-quark operators to \mathcal{C}_1^{sbsb} in the MFV-SMEFT reads

$$\mathcal{C}_{1,\text{loop}}^{sbsb} \sim (V_{ts}^* V_{tb})^2 \frac{g^2}{16\pi^2} \Big[L_{tbW} \left(a^{(3)} + b^{(3)} y_t^2 \right) + L_{bsZ} \, b^{(+)} y_t^2 \Big], \tag{3.18}$$

where L_{tbW} and L_{bsZ} are loop functions.

In contrast to the *sb* and $sb\mu\mu$ observables, the theory prediction for Δm_s is *linear* in the WET coefficients. This difference is due to the fact that the mass difference is directly sensitive to the *amplitude* in $B_s - \overline{B}_s$ mixing, rather than the squared amplitude as for decay rates. As explained at the beginning of Sec. 3, we do not include SMEFT contributions to the amplitude beyond $\mathcal{O}(\Lambda^{-2})$. In particular, we do not consider double insertions of the two-quark operators $O_{\phi q}^{(w)}$ in the matrix element for $B_s - \overline{B}_s$ mixing, which would generate a tree-level matching contribution to C_1^{sbsb} of $\mathcal{O}(\Lambda^{-4})$.

In Tab. 4, we provide our numerical result for Δm_s in terms of the MFV-SMEFT parameters at the reference scale $\mu_0 = 2.4$ TeV. The tree-level contribution of the four-quark combination $(\overline{bb})^{(+)} = (\overline{bb})^{(1)} + (\overline{bb})^{(3)}$ exceeds the loop-induced SM contribution by about a factor of 10. As expected, Δm_s is indeed a very sensitive probe of double flavor breaking in four-quark couplings. The (negligibly) small difference between the contributions of $(\overline{bb})^{(1)}$ and $(\overline{bb})^{(3)}$ is due to loop contributions in the matching.

Besides the strong sensitivity to double flavor breaking, Δm_s also receives significant contributions from two-quark operators and other four-quark coefficients. These contributions consist of two parts: matching at one-loop level, see Eq. (3.15) and Eq. (3.17); and RG mixing with the four-quark structure Eq. (3.14) that matches onto C_1^{sbsb} at tree level. Contributions from operator mixing depend strongly on the reference scale μ_0 . Similar effects have also been observed in $B_s \rightarrow \mu^+\mu^-$ [15]. The scale dependence is a consequence of the mismatch between one-loop matching and LL RG evolution. Performing the RG evolution at NLL would reduce this scale dependence.

4 Weak scale: top and Z-pole observables

Around the weak scale, a large number of collider observables allow us to probe the operator set from Eq. (2.2) and Eq. (2.3). In SMEFT, high-energy observables have the same structure as the flavor observables from Eq. (3.4). They are sesquilinear polynomials in the flavor parameters from Eq. (2.18) and Eq. (2.19).

We focus on top and Z-pole observables, which probe different directions in flavor space. This set of observables is sensitive to all flavor parameters in Eq. (2.18) and Eq. (2.19). However, it can only probe the combinations $(aa) + (ba)y_t^2$ and $(\tilde{aa}) + (\tilde{ba})y_t^2$, which are typical for top-quark couplings, but not the individual parameters (aa), (ba) or $(\tilde{aa}), (\tilde{ba})$.

In Sec. 4.1, we review top observables that are sensitive to the four-quark operators $O_{qq}^{(w),33ii}, O_{qq}^{(w),3ii3}$ and two-quark operators $O_{\phi q}^{(w),11}, O_{\phi q}^{(w),33}$ from a previous analysis [15], which builds on a global analysis of the top sector from Ref. [5]. We adopt the results of this analysis for this work. Other global fits of the top sector in SMEFT [3, 4] should lead to similar results. In Sec. 4.2, we investigate $t\bar{t}b\bar{b}$ and $t\bar{t}t\bar{t}$ production at the LHC, which in addition probe the operators $O_{qq}^{(w),3333}$ that involve only quarks from the third generation. In Sec. 4.3, we explore Z-pole observables as an alternative to probe two-quark operators and $O_{qq}^{(w),3333}$.

4.1 Top-antitop, $t\bar{t}Z$, $t\bar{t}W$ and single-top production

At the LHC top-quark production has been investigated in various channels and kinematic distributions. This provides us with a large number of observables, which allow us to probe many parameter directions in the SMEFT. In general, top observables can be ordered in two groups: hadronic $t\bar{t}$ production is sensitive to four-quark operators; electroweak top production is in addition sensitive to two-quark operators. Observables in these two groups probe the following flavor parameter combinations in the MFV-SMEFT:

$$t\bar{t} \text{ production}: (aa)^{(w)} + (ba)^{(w)}, \ (\widetilde{aa})^{(w)} + (\widetilde{ba})^{(w)}$$
(4.1)
single-top, $t\bar{t}Z, \ t\bar{t}W: a^{(w)}, \ b^{(w)}, \ (aa)^{(w)} + (ba)^{(w)}, \ (\widetilde{aa})^{(w)} + (\widetilde{ba})^{(w)}.$

Altogether, these are 4 + 4 = 8 directions in flavor space. In a previous analysis, we have analyzed the SMEFT contributions to top observables and the impact on global fits in detail. We refer the reader to Ref. [15] for more information.

4.2 $t\bar{t}b\bar{b}$ and $t\bar{t}t\bar{t}$ production

As we see in Sec. 4.1, $t\bar{t}$ production resolves the full flavor space of four-quark operators with two light and two heavy quarks, namely $O_{qq}^{(w),33ii}$ and $O_{qq}^{(w),3ii3}$. To probe operators $O_{qq}^{(w),3333}$ with four third-generation quarks, one has to resort to $t\bar{t}t\bar{t}$ or $t\bar{t}b\bar{b}$ production. These processes are particularly interesting, because they probe double flavor breaking in the MFV-SMEFT at tree level. Due to the different weak isospin currents of the involved quarks, $t\bar{t}t\bar{t}$ or $t\bar{t}b\bar{b}$ production probe different combinations of the Wilson coefficients,

$$t\bar{t}t\bar{t}: \ (C_{qq}^{(1)})_{3333} + (C_{qq}^{(3)})_{3333} \supset (\overline{bb})^{(+)}, \quad t\bar{t}b\bar{b}: \ (C_{qq}^{(1)})_{3333} - (C_{qq}^{(3)})_{3333} \supset (\overline{bb})^{(-)}.$$
(4.2)

In Sec. 3.3, we have shown that $B_s - \overline{B}_s$ mixing is very sensitive to double flavor breaking, $(\overline{bb})^{(+)}$, in the MFV-SMEFT. We have checked with simulations that existing measurements of $t\overline{t}t\overline{t}$ production at the LHC [63–65] are much less sensitive to $(\overline{bb})^{(+)}$. This can also be inferred from a recent detailed analysis of four-top production in SMEFT [66].

On the contrary, $t\bar{t}b\bar{b}$ production is the main process to probe the orthogonal combination $(\bar{b}\bar{b})^{(-)}$. We therefore include $t\bar{t}b\bar{b}$ production in our analysis. Effective couplings of four heavy quarks can also be probed through loop effects in top-antitop production [67], but with less sensitivity than in $t\bar{t}b\bar{b}$ and $t\bar{t}t\bar{t}$ production.

For $t\bar{t}b\bar{b}$ production at the 13-TeV LHC, the total cross section in the MFV-SMEFT reads

$$\sigma_{t\bar{t}b\bar{b}} = \sigma_{t\bar{t}b\bar{b}}^{\rm SM} + \left[0.029 \, (\overline{bb})^{(-)} \left(\frac{\rm TeV}{\Lambda} \right)^2 + 0.067 \left((\overline{bb})^{(-)} \right)^2 \left(\frac{\rm TeV}{\Lambda} \right)^4 \right] \rm pb.$$
(4.3)

Here and in our numerical analysis we neglect contributions from operators with two third-generation quarks, which are much more strongly constrained by top-antitop and electroweak top production, see Sec. 4.1.

Measuring $t\bar{t}b\bar{b}$ production at the LHC is challenging. The CMS collaboration has extracted the total $t\bar{t}b\bar{b}$ cross section from Run 2 data, assuming SM backgrounds [68]. Using this measurement we find a bound on $(\bar{b}\bar{b})^{(-)}$ in a single-parameter fit at $\Delta\chi^2 = 3.84$,

$$-\frac{6.5}{\text{TeV}^2} < \frac{(\overline{bb})^{(-)}}{\Lambda^2} < \frac{6.1}{\text{TeV}^2} \,. \tag{4.4}$$

4.3 Z-pole observables

LEP observables at the Z resonance have not only been precisely measured, but are also very sensitive to modifications of the electroweak fermion couplings in SMEFT [69–71]. Among the operators from Eq. (2.2) and Eq. (2.3), Z-pole observables probe mostly $O_{\phi q}^{(1)}$ and $O_{\phi q}^{(3)}$ at tree level. One-loop corrections are interesting because they probe four-quark operators with heavy quarks through top loops [72–74]. In particular, modifications of the Z couplings to bottom quarks are sensitive to the parameter $(\bar{b}\bar{b})^{(-)}$, which is only loosely constrained by $t\bar{t}b\bar{b}$ production at the LHC.

Global fits of electroweak observables in SMEFT with a general flavor structure have been performed at tree level [8, 26, 75] and for flavor-universal couplings also at one-loop level [76]. We will see that Z-pole observables have a significant impact on our global fit, even though they are not indispensable to fully resolve the flavor structure in the MFV-SMEFT.

At leading order, the Lagrangian for Z boson couplings to quarks in the MFV-SMEFT reads [73]

$$\mathcal{L} = 2M_{Z}(\sqrt{2}G_{F})^{\frac{1}{2}}Z_{\mu} \bigg[\left(g_{L}^{u} - \frac{v^{2}}{2\Lambda^{2}}(C_{\phi q}^{(-)})_{kk} \right) \left(\overline{u}_{L}^{k}\gamma^{\mu}u_{L}^{k} \right) + \left(g_{L}^{d} - \frac{v^{2}}{2\Lambda^{2}}(C_{\phi q}^{(+)})_{kk} \right) \left(\overline{d}_{L}^{k}\gamma^{\mu}d_{L}^{k} \right) \bigg]$$

$$= 2M_{Z}(\sqrt{2}G_{F})^{\frac{1}{2}}Z_{\mu} \bigg[\left(g_{L}^{u} - \frac{v^{2}}{2\Lambda^{2}}a^{(-)} \right) \sum_{k} \left(\overline{u}_{L}^{k}\gamma^{\mu}u_{L}^{k} \right) - \frac{v^{2}}{2\Lambda^{2}}b^{(-)}y_{t}^{2} \left(\overline{t}_{L}\gamma^{\mu}t_{L} \right) + \left(g_{L}^{d} - \frac{v^{2}}{2\Lambda^{2}}a^{(+)} \right) \sum_{k} \left(\overline{d}_{L}^{k}\gamma^{\mu}d_{L}^{k} \right) - \frac{v^{2}}{2\Lambda^{2}}b^{(+)}y_{t}^{2} \left(\overline{b}_{L}\gamma^{\mu}b_{L} \right) \bigg],$$

$$(4.5)$$

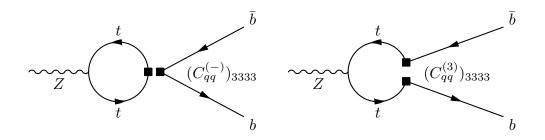


Figure 2. Illustration of two different insertions of four-quark SMEFT operators in $Z \to b\bar{b}$. Left: s-channel topology, with insertion of $(C_{qq}^{(-)})_{3333}$. Right: t-channel topology, involving a charged current with insertion of $(C_{qq}^{(3)})_{3333}$. The operator insertion is illustrated by two filled squares, each indicating a quark bilinear.

choosing the electroweak input parameters as $\{\alpha, M_Z, G_F\}$ and neglecting CKM-suppressed contributions. The SM couplings are $g_L^u = \frac{1}{2} - \frac{2}{3}s_W^2$ and $g_L^d = -\frac{1}{2} + \frac{1}{3}s_W^2$; v is the vacuum expectation value of the Higgs field.

To demonstrate the role of Z-pole observables in probing the flavor structure of Wilson coefficients, we select two observables that are particularly sensitive to flavor breaking and extremely well measured: the total width of the Z boson, Γ_Z , and the normalized partial width for $Z \to b\bar{b}$ decays, $R_b = \Gamma_{b\bar{b}}/\Gamma_Z$. At tree level, the leading contributions to the partial and total decay width are (neglecting quark masses)

$$\Gamma_{b\bar{b}}^{\text{tree}} = \Gamma_{b\bar{b}}^{\text{SM}} + \left(a^{(+)} + b^{(+)}y_t^2\right) \frac{v^2}{\Lambda^2} \delta\Gamma_Z^d$$

$$\Gamma_Z^{\text{tree}} = \Gamma_Z^{\text{SM}} + 2a^{(-)} \frac{v^2}{\Lambda^2} \delta\Gamma_Z^u + \left(3a^{(+)} + b^{(+)}y_t^2\right) \frac{v^2}{\Lambda^2} \delta\Gamma_Z^d .$$
(4.6)

Here $\Gamma_{b\bar{b}}^{\text{SM}}$ and Γ_Z^{SM} are the decay widths in the Standard Model, and $\delta\Gamma_Z^u$ and $\delta\Gamma_Z^d$ are the (normalized) contributions from SMEFT operator interference with the SM amplitudes for $Z \to u^i \bar{u}^i$ and $Z \to d^k \bar{d}^k$, respectively. Quadratic contributions in the SMEFT coefficients of $\mathcal{O}(a^2)$ etc. have been neglected, but are included in our numerical analysis. Among the three contributing parameters $\{a^{(1)}, a^{(3)}, b^{(+)}\}, a^{(3)}$ is constrained at the permille level by precision tests of CKM unitarity in weak charged currents [77].

Four-quark operators affect Z decays through loop contributions. Here we are particularly interested in couplings of four heavy quarks, $(C_{qq}^{(w)})_{3333}$, which contribute to $Z \rightarrow b\bar{b}$ decays via top-quark loops. In Figure 2, we show two possible types of operator insertions. In the MFV-SMEFT, these two different loop structures contribute as

$$(\bar{b}\gamma_{\mu}P_{L}b)(\bar{t}\gamma^{\mu}P_{L}t): \Gamma^{\text{loop}}_{b\bar{b}} \sim |V_{k3}|^{2} (C_{qq}^{(-)})_{33kk}$$

$$= (aa)^{(-)} + (ba)^{(-)} + |V_{tb}|^{2}F_{qq}^{(-)}$$

$$\approx (\bar{a}\bar{a})^{(-)} + 2(\bar{b}a)^{(-)} + (\bar{b}\bar{b})^{(-)} = (C_{qq}^{(-)})_{3333}$$

$$(\bar{b}\gamma_{\mu}P_{L}t)(\bar{t}\gamma^{\mu}P_{L}b): \Gamma^{\text{loop}}_{b\bar{b}} \sim |V_{k3}|^{2} (C_{qq}^{(3)})_{3kk3}$$

$$= (\tilde{a}\bar{a})^{(3)} + (\tilde{b}\bar{a})^{(3)} + |V_{tb}|^{2}F_{qq}^{(3)}$$

$$\approx (\bar{a}\bar{a})^{(3)} + 2(\bar{b}\bar{a})^{(3)} + (\bar{b}\bar{b})^{(3)} = (C_{qq}^{(3)})_{3333}.$$

$$(4.7)$$

The parameter combinations $F_{qq}^{(-)}$ and $F_{qq}^{(3)}$ are the same as for the loop contributions to meson mixing, see Eq. (3.15), and to $B_s \to \mu^+ \mu^-$ [15]. Compared to down-quark flavor-changing neutral currents, flavor-conserving currents like $Z \to b\bar{b}$ receive additional four-quark contributions, see Eq. (4.7). As we will see in Sec. 6, global fits are sensitive to loop-induced four-quark contributions, even though they are numerically much smaller than tree-level effects from two-quark couplings.

For the numerical analysis of the Z-pole observables, we use the one-loop predictions for general flavor structures from Ref. [74] and the theory uncertainties from Ref. [73]. Using our MFV parametrization, we compare these predictions to precision measurements at LEP [78],

$$\Gamma_Z = 2.4952 \pm 0.0023 \,\text{GeV}$$

$$R_b = 0.21629 \pm 0.00066.$$
(4.8)

The resulting bounds on the flavor parameters will be discussed in Sec. 6.

5 TeV scale: dijets

As mentioned in Sec. 4, top-quark observables only probe the sum of flavor-universal and flavor-breaking structures of effective four-quark interactions, parametrized by $(aa) + (ba)y_t^2$ and $(\widetilde{aa}) + (\widetilde{ba})y_t^2$. Dijet production at the LHC is an excellent probe of light-quark couplings, that is, of (aa) and (\widetilde{aa}) individually. In combination, top and dijet observables can pin down the possible amount of flavor breaking, (ba) and (\widetilde{ba}) , in four-quark interactions.

Angular correlations of two hard jets produced via $pp \rightarrow jj + X$ are among the most precise QCD tests. It is well known that they are also very sensitive to four-quark interactions in extensions of the Standard Model [79–81]. At the Tevatron and the LHC, dijet angular correlations have been measured in terms of rapidity differences $|y_1 - y_2|$, where y_1 and y_2 are the rapidities of the two jets with the highest transverse momenta in each event. The results are reported in bins of the dijet invariant mass, M_{jj} , normalized to the cross section in the respective bin, $\sigma(M_{jj})$:

$$\frac{1}{\sigma(M_{jj})}\frac{d\sigma(M_{jj})}{d\chi}, \quad \chi = \exp\left(|y_1 - y_2|\right) \in [1, \infty].$$
(5.1)

In QCD, dijet production is dominated by Rutherford scattering, which becomes singular in the forward region. The variable χ is chosen to subtract the Rutherford singularity, such that the QCD prediction for Eq. (5.1) is mostly flat, $(d\sigma/d\chi)_{\rm QCD} \propto \text{const.}$ In SMEFT, the four-quark operators $O_{qq}^{(1)}$ and $O_{qq}^{(3)}$ modify the dijet distributions, so that¹⁰

$$\frac{d\sigma}{d\chi} = \left(\frac{d\sigma}{d\chi}\right)_{\rm QCD} + \sum_{w=\{1,3\}} \frac{C_{qq}^{(w)}}{\Lambda^2} \left(\frac{d\sigma_w}{d\chi}\right)_{\rm int} + \sum_{v,w=\{1,3\}} \frac{C_{qq}^{(v)}C_{qq}^{(w)}}{\Lambda^4} \left(\frac{d\sigma_{vw}}{d\chi}\right)_{\rm SMEFT}.$$
 (5.2)

As in Eq. (3.4), the labels 'int' and 'SMEFT' stand for contributions from SM-SMEFT and SMEFT-SMEFT amplitude interference. For the dominant partonic amplitude $qq \rightarrow qq$, the SM-SMEFT interference scales as [80]

$$\left(\frac{d\sigma_w}{d\chi}\right)_{\rm int}(qq \to qq) \propto -\frac{1}{\chi}\frac{C_{qq}^{(w)}}{\Lambda^2}.$$
(5.3)

Normalized to the total rate, this results in an enhancement for $\chi \to 1$ relative to the QCD prediction – or a depletion, depending on the sign of $C_{qq}^{(w)}$. For the SMEFT-SMEFT interference, the effect is even more pronounced.

In terms of the dijet invariant mass, the distributions scale as

$$\left(\frac{d\sigma(M_{jj})}{d\chi}\right)_{\rm QCD} \propto \frac{1}{M_{jj}^2}, \quad \left(\frac{d\sigma(M_{jj})}{d\chi}\right)_{\rm int} \propto \frac{1}{\Lambda^2}, \quad \left(\frac{d\sigma(M_{jj})}{d\chi}\right)_{\rm SMEFT} \propto \frac{M_{jj}^2}{\Lambda^4}.$$
 (5.4)

As for many high-energy observables, the 'int' and 'SMEFT' contributions are UV-sensitive and increase as M_{ij}^2/Λ^2 and M_{ij}^4/Λ^4 relative to the QCD prediction.

To understand the flavor and gauge structure of the SMEFT contributions, it is instructive to look at partonic amplitudes with specific external quarks. Amplitudes with two quarks (rather than antiquarks) in the initial state, $\mathcal{A}(qq^{(\prime)} \rightarrow qq^{(\prime)})$, dominate due to the parton distributions inside the protons. Contributions of $O_{qq}^{(1)}$ and $O_{qq}^{(3)}$ enter with the following combinations of flavor parameters:

$$\mathcal{A}(uu \to uu) \propto (\mathcal{A}_t + \mathcal{A}_u) (\overline{aa})^{(+)} \propto \mathcal{A}(dd \to dd)$$

$$\mathcal{A}(ud \to ud) \propto \mathcal{A}_t (\overline{aa})^{(-)} + \mathcal{A}_u (\overline{aa})^{(3)}$$

$$\mathcal{A}(ud \to du) \propto \mathcal{A}_u (\overline{aa})^{(-)} + \mathcal{A}_t (\overline{aa})^{(3)}.$$
(5.5)

Here \mathcal{A}_t and \mathcal{A}_u are (normalized) amplitudes with operator insertions in the *t*-channel and *u*-channel topologies. An example of these insertions is shown in Figure 3. The quarkquark amplitudes allow us to distinguish between the weak isospin structures $(\overline{aa})^{(1)}$ and $(\overline{aa})^{(3)}$, but leave blind directions along $(aa)^{(w)} = -(\widetilde{aa})^{(w)}$. These directions are resolved by adding SMEFT amplitudes with quark-antiquark initial states, $\mathcal{A}(q\bar{q} \to q'\bar{q}')$, despite the lower parton luminosity compared to quark-quark initial states. For instance, the amplitudes

$$\mathcal{A}(u\bar{u} \to c\bar{c}) \propto (aa)^{(+)}, \qquad \mathcal{A}(u\bar{u} \to s\bar{s}) \propto (aa)^{(-)}$$
(5.6)

¹⁰The two-quark operators from Eq. (2.3) can only contribute to dijet production via Z or W exchange. We neglect such electroweak contributions.

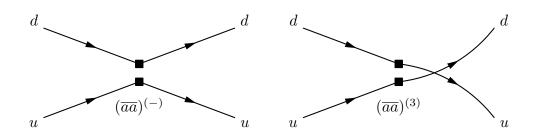


Figure 3. Illustration of the two different topologies of SMEFT contributions to dijet production at the example of $ud \to ud$. Left: *t*-channel topology with insertion of $(\overline{aa})^{(-)}$. Right: *u*-channel topology, involving a charged current with insertion of $(\overline{aa})^{(3)}$. The insertion of SMEFT operators is illustrated by two filled squares, each indicating a quark bilinear.

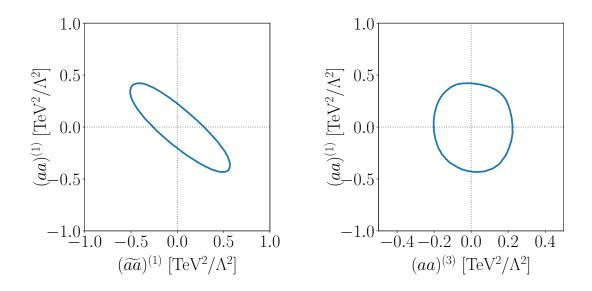


Figure 4. Bounds on the flavor structure of the four-quark interactions $O_{qq}^{(1)}$ and $O_{qq}^{(3)}$ from a 4-parameter fit to dijet angular distributions measured at the LHC [82]. We show contours for $\Delta \chi^2 = 5.99$. The flavor parameters are defined at $\mu_0 = 2.4$ TeV.

correspond to the s-channel topology and are only sensitive to $(aa)^{(w)}$. The flavor structure $(\widetilde{aa})^{(w)}$ would enter via t-channel contributions, but those are CKM and/or Yukawa-suppressed in the MFV-SMEFT. Taken together, the amplitudes in Eq. (5.5) and Eq. (5.6) probe all 4 directions $\{(aa)^{(1)}, (\widetilde{aa})^{(1)}, (aa)^{(3)}, (\widetilde{aa})^{(3)}\}$ in the flavor space of light-quark couplings.

For our numerical analysis of dijet angular correlations, we use the most recent measurement by the CMS collaboration, based on $35.9 \,\mathrm{fb}^{-1}$ of 13-TeV LHC data [82]. We include only the lowest bin in the dijet invariant mass, $2.4 \,\mathrm{TeV} < M_{jj} < 3 \,\mathrm{TeV}$, which contains the largest amount of data. As mentioned at the end of in Sec. 2, this motivates our choice for the reference scale $\mu_0 = 2.4 \,\mathrm{TeV}$ at which we report the bounds on the flavor parameters. The angular distributions from Eq. (5.1) are reported in terms of 12 χ bins. As some of the correlations between these bins are unknown to us, we select only every second bin in the distribution, starting with the second bin, and treat them as uncorrelated. This choice is motivated by the large uncertainties affecting the first bin around $\chi = 1$.

For the QCD prediction of the distribution $d\sigma/d\chi$, we use the results of NLO simulations from Ref. [82]. To obtain the 'int' and 'SMEFT' contributions, see Eq. (5.2), we perform simulations in SMEFT using Madgraph5_aMC@NLO [83] at LO QCD at parton level. A more detailed analysis should include SMEFT simulations at particle level, where the measurements are reported. For our proof-of-principle analysis, we confine ourselves to simulations at parton level.

The results of our 4-parameter fit of dijet angular distributions are shown in Figure 4. The bounds are dominated by contributions from SMEFT-SMEFT interference, which are enhanced at high energies, see Eq. (5.4). As suggested by the flavor structure of the SMEFT amplitudes from Eq. (5.5), partonic quark-quark contributions are very sensitive to the combination $(\bar{aa})^{(w)} = (aa)^{(w)} + (\tilde{aa})^{(w)}$ (left panel). The orthogonal direction $(aa)^{(w)} - (\tilde{aa})^{(w)}$ is probed less, but still bounded due to quark-antiquark contributions, see Eq. (5.6). Weak triplets are more constrained than singlets (right panel). This is due to the different gauge structure, which leads to several effects in the amplitudes and their interference. Compared with most other LHC observables, dijet angular distributions are superior in their sensitivity to SMEFT couplings of four light quarks. They will play a crucial role in the global analysis of flavor structures, which we present now in Sec. 6.

6 Global analysis of flavor structure

We carry out a global fit of the observables discussed in the previous sections. For convenience, we summarise the observables' dependence on the flavor parameters at the leading order in the strong and electroweak gauge couplings:

$$\mathcal{B}(B \to X_s \gamma) \times 10^4 = 3.26 + 0.37 \, a^{(3)} - 0.72 \, b^{(3)}$$

$$\mathcal{B}(B_s \to \mu^+ \mu^-) \times 10^9 = 3.57 - 39.7 \, b^{(+)} + 110.4 \, (b^{(+)})^2$$

$$\Gamma_Z = 2.4945 + 0.0615 \, a^{(1)} + 0.2236 \, a^{(3)} + 0.0456 \, b^{(1)} + 0.0499 \, b^{(3)}$$

$$R_b = 0.21586 + 0.01883 \, a^{(1)} + 0.02053 \, b^{(1)} + 0.02420 \, b^{(3)}$$

$$dijets : (aa)^{(w)}, (\widetilde{aa})^{(w)}$$

$$t\bar{t} \text{ production } : (aa)^{(w)} + (ba)^{(w)}, (\widetilde{aa})^{(w)} + (\widetilde{ba})^{(w)}$$
single-top, $t\bar{t}Z, t\bar{t}W : a^{(w)}, b^{(w)}, (aa)^{(w)} + (ba)^{(w)}, (\widetilde{aa})^{(w)} + (\widetilde{ba})^{(w)}$

$$\Delta m_s \, [\text{ps}^{-1}] = 17.28 + 156.9 \, (\overline{bb})^{(-)} + 0.067 \, ((\overline{bb})^{(-)})^2.$$
(6.1)

The flavor parameters are defined at the scale $\mu_0 = 2.4 \text{ TeV}$ and are given in units of TeV^2/Λ^2 . We set $y_t = 1$ for a clearer presentation, but make no such approximation in the numerical evaluation. For the sake of clarity, for some of the observables we only

show the numerically dominant SMEFT contributions. Sub-dominant linear and quadratic contributions are included in our numerical analysis. As we will discuss, they are relevant in a global fit, since they have the power to disentangle degeneracies in the parameter space.

Our analysis extends the study conducted in Ref. [15] by the following observables:

- dijet angular distributions at the LHC [82];
- meson mixing in the B_s system, Δm_s [44];
- Z-pole observables Γ_Z and R_b [78].

The large data set enables us to constrain a larger set of parameters than in our previous analysis, namely the full set of two-quark and four-quark parameters. We are now able to distinguish between flavor-universal, singly flavor-breaking and doubly flavor-breaking contributions to four-quark operators, parameterized by (aa), (ba) and (bb). In particular, we are sensitive to the doubly flavor-breaking parameters $(\overline{bb})^{(w)}$, which were not accessible in Ref. [15]. We also gain resolution in probing the flavor structure of two-quark operators, parameterized by a and b.

On the technical side, our analysis setup is the same as in Ref. [15]. The only difference is the reference scale for the SMEFT coefficients, which was set to $\mu_0 = 1$ TeV in Ref. [15], but which we set to $\mu_0 = 2.4$ TeV here to include the dijet angular distributions. To compare concrete UV models with our fit results, one should match these models onto the SMEFT amplitudes at this high scale. When presenting our numerical bounds on the flavor parameters, we set $\Lambda = 1$ TeV. In this way, the results of our fit are easier to compare with other SMEFT analyses that report bounds on the Wilson coefficients at $\Lambda = \mu_0 = 1$ TeV. For a precise comparison, one would need to evolve the relevant set of couplings to the same reference scale, including operator mixing.

We perform three separate maximum-likelihood fits of the flavor parameters from Eq. (2.18) and Eq. (2.19), using the sfitter software [84–86]. We find it convenient to conduct the fit in a different basis, involving linear combinations of the flavor parameters from Eq. (2.18) and Eq. (2.19):

$$a^{(-)} = a^{(1)} - a^{(3)}, \quad a^{(3)}, \quad b^{(\pm)} = b^{(1)} \pm b^{(3)}$$

$$(aa)^{(w)} \pm (ba)^{(w)}, \quad (\widetilde{aa})^{(w)} \pm (\widetilde{ba})^{(w)}, \quad (\overline{bb})^{(\pm)} = (\overline{bb})^{(1)} \pm (\overline{bb})^{(3)}.$$

$$(6.2)$$

These linear combinations are more effectively constrained by our set of observables and render the evaluation of the likelihood computationally more efficient.

To demonstrate the impact of individual observables in the global analysis, we have performed separate fits for three data sets:

data set 1 includes all observables in top-antitop production from Ref. [5] and the dijet observables discussed in Sec. 5. For this data set, we only fit the 8 four-quark parameters $\{(aa)^{(w)}, (\widetilde{aa})^{(w)}, (ba)^{(w)}, (\widetilde{ba})^{(w)}\}$. The results we obtain from this fit are shown in cyan.

- data set 2 includes all top observables from Ref. [5]; the dijet observables discussed in Sec. 5; the cross section for $t\bar{t}b\bar{b}$ production, see Sec. 4.1; and the flavor observables $\mathcal{B}(B \to X_s \gamma), \mathcal{B}(B_s \to \mu^+ \mu^-)$, and Δm_s from Sec. 3. We fit the full set of 14 flavor parameters in the MFV-SMEFT. The corresponding results are colored green.
- data set 3 corresponds to data set 2, plus the Z-pole observables Γ_Z and R_b . We fit the full set of 14 flavor parameters in the MFV-SMEFT. The results are colored orange.

The results of our analysis are shown in Tab. 1 and Figure 5, Figure 6, and Figure 7. To obtain bounds on individual flavor parameters, we profile the full likelihood function with respect to all other parameters and report intervals at $\Delta \chi^2 = 3.84$. For the two-parameter plots, we profile the full likelihood with respect to all remaining parameters and show contours at $\Delta \chi^2 = 5.99$. In the case of a fully Gaussian likelihood, these bounds would correspond to 95% confidence regions. However, since our global likelihood contains non-Gaussian terms, the bounds can only be interpreted as approximations of the 95% confidence level.

In Tab. 1, we summarize the bounds on individual flavor parameters obtained from separate fits to the three data sets. Notice that data set 1 contains less parameters than data set 2 and 3; the bounds should therefore not be directly compared. The bounds on the various four-quark parameters for flavor-universal and singly flavor-breaking couplings are comparable in magnitude. The parameter directions $(aa)^{(w)} + (ba)^{(w)}$ are somewhat more strongly constrained than $(aa)^{(w)} - (ba)^{(w)}$, because the "+" combination is directly aligned with the top observables, while the "-" combination is only constrained in a joint fit with dijets (data set 1). Data sets 2 and 3 do not change this behavior, since top and dijet observables dominate the bounds on these parameters in the global fit.

Double flavor breaking along $(\overline{bb})^{(+)}$ is strongly constrained by Δm_s , whereas the orthogonal direction $(\overline{bb})^{(-)}$ is only constrained very loosely from $\sigma_{t\bar{t}b\bar{b}}$. The sensitivity in this direction can be improved with future more precise measurements of $t\bar{t}b\bar{b}$ production. It might also be indirectly improved through top-loop effects in Z pole observables and B meson decays in global fits, provided that the bounds on two-quark parameters that dominate those observables are strengthened.

The biggest impact of Z-pole observables in the global fit can be observed by comparing the results for the flavor-universal two-quark couplings from data sets 2 and 3. The bounds on $a^{(-)}$ and in particular on $a^{(3)}$ are drastically strengthened by sizeable contributions to the precision observables Γ_Z and R_b , as well as correlations with $\mathcal{B}(B \to X_s \gamma)$, see Eq. (6.1).

Flavor breaking in four-quark couplings As discussed in Sec. 4.1 and Sec. 5, top observables probe interactions of two heavy and two light quarks, $(aa)^{(w)} + (ba)^{(w)}$ or $(\widetilde{aa})^{(w)} + (\widetilde{ba})^{(w)}$, while dijet distributions are sensitive to interactions of four light quarks, $(aa)^{(w)}$ or $(\widetilde{aa})^{(w)}$. In combination, top-antitop production and dijet angular distributions resolve all 8 directions within the subspace of flavor parameters spanned by $\{(aa)^{(w)}, (\widetilde{aa})^{(w)}, (ba)^{(w)}, (\widetilde{ba})^{(w)}\}$.

In Figure 5, we show bounds on two orthogonal combinations of the two four-quark couplings for weak singlets (left) and triplets (right), as we obtain them from separate fits

fit parameter	data set 1 (top, dijets)	data set 2 (+ flavor)	data set 3 (+ Z-pole)
$a^{(-)}\ a^{(3)}\ b^{(-)}\ b^{(+)}$		$\begin{bmatrix} -5.69, \ 9.75 \end{bmatrix} \\ \begin{bmatrix} -1.77, \ 1.27 \end{bmatrix} \\ \begin{bmatrix} -2.63, \ 5.61 \end{bmatrix} \\ \begin{bmatrix} -1.15, \ 1.38 \end{bmatrix}$	[-1.04, 0.80] [-0.08, 0.10] [-2.50, 2.28] [-1.00, 1.24]
$ \begin{array}{r} (aa)^{(1)} + (ba)^{(1)} \\ (aa)^{(1)} - (ba)^{(1)} \\ (\widetilde{aa})^{(1)} + (\widetilde{ba})^{(1)} \\ (\widetilde{aa})^{(1)} - (\widetilde{ba})^{(1)} \end{array} $	$\begin{bmatrix} -0.33, 0.42 \\ [-1.17, 1.03] \\ [-0.58, 0.64] \\ [-1.47, 1.53] \end{bmatrix}$	$\begin{bmatrix} -0.37, \ 0.50 \end{bmatrix} \\ \begin{bmatrix} -1.19, \ 1.03 \end{bmatrix} \\ \begin{bmatrix} -0.59, \ 0.48 \end{bmatrix} \\ \begin{bmatrix} -1.29, \ 1.54 \end{bmatrix}$	$\begin{bmatrix} -0.34, 0.43 \\ [-1.15, 0.99] \\ [-0.59, 0.44] \\ [-1.26, 1.49] \end{bmatrix}$
$(aa)^{(3)} + (ba)^{(3)}$ $(aa)^{(3)} - (ba)^{(3)}$ $(\widetilde{aa})^{(3)} + (\widetilde{ba})^{(3)}$ $(\widetilde{aa})^{(3)} - (\widetilde{ba})^{(3)}$	$\begin{bmatrix} -0.42, 0.37 \\ [-0.71, 0.80] \\ [-0.48, 0.18] \\ [-0.55, 0.92] \end{bmatrix}$	$\begin{bmatrix} -0.42, 0.21 \\ [-0.54, 0.74] \\ [-0.42, 0.21] \\ [-0.53, 0.85] \end{bmatrix}$	$\begin{bmatrix} -0.40, 0.20 \\ [-0.51, 0.72] \\ [-0.42, 0.20] \\ [-0.52, 0.85] \end{bmatrix}$
$\frac{(\overline{b}\overline{b})^{(+)}}{(\overline{b}\overline{b})^{(-)}}$		$\begin{bmatrix} -0.12, \ 0.18 \end{bmatrix} \\ \begin{bmatrix} -10.33, \ 7.14 \end{bmatrix}$	[-0.11, 0.09] [-9.03, 7.16]

Table 1. Bounds on individual fit parameters from three separate fits of LHC, LEP and flavor data to 8 parameters (data set 1) and 14 parameters (data sets 2 and 3). The intervals correspond to $\Delta \chi^2 = 3.84$, obtained by profiling the global likelihood over all remaining parameters in the fit. The results are presented in the basis Eq. (6.2).

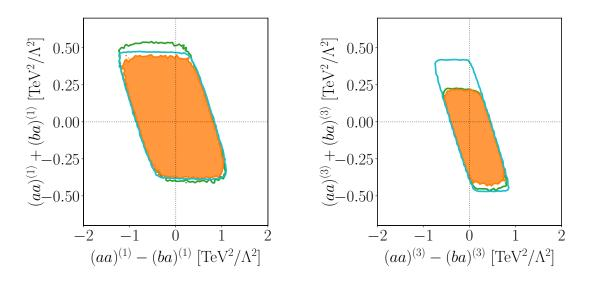


Figure 5. Bounds on flavor-universal versus singly flavor-breaking four-quark couplings, $(aa)^{(w)}$ and $(ba)^{(w)}$, for weak singlets (left) and weak triplets (right). Shown are likelihood contours of $\Delta\chi^2 = 5.99$ for data set 1 (cyan), set 2 (green) and set 3 (orange). The area inside the contours is in agreement with the data. The flavor parameters are defined at $\mu_0 = 2.4$ TeV.

to the three data sets introduced above. To demonstrate the sensitivity of top and dijet

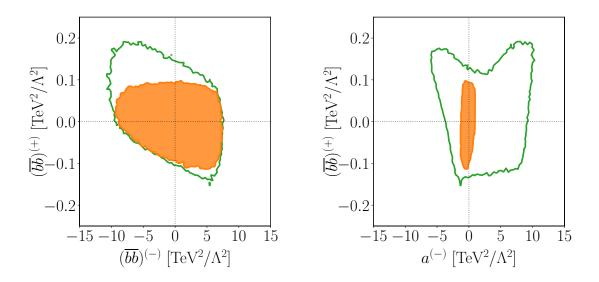


Figure 6. Bounds on double flavor breaking in four-quark couplings, $(\overline{bb})^{(w)}$. Shown are likelihood contours of $\Delta \chi^2 = 5.99$ for data set 2 (top+flavor+dijets, green) and data set 3 (including Z-pole data, orange). Left: weak gauge structure of (\overline{bb}) . Right: impact of the Z-pole observables Γ_Z and R_b through parameter correlations. The flavor parameters are defined at $\mu_0 = 2.4$ TeV.

observables to single flavor breaking, we have performed an 8-parameter fit using data set 1 only. The results (in cyan) constrain single flavor violation in four-quark couplings up to a rhomboid-shaped region. The distance between the longer parallel sides of this rhomboid corresponds to the bound on $(aa)^{(w)}$ from dijet observables. The bounds on weak triplet coefficients in this direction are stronger than for weak singlets. The reason is that in dijet observables weak singlets and triplets probe partonic contributions with different quark flavors, see Eq. (5.5) and Eq. (5.6).

When adding flavor observables, single-top processes and $\sigma_{t\bar{t}b\bar{b}}$, all 14 parameters enter the observables. The results of this 14-parameter fit are shown in green. Compared to set 1, we do not observe any significant change for weak singlets (left panel). On the other hand, the combination of triplet coefficients $(aa)^{(3)} + (ba)^{(3)}$ is now more strongly bounded from above (right panel). This is due to contributions to single-top production, which dominate the upper bound on $(C_{qq}^{(3)})_{33ii} = (aa)^{(3)} + (ba)^{(3)}y_t^2$ [5, 15]. The other sides of the rhomboid do not change, because dijet observables dominate the bound on $(aa)^{(w)}$ in the global fit.

Double flavor breaking Double flavor breaking in four-quark couplings is probed in $\Delta m_s ((\overline{bb})^{(+)})$ and $\sigma_{t\bar{t}b\bar{b}} ((\overline{bb})^{(-)})$ at tree level. To a lesser extent, double flavor breaking also contributes to $\mathcal{B}(B_s \to \mu^+ \mu^-)$ through top loops in the same combinations $F_{qq}^{(-)}$ and $F_{qq}^{(3)}$ as loop contributions to Δm_s do, see Eq. (3.15) and Tab. 3. The partial decay rate of Z bosons into bottom quarks, $\Gamma_{b\bar{b}}$, is sensitive to $(\overline{bb})^{(-)}$ and $(\overline{bb})^{(3)}$ through top loops [74].

In Figure 6, we show bounds on the doubly flavor-breaking parameters obtained from our global analysis with (orange) and without (green) Z-pole observables. In the left panel, we see that the combination $(\overline{bb})^{(+)}$ is more strongly constrained than the orthogonal

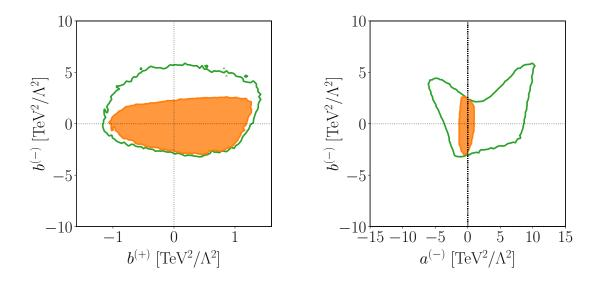


Figure 7. Bounds on flavor breaking in two-quark couplings, parametrized by $b^{(+)}$, $b^{(-)}$. Shown are likelihood contours of $\Delta \chi^2 = 5.99$ for data set 2 (top+flavor+dijets, green) and data set 3 (including Z-pole data, orange). Left: weak gauge structure of flavor-breaking contributions. Right: flavor-universal versus flavor-breaking couplings. The flavor parameters are defined at $\mu_0 = 2.4$ TeV.

direction in weak gauge structures, $(\overline{bb})^{(-)}$. The reason is the extremely high sensitivity of Δm_s to $(\overline{bb})^{(+)}$, see Eq. (6.1), compared to the lower sensitivity of $\sigma_{t\bar{t}b\bar{b}}$ to $(\overline{bb})^{(-)}$, see Eq. (4.4). The correlation between the two parameters is due to the impact of the $\mathcal{B}(B_s \to \mu^+\mu^-)$ measurement, which slightly prefers a positive contribution to $F_{qq}^{(3)}$ and thus to $(\overline{bb})^{(3)}$ [15]. In a fit without $\mathcal{B}(B_s \to \mu^+\mu^-)$, no such correlation would occur, as Δm_s and $\sigma_{t\bar{t}b\bar{b}}$ probe orthogonal directions in the parameter space.

Including Z-pole observables in the fit (orange) leads to a stronger bound on $(\overline{bb})^{(+)}$, see Figure 6, left. At first sight, this seems surprising since Δm_s is much more sensitive to $(\overline{bb})^{(+)}$ than Γ_Z and R_b are. However, in our global fit the parameters $\{a^{(-)}, a^{(+)}, b^{(+)}\}$ are strongly constrained by Γ_Z and R_b . As a consequence, cancellations between these parameters and $(\overline{bb})^{(+)}$ in Δm_s are no longer possible. We illustrate this effect in Figure 6, right. The strong constraint on $a^{(-)}$ from the global fit (orange) removes a substantial part of the viable parameter space for $(\overline{bb})^{(+)}$ without Z-pole observables (green). The stronger bound on $(\overline{bb})^{(+)}$ in the left panel (orange) is thus due to bounds on correlated parameters that are profiled over in the two-dimensional projection.

Flavor breaking in two-quark couplings Similar correlation effects occur for two-quark couplings. In Figure 7, left, we show flavor breaking in two-quark couplings, parametrized by $b^{(+)}$ and $b^{(-)}$. Adding Z-pole observables to the fit (orange) results in a stronger bound on $b^{(-)}$, despite the fact that Γ_Z and R_b are not sensitive to this parameter at tree level. Again, the effect is due to correlations with other parameters, as shown in Figure 7, right. The constraint on $a^{(-)}$ from Z-pole observables (orange) removes part of the parameter space for $b^{(-)}$ that was allowed by $\mathcal{B}(B \to X_s \gamma)$, $\mathcal{B}(B_s \to \mu^+\mu^-)$, top and dijet observables (green). These examples demonstrate the power of global fits, where correlations of SMEFT effects across different classes of observables lead to much stronger constraints than separate fits for a sub-set of parameters.

7 Conclusions

We have performed the first combined analysis of flavor, top, Z-pole and dijet observables in the SMEFT. Our main goal has been to resolve the flavor structure of SMEFT coefficients in the quark sector, assuming Minimal Flavor Violation. To this end, we have selected a set of sensitive observables that fully constrain the flavor parameter space of SMEFT operators with two and four left-handed quark doublets. Compared to our previous analysis in Ref. [15], we have added B_s meson mixing, $t\bar{t}b\bar{b}$ production, Z-pole and dijet observables to the data set. For the four-quark operators, all four sectors of observables are needed to resolve all directions in flavor space.

The observables in our analysis span three orders of magnitude in energy. We have connected SMEFT contributions at different scales through the renormalization group and reported the resulting bounds on the flavor parameters at one common energy scale in the TeV range. In this way, the results can be compared with bounds obtained from other analyses and with concrete models that could complete the SMEFT at high energies.

For the first time, we are able to fully resolve all forms of flavor breaking that such UV completions could imprint on the SMEFT coefficients. The flavor structure of fourquark operators is particularly rich, including flavor-conserving couplings, as well as flavor breaking in one or both of the quark-antiquark currents. While single flavor breaking can be probed with top-quark and/or flavor observables, double flavor breaking requires sensitivity to interactions of four third-generation quarks. We have found that $B_s - \bar{B}_s$ mixing is highly sensitive to a specific combination of doubly flavor-breaking coefficients with different weak gauge structures. The orthogonal combination can be probed in $t\bar{t}b\bar{b}$ production, but with much less sensitivity. Dijet angular distributions are pure probes of flavor-conserving SMEFT coefficients. Together with top-quark observables, they distinguish between flavor universality and single flavor breaking in four-quark couplings.

The Z-pole observables, notably the total Z boson decay width and the partial decay rate into bottom quarks, play an interesting role in our global analysis. Similarly to the rare meson decays $B \to X_s \gamma$ and $B_s \to \mu^+ \mu^-$, these two observables are sensitive to twoquark couplings at tree level and to couplings with four heavy quarks at loop level. In the combined fit, these effects are strongly correlated between observables. This leads to indirect constraints on double flavor breaking through loop-suppressed four-quark operator contributions, which are stronger than the direct bounds from $B_s - \bar{B}_s$ mixing and $t\bar{t}b\bar{b}$ production. We stress that the potential of probing sub-leading SMEFT contributions through correlations in global fits is high. It should be further explored to resolve blind or nearly blind directions in the parameter space of Wilson coefficients.

Our results show that the flavor structure of quark interactions in the MFV-SMEFT can be fully resolved by combining sensitive observables across the energy scales. It will be interesting to conduct a similar analysis for SMEFT operators that involve right-handed quarks and/or leptons. The same strategy can also be applied to probe other flavor patterns, as predicted for instance in models with U(2) flavor symmetries, with new flavor-changing neutral currents or with leptoquark couplings. Ultimately, we learn if possible new physics copies, breaks or extends the flavor symmetries of the Standard Model. If discrepancies between predictions and data are observed in the future, it will be exciting to test and compare different flavor hypotheses for their consistency with the data.

Acknowledgments

We thank Sally Dawson and Pier Paolo Giardino for providing us with their results of four-fermion operator effects in Z-pole observables. The research of SB and SW has been supported by the German Research Foundation (DFG) under grant no. 396021762–TRR 257. The work of DvD has been supported by the DFG within the Emmy Noether Programme under grant DY-130/1-1 and the Sino-German Collaborative Research Center TRR110 "Symmetries and the Emergence of Structure in QCD" (DFG Project-ID 196253076, NSFC Grant No. 12070131001, TRR 110).

A Flavor observables in the MFV-SMEFT

In this appendix, we collect contributions of MFV-SMEFT flavor parameters to the flavor observables discussed in Sec. 3. The observables are linear (Δm_s) or sequilinear $(\mathcal{B}(B_s \to \mu^+\mu^-), \mathcal{B}(B \to X_s \gamma))$ polynomials in terms of the flavor parameters. The contributions of the flavor parameters to $\mathcal{B}(B \to X_s \gamma)$, $\mathcal{B}(B_s \to \mu^+\mu^-)$ and Δm_s can be found in Tabs. 2, 3 and 4. The WET coefficients that enter the flavor observables are defined at the common scale $\mu_S = 4.2 \text{ GeV}$. The SMEFT coefficients and the corresponding flavor parameters in the MFV-SMEFT are defined at the reference scale $\mu_0 = 2.4$ TeV. The cutoff scale of the SMEFT is set to $\Lambda = 1$ TeV.

	SM	$a^{(1)}$	$b^{(1)}$	$a^{(3)}$	$b^{(3)}$	$(aa)^{(1)}$	$(\widetilde{aa})^{(1)}$	$(ba)^{(1)}$	$(\widetilde{ba})^{(1)}$	$(\overline{b}\overline{b})^{(1)}$	$(aa)^{(3)}$	$(\widetilde{aa})^{(3)}$	$(ba)^{(3)}$	$(\widetilde{ba})^{(3)}$	$(\overline{b}\overline{b})^{(3)}$
$_{\rm SM}$	3.26	-0.04	-0.01	0.37	-0.72	-0.02	0.04	-0.01	0.05	0.02	0.11	-0.15	0.01	-0.25	-0.20
$a^{(1)}$		0	0	0	0	0	0	0	0	0	0	0	0	0	0
$b^{(1)}$			0	0	0	0	0	0	0	0	0	0	0	0	0
$a^{(3)}$				0.01	-0.04	0	0	0	0	0	0.01	-0.01	0	-0.01	-0.01
$b^{(3)}$					0.04	0	0	0	-0.01	0	-0.01	0.02	0	0.03	0.02
$(aa)^{(1)}$						0	0	0	0	0	0	0	0	0	0
$(\widetilde{aa})^{(1)}$							0	0	0	0	0	0	0	0	0
$(ba)^{(1)}$								0	0	0	0	0	0	0	0
$(\widetilde{ba})^{(1)}$									0	0	0	0	0	0	0
$(\overline{bb})^{(1)}$										0	0	0	0	0	0
$(aa)^{(3)}$											0	0	0	0	0
$(\widetilde{aa})^{(3)}$												0	0	0.01	0
$(ba)^{(3)}$													0	0	0
$(\widetilde{ba})^{(3)}$														0	0.01
$(\overline{b}\overline{b})^{(3)}$															0

Table 2. Contributions of flavor coefficients to $\mathcal{B}(\bar{B}_s \to X_s \gamma) \times 10^4$. The reference scale is set to $\mu_0 = 2.4$ TeV; the cutoff scale is fixed to $\Lambda = 1$ TeV. The contributions are rounded to two decimal places.

	SM	$ a^{(1)}$	$b^{(1)}$	$a^{(3)}$	$b^{(3)}$	$(aa)^{(1)}$	$(\widetilde{aa})^{(1)}$	$(ba)^{(1)}$	$(\widetilde{ba})^{(1)}$	$(\overline{b}\overline{b})^{(1)}$	$(aa)^{(3)}$	$(\widetilde{aa})^{(3)}$	$(ba)^{(3)}$	$(\widetilde{ba})^{(3)}$	$(\overline{b}\overline{b})^{(3)}$
\mathbf{SM}	3.57	0.32	-36.91	-3.02	-42.45	-0.07	3.06	2.84	5.94	5.75	1.30	-3.35	-0.79	-5.39	-4.11
$a^{(1)}$		0.01	-1.64	-0.13	-1.88	0	0.14	0.13	0.26	0.25	0.06	-0.15	-0.03	-0.24	-0.18
$b^{(1)}$			95.51	15.61	219.65	0.34	-15.86	-14.71	-30.73	-29.76	-6.75	17.34	4.07	27.88	21.25
$a^{(3)}$				0.64	17.95	0.03	-1.30	-1.20	-2.51	-2.43	-0.55	1.42	0.33	2.28	1.74
$b^{(3)}$					126.29	0.39	-18.24	-16.92	-35.33	-34.22	-7.76	19.94	4.68	32.06	24.43
$(aa)^{(1)}$						0	-0.03	-0.03	-0.06	-0.05	-0.01	0.03	0.01	0.05	0.04
$(\widetilde{aa})^{(1)}$							0.66	1.22	2.55	2.47	0.56	-1.44	-0.34	-2.32	-1.76
$(ba)^{(1)}$								0.57	2.37	2.29	0.52	-1.34	-0.31	-2.15	-1.64
$(\widetilde{ba})^{(1)}$									2.47	4.79	1.09	-2.79	-0.66	-4.49	-3.42
$(\overline{bb})^{(1)}$										2.32	1.05	-2.70	-0.63	-4.34	-3.31
$(aa)^{(3)}$											0.12	-0.61	-0.14	-0.99	-0.75
$(\widetilde{aa})^{(3)}$												0.79	0.37	2.53	1.93
$(ba)^{(3)}$													0.04	0.59	0.45
$(\widetilde{ba})^{(3)}$														2.04	3.10
$(\overline{b}\overline{b})^{(3)}$															1.18

Table 3. Contributions of flavor coefficients to $\mathcal{B}(\bar{B}_s \to \mu^+ \mu^-) \times 10^9$. The reference scale is set to $\mu_0 = 2.4$ TeV; the cutoff scale is fixed to $\Lambda = 1$ TeV. The contributions are rounded to two decimal places.

SM $a^{(1)}$	$b^{(1)} \mid a^{(3)}$	$b^{(3)} \mid (aa)^{(1)}$	$(\widetilde{aa})^{(1)}$	$(ba)^{(1)}$	$(\widetilde{ba})^{(1)}$	$(\overline{bb})^{(1)} \mid (ab)$	$a)^{(3)} (\widetilde{aa})^{(3)}$	$(ba)^{(3)}$	$(\widetilde{ba})^{(3)}$	$(\overline{b}\overline{b})^{(3)}$
17.28 0.28	-3.25 -4.60	5.97 0.10	2.09	-3.16	-1.27	133.02 4	.01 -1.82	-0.53	-4.51	132.91

Table 4. Contributions of flavor coefficients to Δm_s in units of ps⁻¹. The reference scale is set to $\mu_0 = 2.4$ TeV; the cutoff scale is fixed to $\Lambda = 1$ TeV. The contributions are rounded to two decimal places.

References

- W. Buchmuller and D. Wyler, Effective Lagrangian Analysis of New Interactions and Flavor Conservation, Nucl. Phys. B 268 (1986) 621.
- [2] B. Grzadkowski, M. Iskrzynski, M. Misiak and J. Rosiek, Dimension-Six Terms in the Standard Model Lagrangian, JHEP 10 (2010) 085 [1008.4884].
- [3] A. Buckley, C. Englert, J. Ferrando, D. J. Miller, L. Moore, M. Russell et al., Constraining top quark effective theory in the LHC Run II era, JHEP 04 (2016) 015 [1512.03360].
- [4] N. P. Hartland, F. Maltoni, E. R. Nocera, J. Rojo, E. Slade, E. Vryonidou et al., A Monte Carlo global analysis of the Standard Model Effective Field Theory: the top quark sector, JHEP 04 (2019) 100 [1901.05965].
- [5] I. Brivio, S. Bruggisser, F. Maltoni, R. Moutafis, T. Plehn, E. Vryonidou et al., O new physics, where art thou? A global search in the top sector, JHEP 02 (2020) 131 [1910.03606].
- [6] A. Biekoetter, T. Corbett and T. Plehn, The Gauge-Higgs Legacy of the LHC Run II, SciPost Phys. 6 (2019) 064 [1812.07587].
- [7] J. Ellis, C. W. Murphy, V. Sanz and T. You, Updated Global SMEFT Fit to Higgs, Diboson and Electroweak Data, JHEP 06 (2018) 146 [1803.03252].
- [8] A. Falkowski and D. Straub, Flavourful SMEFT likelihood for Higgs and electroweak data, JHEP 04 (2020) 066 [1911.07866].
- [9] SMEFIT collaboration, Combined SMEFT interpretation of Higgs, diboson, and top quark data from the LHC, JHEP 11 (2021) 089 [2105.00006].
- [10] J. Brod, A. Greljo, E. Stamou and P. Uttayarat, Probing anomalous ttZ interactions with rare meson decays, JHEP 02 (2015) 141 [1408.0792].
- [11] J. Aebischer, J. Kumar, P. Stangl and D. M. Straub, A Global Likelihood for Precision Constraints and Flavour Anomalies, Eur. Phys. J. C 79 (2019) 509 [1810.07698].
- [12] S. Bißmann, J. Erdmann, C. Grunwald, G. Hiller and K. Kröninger, Constraining top-quark couplings combining top-quark and B decay observables, Eur. Phys. J. C 80 (2020) 136 [1909.13632].
- [13] S. Bißmann, C. Grunwald, G. Hiller and K. Kröninger, Top and Beauty synergies in SMEFT-fits at present and future colliders, JHEP 06 (2021) 010 [2012.10456].
- [14] R. Aoude, T. Hurth, S. Renner and W. Shepherd, The impact of flavour data on global fits of the MFV SMEFT, JHEP 12 (2020) 113 [2003.05432].
- [15] S. Bruggisser, R. Schäfer, D. van Dyk and S. Westhoff, The Flavor of UV Physics, JHEP 05 (2021) 257 [2101.07273].
- [16] J. Talbert and M. Trott, Dirac masses and mixings in the (geo)SM(EFT) and beyond, JHEP 11 (2021) 009 [2107.03951].

- [17] A. J. Buras, P. Gambino, M. Gorbahn, S. Jager and L. Silvestrini, Universal unitarity triangle and physics beyond the standard model, Phys. Lett. B 500 (2001) 161 [hep-ph/0007085].
- [18] G. D'Ambrosio, G. F. Giudice, G. Isidori and A. Strumia, Minimal flavor violation: An Effective field theory approach, Nucl. Phys. B 645 (2002) 155 [hep-ph/0207036].
- [19] R. Barbieri, D. Buttazzo, F. Sala and D. M. Straub, Flavour physics from an approximate $U(2)^3$ symmetry, JHEP **07** (2012) 181 [1203.4218].
- [20] D. A. Faroughy, G. Isidori, F. Wilsch and K. Yamamoto, Flavour symmetries in the SMEFT, JHEP 08 (2020) 166 [2005.05366].
- [21] A. Greljo, A. Palavrić and A. E. Thomsen, Adding Flavor to the SMEFT, 2203.09561.
- [22] D. Egana-Ugrinovic, S. Homiller and P. Meade, Aligned and Spontaneous Flavor Violation, Phys. Rev. Lett. 123 (2019) 031802 [1811.00017].
- [23] C. D. Froggatt and H. B. Nielsen, Hierarchy of Quark Masses, Cabibbo Angles and CP Violation, Nucl. Phys. B 147 (1979) 277.
- [24] M. Bordone, O. Catà and T. Feldmann, Effective Theory Approach to New Physics with Flavour: General Framework and a Leptoquark Example, JHEP 01 (2020) 067 [1910.02641].
- [25] M. Bordone, O. Catà, T. Feldmann and R. Mandal, Constraining flavour patterns of scalar leptoquarks in the effective field theory, JHEP 03 (2021) 122 [2010.03297].
- [26] A. Efrati, A. Falkowski and Y. Soreq, Electroweak constraints on flavorful effective theories, JHEP 07 (2015) 018 [1503.07872].
- [27] R. Alonso, E. E. Jenkins, A. V. Manohar and M. Trott, Renormalization Group Evolution of the Standard Model Dimension Six Operators III: Gauge Coupling Dependence and Phenomenology, JHEP 04 (2014) 159 [1312.2014].
- [28] D. Barducci et al., Interpreting top-quark LHC measurements in the standard-model effective field theory, 1802.07237.
- [29] J. Fuentes-Martin, P. Ruiz-Femenia, A. Vicente and J. Virto, DsixTools 2.0: The Effective Field Theory Toolkit, Eur. Phys. J. C 81 (2021) 167 [2010.16341].
- [30] J. Aebischer et al., WCxf: an exchange format for Wilson coefficients beyond the Standard Model, Comput. Phys. Commun. 232 (2018) 71 [1712.05298].
- [31] C. S. Machado, S. Renner and D. Sutherland, Building blocks of the flavourful SMEFT RG, 2210.09316.
- [32] J. Aebischer, M. Fael, C. Greub and J. Virto, B physics Beyond the Standard Model at One Loop: Complete Renormalization Group Evolution below the Electroweak Scale, JHEP 09 (2017) 158 [1704.06639].
- [33] E. E. Jenkins, A. V. Manohar and P. Stoffer, *Low-Energy Effective Field Theory below the Electroweak Scale: Operators and Matching*, *JHEP* 03 (2018) 016 [1709.04486].
- [34] W. Dekens and P. Stoffer, Low-energy effective field theory below the electroweak scale: matching at one loop, JHEP 10 (2019) 197 [1908.05295].
- [35] J. Aebischer, J. Kumar and D. M. Straub, Wilson: a Python package for the running and matching of Wilson coefficients above and below the electroweak scale, Eur. Phys. J. C 78 (2018) 1026 [1804.05033].

- [36] D. van Dyk et al., EOS A Software for Flavor Physics Phenomenology, 2111.15428.
- [37] CLEO collaboration, Branching fraction and photon energy spectrum for $b \rightarrow s\gamma$, Phys. Rev. Lett. 87 (2001) 251807 [hep-ex/0108032].
- [38] BABAR collaboration, Measurement of the $B \to X_s \gamma$ branching fraction and photon energy spectrum using the recoil method, Phys. Rev. D 77 (2008) 051103 [0711.4889].
- [39] BELLE collaboration, Measurement of Inclusive Radiative B-meson Decays with a Photon Energy Threshold of 1.7-GeV, Phys. Rev. Lett. 103 (2009) 241801 [0907.1384].
- [40] BABAR collaboration, Precision Measurement of the $B \to X_s \gamma$ Photon Energy Spectrum, Branching Fraction, and Direct CP Asymmetry $A_{CP}(B \to X_{s+d}\gamma)$, Phys. Rev. Lett. 109 (2012) 191801 [1207.2690].
- [41] BABAR collaboration, Exclusive Measurements of $b \rightarrow s\gamma$ Transition Rate and Photon Energy Spectrum, Phys. Rev. D 86 (2012) 052012 [1207.2520].
- [42] BELLE collaboration, Measurement of the $\overline{B} \to X_s \gamma$ Branching Fraction with a Sum of Exclusive Decays, Phys. Rev. D 91 (2015) 052004 [1411.7198].
- [43] HFLAV collaboration, Averages of b-hadron, c-hadron, and τ-lepton properties as of 2018, Eur. Phys. J. C 81 (2021) 226 [1909.12524].
- [44] PARTICLE DATA GROUP collaboration, *Review of Particle Physics*, *PTEP* **2020** (2020) 083C01.
- [45] LHCB collaboration, Measurement of the $B_s^0 \to \mu^+\mu^-$ branching fraction and effective lifetime and search for $B^0 \to \mu^+\mu^-$ decays, Phys. Rev. Lett. **118** (2017) 191801 [1703.05747].
- [46] ATLAS collaboration, Study of the rare decays of B⁰_s and B⁰ mesons into muon pairs using data collected during 2015 and 2016 with the ATLAS detector, JHEP 04 (2019) 098
 [1812.03017].
- [47] CMS collaboration, Measurement of properties of $B^0_s \to \mu^+\mu^-$ decays and search for $B^0 \to \mu^+\mu^-$ with the CMS experiment, JHEP **04** (2020) 188 [1910.12127].
- [48] LHCB, ATLAS, CMS collaboration, Combination of the ATLAS, CMS and LHCb results on the $B^0_{(s)} \to \mu^+ \mu^-$ decays, .
- [49] I. Brivio, S. Bruggisser, N. Elmer, E. Geoffray, M. Luchmann and T. Plehn, To Profile or To Marginalize – A SMEFT Case Study, 2208.08454.
- [50] CDF collaboration, Observation of $B_s^0 \bar{B}_s^0$ Oscillations, Phys. Rev. Lett. 97 (2006) 242003 [hep-ex/0609040].
- [51] LHCB collaboration, Measurement of the $B_s^0 \bar{B}_s^0$ oscillation frequency Δm_s in $B_s^0 \to D_s^-(3)\pi$ decays, Phys. Lett. B **709** (2012) 177 [1112.4311].
- [52] LHCB collaboration, Observation of B⁰_s-B⁰_s mixing and measurement of mixing frequencies using semileptonic B decays, Eur. Phys. J. C 73 (2013) 2655 [1308.1302].
- [53] LHCB collaboration, Precision measurement of the $B_s^0 \cdot \bar{B}_s^0$ oscillation frequency with the decay $B_s^0 \to D_s^- \pi^+$, New J. Phys. **15** (2013) 053021 [1304.4741].
- [54] LHCB collaboration, Updated measurement of time-dependent \it CP-violating observables in $B_s^0 \rightarrow J/\psi K^+ K^-$ decays, Eur. Phys. J. C **79** (2019) 706 [1906.08356].
- [55] CMS collaboration, Measurement of the CP-violating phase ϕ_s in the $B_s^0 \to J/\psi \phi(1020)$

 $\rightarrow \mu^+\mu^- K^+ K^-$ channel in proton-proton collisions at $\sqrt{s} = 13$ TeV, Phys. Lett. B 816 (2021) 136188 [2007.02434].

- [56] LHCB collaboration, Measurement of the CKM angle γ and $B_s^0 \cdot \bar{B}_s^0$ mixing frequency with $B_s^0 \to D_s^{\mp} h^{\pm} \pi^{\pm} \pi^{\mp}$ decays, JHEP **03** (2021) 137 [2011.12041].
- [57] LHCB collaboration, Precise determination of the $B_s^0 \overline{B}_s^0$ oscillation frequency, Nature Phys. 18 (2022) 1 [2104.04421].
- [58] R. J. Dowdall, C. T. H. Davies, R. R. Horgan, G. P. Lepage, C. J. Monahan, J. Shigemitsu et al., Neutral B-meson mixing from full lattice QCD at the physical point, Phys. Rev. D 100 (2019) 094508 [1907.01025].
- [59] A. Bazavov et al., B- and D-meson leptonic decay constants from four-flavor lattice QCD, Phys. Rev. D 98 (2018) 074512 [1712.09262].
- [60] A. J. Buras, S. Jager and J. Urban, Master formulae for Delta F=2 NLO QCD factors in the standard model and beyond, Nucl. Phys. B 605 (2001) 600 [hep-ph/0102316].
- [61] M. Endo, T. Kitahara and D. Ueda, SMEFT top-quark effects on $\Delta F = 2$ observables, JHEP 07 (2019) 182 [1811.04961].
- [62] J. Aebischer, C. Bobeth, A. J. Buras and J. Kumar, *SMEFT ATLAS of* $\Delta F = 2$ transitions, *JHEP* **12** (2020) 187 [2009.07276].
- [63] CMS collaboration, Search for production of four top quarks in final states with same-sign or multiple leptons in proton-proton collisions at $\sqrt{s} = 13$ TeV, Eur. Phys. J. C 80 (2020) 75 [1908.06463].
- [64] ATLAS collaboration, Evidence for $t\bar{t}t\bar{t}$ production in the multilepton final state in proton-proton collisions at $\sqrt{s} = 13$ TeV with the ATLAS detector, Eur. Phys. J. C 80 (2020) 1085 [2007.14858].
- [65] ATLAS collaboration, Measurement of the $\bar{t}t\bar{t}$ production cross section in pp collisions at $\sqrt{s} = 13$ TeV with the ATLAS detector, JHEP 11 (2021) 118 [2106.11683].
- [66] R. Aoude, H. El Faham, F. Maltoni and E. Vryonidou, Complete SMEFT predictions for four top quark production at hadron colliders, 2208.04962.
- [67] C. Degrande, G. Durieux, F. Maltoni, K. Mimasu, E. Vryonidou and C. Zhang, Automated one-loop computations in the standard model effective field theory, Phys. Rev. D 103 (2021) 096024 [2008.11743].
- [68] CMS collaboration, Measurement of the cross section for $t\bar{t}$ production with additional jets and b jets in pp collisions at $\sqrt{s} = 13$ TeV, JHEP **07** (2020) 125 [2003.06467].
- [69] R. Barbieri and A. Strumia, What is the limit on the Higgs mass?, Phys. Lett. B 462 (1999) 144 [hep-ph/9905281].
- [70] A. Pomarol and F. Riva, Towards the Ultimate SM Fit to Close in on Higgs Physics, JHEP 01 (2014) 151 [1308.2803].
- [71] A. Falkowski and F. Riva, Model-independent precision constraints on dimension-6 operators, JHEP 02 (2015) 039 [1411.0669].
- [72] C. Hartmann, W. Shepherd and M. Trott, The Z decay width in the SMEFT: y_t and λ corrections at one loop, JHEP 03 (2017) 060 [1611.09879].

- [73] S. Dawson and P. P. Giardino, Electroweak and QCD corrections to Z and W pole observables in the standard model EFT, Phys. Rev. D 101 (2020) 013001 [1909.02000].
- [74] S. Dawson and P. P. Giardino, Flavorful electroweak precision observables in the Standard Model effective field theory, Phys. Rev. D 105 (2022) 073006 [2201.09887].
- [75] Z. Han, Electroweak constraints on effective theories with U(2) x (1) flavor symmetry, Phys. Rev. D 73 (2006) 015005 [hep-ph/0510125].
- [76] Y. Liu, Y. Wang, C. Zhang, L. Zhang and J. Gu, Probing Top-quark Operators with Precision Electroweak Measurements, 2205.05655.
- [77] FLAVIANET WORKING GROUP ON KAON DECAYS collaboration, An Evaluation of $|V_{us}|$ and precise tests of the Standard Model from world data on leptonic and semileptonic kaon decays, Eur. Phys. J. C 69 (2010) 399 [1005.2323].
- [78] ALEPH, DELPHI, L3, OPAL, SLD, LEP ELECTROWEAK WORKING GROUP, SLD ELECTROWEAK GROUP, SLD HEAVY FLAVOUR GROUP collaboration, *Precision electroweak* measurements on the Z resonance, *Phys. Rept.* 427 (2006) 257 [hep-ex/0509008].
- [79] Y. Bai, J. L. Hewett, J. Kaplan and T. G. Rizzo, LHC Predictions from a Tevatron Anomaly in the Top Quark Forward-Backward Asymmetry, JHEP 03 (2011) 003 [1101.5203].
- [80] U. Haisch and S. Westhoff, Massive Color-Octet Bosons: Bounds on Effects in Top-Quark Pair Production, JHEP 08 (2011) 088 [1106.0529].
- [81] S. Alte, M. König and W. Shepherd, Consistent Searches for SMEFT Effects in Non-Resonant Dijet Events, JHEP 01 (2018) 094 [1711.07484].
- [82] CMS collaboration, Search for new physics in dijet angular distributions using proton-proton collisions at $\sqrt{s} = 13$ TeV and constraints on dark matter and other models, Eur. Phys. J. C 78 (2018) 789 [1803.08030].
- [83] J. Alwall, R. Frederix, S. Frixione, V. Hirschi, F. Maltoni, O. Mattelaer et al., The automated computation of tree-level and next-to-leading order differential cross sections, and their matching to parton shower simulations, JHEP 07 (2014) 079 [1405.0301].
- [84] R. Lafaye, T. Plehn and D. Zerwas, SFITTER: SUSY parameter analysis at LHC and LC, hep-ph/0404282.
- [85] R. Lafaye, T. Plehn, M. Rauch and D. Zerwas, *Measuring Supersymmetry, Eur. Phys. J. C* 54 (2008) 617 [0709.3985].
- [86] R. Lafaye, T. Plehn, M. Rauch, D. Zerwas and M. Duhrssen, Measuring the Higgs Sector, JHEP 08 (2009) 009 [0904.3866].