Quantum Magnetic Properties, Entanglement for Antiferromagnetic Spin 1 and 3/2 Cluster Models

N. Ananikian*

AANL, Alikhanian Br. 2, 0036 Yerevan, Armenia and CANDLE, Acharyan 31, 0040 Yerevan, Armenia

Vl. V. Papoyan[†]

BLTP, JINR, 141980 Dubna, Russian Federation and Dubna State University, Dubna, Russian Federation

Abstract

Entanglement, magnetization and magnetic susceptibility for 1D antiferromagnetic spin 1 and spin $\frac{3}{2}$ Heisenberg XXX model with Dzyaloshinskii-Moriya interaction, single-ion anisotropy and external magnetic field on the finite chain are obtained.

I. INTRODUCTION

Ferromagnetic and antiferromagnetic quantum magnetism has become an extremely active area of research [1, 2]. Experimental data on the supramolecular architecture, synthesis, magnetic susceptibility with dinuclear, tetranuclear, heptanuclear, decanuclear, and polynuclear complexes of Cu_2 ions in the antiferromagnetic case are found [3]. The preparation of an antiferromagnetic trinuclear Ni₂ ionic complex with spin 1 and magnetic susceptibility via temperature have been obtained [4].

X-ray crystallographic structures, magnetic susceptibility from 2 to 300K and the theoretical analysis of magnetism for a triangular and a tetranuclear molecule consisting of linked high-spin cobalt (II) centers were described by the inclusion of an antisymmetric exchange term (Dzyaloshinsky-Moriya interaction) [5, 6].

Thermal non-classical correlations quantified by concurrence entanglement, local quantum the uncertainty and quantum coherence in a four-qubit square chain (tetranuclear copper (II) complex) of mixed ferromagnetic-antiferromagnetic interactions between nearest neighboring spins with a magnetic field were examined exactly in [7]. Magnetic susceptibility can reveal spin entanglement between individual constituents of a solid, and magnetization describes their local properties [8].

In this paper, we consider analytically the thermal entanglement, magnetization and magnetic susceptibility of antiferromagnetic high-spin dinuclear and trinuclear Ni₂ (spin 1) and Co₂ (spin $\frac{3}{2}$) metal ion complexes as a function of an external magnetic field and single-ion anisotropy at low temperatures.

^{*} ananik@yerphi.am

[†] vpap@theor.jinr.ru

II. MODEL AND DEFINITIONS

The Hamiltonian for 1D antiferromagnetic Heisenberg XXX model with Dzyaloshinskii-Moriya (DM) interaction and single-ion anisotropy in external magnetic field given as

$$H = J \sum_{i=1}^{N} \vec{S}_{i} \vec{S}_{i+1} + G \sum_{i=1}^{N} (S_{i}^{x} S_{i+1}^{y} - S_{i}^{y} S_{i+1}^{x}) + D \sum_{i=1}^{N} (S_{i}^{z})^{2} - B \sum_{i=1}^{N} S_{i}^{z}.$$
 (1)

where J = 1 to fix the energy scale, G is DM interaction parameter, D represents uniaxial single-ion anisotropy, B is the controlable parameter. The local spin vector S_i for each site has the components of the spin-1 operators:

$$S_x = \frac{1}{\sqrt{2}} \begin{pmatrix} 0 & 1 & 0 \\ 1 & 0 & 1 \\ 0 & 1 & 0 \end{pmatrix}, \quad S_y = \frac{1}{\sqrt{2}} \begin{pmatrix} 0 & -i & 0 \\ i & 0 & -i \\ 0 & i & 0 \end{pmatrix}, \quad S_z = \begin{pmatrix} 1 & 0 & 0 \\ 0 & 0 & 0 \\ 0 & 0 & -1 \end{pmatrix}.$$

The components of the spin $\frac{3}{2}$ operators are expressed as follows:

$$S_x = \frac{1}{2} \begin{pmatrix} 0 & \sqrt{3} & 0 & 0 \\ \sqrt{3} & 0 & 2 & 0 \\ 0 & 2 & 0 & \sqrt{3} \\ 0 & 0 & \sqrt{3} & 0 \end{pmatrix} \quad S_y = \frac{1}{2} \begin{pmatrix} 0 & \sqrt{3} & 0 & 0 \\ \sqrt{3} & 0 & 2 & 0 \\ 0 & 2 & 0 & \sqrt{3} \\ 0 & 0 & \sqrt{3} & 0 \end{pmatrix} \quad S_z = \frac{1}{2} \begin{pmatrix} 3 & 0 & 0 & 0 \\ 0 & 1 & 0 & 0 \\ 0 & 0 & -1 & 0 \\ 0 & 0 & 0 & -3 \end{pmatrix}$$

Logarithmic negativity [9] is an entanglement measure defined as

$$LN = \log_2\left(\parallel \rho_{ab}^{T_a} \parallel_1\right) = \log_2\left(\sum_{k=1} |\lambda_k|\right)$$
(2)

where λ_k are the eigenvalues of the matrix $\rho_{ab}^{T_a}$. T_a denotes the partial pairwise transpose with respect to the first system and ρ_{ab} is partial trace of the density matrix of the whole system between quantum states a and b.

III. CALCULATED RESULTS

The entanglement of the 1D antiferromagnetic spin 1 and spin $\frac{3}{2}$ Heisenberg XXX model with Dzyaloshinskii-Moriya interaction, single-ion anisotropy and an external magnetic field on finite chain with sizes N = 2, N = 3 and N = 4 is studied. The behavior of logarithmic negativity LN as a function of the external magnetic field parameter B for spin 1 and spin $\frac{3}{2}$ is displayed in Fig. 1, for fixed J = 1, D = 1 and G = 1. The critical point B_c at $B \ge B_c$ of the ground state, at which entanglement disappears, is shown if B > 0.

In Fig. 2 we present the behavior of logarithmic negativity LN via DM interaction parameter G at fixed J = 1, D = 1 for spin 1 at B = 5 and for spin $\frac{3}{2}$ at B = 9. We fixed these values of B near the B_c for spin 1 and spin $\frac{3}{2}$ respectively.

In Fig. 1 and Fig. 2 (a, b, c) the upper curves show the logarithmic negativity of LN for spin $\frac{3}{2}$, and the lower curves for spin 1 (N = 2, 3, 4). The same in plots (d, e, f) corresponds to a fixed temperature $k_BT = 0.1$.

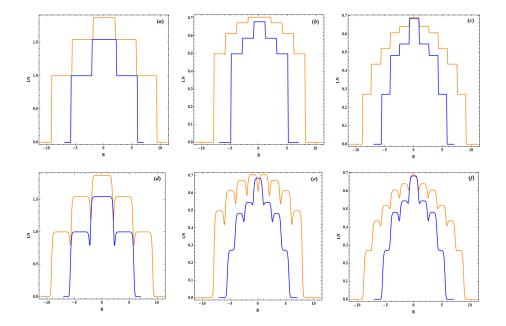


FIG. 1. The logarithmic negativity LN versus of external magnetic field parameter B

We found out also the phase diagrams of ground-state in the D-B and the G-B planes at fixed value J = 1 for N = 2, see Fig. 3. The entanglement region is located below the linear line and the adjacent curve for the corresponding values of the parameter G (Fig. 3 (a) and (b)). For example for spin 1 and N = 2 at G = 1 equations of the linear line and the adjacent curve are obtained as follows:

$$B = 2 + 2\sqrt{2} + D \quad \left(\text{for } D > -\frac{2}{7} \left(2 + 3\sqrt{2} \right) \right),$$
 (3)

$$B = \frac{1}{2} \left(\sqrt{D^2 - 2D + 17} + D + 3 \right) \quad \left(\text{for } D < -\frac{2}{7} \left(2 + 3\sqrt{2} \right) \right). \tag{4}$$

The curve connecting the corner points shows the possible values B and D of the triple

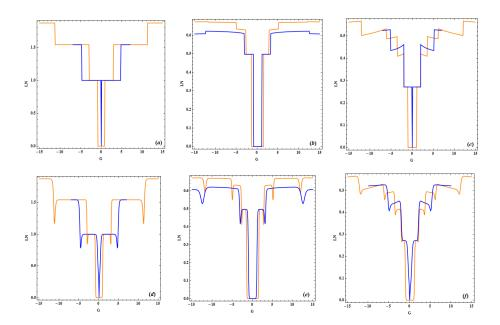


FIG. 2. The logarithmic negativity LN versus of DM interaction parameter G

points for various quantities of G and in the case of spin 1 and N = 2 is defined by:

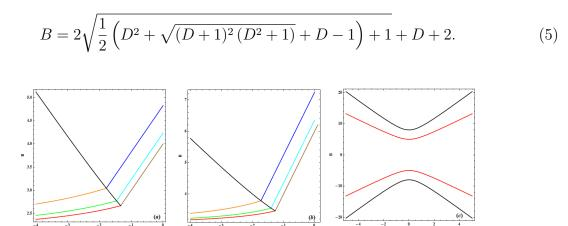


FIG. 3. Ground-state phase diagrams in the D-B plane at fixed value J = 1 and various values of G (from top to bottom G = 1, $G = \frac{1}{2}$, G = 0), plot (a) corresponds the spin 1, plot (b) corresponds the spin $\frac{3}{2}$. Plot (c) corresponds the ground-state phase diagrams in the G-B plane at fixed values J = 1 and D = 1. The entanglement area is between the upper and lower curves for the spin 1. The region between middle curves corresponds the entanglement states, for the spin $\frac{3}{2}$.

The ground state of the system in the non entanglement region (LN = 0) has a wave function corresponding to the state with all spins down $(\Psi_{GS} = | \downarrow \downarrow \downarrow \rangle)$. The first nonzero plateau ground state wave function for the spin 1 for chain sizes N = 2 and N = 3 is defined follow:

$$\Psi_{GS}(N=2) = \frac{1}{\sqrt{2}} (|\downarrow 0\rangle + (\cos(\frac{\pi}{4}) + i\cos(\frac{\pi}{4}))|0\downarrow\rangle)$$
(6)

$$\Psi_{GS}(N=3) = \frac{1}{\sqrt{3}} (|0\downarrow\downarrow\rangle + i|\downarrow 0\downarrow\rangle - |\downarrow\downarrow 0\rangle)$$
(7)

The coefficients for the spin $\frac{3}{2}$ are the same with replacements in the labels of vector of state \downarrow by $-\frac{3}{2}$ and 0 by $-\frac{1}{2}$.

The entanglement values LN as a function of temperature T (from now on $k_B = 1$) at fixed J = 1, DM interaction parameter G = 1 and single-ion anisotropy D = 1 are shown in Fig. 4

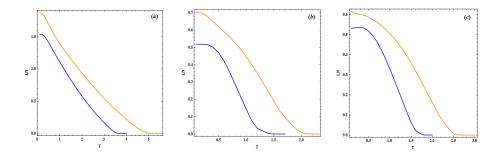


FIG. 4. The upper curves represent the behaviour of entanglement amount LN for the spin $\frac{3}{2}$, and lowest curves show the same for the spin 1. Plots (a), (b), (c) correspond N = 2, N = 3, N = 4, respectively.

The behavior of magnetization and magnetic susceptibility of the chain size N = 2 are presented in Fig. 5. As it was found, the plateau of magnetization and the plateau of logarithmic negativity coincide. For chains of size N = 3 and N = 4, we get the results that are qualitatively similar.

N. A. acknowledges the receipt of the grant No. SCS 21AG-1C006.

T. Nagamiya, K. Yosida, R. Kubo, Antiferromagnetism, Advances in Physics 4 (13) (1955)
 1-112. DOI.org/10.1080/00018735500101154.

 ^[2] I. M. Georgescu, S. Ashhab, and F. Nori, Quantum Simulation, Rev. Mod. Phys. 86, 153 (2014).
 DOI: 10.1103/RevModPhys.86.153.

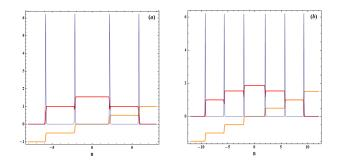


FIG. 5. The logarithmic negativity (red curve), magnetization (orange curve) and magnetic susceptibility (blue curve) for N = 2 as a function of B at J = 1, D = 1, G = 1 and $k_BT = 0.05$. Plots (a) and (b) corresponds spin 1 and $\frac{3}{2}$, respectively.

- [3] S. S. Tandon, S. D. Bunge, N. Patel, E. C. Wang and L. K. Thompson, Self-Assembly of Antiferromagnetically-Coupled Copper(II) Supramolecular Architectures with Diverse Structural Complexities, Molecules 25 (2020) 5549(pp 31). DOI:10.3390/molecules25235549.
- [4] N. M. Bonanno, A. J. Lough, M. T. Lemaire, Atrinuclear nickel(II) cluster containing a ditopic redox active ligand: Structural and magnetic properties, Polyhedron 183 (2020) 114536 (pp 6). DOI:10.1016/j.poly.2020.114536.
- J. F. Berry, F. A. Cotton, C. Y. Liu, T. Lu, C. A. Murillo, B. S. Tsukerblat, D. Villagran, and X. Wang, Modeling Spin Interactions in a Cyclic Trimer and a Cuboidal Co4O4 Core with Co(II) in Tetrahedral and Octahedral Environments, J. Am. Chem. Soc. 127 (13) (2005) 4895–4902. DOI: 10.1021/ja044185b.
- [6] H. Arian Zad, R. Kenna and N. Ananikian, Magnetic and thermodynamic properties of the octanuclear nickel phosphonate-based cage, Physica A 538 (2020) 122841. DOI: 10.1016/j.physa.2019.122841.
- [7] F. Benabdallah, S. Haddadi, H. A. Zad, M. R. Pourkarimi, M. Daoud, N. Ananikian Pairwise quantum criteria and teleportation in a spin square complex, Scientific Reports 12(1) (2022) 1-12, DOI: 10.1038/s41598-022-10248-2.
- [8] M. Wieniak, V. Vedral and C. Brukner, Magnetic susceptibility as a macroscopic entanglement witness, New J. Phys. 7 (2005) 258 (pp 8). DOI: 10.1088/1367-2630/7/1/258.
- [9] G. Vidal, R. F. Werner, A computable measure of entanglement. Phys. Rev. A. 65 (3) (2002) 032314 (pp11). DOI: 10.1103/PhysRevA.65.032314.