Search for the dipole portal of heavy neutral leptons at future colliders

Maksym Ovchynnikov^{*a,b*} Jing-Yu Zhu^{*a,c*}

^cSchool of Physics and Astronomy and Tsung-Dao Lee Institute, Shanghai Jiao Tong University, 800 Dongchuan Rd, Shanghai 200240, China

E-mail: maksym.ovchynnikov@kit.edu,zhujingyu@sjtu.edu.cn

ABSTRACT: In this paper, we study the potential of future colliders to explore the parameter space of heavy neutral leptons (HNLs) through the dipole portal. We consider hadron colliders such as the LHC in the high luminosity phase and FCC-hh, and lepton colliders, such as FCC-ee. We consider various signatures for the HNLs, including the missing energy signature and displaced decays, and discuss the complementarity between the hadron and lepton colliders. We propose new selection rules which may significantly reduce the background events in FCC-ee. In particular, we find that thanks to a much clearer environment, FCC-ee may search for the HNLs with masses up to $\simeq 30$ GeV and proper lifetimes $c\tau_N \gtrsim 1$ cm, which is well beyond the reach of the experiments to be launched in the next decade.

^a Institut für Astroteilchen Physik, Karlsruher Institut für Technologie (KIT), Hermann-von-Helmholtz-Platz 1, 76344 Eggenstein-Leopoldshafen, Germany

^bInstituut-Lorentz for Theoretical Physics, Universiteit Leiden, Niels Bohrweg 2, 2333 CA Leiden, The Netherlands

Contents

1	Intr	oduct	lon	1
2	HN	Ls wit	th dipole coupling at colliders	3
	2.1	Pheno	omenology	4
	2.2	Signat	tures	5
		2.2.1	Hadron colliders	5
		2.2.2	Lepton colliders	6
3	Hadron colliders			8
	3.1	Backg	ground	8
	3.2 Sensitivity			9
4	Lepton colliders			11
	4.1	Backg	grounds	11
	4.2	Sensit	tivity	13
		4.2.1	Selection efficiencies	13
		4.2.2	Number of events and sensitivity curves	14
5	Con	nclusio	ons	16
\mathbf{A}	Eve	nts sel	lection at FCC-ee	21

1 Introduction

The neutrino dipole portal of the heavy neutral lepton (HNL) originates from a sixdimension operator [1]:

$$\mathcal{L}_{\text{dipole}} = \bar{L} (d_{\mathcal{W}} \mathcal{W}^a_{\mu\nu} \tau_a + d_B B_{\mu\nu}) \tilde{H} \sigma^{\mu\nu} N + \text{h.c.} , \qquad (1.1)$$

where L denotes the SM lepton doublet, $\mathcal{W}^a_{\mu\nu}$ and $B_{\mu\nu}$ stand for the $SU(2)_L$ field strength tensor, $\tau_a = \sigma_a/2$ with σ_a being Pauli matrix, $\tilde{H} = i\sigma_2 H^*$ is the conjugate Higgs field, and N is the HNL gauge singlet.¹ After the spontaneous symmetry breaking, we have

$$\mathcal{L}_{\text{dipole}}^{\text{eff}} = \bar{\nu}_{\alpha L} (d_{\alpha} F_{\mu\nu} - d_Z Z_{\mu\nu}) \sigma^{\mu\nu} N + d_W \bar{l}_L W_{\mu\nu} \sigma^{\mu\nu} N + \text{h.c.}, \qquad (1.2)$$

where

$$d_{\alpha} = \frac{v\cos\theta_W}{\sqrt{2}}(d_B + \frac{\tan\theta_W}{2}d_W), \ d_Z = \frac{v\cos\theta_W}{\sqrt{2}}(\frac{d_W}{2} - \tan\theta_W d_B), \ d_W = \frac{v}{2}d_W, \quad (1.3)$$

¹If having two HNLs N_1, N_2 , it may be possible to consider dimension-5 operators that couple N_1, N_2 to the gauge field strength (see, e.g. [2]).

with v being the Higgs vacuum expectation value, the couplings d_Z, d_W vary within the range

$$|d_Z/d_\alpha| \in (0, \cot \theta_W), \quad |d_W/d_\alpha| \in \left(0, \frac{\sqrt{2}}{\sin \theta_W}\right)$$
 (1.4)

and d_{α} stands for the dipole coupling with $\alpha = e, \mu, \tau^2$.

The first works discussing this model were motivated by the MiniBooNE and LSND anomalies [4, 5]. Since then, many studies have been made on the constraints and sensitivities of future experiments to the dipole portal, especially very recently [6-26].

The constraints on the HNLs can be briefly summarized as follows [1, 10]:

- From the viewpoint of outer space, HNL may influence the stellar cooling process as well as the expansion and cooling of the universe. The latter can be scrutinized by analyzing Big Bang Nucleosynthesis and CMB constraints. The above processes are mainly sensitive to m_N with masses below 300 MeV [3].
- One of the efficient production mechanisms of HNLs is the neutrinos up-scattering off electrons or nucleons [1, 10]. Therefore, the dipole portal may be constrained in neutrino or dark matter experiments. Examples include CHARM-II, DONUT, NOMAD, LSND, MiniBooNE, SBND, MicroBooNE, CHARM-II, DONUT, NOMAD, Borexino, Super-Kamiokande, IceCube, SHiP, DUNE, COHERENT, NUCLEUS, Xenon1T, SuperCDMS, etc., see [1, 10, 14]. Because of the limited energy of neutrino sources, these constraints or sensitivities to HNL masses can be at most at a few GeV.
- At the energy frontier, it is feasible to probe the existence of much heavier HNL through the dipole portal. A discussion of the constraints coming from the LEP and the LHC has been made in [1].

The currently unexplored parameter space may be probed in various future experiments. Relatively light HNLs with masses $m_N \leq \mathcal{O}(1 \text{ GeV})$ may be produced by decays of light mesons such as π, K , and in neutrino up-scatterings [1, 10] at neutrino factories. Examples are currently running SND@LHC [27], FASER ν [28] as well as their future upgrades – advSND [29] and FASER2/FASER ν 2 [8], SHiP [30], and DUNE [31]. The plot showing sensitivities of DUNE and FASER2 to HNLs coupled to τ neutrinos is shown in Fig. 1. Another potential probe of the HNL parameter space may come from Belle II [18].

However, the sensitivity of neutrino factories quickly diminishes with the increase of the HNL mass m_N . This is because of the quick decrease of the up-scattering production cross-section with m_N . Therefore, we need other experiments to explore heavier HNLs with small couplings. Future ultrahigh energy neutrino telescope may contribute to the

²Note that it is illustrated in Ref. [3] how to construct UV-complete models which give rise to the operators in Eq. (1.2) at high energy scale Λ . The TeV-scale leptoquark model can make good compromises between large values of d_{α} and small values of active neutrino masses, where the phenomenology of HNL is dominated by the dipole portal instead of the mixing one. In Eq. (1.1), d_{W} and d_{B} can be rewritten as C_{W}/Λ^{2} and C_{B}/Λ^{2} , respectively, where C_{W} and C_{B} are Wilson coefficients dependent on lepton flavor. It is easy to translate the constraint of d_{α} to that of C_{W} and C_{B} from Eq. (1.3). Taking any fixed values of $|d_{Z}/d_{\alpha}|$ and $|d_{W}/d_{\alpha}|$ within the two ranges of Eq.(1.4) directly leads us to $C_{W,B}/\Lambda^{2}$ proportional to d_{α} .

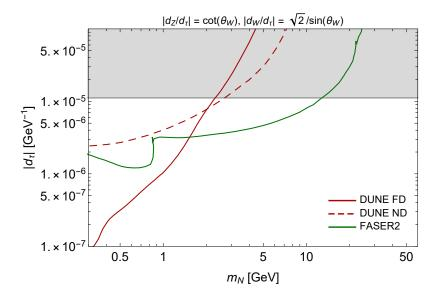


Figure 1. Sensitivity of neutrino factories (such as DUNE [24] and FASER2 [8]) to HNLs with the dipole coupling to τ neutrinos. The bounds from past experiments (shown as gray region) have been obtained from [10].

sensitivities of HNL masses as large as 30 TeV [19]. To probe masses above 1 GeV and small couplings, one may consider various signatures with HNLs at colliders: lepton colliders, such as FCC-ee [32], CEPC [33, 34], the muon collider [35, 36], and hadron colliders – the LHC in its high luminosity phase, FCC-eh [32] and FCC-hh [37].

The sensitivity of CEPC to the HNLs for the particular signature of a photon and missing energy has been obtained in [26]. However, to the best of our knowledge, a systematic study of the potential of the colliders to explore the dipole portal is lacking.

In this work, we analyze how different signatures with HNLs may be used to search for them at the lepton and hadron colliders. The paper is organized as follows: in Sec. 2, we study the phenomenology of HNLs at colliders, including their production and decay, and consider different signatures used to search for these HNLs. We also discuss how the events originating from the dipole coupling may be distinguished from those originating from the HNL mixing with neutrinos. Subsequently, the sensitivities to the dipole portal at hadron and lepton colliders are discussed in Sec. 3 and Sec. 4, respectively. Finally, in Sec. 5, we make conclusions.

2 HNLs with dipole coupling at colliders

In this section, we discuss details on the production and decay of HNLs, and how to search for them at colliders. Below, we marginalize over d_Z , d_W by choosing their maximal possible values (see Eq. (1.4)), namely, $d_Z = \cot(\theta_W) d_\alpha$ and $d_W = \sqrt{2} / \sin(\theta_W) d_\alpha$. We also assume the Dirac nature of HNLs. The analysis for the Majorana HNLs would be similar, except for the twice larger decay length for the fixed coupling and mass (see a discussion in [10]).

Experiment	N_W	N_Z
HL-LHC	$6\cdot 10^{11}$	$1.5\cdot 10^{11}$
FCC-hh	$1.2\cdot 10^{13}$	$9\cdot 10^{12}$
FCC-ee	$5 \cdot 10^8$	$5 \cdot 10^{12}$

Table 1. The numbers of bosons used in the simplified estimates for the HNL number of events in Sec. 2. They are taken from Refs. [32, 38] (for HL-LHC and FCC-ee), or obtained using MadGraph tree-level simulation [39] (for FCC-hh).

2.1 Phenomenology

Production. At colliders, there are two mechanisms of the production of HNLs with masses $m_N \gtrsim 1$ GeV. The first mechanism is direct production:

$$l^+ + l^- \to N + \nu \tag{2.1}$$

at the lepton colliders, and

$$p + p \to N + \nu + X, \quad p + p \to N + l + X$$
 (2.2)

at the hadron colliders. The processes with neutrinos may go via all the possible couplings d_{α}, d_Z, d_W in Eq. (1.2), while the process with the charged lepton is via d_W . The second production mechanism is via decays of W and Z bosons,

$$W \to N + l, \quad Z \to N + \nu,$$
 (2.3)

controlled by d_W and d_Z coupling, respectively. The amounts of these bosons at the LHC, FCC-hh, and the Z-pole mode of FCC-ee are reported in Table 1. In the low-mass limit $m_N \ll m_{W/Z}$, the branching ratios of these decay processes behave as

$$\operatorname{Br}(W \to N+l) \approx \frac{d_W^2 m_W^3}{12\pi\Gamma_W} \approx 6.5 \cdot 10^3 \left(\frac{d_W}{\text{GeV}^{-1}}\right)^2 , \qquad (2.4)$$

$$Br(Z \to N + \nu) \approx \frac{d_Z^2 m_Z^3}{12\pi\Gamma_Z} \approx 8 \cdot 10^3 \left(\frac{d_Z}{GeV^{-1}}\right)^2$$
 (2.5)

For the HNLs with masses below the W/Z mass, the prompt production is suppressed compared to the decay of the heavy bosons. This in particular means that the muon collider, operating at energies much above the Z boson mass, is not as efficient in probing the parameter space of such HNLs as the electron colliders.

Decays. Decays of HNLs in the mass range $m_N \ll m_{W,Z}$ occur mainly via the coupling d_{α} . This is because the decay widths for the processes mediated by $d_{W,Z}$ are suppressed by $m_N^4 G_F^2 \ll 1$. The main decay channel is the 2-body decay $N \to \nu + \gamma$. The corresponding decay width is [1]

$$\Gamma_{N \to \nu \gamma} = \frac{d_{\alpha}^2 m_N^3}{4\pi} \approx \Gamma_{N, \text{tot}}$$
(2.6)

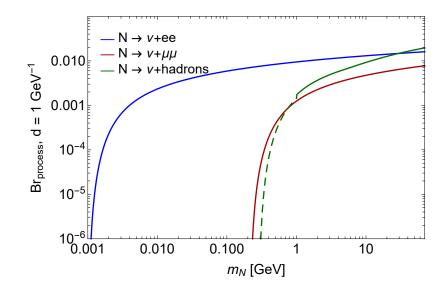


Figure 2. The branching ratios of sub-dominant decays of HNLs: the di-lepton decays $N \rightarrow \nu + l^+ + l^-$, where $l = e, \mu$, and the hadronic decays $N \rightarrow \nu +$ hadrons, approximated by the decay $N \rightarrow \nu + q + \bar{q}$, where q = u, d, s, c, b. Note that below $m_N \simeq \Lambda_{\rm QCD} \sim 1$ GeV, perturbative QCD breaks down, and the corresponding prediction for the hadronic branching ratio becomes invalid.

However, this process does not suit the collider searches that require observing a displaced decay vertex. Instead, sub-dominant decay channels should be considered – the 3-body decays $N \to f + \bar{f} + \nu$, which occur via the virtual photon. In the limit $m_N \gg 2m_f$, the corresponding decay width behaves as [24]

$$\Gamma_{N \to \nu f \bar{f}} \approx \frac{\alpha_{\rm EM} |d_{\alpha}|^2 m_N^3 Q_f^2 N_f}{12\pi^2} \left(\log\left[\frac{m_N^2}{m_f^2}\right] - 3 \right), \tag{2.7}$$

where Q_f is the electric charge of the fermion f, while $N_f = 1$ for leptons or $N_f = 3$ for quarks. The branching ratios of these processes are shown in Fig. 2.

2.2 Signatures

Having discussed the phenomenology of HNLs, we may now consider the signatures at lepton and hadron colliders.

2.2.1 Hadron colliders

Monophoton and missing energy. One of the possible signatures is the event with a monophoton and missing energy, e.g.

$$q + \bar{q} \to N + \bar{\nu}, \quad N \to \nu + \gamma,$$
 (2.8)

with the missing energy carried away by neutrinos. This signature has been analyzed in [1], where the authors utilized ATLAS search [40] performed for the dataset corresponding to the integrated luminosity $\mathcal{L} = 36.1 \text{ fb}^{-1}$. It was shown that with this type of search, it might be possible to probe the couplings higher than $d \gtrsim 10^{-5} \text{ GeV}^{-1}$.

Estimating the sensitivity of the LHC in the high luminosity phase is simple. In the accessible parameter space, the HNLs have microscopic proper lifetimes $c\tau_N \ll 1$ mm, and the probability for the HNL to decay is ≈ 1 . Therefore, the number of events scales as

$$N_{\rm ev} \sim N_{\rm N,prod} \times P_{\rm decay} \times \epsilon_{\rm sel} \propto \mathcal{L} \times d_Z^2,$$
 (2.9)

where $N_{\rm N,prod} \propto \mathcal{L} \times d_Z^2$ is the total number of the produced HNLs, and $\epsilon_{\rm sel}$ is the selection efficiency, which we assume will not affect the scaling of the number of events with the HNL model parameters. Given that the background also scales with \mathcal{L} , the lower bound of the sensitivity in the plane m_N -d changes as $\mathcal{L}^{-1/4}$. For HL-LHC, $\mathcal{L}_{\rm HL} = 3000 \text{ fb}^{-1}$, and therefore it should probe a factor of $(3000/38)^{1/4} \approx 3$ smaller couplings than it was derived in [1] for the old dataset. We show the corresponding bounds in Figs. 5 and 9.

Displaced vertices. HNLs with decay lengths $l_{N,decay} \gtrsim \mathcal{O}(1 \text{ mm})$ and masses $m_N < m_W$ may be searched using displaced vertex (DV) techniques. An example of such a DV scheme is the scheme [41] used at CMS to look for HNLs with the mixing coupling. The scheme utilizes the process chain

$$p + p \to W + X, \quad W \to N + l, \quad N \to l'^+ + l''^- + \nu,$$
 (2.10)

where l, l', l'' are electrons or muons. To discriminate HNLs from backgrounds, it is required to detect the final state leptons l', l'', and the prompt lepton l. These particles must have kinematic properties that satisfy some selection criteria. Examples of such properties are large enough transverse momentum and transverse impact parameters. We will discuss the selection in more detail in Sec. 3.2.

For HNLs with masses $m_N < m_\eta$, additional production channels by decays of mesons open up. In particular, neutral mesons such as π^0/η may promptly decay into an HNL and a neutrino, $\pi^0/\eta \to N + \nu$ [24]. There are two complications with using these channels. First, although $N_{\pi,\eta}/N_{W/Z} \sim 10^7$ [42], the branching ratio of these decays is $\sim 10^{-4}(d_\alpha/\text{GeV}^{-1})$ (compare to (2.5), where the branching ratios are parametrically very large); the resulting amounts of the HNLs from heavy bosons and the mesons are thus similar. Second, there is no clear method of distinguishing the events with feebly-interacting particles from light mesons from SM events; in contrast, the events with decays of W/Z may be distinguished by their specific topology and large transverse momenta of the outgoing leptons. Nevertheless, this production channel may be used by far-forward LHC-based experiments such as FASER or FACET, which are located far enough to eliminate the SM background without imposing any requirement on the events with HNLs.

2.2.2 Lepton colliders

Monophoton and missing energy. Similarly to the hadron colliders, it may be possible to search for the HNLs via the missing energy signature at the lepton colliders. The process of interest is [1]

$$l^+ + l^- \to N + \bar{\nu}, \quad N \to \gamma + \nu$$
 (2.11)

Similarly to the case of the analogical search at the LHC, it may be possible to derive the sensitivity of FCC-ee from the result of the older searches at DELPHI. The upper bound

from LEP on the cross-section of the process $e^+e^- \rightarrow \gamma + \text{inv}$ obtained at the Z pole mode is [43–45] $\sigma_{\text{mono-}\gamma}^{\text{DELPHI}} = 0.1$ pb, where for the energy of the photon and its polar angle it was required $E_{\gamma} > 0.7$ GeV and $|\cos(\theta_{\gamma})| < 0.7$. Given the similar background at FCC-ee and LEP (and in particular that both LEP and FCC-ee are free from pileup), and assuming conservatively the same detector properties of FCC-ee as for LEP, the lower bound of the sensitivity of FCC-ee would be

$$\frac{\sigma_{\text{mono-}\gamma}^{\text{FCC-ee}}}{\sigma_{\text{mono-}\gamma}^{\text{FCC-ee}}} \simeq \left(\frac{\mathcal{L}_{\text{Z-pole}}^{\text{LEP}}}{\mathcal{L}_{\text{Z-pole}}^{\text{FCC-ee}}}\right)^{\frac{1}{4}} = 3.3 \cdot 10^{-2}$$
(2.12)

where $\mathcal{L}_{\text{Z-pole}}^{\text{LEP}} = 0.2 \text{ fb}^{-1} \text{ and } \mathcal{L}_{\text{Z-pole}}^{\text{FCC-ee}} = 150 \cdot 10^3 \text{ fb}^{-1}.$

We show the corresponding sensitivity in Figs. 8 and 9. Note that this simple estimate roughly agrees with the sensitivity of CEPC recently computed in [26].

Let us now discuss how to distinguish leptonic decays of the HNLs with mixing or the dipole couplings. The simplest way would be to check the presence of the leptons of different flavors in the lepton pair: such type of decays is common for the HNLs with the mixing coupling (it occurs via the charged current) [46–48] but is highly suppressed for the HNLs with the dipole coupling. Another way would be to compare the distribution of the lepton pair in invariant mass. For the dipole coupling, the leptons appear via a virtual photon. Therefore, the distribution has the maximum at $m_{inv} = 2m_e$ and quickly drops with the increase of m_{inv} . In contrast, for the mixing coupling, the mediator is a heavy W/Z, the corresponding propagator is a constant, and the distribution is rather flat in the range $0 < m_{inv} < m_N$, see Fig. 3.

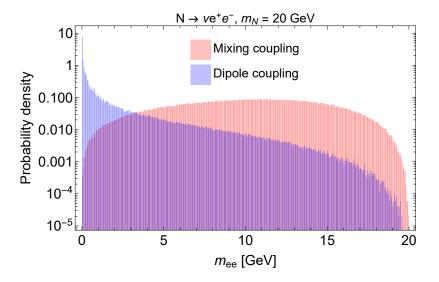


Figure 3. The distribution of the electron-positron pair from the HNL decay $N \to \nu e^+ e^-$ in the invariant mass $m_{ee} = \sqrt{(p_{e^+} + p_{e^-})^2}$, assuming the mixing (the red histogram) or the dipole (the blue histogram) coupling of the HNL to the SM particles.

Displaced decays Another way to search for HNLs may be to look for the displaced decays. Unlike the LHC, lepton colliders have a much cleaner background; in particular,

no pile-up events [49, 50]. Therefore, it may be much simpler to distinguish a hypothetical SM background and the signal from decaying HNLs. In particular, instead of searching for the events with prompt leptons, one may consider only the events with the displaced vertex – the Z boson decays

$$e^+ + e^- \to Z, \quad Z \to N + \nu, \quad N \to l^+ + l^- + \nu$$
 (2.13)

To summarize, we conclude that there is a complementarity between the mentioned signatures at colliders and the non-collider experiments. While the latter would probe mainly d_{α} , the former may explore the couplings d_Z, d_W . The displaced vertex signatures may contribute to the sensitivity only if $d_{Z,W} \neq 0$, since these couplings determine the production of the HNLs. In contrast, the missing energy signature may still provide the sensitivity, given that the HNL production, in this case, is also controlled by d_{α} .

In addition, we should stress another complementarity – between the lepton colliders may mainly probe the d_Z coupling, the hadronic colliders suit better for probing d_W .

Similar to the hadron colliders case, HNLs may be additionally produced by decays of light mesons. However, such events would typically have a large multiplicity and do not have peculiar kinematic features which simplifies their distinguishing from the SM events. Therefore, further, we concentrate only on the production from Z bosons.

3 Hadron colliders

3.1 Background

In [41], the search for HNLs with the mixing coupling has been performed using the statistics accumulated during 2016-2018, corresponding to the integrated luminosity 138 fb⁻¹ at CMS. The results of this search may be extrapolated to the high-luminosity LHC, with the corresponding scaling of the SM background.

To reduce backgrounds, the following selection cuts have been imposed:

- One prompt lepton l_1 and two displaced leptons $l_{2,3}$ within the pseudorapidity range $|\eta| < 2.5$.
- Prompt electron (muon): $p_T > 30 32$ (25) GeV, transverse impact parameter $|d_0| < 0.05$ cm and longitudinal impact parameter $|d_z| < 0.1$ cm.
- Displaced electrons (muons): $p_T > 7$ (5) GeV, $|d_0| > 0.01$ cm, $|d_z| < 10$ cm. The total transverse momentum of the two displaced leptons should be $p_{T,23} > 15$ GeV.
- The invariant mass of 3 leptons should be within 50 GeV $\langle \sqrt{s_{123}} \rangle \langle 80$ GeV; the invariant mass of the displaced leptons $\sqrt{s_{23}}$ should not be close to the invariant mass of the SM resonances (such as ω , ϕ , J/ψ ,...).
- Angular constraints: the angle between the HNL direction (assumed to be given by the vector from the primary vertex to the secondary vertex) and the direction given by the total momentum of l_2, p_3 is $\cos(\theta_{SV,23}) > 0.99$; the azimuthal separation

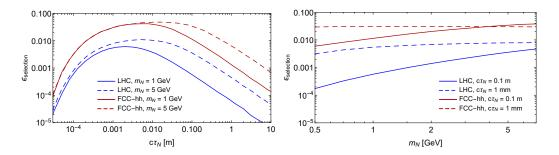


Figure 4. Selection efficiencies for the events with decaying HNLs at CMS@LHC and at FCC-hh, assuming the same experimental setup as at CMS@LHC. Left panel: as a function of the HNL decay length for several choices of its mass. Right panel: as a function of the HNL mass.

between the prompt and each of the displaced leptons should be $|\Delta \phi(l_1, l_{2/3})| > 1$; the angular separation between $l_{2,3}$ should be $\Delta R(l_2, l_3) = \sqrt{\Delta \eta_{23}^2 + \Delta \phi_{23}^2} < 1$.

- Maximal displacement constraints: displaced vertex within the tracker, i.e., the transverse distance $\Delta_{2D} < 0.5$ m and the longitudinal distance $\Delta_{||} < 3$ m.

The reconstruction efficiency for the prompt leptons is $\simeq 90\%$. The reconstruction efficiency for displaced leptons depends on the lepton type, its relative isolation, and the displacement. In particular, for the displacement 10 (25) cm, depending on the relative isolation, the efficiency for the electron reconstruction varies in the limits from 20%-40% to 60%-80% (15%-20% to 50%-60%). In contrast, for the muons with the displacement 10 (50) cm, the numbers change from 85%-90% to 95% (40%-50% to 80%).

Backgrounds for this selection set may come from the events with misidentified hadrons, muons from pion or kaon decays, and leptons coming from decays of heavy flavor hadrons. For the luminosity corresponding to the data set collected at CMS in 2016-2018, the total number of predicted background events is $\simeq 100 - 200$. The collected data agreed with the theoretical background prediction, which was used to impose the exclusion bound on the parameter space of the HNLs with the mixing coupling.

3.2 Sensitivity

Let us estimate the sensitivity of this scheme to the HNLs with the dipole coupling. We will consider the LHC in its high luminosity phase (HL-LHC) and FCC-hh, assuming for the latter the same search scheme as for the LHC. The parameters of these two detectors are summarized in Table 2. Due to larger energies, the background at the FCC-hh may

Detector	$ \eta $	$R \times L$
CMS@LHC	< 2.5	$0.5~\mathrm{m}\times3~\mathrm{m}$
FCC-hh	< 4	$1.6 \text{ m} \times 5 \text{ m}$

Table 2. Parameters of the trackers at CMS@LHC and the FCC-hh reference design detector: pseudorapidity coverage, transverse and longitudinal size. The values are taken from [51] and [37].

qualitatively change. Therefore, we will present the sensitivity of the FCC-hh in the form of iso-contours.

We start with evaluating the selection efficiency for the signal. We define it as

$$\epsilon_{\text{selection}} \equiv \frac{\sum_{l=e,\mu} \operatorname{Br}(N \to \nu l^+ l^-) \times \epsilon_{\text{sel}}^{ll}}{\sum_{l=e,\mu} \operatorname{Br}(N \to \nu l^+ l^-)},$$
(3.1)

where ϵ_{sel}^{ll} is the selection efficiency for the decay into a lepton pair l^+l^- . For simplicity, we perform a pure MC simulation, where the kinematics reconstruction effects are not considered. For the LHC, we approximate the displaced leptons reconstruction efficiency by a linear function of the transverse displacement, adopting conservatively the lowest values reported in [41] for the interpolation points. As a cross-check of the calculations, we have reproduced the sensitivity to HNLs with the mixing coupling reported in [41] within a factor of 1.5, which is appropriate given the simplicity of the simulation. For the FCChh, we assume unit displaced leptons reconstruction efficiency, motivated by a possible development of technologies at the time of the construction of FCC-hh. Compared to the CMS@LHC case, we also change the pseudorapidity/displacement cuts due to the changed tracker size (see Table 2), leaving the other cuts unchanged.

The mass and lifetime dependence of $\epsilon_{\text{selection}}$ for the HNLs with the dipole coupling case is shown in Fig. 4. From the figure, we see that for HNLs with mass $m_N \leq 10$ GeV, $\epsilon_{\text{selection}}$ does not exceed $\simeq 10^{-2}$ at the LHC. The corresponding values at the FCC-hh are at least one order of magnitude larger. This is a combined effect of the larger tracker volume and the unit displaced leptons reconstruction efficiency. For the fixed decay length, the efficiency increases with the HNL mass. The reason is an increase of the p_T of the produced leptons relative to the direction of the incoming HNL, and hence the transverse impact parameter.

The number of events is given by

$$N_{\text{events}} = N_W \times \text{Br}(W \to N+l) \times \sum_{l=e,\mu} \text{Br}(N \to \nu l^+ l^-) \times \epsilon_{\text{selection}}$$
(3.2)

The behavior of the number of events with the coupling for the fixed mass is shown in Fig. 5. The number of events at the FCC-hh is a factor of a few hundred larger than at the LHC. This increase is due to the larger selection efficiency and a gain in the luminosity and W boson production cross-section.

The sensitivities of the searches for the displaced vertices at the HL-LHC and FCC-hh assuming the coupling of the HNLs to the electron flavor are shown in Fig. 5. Although the sensitivity of the LHC is completely within the sensitivity of DUNE, it may still be a useful probe of the dipole portal, since it probes not only the d_{α} coupling, but also the coupling to W bosons, and hence the LHC is complementary to other probes.

In the same figure, we also show the projected limits for the parameter space that may be probed by the mono γ searches (remind Sec. 2.2.1). Because of a huge background, this search cannot explore unconstrained HNL couplings.

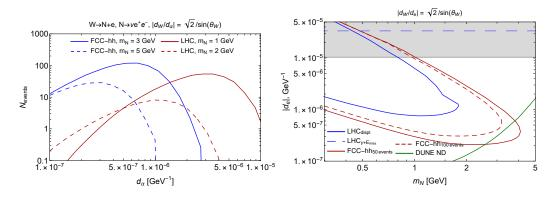


Figure 5. Left panel: the behavior of the number of events for HNLs with different masses as a function of the dipole coupling d_{α} . Right panel: the potential of the hadron colliders – high luminosity LHC and FCC-hh – to probe the HNL parameter space. For the LHC case, we show the sensitivities coming from two signatures (Sec. 2.2.1): the dilepton displaced vertex searches, for which we report the 90% CL limit, as well as the projected sensitivity from the searches for the events with mono γ and missing energy at ATLAS. In the case of the FCC-hh, we show the iso-contours corresponding to 50 and 100 events.

4 Lepton colliders

4.1 Backgrounds

Lepton colliders are free from pileup and have a low beam-induced background. Therefore, for the given process with an HNL,

$$e^+ + e^- \to Z \to N + \nu \to Y + \bar{Y} + \nu, \tag{4.1}$$

where Y, \overline{Y} denote visible HNL decay products, the only possible background comes from single events of e^+, e^- collisions. The latter includes Z boson decays

$$e^+ + e^- \to Z \to f + \bar{f} \to Y + \bar{Y} + \text{inv},$$

$$(4.2)$$

where $f = l = e, \mu, \tau$ or q = u, d, s, c, b, and prompt 4-fermion production

$$e^+ + e^- \to f + \bar{f}' + f'' + \bar{f}''' \to Y + \bar{Y} + \text{inv},$$
 (4.3)

see Fig. 6.

By "inv", we denote the particles that leave the detector invisibly; examples include neutrinos or the particles that have not been detected due to the inefficiency of the detector.

In [52], a preliminary background analysis for FCC-ee has been performed for the minimal HNL model with the mixing coupling. For the particular decay process $N \rightarrow e^+ + e^- + \nu$, backgrounds from the decays of Z bosons have been considered. The simulation started by generating events in MadGraph [39], followed by Pythia8 [53] for the hadronization and DELPHES [54] for the simulation of the detector response. The background reduction has been studied using pre-selection cuts, i.e. without requiring the candidates Y, \bar{Y} to form a good vertex. The selection started from the requirement to

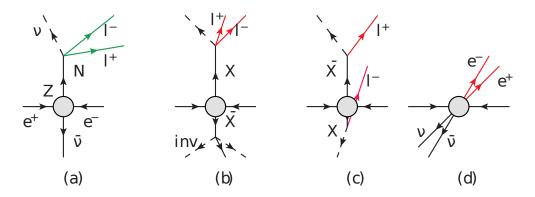


Figure 6. Events at lepton colliders. An event (4.1) with an HNL decaying into a pair of charged leptons l^+, l^- (the diagram (a)), and possible background processes to it: decays $Z \to X\bar{X} \to l^+ + l^- + inv$ (the diagrams (b), (c)), as well as 4-fermion process $e^+e^- \to l^+l^- + \nu + \bar{\nu}$.

have the visible final state consisting solely of a pair of e^+ , e^- particles. Then, the event was required to have non-zero missing momentum $\not p = |\mathbf{p}_{\mathbf{e}^+} + \mathbf{p}_{\mathbf{e}^-}| > 10$ GeV, to account for finite momentum reconstruction resolution and remove a huge fraction of background from decays $Z \to ee$. Then, the cut on the transverse impact parameter, the minimal distance $|d_0| > 0.5$ mm from the track helical trajectory to the beamline, has been applied to both e^+ and e^- . This selection allowed reducing backgrounds from promptly produced e^+, e^- .

In total, the pre-selection reduced backgrounds down to $\sim 10^5$ - mostly coming from

$$Z \to \tau + \bar{\tau} \to e^+ + e^- + \text{inv} \tag{4.4}$$

Therefore, an additional selection is needed to remove the background. In addition, the impact parameter cut harms the sensitivity to short-lived HNLs, being in particular much more restrictive than the requirement for the vertex displacement $r_{\text{displ}} > 400 \ \mu\text{m}$ used in [52] to demonstrate the potential of FCC-ee to explore the parameter space of the HNLs with the mixing coupling (see also Fig. 7).

An examination of the kinematics for the process (4.4) and the signal (remind Sec. 2.1) suggests that the amount of the remaining background events may be significantly reduced if imposing the cut on the angle between two electrons from above and their energies from below, see Appendix A. To study this question, we have performed a toy MC simulation of the process (4.4) and the events with HNLs in Mathematica. We have found that the cut

$$\cos(\theta_{ee}) > -0.5, \quad E_{e^+} > 2 \text{ GeV}, \quad E_{e^-} > 2 \text{ GeV}$$

$$(4.5)$$

leaves no background events even before imposing the $|d_0|$ cut while keeping a large signal selection efficiency independent of the lifetime of the HNL. Apart from this selection, the background may also be reduced by requiring the electron-positron pair to form a good vertex (e.g., a small distance of the closest approach between their tracks). It may suggest that the $|d_0|$ cut can be relaxed to allow for probing short-lived HNLs, as the selection (4.5) should also work properly for the other Z decays. A detailed simulation including the detector response is required to examine this question further, which is left for future work.

However, the cuts (4.5) are not efficient in the case of the 4-fermion production processes (4.3). To examine this question, we have simulated the purely leptonic process

$$e^+ + e^- \to e^+ + e^- + \nu + \bar{\nu}$$
 (4.6)

in MadGraph. The total cross section of this process requiring $p_{T,l,\nu} > 0.1$ GeV has been found at the level of $\sigma_{ee \to ee\nu\nu} \approx 1.7$ pb, which results in $N_Z \cdot \frac{\sigma_{ee \to ee\nu\nu}}{\sigma_{ee \to Z}} \approx 2 \cdot 10^8$ of such events during the Z-pole mode timeline. The e^+ , e^- pair typically originates from the same vertex and hence may be as collimated as the signal, while neutrinos carry away missing momentum.

However, the 4-fermion process is prompt. Unlike the background coming from the decays of Z, the produced e^+ , e^- pair has zero displacement from the collision point. To reduce this background to zero, one may additionally require non-zero displacement of the vertex formed by the e^+ , e^- pair. The exact cut depends on the spatial resolution of the tracker. We will exploit two different choices for the displacement cut:

$$r_{\rm displ} > 0.4 \text{ mm}, \text{ or } r_{\rm displ} > 0.1 \text{ mm}$$
 (4.7)

The cuts considered in [52] and the pre-selection we propose in this work are summarized in Table 3.

	Selection cuts
Ref. [52]	Only e^+, e^- in an event, $p > 10 \text{ GeV}$
$\begin{bmatrix} \text{ner.} \\ \end{bmatrix}$	$ d_0 > 0.5 \mathrm{mm}$
	Only l^+, l^- in an event, $p > 10 \text{ GeV}$
This work	$\cos(\theta_{ll}) > -0.5, \ E_{l^+}, E_{l^-} > 2 \ \text{GeV}$
	$r_{\rm displ} > 0.4~{\rm mm}, {\rm or}~r_{\rm displ} > 0.1~{\rm mm}$

Table 3. Summary of the selection cuts required to remove the background for different HNL decay processes, as imposed in [52] and considered in this work. Here, d_0 denotes the transverse impact parameter of any of the two tracks, $\not p = |\sum \mathbf{p}_{\text{reconstructed}}|$ corresponds to the missing momentum in an event, θ_{ab} is the angle between the two particles a, b, and r_{displ} is the vertex displacement from the collision point.

4.2 Sensitivity

4.2.1 Selection efficiencies

The signal efficiency for the selection criteria from Table 3 for various HNL masses and decay lengths, considering both the mixing and dipole couplings, is shown in Fig. 7.

Let us first consider the cuts set from [52]. We reproduce the values of the efficiencies reported for particular masses and lifetimes of HNLs with the mixing coupling in Table 3 of this paper. The figures show that the cuts' impact depends significantly on the HNL mass and lifetime. The efficiency, being ≈ 1 for $l_{\text{decay}} \gg 0.5$ mm independently on the

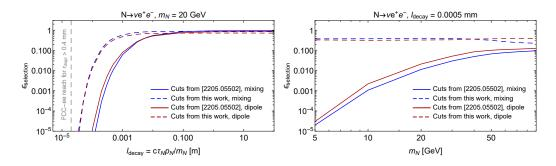


Figure 7. Selection efficiency for the process $N \to e^+e^-\nu$ (for both the mixing and dipole couplings) based on the cuts from Table 3: the ones considered in [52] (the blue lines), and the ones discussed in this work (the red lines), assuming the minimal displacement $l_{\text{displ}} > 0.4$ mm. The left panel: as a function of the HNL decay length $l_{\text{N,decay}} = c\tau_N p_N/m_N$ for the fixed HNL mass $m_N = 30$ GeV. The vertical dashed gray line denotes the minimal decay length of the HNL with the mixing coupling to which FCC-ee may be sensitive if requiring only the displacement $r_{\text{displ}} > 0.4$ mm (from [52]). The right panel: as a function of the HNL mass for the fixed HNL decay length $l_{\text{N,decay}} = 0.5$ mm.

HNL mass, starts dropping at $l_{\text{decay}} \simeq 1$ cm. For the given decay length, the decrease of ϵ is larger for smaller HNL masses. The reason is that the impact parameter (and hence the efficiency) of the decay products is higher if they gain large p_T relatively to the direction of the HNL, and the magnitude of p_T is controlled by the HNL mass. The efficiency for the dipole coupling case has similar behavior. However, the impact of efficiency however is less severe. Indeed, because of the kinematics of the decay process $N \to l^+ l^- \nu$ (remind Sec. 2.1), in the dipole case, the leptons typically gain smaller energies and than in the mixing case. Due to this feature, their deflection relative to the HNL is larger, which results in a larger IP on average.

For the cuts set proposed in this paper, the situation is different. The decrease at small lifetimes is obviously less significant. As for the m_N behavior, the efficiency slightly drops once mass increases because of an increase of the mean angle between leptons with m_N . In particular, for heavy HNLs with $m_N \simeq m_Z$ a sizable fraction of events may have $\cos(\theta) < -0.5$. This effect is more significant for HNLs with mixing because of the process's kinematics. On the other hand, since leptons produced via the dipole coupling are less energetic, the efficiency is lower at low HNL masses because of the E_l cut.

4.2.2 Number of events and sensitivity curves

Let us now estimate the sensitivity of FCC-ee to HNLs. We will consider the reference Innovative Detector for Electron–positron Accelerators (IDEA), which is a cylinder having the radius r = 4.5 m and longitudinal size L = 11 m [52]. The other reference detector, CLD, has very similar specifications, and therefore the sensitivity would be completely similar.

The expected number of events with decays of HNLs at IDEA@FCC-ee is

$$N_{\text{events}} = 2 \cdot N_Z \cdot \text{Br}_{Z \to N+\nu} \times \sum_{l=e,\mu} \text{Br}_{N \to l^+ l^- \nu} \times \epsilon_{\text{sel}}^{(l)}, \tag{4.8}$$

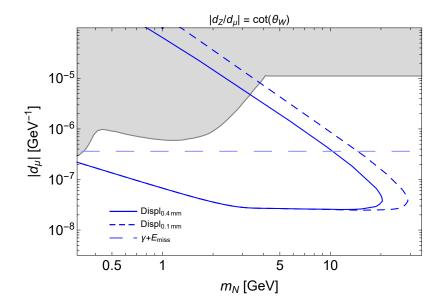


Figure 8. The potential of FCC-ee to probe the parameter space of the HNLs with the dipole coupling, see Sec. 2.2.2. The solid and short-dashed dark blue lines show the 90% CL sensitivity corresponding to the displaced decay signature, assuming the event selection considered in this paper (see Sec. 4.1 and Table 3). The long-dashed lighter blue line denotes the sensitivity corresponding to the γ +missing energy signature.

where $\epsilon_{\text{sel}} = \epsilon_{\text{sel}}(m_N, d_\alpha)$ is the fraction of events with HNLs decaying inside the decay volume and that satisfy the selection cuts from Table 3. In the limit when $l_{\text{decay},N} \gg \mathcal{O}(1 \text{ mm})$, the displacement selection has unit efficiency, and ϵ_{sel} becomes decay lengthindependent:

$$\epsilon_{\rm sel} \approx \frac{\epsilon(m_N)}{\pi} \int_0^{\pi} d\theta \left(\exp\left[-\frac{l_{\rm min}}{l_{\rm decay,N}} \right] - \exp\left[-\frac{l_{\rm max}(\theta)}{l_{\rm decay,N}} \right] \right), \tag{4.9}$$

where the integration is performed over all directions of the cylindrical decay volume of IDEA.

The sensitivity of the FCC-ee to the HNLs with the dipole coupling is shown in Fig. 8, where we also include the sensitivity of the missing energy search (remind Sec. 2.2.2). To fix the excluded parameter space, we assume $d_{\alpha} = d_{\mu}$. We stress however that the sensitivity of the FCC-ee is flavor-universal since both the production and decay of the HNL are flavor-agnostic.

From the figure, we conclude that depending on the displacement cut, with the displaced decay searches FCC-ee may probe the HNLs with masses up to $m_N = 30$ GeV. The upper bound of the sensitivity is caused by the HNL decay vertex displacement selection. The shape of the lower bound is changing: below $m_N \simeq 3$ GeV it gets smoothly improved, while at larger masses it becomes plateau. The reason is that at small masses, the HNL decay length at the lower bound is $l_{\rm N,decay} \gg 1$ m, and therefore the decay probability scales as $P_{\rm decay} \approx l_{\rm N,decay}/l_{\rm fid} \propto m_N^{-4}$, where the scaling comes from the behavior of the

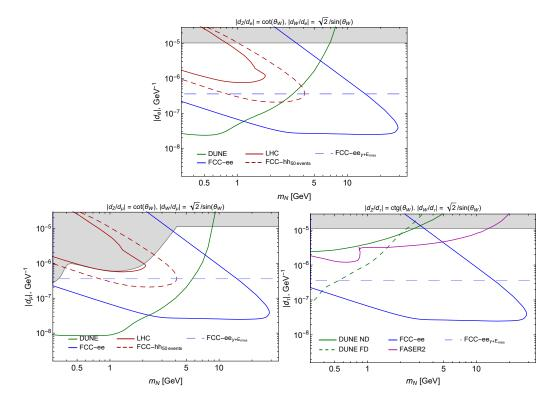


Figure 9. Potential of colliders – FCC-ee, LHC in the high luminosity phase, and FCC-hh – to explore the parameter space of HNLs with the dipole coupling. For the LHC, we report the 90% CL sensitivity based on the search scheme and backgrounds from [41] (see Sec. 3.2). For FCC-hh, we assume the same search scheme as for the LHC and show the iso-contour corresponding to 50 events. For FCC-ee, we report the 90% CL sensitivity assuming that the background is absent (see the corresponding discussion in Sec. 4.1).

HNL decay width (2.6) and the γ factor. At large masses, the HNL decay length becomes small enough such that HNLs have a unit probability of decaying inside the detector. The lower bound in this case is determined by the condition $N_{\rm N,prod} \times \epsilon_{\rm sel} > 2.3$, which is almost mass-independent in the mass range of interest.

The missing energy search is complementary compared to the displaced decays. Namely, it cannot probe as small couplings as probed by the displaced decay search because of significant background. However, it may explore higher HNL masses, since there is no displacement cut.

5 Conclusions

In this paper, we have analyzed the potential of hadron and lepton colliders to probe the parameter space of HNLs with the dipole coupling.

We have first discussed the phenomenology of HNLs – including their production, decays, and possible signatures – at the LHC, FCC-hh, and FCC-ee (Sec. 2.1). We have also commented on how to distinguish decays of HNLs with mixing and dipole couplings. Thanks to the different working modes of the lepton and hadron colliders, they complement

each other in exploring the parameter space of HNLs: the hadron colliders may probe the coupling of HNLs to W bosons, while the lepton colliders are more efficient in probing the coupling to Z bosons. In addition, because of the production channels of HNLs, from decays of W, Z bosons, as well as due to the small distance from the production point to the decay volume, the colliders may probe the parameter space in the mass range inaccessible to neutrino factories such as DUNE and FASER2.

Then, we have considered the hadron colliders (Sec. 3), utilizing the search for displaced vertices with dileptons at CMS as well as the missing energy searches at ATLAS. We have derived the sensitivity of the LHC in the high luminosity phase and estimated the potential of FCC-hh (Fig. 5). A detailed background study for the FCC-hh case is required, which however goes beyond the scope of this paper.

Next, we have considered the lepton colliders, see Sec. 4, concentrating on FCC-ee. We have first made a simplified background analysis demonstrating that the HNL decay signal can be promisingly distinguished from the background (Sec. 4.1), where we proposed new selection rules using kinematic properties. These findings will need to be checked with full-scale simulation in the future. Depending on the model parameters and given the ideal zero background, it may be possible to probe the HNL masses up to $m_N \simeq 30$ GeV, see Fig. 8.

The final plot combining the sensitivities of lepton and hadron colliders is shown in Fig. 9, where we marginalize over the couplings to Z, W assuming their maximal possible values. From the figures, we conclude that FCC-ee may explore the HNL masses up to $m_N \simeq 30$ GeV, while the exploration potential of the hadron colliders is limited by $m_N \simeq 3$ GeV. This is due to the different background environments of these colliders: FCC-ee is free from pileup events, and therefore background is much cleaner, which allows for softer selection which keeps high efficiency for events with HNLs and simultaneously efficiently reduces the yield of the pure SM events.

Acknowledgements

We thank Juliette Alimena, Suchita Kulkarni, and Rebeca Gonzalez Suarez for discussing the background estimates at FCC-ee performed in [52], and Lesya Shchutska for discussing the backgrounds at the LHC. This project has received support from the European Union's Horizon 2020 research and innovation program under the Marie Sklodowska-Curie grant agreement No. 860881-HIDDeN. Jing-yu Zhu is grateful for the support from the China and Germany Postdoctoral Exchange Program from the Office of China Postdoctoral Council and the Helmholtz Centre under Grant No. 2020031 and by the National Natural Science Foundation of China under Grant No. 11835005 and 11947227.

References

- G. Magill, R. Plestid, M. Pospelov and Y.-D. Tsai, Dipole Portal to Heavy Neutral Leptons, Phys. Rev. D 98 (2018) 115015 [1803.03262].
- [2] D. Barducci, E. Bertuzzo, M. Taoso and C. Toni, Probing right-handed neutrinos dipole operators, 2209.13469.

- [3] V. Brdar, A. Greljo, J. Kopp and T. Opferkuch, The Neutrino Magnetic Moment Portal: Cosmology, Astrophysics, and Direct Detection, JCAP 01 (2021) 039 [2007.15563].
- [4] S.N. Gninenko, The MiniBooNE anomaly and heavy neutrino decay, Phys. Rev. Lett. 103 (2009) 241802 [0902.3802].
- [5] S.N. Gninenko, A resolution of puzzles from the LSND, KARMEN, and MiniBooNE experiments, Phys. Rev. D 83 (2011) 015015 [1009.5536].
- [6] I.M. Shoemaker, Y.-D. Tsai and J. Wyenberg, Active-to-sterile neutrino dipole portal and the XENON1T excess, Phys. Rev. D 104 (2021) 115026 [2007.05513].
- [7] R. Plestid, Luminous solar neutrinos I: Dipole portals, Phys. Rev. D 104 (2021) 075027
 [2010.04193].
- [8] K. Jodłowski and S. Trojanowski, Neutrino beam-dump experiment with FASER at the LHC, JHEP 05 (2021) 191 [2011.04751].
- [9] M. Atkinson, P. Coloma, I. Martinez-Soler, N. Rocco and I.M. Shoemaker, Heavy neutrino searches through double-bang events at Super-Kamiokande, DUNE, and Hyper-Kamiokande, JHEP 04 (2022) 174 [2105.09357].
- [10] T. Schwetz, A. Zhou and J.-Y. Zhu, Constraining active-sterile neutrino transition magnetic moments at DUNE near and far detectors, JHEP 21 (2020) 200 [2105.09699].
- [11] A. Dasgupta, S.K. Kang and J.E. Kim, Probing neutrino dipole portal at COHERENT experiment, JHEP 11 (2021) 120 [2108.12998].
- [12] A. Ismail, S. Jana and R.M. Abraham, Neutrino up-scattering via the dipole portal at forward LHC detectors, Phys. Rev. D 105 (2022) 055008 [2109.05032].
- [13] O.G. Miranda, D.K. Papoulias, O. Sanders, M. Tórtola and J.W.F. Valle, Low-energy probes of sterile neutrino transition magnetic moments, JHEP 12 (2021) 191 [2109.09545].
- [14] P.D. Bolton, F.F. Deppisch, K. Fridell, J. Harz, C. Hati and S. Kulkarni, Probing active-sterile neutrino transition magnetic moments with photon emission from CEvNS, Phys. Rev. D 106 (2022) 035036 [2110.02233].
- [15] C.A. Argüelles, N. Foppiani and M. Hostert, *Heavy neutral leptons below the kaon mass at hodoscopic neutrino detectors*, *Phys. Rev. D* 105 (2022) 095006 [2109.03831].
- [16] V. Mathur, I.M. Shoemaker and Z. Tabrizi, Using DUNE to shed light on the electromagnetic properties of neutrinos, JHEP 10 (2022) 041 [2111.14884].
- [17] Y.-F. Li and S.-y. Xia, Probing neutrino magnetic moments and the Xenon1T excess with coherent elastic solar neutrino scattering, Phys. Rev. D 106 (2022) 095022 [2203.16525].
- [18] Y. Zhang, M. Song, R. Ding and L. Chen, Neutrino dipole portal at electron colliders, Phys. Lett. B 829 (2022) 137116 [2204.07802].
- [19] G.-y. Huang, S. Jana, M. Lindner and W. Rodejohann, Probing Heavy Sterile Neutrinos at Ultrahigh Energy Neutrino Telescopes via the Dipole Portal, 2204.10347.
- [20] R.A. Gustafson, R. Plestid and I.M. Shoemaker, Neutrino portals, terrestrial upscattering, and atmospheric neutrinos, Phys. Rev. D 106 (2022) 095037 [2205.02234].
- [21] N.W. Kamp, M. Hostert, A. Schneider, S. Vergani, C.A. Argüelles, J.M. Conrad et al., Dipole-Coupled Neutrissimo Explanations of the MiniBooNE Excess Including Constraints from MINERvA Data, 2206.07100.

- [22] A.M. Abdullahi, J. Hoefken Zink, M. Hostert, D. Massaro and S. Pascoli, DarkNews: a Python-based event generator for heavy neutral lepton production in neutrino-nucleus scattering, 2207.04137.
- [23] F. Delgado, L. Duarte, J. Jones-Perez, C. Manrique-Chavil and S. Peña, Assessment of the dimension-5 seesaw portal and impact of exotic Higgs decays on non-pointing photon searches, JHEP 09 (2022) 079 [2205.13550].
- [24] M. Ovchynnikov, T. Schwetz and J.-Y. Zhu, Dipole portal and neutrinophilic scalars at DUNE revisited: the importance of the high-energy neutrino tail, 2210.13141.
- [25] A.M. Abdullahi et al., The Present and Future Status of Heavy Neutral Leptons, in 2022 Snowmass Summer Study, 3, 2022 [2203.08039].
- [26] Y. Zhang and W. Liu, Probing active-sterile neutrino transition magnetic moments at LEP and CEPC, 2301.06050.
- [27] SND@LHC collaboration, SND@LHC: The Scattering and Neutrino Detector at the LHC, 2210.02784.
- [28] FASER collaboration, Technical Proposal: FASERnu, 2001.03073.
- [29] J.L. Feng et al., The Forward Physics Facility at the High-Luminosity LHC, 2203.05090.
- [30] SHIP collaboration, A facility to Search for Hidden Particles (SHiP) at the CERN SPS, 1504.04956.
- [31] DUNE collaboration, Deep Underground Neutrino Experiment (DUNE), Far Detector Technical Design Report, Volume I Introduction to DUNE, JINST 15 (2020) T08008
 [2002.02967].
- [32] FCC collaboration, FCC Physics Opportunities: Future Circular Collider Conceptual Design Report Volume 1, Eur. Phys. J. C 79 (2019) 474.
- [33] CEPC STUDY GROUP collaboration, CEPC Conceptual Design Report: Volume 1 Accelerator, 1809.00285.
- [34] CEPC STUDY GROUP collaboration, CEPC Conceptual Design Report: Volume 2 Physics & Detector, 1811.10545.
- [35] C. Aime et al., Muon Collider Physics Summary, 2203.07256.
- [36] K.M. Black et al., Muon Collider Forum Report, 2209.01318.
- [37] FCC collaboration, FCC-hh: The Hadron Collider: Future Circular Collider Conceptual Design Report Volume 3, Eur. Phys. J. ST 228 (2019) 755.
- [38] ATLAS collaboration, Measurement of W^{\pm} and Z-boson production cross sections in pp collisions at $\sqrt{s} = 13$ TeV with the ATLAS detector, Phys. Lett. B **759** (2016) 601 [1603.09222].
- [39] J. Alwall, R. Frederix, S. Frixione, V. Hirschi, F. Maltoni, O. Mattelaer et al., The automated computation of tree-level and next-to-leading order differential cross sections, and their matching to parton shower simulations, JHEP 07 (2014) 079 [1405.0301].
- [40] ATLAS collaboration, Search for dark matter at $\sqrt{s} = 13$ TeV in final states containing an energetic photon and large missing transverse momentum with the ATLAS detector, Eur. Phys. J. C 77 (2017) 393 [1704.03848].

- [41] CMS collaboration, Search for long-lived heavy neutral leptons with displaced vertices in proton-proton collisions at $\sqrt{s} = 13$ TeV, JHEP **07** (2022) 081 [2201.05578].
- [42] F. Kling and S. Trojanowski, Forward experiment sensitivity estimator for the LHC and future hadron colliders, Phys. Rev. D 104 (2021) 035012 [2105.07077].
- [43] L3 collaboration, Search for anomalous production of single photon events in e+ eannihilations at the Z resonance, Phys. Lett. B 297 (1992) 469.
- [44] OPAL collaboration, Measurement of single photon production in e+ e- collisions near the Z0 resonance, Z. Phys. C 65 (1995) 47.
- [45] DELPHI collaboration, Search for new phenomena using single photon events in the DELPHI detector at LEP, Z. Phys. C 74 (1997) 577.
- [46] K. Bondarenko, A. Boyarsky, D. Gorbunov and O. Ruchayskiy, *Phenomenology of GeV-scale Heavy Neutral Leptons*, JHEP 11 (2018) 032 [1805.08567].
- [47] J.-N. Ding, Q. Qin and F.-S. Yu, *Heavy neutrino searches at future Z-factories*, *Eur. Phys. J. C* **79** (2019) 766 [1903.02570].
- [48] Y.-F. Shen, J.-N. Ding and Q. Qin, Monojet search for heavy neutrinos at future Z-factories, Eur. Phys. J. C 82 (2022) 398 [2201.05831].
- [49] F. An et al., Precision Higgs physics at the CEPC, Chin. Phys. C 43 (2019) 043002
 [1810.09037].
- [50] M. Boscolo et al., Machine detector interface for the e⁺e⁻ future circular collider, in 62nd ICFA Advanced Beam Dynamics Workshop on High Luminosity Circular e⁺e⁻ Colliders, p. WEXBA02, 2019, DOI [1905.03528].
- [51] CMS collaboration, The CMS Experiment at the CERN LHC, JINST 3 (2008) S08004.
- [52] A. Blondel et al., Searches for long-lived particles at the future FCC-ee, Front. in Phys. 10 (2022) 967881 [2203.05502].
- [53] T. Sjöstrand, S. Ask, J.R. Christiansen, R. Corke, N. Desai, P. Ilten et al., An introduction to PYTHIA 8.2, Comput. Phys. Commun. 191 (2015) 159 [1410.3012].
- [54] DELPHES 3 collaboration, DELPHES 3, A modular framework for fast simulation of a generic collider experiment, JHEP 02 (2014) 057 [1307.6346].
- [55] PARTICLE DATA GROUP collaboration, *Review of Particle Physics*, *PTEP* **2022** (2022) 083C01.

A Events selection at FCC-ee

Let us first analyze the kinematics of Z boson decays into two τ leptons at FCC-ee. Since Zs are at rest, their decay products $\tau, \bar{\tau}$ fly in exactly opposite directions and have the same energy $E_{\tau} = E_{\bar{\tau}} = m_Z/2$. The e^+, e^- pair without any other visible particle can originate only from the two decays (the diagram (c) in Fig. 6)

$$\tau \to e^- + \bar{\nu}_e + \nu_\tau, \quad \bar{\tau} \to e^+ + \nu_e + \bar{\nu}_\tau$$
(A.1)

where the distribution of e^+ , e^- in the angle θ_{ee} between their directions of motion is peaked around $\theta_{ee} = \pi$. A small fraction of events with a small angle between the momenta of e^+ , e^- have the following pattern: one of the particles from the pair has very small energy, $E_{e^\pm} \ll m_Z/2$.

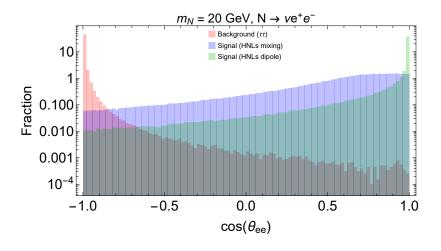


Figure 10. The distribution of the e^+e^- pair in cosine of the angle between the e^+ , e^- at FCC-ee in the Z-pole operating mode. Three processes are considered: the background process $Z \to \tau \bar{\tau} \to e^+e^-\bar{\nu}_e\nu_e\bar{\nu}_\tau\nu_\tau$, and the HNL decays $N \to e^+e^-\nu$, assuming the dipole and the mixing couplings (mixing with ν_e is considered), respectively. The detector reconstruction effects are not included.

The situation with the signal is different: the angle distribution between the e^+, e^- originated from the HNL decay is peaked at $\theta = 0$, and the situation remains the same even for heavy HNLs $m_N \simeq m_Z$. Therefore, the background yield may be reduced without a significant impact on the signal if one requires a cut on $\cos(\theta_{ee})$ and E_{e^+}, E_{e^-} from below.

To estimate the effect of such a cut on the background and signal, we have simulated $\simeq 5 \cdot 10^9$ decays $Z \to \tau \bar{\tau} \to e^+ e^- \nu_e \bar{\nu}_e \nu_\tau \bar{\nu}_\tau$, which corresponds to the full statistics expected during the full timeline of FCC-ee in the Z pole mode [52]. In the simulation, we included neither finite detector reconstruction resolution³ nor the particle identification efficiency ideally. Therefore, its predictions should be validated with full-scale simulations.

The distribution in $\cos(\theta_{ee})$ for the e^+e^- pair from the background and the decays $N \to e^+e^-\nu$, considering both the models of the dipole portal and the minimal HNL

³Nevertheless, as is demonstrated in [52], FCC-ee has perfect reconstruction capabilities of both the lepton energies and momentum (and hence $\cos(\theta_{ee})$).

model, is shown in Fig. 10. With the simulated sample, we have reproduced the selection efficiencies reported in Table 2 of [52] for the process $Z \to \tau \tau \to ee$. Next, we found that the cut

$$\cos(\theta_{ee}) > -0.5, \quad E_{e^+} > 2 \text{ GeV}, \quad E_{e^-} > 2 \text{ GeV}$$
 (A.2)

reduces the number of backgrounds to zero even before imposing the d_0 and p / cuts in the simplified simulation mentioned above.

The same conclusion may hold for other decays $Z \to f\bar{f} \to e^+e^- + \text{inv.}$ The e^+, e^- pair originates either from the single process $f \to \cdots \to e^+e^- + \text{inv}^4$ such that $\bar{f} \to \cdots \to \text{inv}$ (the diagram (b) in Fig. 6), or from the two independent processes $f \to \cdots \to e^- + \text{inv}$, $\bar{f} \to \cdots \to e^+ + \text{inv}$ (the diagram (c)). By inspecting the decay modes of possible products of f in [55] and assuming a perfect detector efficiency in detecting charged particles and neutral long-lived mesons such as K_L^0 (via deposition in HCAL), we have not found the combination $f\bar{f}$ which may lead to the diagram (b). Therefore, we conclude roughly that this category of events may be a subject of the detector inefficiency only. The level of this inefficiency is to be determined by the full-scale simulations.

Nevertheless, we believe that the combination of the presented cuts in addition to the vertex criteria (such as the small distance of the closest approach between the tracks) would allow reducing the background from Z boson SM decays to zero. Further, we will ideally assume zero background from the processes of the type $Z \to f\bar{f} \to Y\bar{Y} + inv$, constituting the background for various decay modes of the HNL $N \to Y\bar{Y} + \nu$. This may be especially the case for the decays e.g. $N \to q + \bar{q} + \nu$, for which the background process, $Z \to q + \bar{q}$, would have even more marginal kinematics. Note that a more detailed simulation checking the selection rules we proposed in Eq. (A.2) is strongly suggested to be performed, which is beyond the reach of this work.

⁴Here, if f is a quark, by ... we mean a hadronization.