Focusing of a Long Relativistic Proton Bunch in Underdense Plasma

1st Livio Verra *CERN* Meyrin, Switzerland livio.verra@cern.ch 2nd Edda Gschwendtner *CERN* Meyrin, Switzerland edda.gschwendtner@cern.ch 3rd Patric Muggli Max Planck Institute for Physics Munich, Germany muggli@mpp.mpg.de (AWAKE Collaboration)

Abstract—We discuss the focusing effect experienced by a long relativistic proton bunch, when propagating in underdense plasma. We show with 2D quasi-static simulations that the response of the plasma to the presence of the bunch provides a focusing force for the protons. We discuss the impact of the finite transverse size of the plasma on the dynamics of the process and we introduce the measurements performed at the AWAKE experiment at CERN.

Index Terms—AWAKE, Proton-Driven Plasma Wakefield Acceleration, Self-Modulation, Plasma Focusing

I. INTRODUCTION

When a relativistic charged particle bunch travels in a quasineutral plasma, the plasma electrons move, compensating for the essentially radial electric field E_r of the bunch [1]. Depending on the ratios between bunch charge density n_b and the plasma electron density n_{pe} , between root mean square (rms) bunch length σ_z and the plasma electron wavelength $\lambda_{pe} = 2\pi c/\omega_{pe} \ (\omega_{pe} = \sqrt{\frac{n_{pe}e^2}{m_e\varepsilon_0}}$ is the plasma electron angular frequency, where e and m_e are the electron charge and mass, ε_0 is the vacuum permittivity; c is the speed of light), and between rms bunch radius σ_r and the plasma skin depth c/ω_{pe} , different modes of the beam-plasma interaction take place. The propagation of a long and narrow ($\sigma_z = 6 \text{ cm} \gg$ $\sigma_r = 0.15 \,\mathrm{mm}$) relativistic proton (p^+) bunch in a long and narrow ($L = 10\,\mathrm{m} \gg r_p \sim 1\,\mathrm{mm}$) plasma, whose plasma electron density can be varied over many orders of magnitude $(n_{pe} \approx 10^{10} - 10^{15} \,\mathrm{cm}^{-3})$ allows for the study of different beam-plasma interaction modes.

In the context of the Advanced Wakefield Experiment (AWAKE) at CERN [2], we so far focused on the selfmodulation instability (SMI) mode: we demonstrated that, when $n_b < n_{pe}$, $\sigma_z \gg \lambda_{pe}$ and $\sigma_r \leq c/\omega_{pe}$, the bunch selfmodulates in plasma [3], [4], and therefore resonantly drives large-amplitude wakefields that can be used for high-gradient particle acceleration [5].

After propagation in preformed plasma, the transverse size of the bunch front, measured at a screen downstream of the plasma exit, is smaller than in the case without plasma, while in the back of the bunch the overall transverse size is larger due to the occurrence of SMI [6]. The focusing effect associated with the smaller size of the bunch front was also observed for much lower values of n_{pe} [7], when the occurrence of SMI and the wakefield excitation are suppressed. At very

low density, the nature of focusing depends on the number of plasma electrons available to neutralize the bunch spacecharge field, and thus on the plasma radius r_p .

We use numerical simulations to illustrate the type of interaction one can expect from the longitudinal and transverse fields excited by the p^+ bunch at the plasma entrance. We show that at very low plasma density $(n_b \gg n_{pe} \text{ and } \lambda_{pe} > \sigma_z)$ the finite plasma radius $r_p \ll c/\omega_{pe}$ suppresses the excitation of wakefields and only plasma neutralization of the bunch charge occurs. The focusing force is proportional to the limited plasma electron charge available within r_p . At higher density $(\lambda_{pe} < \sigma_z)$, the bunch drives very low-amplitude wakefields that could develop into SMI.

II. SIMULATION RESULTS

To investigate the modes of interaction accessible in the experiment, we perform particle-in-cell simulations with the 2D quasi-static code LCODE [8], [9]. To reproduce the experimental conditions, we simulate a 400 GeV/c p^+ bunch, with total charge Q = 44.8 nC, $\sigma_r = 0.15 \text{ mm}$ and $\sigma_z = 6 \text{ cm}$ $(n_b = 1.3 \cdot 10^{13} \text{ cm}^{-3})$, with normalized transverse emittance $\epsilon_N = 2.2 \text{ mm-mrad}$, propagating through initially uniform plasma. Unlike in the experiment, in simulations we can vary the plasma radius to highlight its role in the mode of interaction.

For $n_{pe} = 10^{10} \,\mathrm{cm}^{-3} \ll n_b$, the beam-plasma system is in the non-linear regime [10], and $\lambda_{pe} > \sigma_z$. In the case of simulations with plasma radius $r_p = 1.8 \times c/\omega_{pe} = 95.76$ mm, the response of the plasma is similar to that of an infinitely wide plasma [11], and there are enough plasma electrons to compensate for the space-charge field of the bunch. The distribution of the plasma electron density (Fig. 1(a)) in the cylindrical coordinates (ξ, r) , after the bunch propagates for $z = \lambda_{pe}$, shows that the plasma electrons move towards the beam axis and that there the local plasma electron density reaches values more than ten times larger than n_{pe} . Figure 1(b) shows that the distribution of charge of plasma electrons contained within $r < 3\sigma_r$ (orange line, multiplied by 10) essentially follows, but remains smaller than, that of the p^+ bunch (blue line). The oscillation of the longitudinal electric field E_z behind the bunch with wavelength close to λ_{pe} indicates that the bunch drives wakefields. The transverse wakefields W_{\perp} (Fig. 1(c), calculated as the sum of the

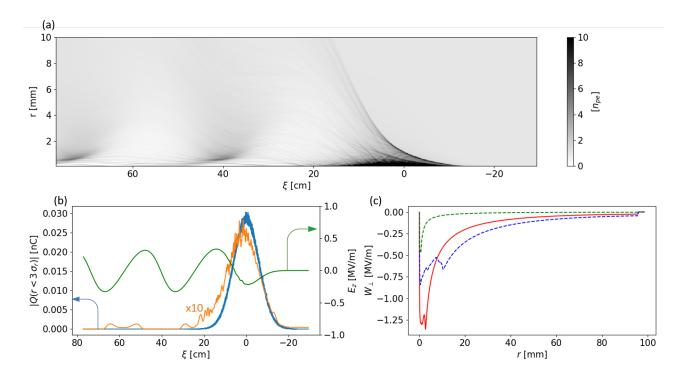


Fig. 1. (a): Distribution of the plasma electron density in the cylindrical space (ξ, r) at $z = \lambda_{pe}$. The bunch propagates from left to right. Bunch center at $\xi = 0$. $n_{pe} = 10^{10} \text{ cm}^{-3}$, $r_p = 1.8 \times c/\omega_{pe} = 95.76 \text{ mm}$. (b): absolute charge of the p^+ bunch Q_b (blue line, left hand-side vertical axis) and of the plasma electrons Q_e (orange line multiplied by ten, left hand-side vertical axis) contained within $r < 3 \sigma_r$, and longitudinal electric field E_z (green line, right hand-side vertical axis), as a function of ξ . (c): transverse wakefields W_{\perp} as a function of transverse radial position r, for $\xi = 0$ (red solid line), $\xi = -1.5 \sigma_z = -9 \text{ cm}$ (green dashed line), and $\xi = +1.5 \sigma_z = 9 \text{ cm}$ (blue dashed line). Cell size is $1.7 \times 10^{-3} k_{pe}^{-1}$ along ξ and $1.9 \times 10^{-3} k_{pe}^{-1}$ along r.

radial electric and azimuthal magnetic fields), which peak and start decaying after $r \sim 0.5 c/\omega_{pe}$, are focusing for the p^+ bunch. The amplitude depends on the longitudinal position along the bunch: when evaluated at the bunch front $(\xi = -1.5 \sigma_z = -9 \text{ cm}, \text{ green dashed line})$, it is smaller than at the back $(\xi = +1.5 \sigma_z = +9 \text{ cm}, \text{ blue dashed line})$, and it is maximum at the bunch center $(\xi = 0, \text{ red solid line})$.

To understand the effect of the transverse extent of the plasma, we also run a simulation with $r_p = 1 \text{ mm} \ll c/\omega_{pe}$, as in the experiment [12]. Figure 2(a) shows that the result is very different from the previous case (compare to Figure 1(a)). In each longitudinal slice along the bunch, all the available plasma electrons are sucked in towards the beam center, where they generate a high-density $(> 20 n_{pe})$ filament close to the propagation axis [13], [14]. For example at $\xi = 0$, $n_{pe} = 0$ for r > 0.4 mm. This is also shown by the charge distribution of the plasma electrons contained within $r < 3 \sigma_r$ (Fig. 2(b), orange line), that remains constant along most part of the bunch, and that is much smaller than in the previous case, because of the smaller number of available electrons. Moreover, some electrons move so abruptly that they overshoot, generating caustic arcs (Fig. 2(a)) [13], [15]. In this case, due to $r_p \ll c/\omega_{pe}$, the plasma electrons do not react collectively to the presence of the bunch, as in a wave, and therefore the wakefields are suppressed.

The amplitude of the longitudinal electric field E_z is zero along and behind the bunch. The transverse fields W_{\perp} at $\xi = 0$ (Fig. 2(c), red solid line), focusing for protons, spike at $r \sim 0.01 \text{ mm} \ll \sigma_r$, and decay with a 1/r dependency. This indicates again that the plasma electrons concentrate very close to the beam axis. At $\xi = \pm 1.5\sigma_z$, the amplitude of the transverse fields remains approximately constant until $r \sim 0.4 \text{ mm}$ and then it starts decaying, following the same curve as at $\xi = 0$. This shows that the same amount of plasma electrons (all the available ones) move towards the axis and are contained within r < 0.4 mm. It also means that the amplitude depends on the local bunch charge density, and that the dynamics of each longitudinal slice does not depend on the evolution of the preceding ones.

When $r_p \ll c/\omega_{pe}$ as in this case, increasing the number of available plasma electrons while keeping r_p fixed (i.e., increasing n_{pe} , as in the experiment), translates into a stronger focusing effect.

For both plasma radii, W_{\perp} does not depend linearly on r (Fig.s 1(c) and 2(c)), which means that the normalized transverse emittance of the bunch is not preserved upon propagation in plasma.

Figure 3(a) shows that, for $n_{pe} = 10^{12} \text{ cm}^{-3} < n_b$ and $r_p = 1 \text{ mm} < c/\omega_{pe}$, the plasma electron distribution (orange line) mimics that of the p^+ bunch (blue line). The low-amplitude oscillation of the plasma electron distribution with wavelength close to λ_{pe} behind the bunch ($\xi > 20 \text{ cm}$) indicates that the bunch drives wakefields (not visible in E_z). The non-uniformity of the plasma electron distribution gener-

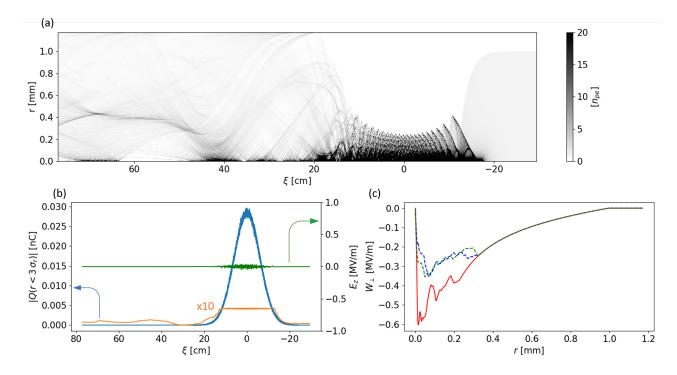


Fig. 2. (a): Distribution of the plasma electron density in the cylindrical space (ξ, r) at $z = \lambda_{pe}$. The bunch propagates from left to right. Bunch center at $\xi = 0$. $n_{pe} = 10^{10} \text{ cm}^{-3}$, $r_p = 1 \text{ mm}$ as in the experiment. (b): absolute charge of the p^+ bunch Q_b (blue line, left hand-side vertical axis) and of the plasma electrons Q_e (orange line multiplied by ten, left hand-side vertical axis) contained within $r < 3 \sigma_r$, and longitudinal electric field E_z (green line, right hand-side vertical axis), as a function of ξ . (c): transverse wakefields W_{\perp} as a function of transverse radial position r, for $\xi = 0$ (red solid line), $\xi = -1.5 \sigma_z = -9 \text{ cm}$ (green dashed line), and $\xi = +1.5 \sigma_z = 9 \text{ cm}$ (blue dashed line). Cell size is $1.7 \times 10^{-3} k_{pe}^{-1}$ along ξ and $4.9 \times 10^{-5} k_{pe}^{-1}$ along r.

ates a longitudinal electric (green line) as well as transverse (Fig. 3(b)) focusing fields along the bunch that dominate the beam-plasma interaction. The amplitude of W_{\perp} is larger than in the lower n_{pe} cases (Fig.s 1(c) and 2(c)), because the plasma electrons fully compensate for the space-charge field of the bunch. In this case, $\lambda_{pe} = 3.3 \text{ cm} < \sigma_z$. Therefore, SMI could grow and become observable after propagation in a long plasma.

III. EXPERIMENTAL SETUP AND MEASUREMENTS

In AWAKE, the plasma is generated by ionizing rubidium vapor with a ~ 120 fs, ~ 100 mJ laser pulse. Previous experiments [4] showed that the pulse ionizes $\sim 100\%$ of the vapor along its path, producing a ~ 1 -mm-radius plasma column with density equal to that of the vapor. The vapor is provided by a 10-m-long vapor source [2], [16]. Rubidium is contained in two reservoirs located at each end of the source. The vapor flows from the reservoirs to the source. The temperature of the reservoirs T defines the vapor pressure of the rubidium they contain. When increasing T, the vapor flow increases, increasing the vapor density in the source.

The 400 GeV/c p^+ bunch is delivered by the CERN Super Proton Synchrotron (SPS). The bunch is focused at the plasma entrance with the parameters listed in the previous section. Downstream of the vapor source, the ionizing laser pulse is stopped by a beam dump. An aluminum-coated silicon wafer generates optical transition radiation (OTR) when the p^+ bunch goes through it. The OTR is transported and imaged onto the entrance slit of a streak camera, that produces timeresolved images of the p^+ bunch charge density distribution [17]. Since the screen is located 3.5 m downstream of the plasma exit, the effect of propagation in vacuum is also convoluted into the bunch distribution observed at the screen. Moreover, the transverse emittance of the bunch is likely to increase while propagating in plasma, because the focusing field is not linear with radius, as shown by the simulation results (Fig.s 1(c) and 2(c)).

For studying the focusing of the p^+ bunch, we measure the longitudinal charge density distribution, after propagation in plasma, while varying n_{pe} . Increasing n_{pe} from 10^{10} to 10^{15} cm^{-3} , we investigate all the beam-plasma interaction modes mentioned above. For very low densities, SMI does not take place and the transverse size of the beam at the screen is smaller than in the case without plasma, due to the focusing effect. When increasing the density $(r_p \ll c/\omega_{pe})$, the measured transverse size of the beam decreases, as an increasing number of plasma electrons are available in the plasma. Since the bunch does not drive wakefields, each longitudinal slice evolves according to its own charge density and does not affect the evolution of the following ones [6]. When increasing n_{pe} further, the focusing effect reaches a maximum, and the transverse size measured at the screen remains constant until SMI becomes the dominant effect [6]. We will present these experimental results in a dedicated

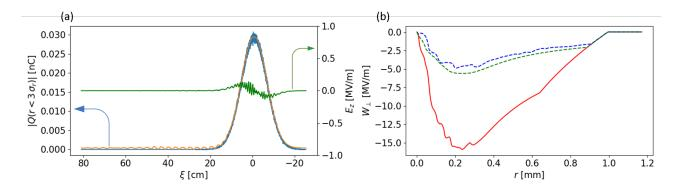


Fig. 3. (a): absolute charge of the p^+ bunch Q_b (blue line, left hand-side vertical axis) and of the plasma electrons Q_e (orange line,left hand-side vertical axis) contained within $r < 3 \sigma_r$, and longitudinal electric field E_z (green line, right hand-side vertical axis), as a function of ξ . (b): transverse wakefields W_{\perp} as a function of transverse radial position r, for $\xi = 0$ (red solid line), $\xi = -1.5 \sigma_z = -9 \text{ cm}$ (green dashed line), and $\xi = +1.5 \sigma_z = 9 \text{ cm}$ (blue dashed line). Cell size is $1.7 \times 10^{-2} k_{pe}^{-1}$ along ξ and $4.9 \times 10^{-4} k_{pe}^{-1}$ along r. $n_{pe} = 10^{12} \text{ cm}^{-3}$, $r_p = 1 \text{ mm}$.

publication [18].

IV. CONCLUSIONS

In the context of the AWAKE experiment, we investigate the propagation and focusing of a long relativistic p^+ bunch in plasma with a broad range of plasma electron densities. The response of the plasma to the presence of the bunch focuses the bunch. We show with 2D quasi-static particle-incell simulations that, at very low densities, the strength of the focusing force increases with the number of available plasma electrons, until it reaches saturation when the space-charge field of the bunch is fully compensated.

The bunch and plasma parameters at the plasma entrance determine the type of interaction: at very low densities $(n_{pe} \ll n_b, \sigma_z > \lambda_{pe})$, non-linear wakefields occur for $r_p \gg c/\omega_{pe}$, while partial compensation and wakefields suppression take place for $r_p \ll c/\omega_{pe}$. For larger n_{pe} ($\sigma_z < \lambda_{pe}$), the bunch drives low-amplitude wakefields, from which SMI may grow. These interactions can be observed in experiments after the bunch has propagated along the 10-m-long plasma.

REFERENCES

- P. Chen, J. M. Dawson, R. W. Huff, and T. Katsouleas, "Acceleration of electrons by the interaction of a bunched electron beam with a plasma," *Phys. Rev. Lett.*, vol. 54, pp. 693–696, Feb 1985. [Online]. Available: https://link.aps.org/doi/10.1103/PhysRevLett.54.693
- [2] P. Muggli et al., (AWAKE Collaboration), "AWAKE readiness for the study of the seeded self-modulation of a 400 GeV proton bunch," *Plasma Physics and Controlled Fusion*, vol. 60, no. 1, p. 014046, nov 2017. [Online]. Available: https://doi.org/10.1088/1361-6587/aa941c
- [3] M. Turner et al., (AWAKE Collaboration), "Experimental observation of plasma wakefield growth driven by the seeded self-modulation of a proton bunch," *Phys. Rev. Lett.*, vol. 122, p. 054801, Feb 2019. [Online]. Available: https://link.aps.org/doi/10.1103/PhysRevLett.122.054801
- [4] AWAKE Collaboration, "Experimental observation of proton bunch modulation in a plasma at varying plasma densities," *Phys. Rev. Lett.*, vol. 122, p. 054802, Feb 2019. [Online]. Available: https: //link.aps.org/doi/10.1103/PhysRevLett.122.054802
- [5] AWAKE Collaboration, "Acceleration of electrons in the plasma wakefield of a proton bunch," *Nature*, vol. 561, no. 7723, pp. 363–367, 2018. [Online]. Available: https://doi.org/10.1038/s41586-018-0485-4
- [6] L. Verra et al., (AWAKE Collaboration), "Controlled growth of the self-modulation of a relativistic proton bunch in plasma," *Phys. Rev. Lett.*, vol. 129, p. 024802, Jul 2022. [Online]. Available: https://link.aps.org/doi/10.1103/PhysRevLett.129.024802

- [7] L. Verra, E. Gschwendtner and P. Muggli, "Adiabatic focusing of a long proton bunch in plasma," *EuroPhysics Conference Abstracts*, vol. 46A, 2022. [Online]. Available: http://ocs.ciemat.es/EPS2022PAP/pdf/ P2a.204.pdf
- [8] K. V. Lotov, "Fine wakefield structure in the blowout regime of plasma wakefield accelerators," *Phys. Rev. ST Accel. Beams*, vol. 6, p. 061301, Jun 2003. [Online]. Available: https://link.aps.org/doi/10.1103/ PhysRevSTAB.6.061301
- [9] A. Sosedkin and K. Lotov, "Lcode: A parallel quasistatic code for computationally heavy problems of plasma wakefield acceleration," *Nuclear Instruments and Methods in Physics Research Section A: Accelerators, Spectrometers, Detectors and Associated Equipment,* vol. 829, pp. 350–352, 2016, 2nd European Advanced Accelerator Concepts Workshop - EAAC 2015. [Online]. Available: https: //www.sciencedirect.com/science/article/pii/S0168900215016034
- [10] J. B. Rosenzweig, "Nonlinear plasma dynamics in the plasma wake-field accelerator," *Phys. Rev. Lett.*, vol. 58, pp. 555–558, Feb 1987. [Online]. Available: https://link.aps.org/doi/10.1103/PhysRevLett.58.555
- [11] Y. Fang, J. Vieira, L. D. Amorim, W. Mori, and P. Muggli, "The effect of plasma radius and profile on the development of self-modulation instability of electron bunches," *Physics of Plasmas*, vol. 21, no. 5, p. 056703, 2014. [Online]. Available: https://doi.org/10.1063/1.4872328
- [12] G. Demeter et al., "Long-range propagation of ultrafast ionizing laser pulses in a resonant nonlinear medium," *Phys. Rev. A*, vol. 104, p. 033506, Sep 2021. [Online]. Available: https://link.aps.org/doi/10.1103/ PhysRevA.104.033506
- [13] P. I. Morales Guzmán et al., in preparation.
- [14] J. Pucek et al. (AWAKE Collaboration), in preparation.
- [15] M. J. Hogan, C. E. Clayton, C. Huang, P. Muggli, S. Wang, B. E. Blue, D. Walz, K. A. Marsh, C. L. O'Connell, S. Lee, R. Iverson, F.-J. Decker, P. Raimondi, W. B. Mori, T. C. Katsouleas, C. Joshi, and R. H. Siemann, "Ultrarelativistic-positron-beam transport through meter-scale plasmas," *Phys. Rev. Lett.*, vol. 90, p. 205002, May 2003. [Online]. Available: https://link.aps.org/doi/10.1103/PhysRevLett.90.205002
- [16] G. Plyushchev, R. Kersevan, A. Petrenko, and P. Muggli, "A rubidium vapor source for a plasma source for awake," *Journal of Physics D: Applied Physics*, vol. 51, no. 2, p. 025203, dec 2017. [Online]. Available: https://dx.doi.org/10.1088/1361-6463/aa9dd7
- [17] K. Rieger, A. Caldwell, O. Reimann, R. Tarkeshian and P. Muggli, "GHz modulation detection using a streak camera: Suitability of streak cameras in the AWAKE experiment," *Review of Scientific Instruments*, vol. 88, no. 2, p. 025110, 2017. [Online]. Available: https://doi.org/10.1063/1.4975380
- [18] L. Verra et al. (AWAKE Collaboration), in preparation.