Improved Crouzeix-Raviart scheme for the Stokes and Navier-Stokes problem

E. Chénier, * E. Jamelot, † C. Le Potier, ‡ A. Peitavy \S March 21, 2023

Abstract

The resolution of the incompressible Navier-Stokes equations is tricky, and it is well known that one of the major issue is to approach the space:

$$\mathbf{H}^1(\Omega) \cap \mathbf{H}(\operatorname{div} 0; \Omega) := \{ \mathbf{v} \in \mathbf{H}^1(\Omega) : \operatorname{div} \mathbf{v} = 0 \}.$$

The non-conforming Crouzeix-Raviart finite element are convenient since they induce local mass conservation. Moreover they are such that the stability constant of the Fortin operator is equal to 1. This implies that they can easily handle anisotropic mesh [1, 2]. However spurious velocities may appear and damage the approximation.

We propose a scheme here that allows to reduce the spurious velocities. It is based on a new discretisation for the gradient of pressure based on the symmetric MPFA scheme (finite volume MultiPoint Flux Approximation) [3, 4, 5].

1 Motivation

The TrioCFD code is a computational fluid dynamics (CFD) simulation software developed at the CEA. It is open source, object-oriented and massively parallel. It is dedicated to the numerical simulation of turbulent flows for scientific and industrial applications, particularly in the nuclear field. Let Ω , the domain of study, be an open connected bounded domain of \mathbb{R}^d , d=2, 3, with a polygonal (d=2) or Lipschitz polyhedral (d=3) boundary $\partial \Omega$ with constant physical properties. Let T>0 be a simulation time. The TrioCFD code solves the incompressible Navier-Stokes equations which read: Find ($\mathbf{u}(\mathbf{x},t), p(\mathbf{x},t)$) such that $\forall (\mathbf{x},t) \in \Omega \times (0,T)$,

$$\begin{cases}
\partial_t \mathbf{u} - \nu \Delta \mathbf{u} + (\mathbf{u} \cdot \mathbf{grad}) \mathbf{u} + \mathbf{grad} p &= \mathbf{f}, \\
\operatorname{div} \mathbf{u} &= 0, \\
u(\mathbf{x}, 0) &= u_0(\mathbf{x}).
\end{cases} \tag{1}$$

We consider here Dirichlet boundary conditions for the velocity \mathbf{u} and we impose a normalization condition for the pressure p:

$$\mathbf{u} = 0 \text{ on } \partial \Omega, \quad \int_{\Omega} p = 0.$$

The vector field \mathbf{u} represents the velocity of the fluid and the scalar field p represents its pressure divided by the fluid density which is supposed to be constant. The first equation of (1) corresponds to the momentum balance equation and the second one corresponds to the mass conservation. The constant parameter $\nu > 0$ is the kinematic viscosity of the fluid. The vector field \mathbf{f} represents the body force divided by the fluid density. We first consider the steady Stokes problem which reads:

Find
$$(\mathbf{u}, p)$$
 such that $\forall \mathbf{x} \in \Omega : \begin{cases} -\nu \Delta \mathbf{u} + \mathbf{grad} p = \mathbf{f}, \\ \operatorname{div} \mathbf{u} = 0. \end{cases}$ (2)

^{*}Univ Paris Est Creteil, CNRS, UMR 8208, MSME, F-77454 Marne-la-Vallée, France eric.chenier@univ-eiffel.fr

[†]Université Paris-Saclay, CEA, Service de Thermo-hydraulique et de Mécanique des Fluides, 91191 Gif-sur-Yvette, France erell.jamelot@cea.fr

[‡]Université Paris-Saclay, CEA, Service de Thermo-hydraulique et de Mécanique des Fluides, 91191 Gif-sur-Yvette, France christophe.le-potier@cea.fr

[§]Université Paris-Saclay, CEA, Service de Thermo-hydraulique et de Mécanique des Fluides, 91191 Gif-sur-Yvette, France andrew.peitavy@cea.fr

Before stating the variational formulation of Problem (2), we provide some definition and reminders. Let us set $\mathbf{L}^2(\Omega) = (L^2(\Omega))^d$, $\mathbf{H}^1_0(\Omega) = (H^1_0(\Omega))^d$, $\mathbf{H}^{-1}(\Omega) = (H^{-1}(\Omega))^d$ its dual space and $L^2_{zmv}(\Omega) = \{q \in L^2(\Omega) \mid \int_{\Omega} q = 0\}$. We recall that $\mathbf{H}(\operatorname{div}; \Omega) = \{\mathbf{v} \in \mathbf{L}^2(\Omega) \mid \operatorname{div} \mathbf{v} \in L^2(\Omega)\}$. Let us first recall Poincaré-Steklov inequality:

$$\exists C_{PS} > 0 \mid \forall v \in H_0^1(\Omega), \quad \|v\|_{L^2(\Omega)} \le C_{PS} \|\mathbf{grad}\,v\|_{\mathbf{L}^2(\Omega)}. \tag{3}$$

Thanks to this result, in $H_0^1(\Omega)$, the semi-norm is equivalent to the natural norm, so that the scalar product reads $(v, w)_{H_0^1(\Omega)} = (\operatorname{\mathbf{grad}} v, \operatorname{\mathbf{grad}} w)_{\mathbf{L}^2(\Omega)}$ and the norm is $\|v\|_{H_0^1(\Omega)} = \|\operatorname{\mathbf{grad}} v\|_{\mathbf{L}^2(\Omega)}$. Let $\mathbf{v}, \mathbf{w} \in \mathbf{H}_0^1(\Omega)$, we denote by $(v_i)_{i=1}^d$ (resp. $(w_i)_{i=1}^d$) the components of \mathbf{v} (resp. \mathbf{w}), and we set $\operatorname{\mathbf{Grad}} \mathbf{v} = (\partial_j v_i)_{i,j=1}^d \in \mathbb{L}^2(\Omega)$, where $\mathbb{L}^2(\Omega) = [L^2(\Omega)]^{d \times d}$. We have:

$$(\mathbf{Grad}\,\mathbf{v},\mathbf{Grad}\,\mathbf{w})_{\mathbb{L}^2(\Omega)}=(\mathbf{v},\mathbf{w})_{\mathbf{H}_0^1(\Omega)}=\sum_{i=1}^d(v_i,w_i)_{H_0^1(\Omega)}\text{ and }\|\mathbf{v}\|_{\mathbf{H}_0^1(\Omega)}=\|\mathbf{Grad}\,\mathbf{v}\|_{\mathbb{L}^2(\Omega)}.$$

Let us set $\mathbf{V} = \{\mathbf{v} \in \mathbf{H}_0^1(\Omega) \mid \operatorname{div} \mathbf{v} = 0\}$. The space \mathbf{V} is a closed subset of $\mathbf{H}_0^1(\Omega)$. We denote by \mathbf{V}^{\perp} the orthogonal of \mathbf{V} in $\mathbf{H}_0^1(\Omega)$. We recall that $[6, \operatorname{cor. } I.2.4]$:

Proposition 1 The operator div : $\mathbf{H}_0^1(\Omega) \to L^2(\Omega)$ is an isomorphism of \mathbf{V}^{\perp} onto $L^2_{zmv}(\Omega)$. We call C_{div} the constant such that:

$$\forall p \in L^2_{zmv}(\Omega), \ \exists ! \mathbf{v} \in \mathbf{V}^{\perp} \ | \ \text{div} \ \mathbf{v} = p \ \ and \ \|\mathbf{v}\|_{\mathbf{H}^1_0(\Omega)} \le C_{\text{div}} \ \|p\|_{L^2(\Omega)}. \tag{4}$$

Let us set:

$$a_{\nu}: \left\{ \begin{array}{ccc} \mathbf{H}_{0}^{1}(\Omega) \times \mathbf{H}_{0}^{1}(\Omega) & \to & \mathbb{R} \\ (\mathbf{u}', \mathbf{v}) & \mapsto & \nu \left(\mathbf{u}', \mathbf{v}\right)_{\mathbf{H}_{0}^{1}(\Omega)} \end{array} \right. \text{ and } b: \left\{ \begin{array}{ccc} \mathbf{H}_{0}^{1}(\Omega) \times L_{zmv}^{2}(\Omega) & \to & \mathbb{R} \\ (\mathbf{v}, q) & \mapsto & (\operatorname{div} \mathbf{v}, q)_{L^{2}(\Omega)} \end{array} \right. . \tag{5}$$

Classically, the variational formulation of Problem (2) reads:

Find
$$(\mathbf{u}, p) \in \mathbf{H}_0^1(\Omega) \times L_{zmv}^2(\Omega) \mid \begin{cases} a_{\nu}(\mathbf{u}, \mathbf{v})_{\mathbf{H}_0^1(\Omega)} - b(\mathbf{v}, p) &= \langle \mathbf{f}, \mathbf{v} \rangle & \forall \mathbf{v} \in \mathbf{H}_0^1(\Omega), \\ b(\mathbf{u}, q) &= 0 & \forall q \in L_{zmv}^2(\Omega). \end{cases}$$
 (6)

This saddle point problem is well-posed. Indeed, the bilinear form $a_{\nu}(\cdot,\cdot)$ is continuous and coercive. Moreover, the bilinear form $b(\cdot,\cdot)$ is continuous and due to Proposition 1, it satisfies the following inf-sup condition:

$$\forall q \in L^2_{zmv}(\Omega) \setminus \{0\}, \quad \exists \mathbf{v}_q \in \mathbf{H}_0^1(\Omega) \setminus \{0\} \mid \quad \frac{b(\mathbf{v}_q, q)}{\|\mathbf{v}_q\|_{\mathbf{H}_0^1(\Omega)} \|q\|_{L^2(\Omega)}} \ge C_{\text{div}}. \tag{7}$$

In TrioCFD code, the spatial discretization of Problem (2) is based on first order nonconforming Crouzeix-Raviart finite element method.

The outline of this article is as follows: in section 2, we provide some notations for the discretization. Next, in section 3, we recall the first order nonconforming finite element method, that we call the $\mathbf{P}_{nc}^1 - P^0$ scheme. Then in section 4, we describe the spatial discretization of TrioCFD code for simplicial meshes. We call this discretization the $\mathbf{P}_{nc}^1 - (P^0 + P^1)$ scheme. This discretization is very precise in 2D. It is also precise in 3D, except when the source term is a strong gradient. In order to obtain the same accuracy in 3D than in 2D, one must increase the number of degrees of freedom of the discrete pressure space, which leads to a more expensive numerical scheme. Our aim is to develop a new numerical scheme that would be precise both in 2D and 3D, but at a lower cost. We present such a scheme in section 5 and numerical illustration in section 6 and 7.

2 Discrete notations

We call $(O, (x_{d'})_{d'=1}^d)$ the Cartesian coordinates system, of orthonormal basis $(e_{d'})_{d'=1}^d$. Consider $(\mathcal{T}_h)_h$ a simplicial triangulation sequence of Ω . For a triangulation \mathcal{T}_h , we use the following index sets:

- \mathcal{I}_K denotes the index set of the elements, such that $\mathcal{T}_h := \bigcup_{\ell \in \mathcal{I}_K} K_\ell$ is the set of elements.
- \mathcal{I}_F denotes the index set of the facets¹, such that $\mathcal{F}_h := \bigcup_{f \in \mathcal{I}_F} F_f$ is the set of facets.

¹The term facet stands for face (resp. edge) when d = 3 (resp. d = 2).

Let $\mathcal{I}_F = \mathcal{I}_F^i \cup \mathcal{I}_F^b$, where $\forall f \in \mathcal{I}_F^i$, $F_f \in \Omega$ and $\forall f \in \mathcal{I}_F^b$, $F_f \in \partial \Omega$.

• \mathcal{I}_S denotes the index set of the vertices, such that $(S_j)_{j\in\mathcal{I}_S}$ is the set of vertices.

Let
$$\mathcal{I}_S = \mathcal{I}_S^i \cup \mathcal{I}_S^b$$
, where $\forall j \in \mathcal{I}_S^i$, $S_j \in \Omega$ and $\forall j \in \mathcal{I}_S^b$, $S_j \in \partial \Omega$.

We also define the following index subsets:

- $\forall \ell \in \mathcal{I}_K, \, \mathcal{I}_{F,\ell} = \{ f \in \mathcal{I}_F \, | \, F_f \in K_\ell \}, \quad \mathcal{I}_{S,\ell} = \{ j \in \mathcal{I}_S \, | \, S_j \in K_\ell \}.$
- $\forall j \in \mathcal{I}_S, \, \mathcal{I}_{K,j} = \{\ell \in \mathcal{I}_K \mid S_j \in K_\ell\}, \quad N_{K,j} := \operatorname{card}(\mathcal{I}_{K,j}).$
- $\forall j \in \mathcal{I}_S, \, \mathcal{I}_{S,j} = \{k \in \mathcal{I}_S \, | \, S_k S_i \in \mathcal{F}_h\}, \quad N_{S,j} := \operatorname{card}(\mathcal{I}_{S,j}).$

Notice that in 2D, $N_{K,j} = N_{S,j}$.

For all $f \in \mathcal{I}_F$, M_f denotes the barycentre of F_f , and by \mathbf{n}_f a unit normal (outward oriented if $F_f \in \partial \Omega$). For all $j \in \mathcal{I}_S$, for all $\ell \in \mathcal{I}_{K,j}$, $\lambda_{j,\ell}$ denotes the barycentric coordinate of S_j in K_ℓ ; $F_{j,\ell}$ denotes the face opposite to vertex S_j in element K_ℓ . We call $\mathcal{S}_{j,\ell}$ the outward normal vector of $F_{j,\ell}$ and of norm $|\mathcal{S}_{j,\ell}| = |F_{j,\ell}|$. Let introduce spaces of piecewise regular elements:

We set $\mathcal{P}_h H^1 = \{v \in L^2(\Omega); \forall \ell \in \mathcal{I}_K, v_{|K_\ell} \in H^1(K_\ell)\}, \text{ endowed with the scalar product}:$

$$(v,w)_h := \sum_{\ell \in \mathcal{I}_K} (\operatorname{\mathbf{grad}} v,\operatorname{\mathbf{grad}} w)_{\mathbf{L}^2(K_\ell)} \quad \|v\|_h^2 = \sum_{\ell \in \mathcal{I}_K} \|\operatorname{\mathbf{grad}} v\|_{\mathbf{L}^2(K_\ell)}^2.$$

We set $\mathcal{P}_h \mathbf{H}^1 = [\mathcal{P}_h H^1]^d$, endowed with the scalar product :

$$(\mathbf{v},\mathbf{w})_h := \sum_{\ell \in \mathcal{I}_K} (\mathbf{Grad}\,\mathbf{v},\mathbf{Grad}\,\mathbf{w})_{\mathbb{L}^2(K_\ell)} \quad \|\mathbf{v}\|_h^2 = \sum_{\ell \in \mathcal{I}_K} \|\mathbf{Grad}\,\mathbf{v}\|_{\mathbb{L}^2(K_\ell)}^2.$$

Let $f \in \mathcal{I}_F^i$ such that $F_f = \partial K_L \cap \partial K_R$ and let \mathbf{n}_f the unit normal that is outward K_L oriented. The jump (resp. average) of a function $v \in \mathcal{P}_h H^1$ across the facet F_f , in \mathbf{n}_f direction, is defined as follows: $[v]_{F_f} := v_{|K_L} - v_{|K_R}$ (resp. $\{v\}_{F_f} := \frac{1}{2}(v_{|K_L} + v_{|K_R})$). For $f \in \mathcal{I}_F^b$, we set: $[v]_{F_f} := v_{|F_f}$ and $\{v\}_{F_f} := v_{|F_f}$. We set $\mathcal{P}_h \mathbf{H}(\operatorname{div}) = \{\mathbf{v} \in \mathbf{L}^2(\Omega) : \forall \ell \in \mathcal{I}_K, \mathbf{v}_{|K_\ell} \in \mathbf{H}(\operatorname{div}) : K_\ell\}$, and we define the operator divh such that:

$$\forall \mathbf{v} \in \mathcal{P}_h \mathbf{H}(\operatorname{div}), \, \forall q \in L^2(\Omega), \quad (\operatorname{div}_h \mathbf{v}, q) = \sum_{\ell \in \mathcal{I}_K} (\operatorname{div} \mathbf{v}, q)_{L^2(K_\ell)}.$$

For all $D \subset \mathbb{R}^d$, and $k \in \mathbb{N}^*$, we call $P^k(D)$ the set of order k polynomials on D, $\mathbf{P}^k(D) = (P^k(D))^d$, and we consider the space of the broken polynomials:

$$P_{disc}^k(\mathcal{T}_h) = \left\{ q \in L^2(\Omega); \quad \forall \ell \in \mathcal{I}_K, \, q_{|K_\ell} \in P^k(K_\ell) \right\}, \quad \mathbf{P}_{disc}^k(\mathcal{T}_h) := (P_{disc}^k(\mathcal{T}_h))^d.$$

We let $P^0(\mathcal{T}_h)$ be the space of piecewise constant functions on \mathcal{T}_h .

$$\forall k \in \mathbb{N}, \quad Q_{k,h} := P^k(\mathcal{T}_h) \cap L^2_{zmv}(\Omega) \tag{8}$$

We will now describe three numerical scheme to solve (2) for which the components of the velocity is discretized with the first order nonconforming Crouzeix-Raviart finite element method [7, §5, Example 4]. For simplicity, we suppose now that $\mathbf{f} \in \mathbf{L}^2(\Omega)$.

3 The $P_{nc}^1 - P^0$ scheme

The first order nonconforming finite element method was introduced by Crouzeix and Raviart in the seminal paper [7] to solve Stokes Problem (2). We call it the $\mathbf{P}_{nc}^1 - P^0$ scheme. Let us consider X_h (resp. $X_{0,h}$), the space of nonconforming approximation of $H^1(\Omega)$ (resp. $H^1_0(\Omega)$) of order 1:

$$X_h = \left\{ v_h \in P^1_{disc}(\mathcal{T}_h); \quad \forall f \in \mathcal{I}_F^i, \, \int_{F_f} [v_h] = 0 \right\}. \tag{9}$$

$$X_{0,h} = \left\{ v_h \in X_h ; \quad \forall f \in \mathcal{I}_F^b, \int_{F_f} [v_h] = 0 \right\}.$$
 (10)

Proposition 2 The broken norm $v_h \to ||v_h||_h$ is a norm over $X_{0,h}$.

The following discrete Poincaré–Steklov inequality holds [8, Lemma 36.6]: there exists a constant $C_{PS}^{nc} > 0$ such that

$$\forall v_h \in X_{0,h}, \quad \|v_h\|_{L^2(\Omega)} \le C_{PS}^{nc} \|v_h\|_h. \tag{11}$$

The constant C^{nc}_{PS} is independent of the triangulation \mathcal{T}_h and it is proportional to the diameter of Ω . We can endow $X_{0,h}$ with the basis $(\psi_f)_{f \in \mathcal{I}^i_F}$ such that: $\forall \ell \in \mathcal{I}_K$,

$$\psi_{f|K_{\ell}} = \begin{cases} 1 - d\lambda_{i,\ell} & \text{if } f \in \mathcal{I}_{F,\ell}, \\ 0 & \text{otherwise,} \end{cases}$$

where S_i is the vertex opposite to F_f in K_ℓ . We then have $\psi_{f|F_f}=1$, so that $[\psi_f]_{F_f}=0$ if $f\in\mathcal{I}_F^i$ (i.e. $F_f\in\Omega$), and $\forall f'\neq f, \int_{F_{f'}}\psi_f=0$. We have: $X_{0,h}=\mathrm{vect}\left((\psi_f)_{f\in\mathcal{I}_F^i}\right)$.

The Crouzeix-Raviart interpolation operator π_h for scalar functions is defined by:

$$\pi_h : \left\{ \begin{array}{ccc} H^1(\Omega) & \to & X_h \\ v & \mapsto & \sum_{f \in \mathcal{I}_F} \pi_f v \, \psi_f \end{array} \right., \text{ where } \pi_f v = \frac{1}{|F_f|} \int_{F_f} v.$$

Notice that $\forall f \in \mathcal{I}_F$, $\int_{F_f} \pi_h v = \int_{F_f} v$. Moreover, the Crouzeix-Raviart interpolation operator preserves the constants, so that $\pi_h \underline{v}_{\Omega} = \underline{v}_{\Omega}$ where $\underline{v}_{\Omega} = \int_{\Omega} v/|\Omega|$.

The space of nonconforming approximation $\mathbf{H}_0^1(\Omega)$ of order 1 is $\mathbf{X}_{0,h} = (X_{0,h})^d$. For a vector $\mathbf{v} \in \mathbf{H}^1(\Omega)$ of components $(v_{d'})_{d'=1}^d$, the Crouzeix-Raviart interpolation operator is such that: $\Pi_h \mathbf{v} = (\pi_h v_{d'})_{d'=1}^d$. We recall the following result:

Proposition 3 The Crouzeix-Raviart interpolation operator Π_h can play the role of the Fortin operator:

$$\forall \mathbf{v} \in \mathbf{H}^1(\Omega) \quad \|\Pi_h \mathbf{v}\|_h \le \|\mathbf{Grad} \, \mathbf{v}\|_{\mathbb{L}^2(\Omega)},\tag{12}$$

$$\forall \mathbf{v} \in \mathbf{H}^{1}(\Omega) \quad (\operatorname{div}_{h} \Pi_{h} \mathbf{v}, q_{h}) = (\operatorname{div} \mathbf{v}, q_{h})_{L^{2}(\Omega)}, \quad \forall q \in Q_{h}. \tag{13}$$

Moreover, for all $\mathbf{v} \in \mathbf{P}^1(\Omega)$, $\Pi_h \mathbf{v} = \mathbf{v}$.

Notice that the stability constant of the bound on $\|\Pi_h \mathbf{v}\|_h$ is equal to 1 [1, Lemma 2]: it is independent of the mesh.

Let us set $Q_h = Q_{0,h}$. We now define the following bilinear forms:

$$a_{\nu,h}: \left\{ \begin{array}{ccc} \mathbf{X}_{0,h} \times \mathbf{X}_{0,h} & \to & \mathbb{R} \\ (\mathbf{u}'_h, \mathbf{v}_h) & \mapsto & \nu \left(\mathbf{u}'_h, \mathbf{v}_h\right)_h \end{array} \right. \text{ and } b_h: \left\{ \begin{array}{ccc} \mathbf{X}_{0,h} \times Q_h & \to & \mathbb{R} \\ (\mathbf{v}_h, q_h) & \mapsto & -(\operatorname{div}_h \mathbf{v}_h, q_h) \end{array} \right. . \tag{14}$$

We suppose here that $\mathbf{f} \in \mathbf{L}^2(\Omega)$. The discretization of variational formulation (6) reads:

Find
$$(\mathbf{u}_h, p_h) \in \mathbf{X}_{0,h} \times Q_h \mid \begin{cases} a_{\nu,h}(\mathbf{u}_h, \mathbf{v}_h)_h + b_h(\mathbf{v}_h, p) &= (\mathbf{f}, \mathbf{v}_h)_{L^2(\Omega)} & \forall \mathbf{v}_h \in \mathbf{X}_{0,h}, \\ b_h(\mathbf{u}_h, q_h) &= 0 & \forall q_h \in Q_h. \end{cases}$$
 (15)

This saddle point problem is well-posed. Indeed, the bilinear form $a_{\nu,h}(\cdot,\cdot)$ is continuous and coercive. Moreover, the bilinear form $b_h(\cdot,\cdot)$ is continuous and due to Proposition 1 and Lemma 3, it satisfies the following discrete inf-sup condition:

$$\forall q_h \in Q_h \setminus \{0\}, \quad \exists \mathbf{v}_h, q \in \mathbf{X}_{0,h} \setminus \{0\} \mid \quad \frac{b_h(\mathbf{v}_h, q_h)}{\|\mathbf{v}_h\|_h \|q_h\|_{L^2(\Omega)}} \ge C_{\text{div}}. \tag{16}$$

Suppose that it exists $\phi \in H^1(\Omega) \cap L^2_{zmv}(\Omega)$ such that $\mathbf{f} = \mathbf{grad} \, \phi$. In that case, the solution to Problem (2) is $(\mathbf{u}, p) = (0, \phi)$. By integrating by parts, we have:

$$\forall \mathbf{v}_h \in \mathbf{X}_{0,h}, \quad (\mathbf{f}, \mathbf{v}_h)_{L^2(\Omega)} = -(\operatorname{div}_h \mathbf{v}_h, \phi) + \sum_{f \in \mathcal{I}_F^i} \int_{F_f} [\mathbf{v}_h \cdot \mathbf{n}_f] \, \phi.$$

The term with the jump acts as a numerical source, which numerical influence is proportional to $1/\nu$. Hence, we cannot obtain exactly $\mathbf{u}_h = 0$. There are different strategies to cure this well-known problem:

- Using a polynomial approximation of higher degree [9].
- Increasing the space of the discrete pressures [10, 11].
- Projecting the test-function on a discrete subspace of $\mathbf{H}(\text{div};\Omega)$ [12].

We propose in the next section to give details on the second strategy.

4 The $P_{nc}^1 - (P^0 + P^1)$ scheme

In his thesis [10], Heib proposed to use the following space discrete pressures space (cf. (8)):

$$\widetilde{Q}_h = Q_{0,h} \oplus Q_{1,h}. \tag{17}$$

For any $\widetilde{q}_h \in \widetilde{Q}_h$, we write: $\widetilde{q}_h = q_{0,h} + q_{1,h}$, where $q_{0,h} \in Q_{0,h}$ and $q_{1,h} \in Q_{1,h}$. Let us consider the following bilinear form:

$$\widetilde{b}_h : \begin{cases} \mathbf{X} \times \widetilde{Q}_h & \to & \mathbb{R} \\ (\mathbf{v}_h, \widetilde{q}_h) & \mapsto & -(\operatorname{div}_h \mathbf{v}_h, q_{0,h}) + (\mathbf{v}_h, \operatorname{\mathbf{grad}} q_{1,h})_{\mathbf{L}^2(\Omega)} \end{cases}$$
(18)

The discretization of Problem (6) with $\mathbf{P}_{nc}^1 - (P^0 + P^1)$ finite elements reads:

Find
$$(\mathbf{u}_h, p_h) \in \mathbf{X}_{0,h} \times \widetilde{Q}_h \mid \begin{cases} a_{\nu,h}(\mathbf{u}_h, \mathbf{v}_h)_h + \widetilde{b}_h(\mathbf{v}_h, p_h) &= (\mathbf{f}, \mathbf{v}_h)_{L^2(\Omega)} & \forall \mathbf{v}_h \in \mathbf{X}_{0,h}, \\ \widetilde{b}_h(\mathbf{u}_h, \widetilde{q}_h) &= 0 & \forall \widetilde{q}_h \in \widetilde{Q}_h. \end{cases}$$
 (19)

We will need the following Hypothesis [13, Hyp. 4.1]:

Hypothesis 1 We suppose that the triangulation \mathcal{T}_h is such that the boundary $\partial \Omega$ contains at most one edge in dimension d=2 and at most two faces in dimension d=3, of the same element K_{ℓ} , $\ell \in \mathcal{I}_K$.

Under Hypothesis (1), one can prove that the bilinear form $\widetilde{b}_h(\cdot,\cdot)$ is continuous that it satisfies the following discrete inf-sup condition [10, §4.2]:

$$\forall \widetilde{q}_h \in \widetilde{Q}_h \setminus \{0\}, \quad \exists \mathbf{v}_h \in \mathbf{X}_{0,h} \setminus \{0\} \mid \quad \frac{\widetilde{b}_h(\mathbf{v}_{h,\widetilde{q}_h}, \widetilde{q}_h)}{\|\mathbf{v}_{h,\widetilde{q}_h}\|_h \|\widetilde{q}_h\|_{L^2(\Omega)}} \ge \widetilde{C}_{\text{div}}, \tag{20}$$

where the constant $\widetilde{C}_{\text{div}}$ is independent of the mesh size. Compared to $\mathbf{P}_{nc}^1 - P^0$ scheme, the $\mathbf{P}_{nc}^1 - (P^1 + P^0)$ scheme gives a better approximation of the velocity in the sense that the discrete mass conservation equation is strengthened. Indeed, one can show, for d = 2 that [11, Theorem 4.3.2]:

Property 1 Let
$$\mathbf{v}_h \in \mathbf{V}_h := \{ \mathbf{w}_h \in \mathbf{X}_h \mid \forall q_h \in \widetilde{Q}_h, \ \widetilde{b}_h(\mathbf{w}_h, q_h) = 0 \}.$$

Then for $d = 2$, we have: for all $q_{2,h} \in Q_{2,h}$, $\widetilde{b}_h(\mathbf{w}_h, q_{2,h}) = (\mathbf{grad} \ q_{2,h}, \mathbf{v}_h)_{\mathbf{L}^2(\Omega)} = 0.$

The proof of Property 1 relies on a quadrature formula which uses the degrees of freedom of the discrete pressure. As this formula cannot be extended in 3D, this property does not hold. To recover Property 1 in 3D, we must introduce P^2 discrete pressure degrees of freedom, located on the edges of the mesh, as detailed in [11]. This increases the number of unknowns by the number of cells, which leads to an expensive linear system. Hence, we look for a numerical scheme which could be as precise in 3D than in 2D, but at a lower cost. In the next section, we propose a new strategy, which relies on the multi-points flux approximation to discretize the pressure gradient term in (2).

5 The $\mathbf{P}_{nc}^1 - P_{Mns}^0$ scheme

Here, we use the symmetric MPFA scheme (where MPFA stands for multi-points flux approximation) to discretize the pressure gradient term in (2), in the case of a simplicial mesh. The discrete pressure space remains $Q_h = Q_{0,h}$. We call this new scheme the $\mathbf{P}_{nc}^1 - P_{Mps}^0$ scheme.

Let us consider the 2D case. To design the scheme, as it has been initially done in [4, 14], we start by splitting the triangles into three quadrangles, connecting the barycentre of the triangle to the midpoint of each edges. Considering some $q_h \in Q_h$, we will calculate an affine approximation of Q_h on each quadrangles. To do so,we need to add temporary auxiliary unknowns located on the third of the edges. Let us introduce some notations.

Let $j \in \mathcal{I}_S$. We define the macro-element \mathcal{M}_j such that $\overline{\mathcal{M}}_j := \bigcap_{\ell \in \mathcal{I}_{K,j}} \overline{K}_{\ell}$. Let renumber the vertices so that: $S_0 = S_j$, $\mathcal{I}_{S,0} = \{1, \dots, N_{S,0}\}$ and for all $i \in \mathcal{I}_{S,0}$, $S_i S_{i+1} \in \mathcal{F}_h$ (setting $S_{N_{S,0}+1} = S_{N_{S,0}}$). For $i \in \mathcal{I}_{S,0}$ we denote by:

• K_i the triangle of vertices $S_0S_iS_{i+1}$, and we call its barycentre G_i .

- F_i the edge such that $F_i = S_0 S_i$, and we call M_i its midpoint.
- $F_{i,0}$ the edge opposite to S_0 in K_i .
- \widetilde{F}_i the half-edges defined by S_0 and the midpoint of F_i .
- Q_i the quadrangle of vertices $S_0 M_i G_i M_{i+1}$ (Fig. 2-(a) for $S_0 \in \Omega$ and 3-(a) for $S_0 \in \partial \Omega$).

For $i, j \in \mathcal{I}_{S,0}$, we denote by $\mathcal{S}_{i,j}$ the normal vector outgoing of K_j at F_i and of norm $|F_i|$. For $i \in \mathcal{I}_{S,0}$, we call $\mathcal{S}_{0,i}$ the normal vector outgoing of K_i at $F_{i,0}$. On Figure 1-(a), we represent \mathcal{M}_0 in case $S_0 \in \Omega$ and $N_{S,0} = 6$. On Figure 1-(b), we represent the triangle K_1 with the vectors $(\mathcal{S}_{j,1})_{j=0}^2$ and its barycentre G_1 .

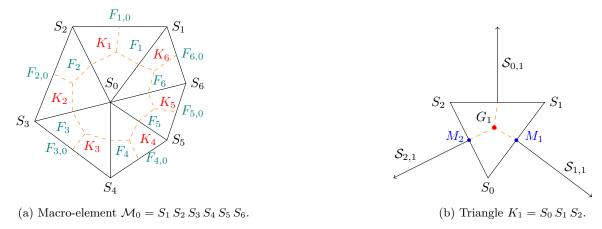


Figure 1: Notations in case $N_{S,0} = 6$ and $j \in \mathcal{I}_S^i$.




Figure 2: MPFA Scheme for $j \in \mathcal{I}_S^i$ and $N_{S,0} = 6$.



Figure 3: MPFA Scheme for $j \in \mathcal{I}_S^b$ and $N_{S,0} = 4$

Let $q_h \in Q_h$. We set $q_{h|K_\ell} := \overline{q}_\ell$.

Consider $S_0 \in \Omega$ (Fig. 2). Let us build a piecewise affine approximation of q_h on each quadrangle $(Q_i)_{i=1}^{N_{S,0}}$ (see Fig. 2-(a)). We call this approximation \tilde{q}_h . We first introduce auxiliary discrete pressure values $(\tilde{q}_i)_{i=1}^{N_{S,0}}$ on the thirds of the inner edges of \mathcal{M}_0 (see Fig. 2-(b)). For all $j \in \mathcal{I}_{S,i}$, we define $\mathcal{G}_i(q_h) := \operatorname{\mathbf{grad}} \tilde{q}_{h|Q_i}$, using an integration by part as it is done in [4, Sect. 3] and [5, Sect. 1.1.1]:

$$|Q_i|\mathcal{G}_i = \int_{Q_i} \mathcal{G}_i(q_h) = \int_{\partial Q_i} \widetilde{q}_h \mathbf{n}_{\partial Q_i} = \widetilde{q}_i \frac{\mathcal{S}_{i,i}}{d} + \widetilde{q}_{i+1} \frac{\mathcal{S}_{i+1,i}}{d} + \overline{q}_i \left(-\frac{\mathcal{S}_{i,i}}{d} - \frac{\mathcal{S}_{i+1,i}}{d}\right).$$

Hence, noticing that $|Q_i| = \frac{|T_i|}{d+1}$, we have:

$$\mathcal{G}_{i}(q_{h}) = \frac{1}{|Q_{i}|} \left(\left(\widetilde{q}_{i} - \overline{q}_{i} \right) \frac{\mathcal{S}_{i,i}}{d} + \left(\widetilde{q}_{i+1} - \overline{q}_{i} \right) \frac{\mathcal{S}_{i+1,i}}{d} \right) = \frac{d+1}{d|T_{i}|} \left(\widetilde{q}_{i} \mathcal{S}_{i,i} + \widetilde{q}_{i+1} \mathcal{S}_{i+1,i} + \overline{q}_{i} \mathcal{S}_{0,i} \right). \tag{21}$$

In order to preserve the flux across the inner edges of \mathcal{M}_0 , we write that:

$$\forall i \in \mathcal{I}_{S,0}, \quad \mathcal{G}_i(q_h) \cdot \mathcal{S}_{i+1,i} + \mathcal{G}_{i+1}(q_h) \cdot \mathcal{S}_{i+1,i+1} = 0. \tag{22}$$

These $N_{S,0}$ equations with $N_{S,0}$ unknowns (the auxiliary discrete pressure values $(\widetilde{q}_i)_{i=1}^{N_{S,0}}$) lead to a well posed linear system. Thus, we can evaluate the auxiliary discrete pressure values $(\widetilde{q}_i)_{i=1}^{N_{S,0}}$ with the data $(\overline{q}_i)_{i=1}^{N_{S,0}}$. Therefore, we can explicitly express the pressure gradients $(\mathcal{G}_i(q_h))_{i=1}^{N_{S,0}}$ (21).

Consider now $S_0 \in \partial \Omega$ (see Fig. 3). According to [15, proof of Prop. IV.3.7], if $\mathbf{f} \in \mathbf{H}^1(\Omega)$, the solution (\mathbf{u}, p) to Problem (2) is such that:

$$\operatorname{grad} p \cdot \mathbf{n}_{|\partial\Omega} = \mathbf{f} \cdot \mathbf{n}_{|\partial\Omega}, \tag{23}$$

where $\mathbf{n}_{|\partial\Omega}$ is the unit outward normal vector at $\partial\Omega$.

In our numerical experiments, we explicit the auxiliary discrete pressure values located on $\partial \Omega$ (ie \widetilde{q}_1 and \widetilde{q}_4 on Fig. 3-(b)) by imposing that for all $i \in \mathcal{I}_{S,0}$ such that $F_i \in \partial \Omega$:

$$\int_{\widetilde{F}_i} \mathcal{G}_i(q_h) \cdot \mathbf{n}_{|\widetilde{F}_i|} = \int_{\widetilde{F}_i} \mathbf{f} \cdot \mathbf{n}_{|\widetilde{F}_i|}. \tag{24}$$

Again, the auxiliary discrete pressure values solve a well posed linear system. They can be written with the data $(\overline{q}_i)_{i=1}^{N_{S,0}}$ and we can explicitly express $\mathcal{G}_i(q_h)$.

For $i \in \mathcal{I}_S$, we let $(Q_{i,j})_j \in \mathcal{I}_{S,i}$ be the set of quadrangles built around S_i , and we call \mathcal{Q}_h the mesh of all the quadrangles $\mathcal{Q}_h := ((Q_{i,j})_{j \in \mathcal{I}_{S,i}})_{i \in \mathcal{I}_S}$. Let $q_h \in \mathcal{Q}_h$. Let $i \in \mathcal{I}_S$. In the macro-element \mathcal{M}_i , we call $\mathcal{G}_{i,j}(q_h)$ the local reconstructed gradient of q_h . We now define the MPFA gradient reconstruction as the operator \mathcal{G}_h :

$$\mathcal{G}_h: \left\{ \begin{array}{ccc} Q_h & \to & \mathbf{P}^0(\mathcal{Q}_h) \\ q_h & \mapsto & \mathcal{G}_h(q_h) \end{array} \middle| \quad \forall i \in \mathcal{I}_S, \, \forall j \in \mathcal{I}_{S,i}, \quad \mathcal{G}_h(q_h)_{|Q_{i,j}|} = \mathcal{G}_{i,j}(q_{h|\mathcal{M}_i}). \end{array} \right.$$
 (25)

If the data \mathbf{f} is of low regularity, one can enhance the space of discrete pressures, adding the auxiliary unknowns on the boundary as degrees of freedom.

Proposition 4 With triangles, and $p \in C^2(\Omega)$, the fluxes of the symmetric MPFA scheme are consistently approximated. Also by choosing the auxiliary pressures unknowns at the thirds of the edges, the gradient is approximated exactly for affine functions. Also, the symmetric MPFA scheme is consistent, coercive and convergent.

The proof of this proposition can be found in [4, Prop. 2, Prop. 3] and [16, Theorem 3.2].

Let us express our discrete Stokes problem. Let $g_h(\cdot,\cdot)$ be the following bilinear form:

$$g_h: \left\{ \begin{array}{ccc} \mathbf{X}_h \times Q_h & \to & \mathbb{R} \\ (\mathbf{v}_h, q_h) & \mapsto & (\mathcal{G}_h(q_h), \mathbf{v}_h)_{\mathbf{L}^2(\Omega)} \end{array} \right.$$
 (26)

The discretization of (2) using the MPFA scheme to discretize the pressure gradient reads:

Find
$$(\mathbf{u}, p) \in \mathbf{X}_{0,h} \times Q_h \mid \begin{cases} a_{\nu,h}(\mathbf{u}_h, \mathbf{v}_h) + g_h(\mathbf{v}_h, p_h) &= (\mathbf{f}, \mathbf{v}_h)_{\mathbf{L}^2(\Omega)} & \forall \mathbf{v}_h \in \mathbf{X}_h \\ b_h(\mathbf{u}_h, q_h) &= 0 & \forall q_h \in Q_h \end{cases}$$
, (27)

where the bilinear forms $a_{\nu,h}(\cdot,\cdot)$ and $b_h(\cdot,\cdot)$ are defined by (14). Notice that the linear system related to variational formulation (27) is not symmetric.

Numerical Results on the Stokes Problem 6

In this section, we give some 2D numerical results which compare the $\mathbf{P}_{nc}^1 - P_{Mns}^0$ scheme to the $\mathbf{P}_{nc}^1 - P^0$ and $\mathbf{P}_{nc}^1 - (P^0 + P^1)$ schemes.

Consider Problem (6) with prescribed solution such that: $(\mathbf{u}, p) = (\mathbf{0}, \varphi)$.

When φ is some affine function, then both $\mathbf{P}_{nc}^1 - (P^0 + P^1)$ and $\mathbf{P}_{nc}^1 - P_{Mps}^0$ schemes give exactly $\mathbf{u}_h = \mathbf{0}$. When φ is some quadratic function, then $\mathbf{P}_{nc}^1 - (P^0 + P^1)$ scheme gives exactly $\mathbf{u}_h = \mathbf{0}$, as a consequence of Property 1.

In what follows, we set $\Omega = (0,1)^2$. We denote the $L^2(\Omega)$ errors estimates of the discrete velocity and pressure

$$\varepsilon_0^X(\mathbf{u}_h) := \begin{cases} \|\mathbf{u}_h\|_{\mathbf{L}^2(\Omega)} & \text{if } \mathbf{u} = 0\\ \frac{\|\mathbf{u}_h - \mathbf{u}\|_{\mathbf{L}^2(\Omega)}}{\|\mathbf{u}\|_{\mathbf{L}^2(\Omega)}} & \text{otherwise} \end{cases} \quad \text{and} \quad \varepsilon_0^X(p_h) := \frac{\|p_h - p\|_{L^2(\Omega)}}{\|p\|_{L^2(\Omega)}},$$

where: X = CR (resp. X = Trio and X = Mps) refers to the solution computed with the $\mathbf{P}_{nc}^1 - P^0$ (resp. $\mathbf{P}_{nc}^1 - (P^0 + P^1)$ and $\mathbf{P}_{nc}^1 - P_{Mps}^0$) scheme. We first consider Problem (6) with prescribed solution $(\mathbf{u}, p) = (\mathbf{0}, \sin(2\pi x) \sin(2\pi y))$. On Fig. 4 (resp. 5),

we plot $\varepsilon_0^X(\mathbf{u}_h)$ (resp. $\varepsilon_0^X(p_h)$) against the meshstep h in the logarithmic scale, for $\nu = 1$ and $\nu = 10^{-3}$. We notice that $\varepsilon_0^X(\mathbf{u}_h) \propto \nu^{-1}$ for the three schemes. Concerning the $\mathbf{P}_{nc}^1 - P_{Mps}^0$ scheme, we first remark that $\varepsilon_0^{Mps}(\mathbf{u}_h)$ gives intermediate results between $\varepsilon_0^{CR}(\mathbf{u}_h)$ and $\varepsilon_0^{Trio}(\mathbf{u}_h)$ (see Fig. 4). Second, we notice that $\varepsilon_0^{Mps}(p_h) \approx \varepsilon_0^{Trio}(p_h)$. Finally, we notice that the $\mathbf{P}_{nc}^1 - P_{Mps}^0$ scheme returns a convergence rate of order 3 for $\varepsilon_0^{Mps}(\mathbf{u}_h)$ and 2 for $\varepsilon_0^{Mps}(p_h)$.

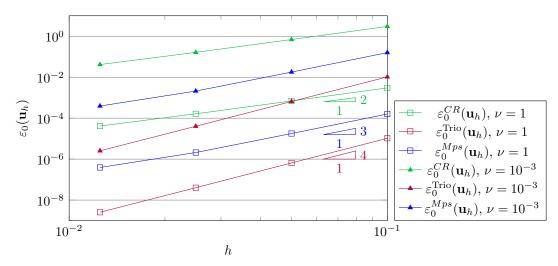


Figure 4: $\varepsilon_0^X(\mathbf{u}_h)$ for $(\mathbf{u}, p) = (\mathbf{0}, \sin(2\pi x) \sin(2\pi y))$

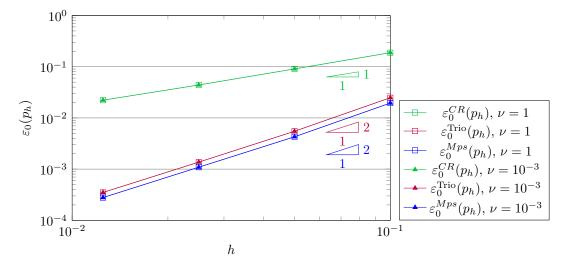


Figure 5: $\varepsilon_0(p_h)$ for $(\mathbf{u}, p) = (\mathbf{0}, \sin(2\pi x) \sin(2\pi y))$

We notice that, compared to the $P_{NC}^1 - P^0$ scheme, the errors are greatly reduced by $\mathbf{P}_{nc}^1 - (P^0 + P^1)$ and $\mathbf{P}_{nc}^1 - P_{Mps}^0$ schemes. These schemes allow to attenuate the amplitude of spurious velocities and hence provide a better simulation. This is illustrated by the resolution of (2) with (\mathbf{u}, p) defined by (28). In this case, as \mathbf{u} is not an affine function, the three schemes return a convergence rate of order 2 for $\varepsilon_0^{Mps}(\mathbf{u}_h)$ and 1 for $\varepsilon_0^{Mps}(p_h)$. The errors resulted for h=0.1 and h=0.0125 are plotted against viscosity in Figures 6 and 7. In these plots, we see that the $\mathbf{P}_{nc}^1 - P_{Mps}^0$ scheme gives intermediate results. Also, we notice that the spurious velocities errors become overriding when:

- $\nu \le 10^0$ with h = 0.1 and $\nu \le 10^{-3}$ with h = 0.0125 for the $P_{NC}^1 P^0$.
- $\nu \le 10^{-2}$ with h = 0.1 and $\nu \le 10^{-3}$ with h = 0.0125 for the $\mathbf{P}_{nc}^1 P_{Mps}^0$.
- $\nu \le 10^{-3}$ with h = 0.1 and $\nu \le 10^{-5}$ with h = 0.0125 for the $\mathbf{P}_{nc}^1 (P^0 + P^1)$.

The tipping viscosity point, where the spurious velocities errors become dominant, depends on the velocity error generated by the gradient approximation and therefore the mesh size. As these schemes converge with different orders when $\mathbf{u} = 0$, it can be seen that decreasing the mesh size reduces the viscosity at which this point is reached more or less depending on the order.

$$(\mathbf{u}, p) = \begin{pmatrix} (\cos(2\pi x) - 1)\sin(2\pi y) \\ -(\cos(2\pi y) - 1)\sin(2\pi x), \sin(2\pi x)\sin(2\pi y) \end{pmatrix}$$
(28)

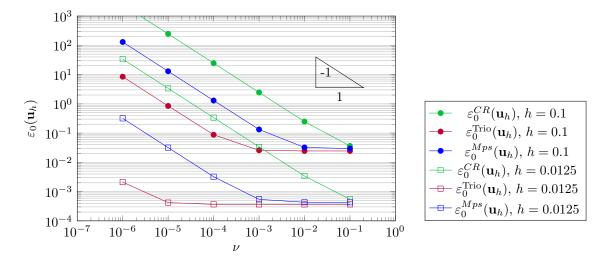


Figure 6: $\varepsilon_0(\mathbf{u}_h)$ for \mathbf{u} and p sinusoidal functions against viscosity with different mesh sizes

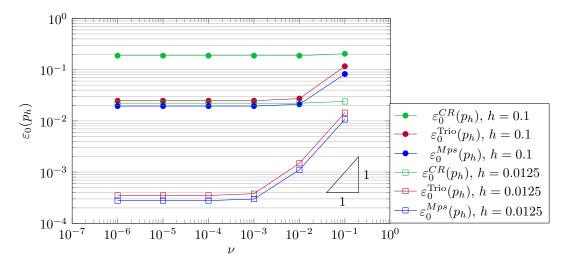


Figure 7: $\varepsilon_0(p_h)$ for **u** and p sinusoidal functions against viscosity with different mesh sizes

We are also interested in the sensitivity to the mesh deformation. Indeed, nowadays, mesh refinement techniques based on a posteriori error estimators or industrial constraints can generate anisotropic meshes. In this subsection, we show that the three schemes have the same behaviour with respect to the regularity of the mesh. To illustrate this property, we propose to use the Kershaw meshes presented in the benchmark [17] (see Fig. 8) with (\mathbf{u}, p) in (28). As the mesh is composed of quadrilaterals, we cut them with along one of the diagonal, which allows us to remain within reasonable convergence assumptions. The mesh is represented in Fig. 8 and we plot the results in Fig 9 and 10. We can see that the schemes have a convergence rate of order 2 for $\varepsilon_0^X(\mathbf{u}_h)$ and 1 for $\varepsilon_0^X(p_h)$.

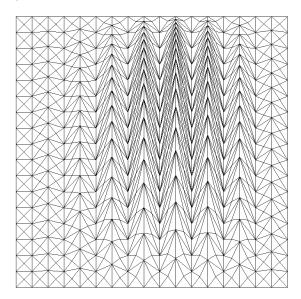


Figure 8: Kershaw mesh.

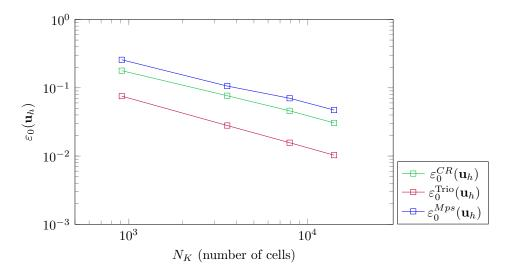


Figure 9: $\varepsilon_0(\mathbf{u}_h)$ for \mathbf{u} and p sinusoidal functions against viscosity with different kershaw meshes and $\nu = 1$.

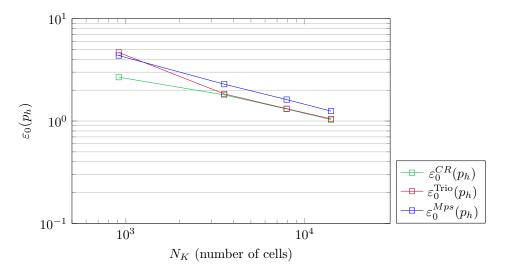


Figure 10: $\varepsilon_0(p_h)$ for **u** and p sinusoidal functions against viscosity with different kershaw meshes and $\nu = 1$.

7 Numerical Results on the Navier-Stokes Problem

We choose the convection scheme initially presented in [18, Eq. 2.8]. This choice is motivated by the result of the Benchmark [19] where the scheme presents good convergence and stability results without increasing the stencil of the scheme. To resolve efficiently the Navier-Stokes equations, we use a prediction correction time-scheme [20] [21], which consists in calculating a predicted velocity (with non-zero divergence), then solving the pressure at the next time and correcting the velocity to ensure divergence-free flow. With this approach, the velocity and pressure resolutions are decoupled.

As the approach is not classical, it is interesting to check the convergence of the scheme on Navier-Stokes. This leads to study the Green-Taylor vortex solution which is a well-known analytical solution to (1).

Let first introduce the space-discretization of the Navier-Stokes equations (1):

$$\begin{cases}
M\partial_t U + \nu K U + L(U) + GP = F \\
DU = 0
\end{cases}$$
(29)

where U, P contains the velocity and pressure unknowns and F is the right hand side. The matrices M and K are respectively the mass and stiffness matrices. Also, the matrices G and D represent the gradient and divergence operators. Finally, the matrix L(U) is associated with the convection term and $\partial_t U$ is the time derivative of U.

We first present the prediction-correction time scheme:

1. Prediction:

$$M\frac{U^* - U^n}{\delta t} + \nu K U^* + L(U^n)U^n + GP^n = F^n \quad \text{and} \quad DU^* \neq 0$$
 (30)

2. Pressure solver:

$$\delta t(D\widetilde{M}^{-1}G)\delta P = DU^* \tag{31}$$

with $\delta P = P^{n+1} - P^n$

3. Correction:

$$U^{n+1} = U^* + \delta t \widetilde{M}^{-1} G \delta P \tag{32}$$

with $\widetilde{M} = M + \delta t \nu K$. The CFL of the global system is then:

$$\delta t < Ch \tag{33}$$

Remark 1 In Equation (31), we can approximate $\widetilde{M} \simeq M$. This leads to a linear system which is faster to solve but less accurate.

Remark 2 As we did in section 6, to determine the auxiliary pressures on the boundary of the MPFA scheme, we impose a condition for the pressure gradient at the edge. On each half-edge \tilde{F}_i related to the vertex S_0 and edge $F_i \in \partial \Omega$:

$$\int_{\widetilde{F}_i} \mathcal{G}_i \cdot \mathbf{n}_{|\widetilde{F}_i|} = \int_{\widetilde{F}_i} \left(\mathbf{f} + (\mathbf{u}_h^{n+1} - \mathbf{u}_h^n) / \delta t + (\mathbf{u}_h^n \cdot \mathbf{grad}) \mathbf{u}_h^n \right) \cdot \mathbf{n}_{|\widetilde{F}_i|}. \tag{34}$$

Let $\Omega = (0,1)^2$. We prescribe the solution to Equation (1) with $\mathbf{f} = \mathbf{0}$, to be:

$$\begin{cases} u_x = -\cos\left(2\pi(x+\frac{1}{2})\right)\sin\left(2\pi(y+\frac{1}{2})\right)exp(-8\pi^2t) \\ u_y = \sin\left(2\pi(x+\frac{1}{2})\right)\cos\left(2\pi(y+\frac{1}{2})\right)exp(-8\pi^2t) \\ p = -\frac{1}{4}\cos(4\pi(x+\frac{1}{4})) + \cos(4\pi(y+\frac{1}{2}))exp(-16\pi^2t) \end{cases}$$
(35)

We set $t_{max} = 0.01$ the final time of the simulation. The time step is chosen with respect to the CFL (33) with $C = \frac{1}{2}$. The errors in velocity and pressure at the final time are plotted in Figures 11 12 against the mesh step. We can see that the three schemes converge with order 2 for $\varepsilon_0^{Mps}(\mathbf{u}_h)$ and 1 for $\varepsilon_0^{Mps}(p_h)$ as expected.

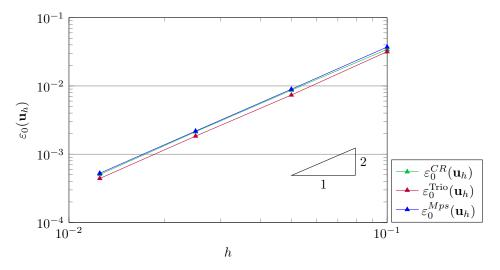


Figure 11: $\varepsilon_0(\mathbf{u}_h)$ for $(\mathbf{u}, p) \in (35)$.

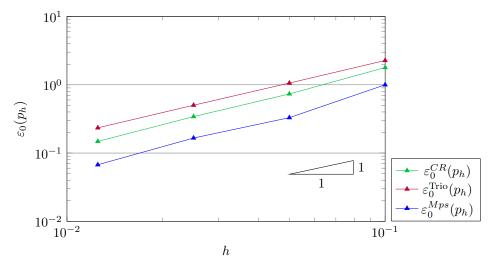


Figure 12: $\varepsilon_0(p_h)$ for $(\mathbf{u}, p) \in (35)$.

8 Conclusion and perspectives

The purpose of this work is to present a new discretisation for the gradient of pressure. This scheme presents similar result to $\mathbf{P}_{nc}^1 - (P^0 + P^1)$ discretization. However, some points have been left out of the scope of this work and deserve further investigation:

- On the boundary, the continuity of the gradient flows can not be applied. We need boundary conditions to complete the system of elimination of the auxiliary unknowns (22). If the problem has, for the pressure:
 - Dirichlet boundary condition: we can evaluate the value of the auxiliary unknowns on the boundary.
 - Neumann boundary condition: we can evaluate the value of normal component of the pressure gradient on the boundary.

Otherwise, we can keep the auxiliary unknowns and complete the problem with other equations.

- The section 3 shows that our scheme provides a benefit to the classic $\mathbf{P}_{NC}^1 P^0$ discretisation but $\mathbf{P}_{nc}^1 (P^0 + P^1)$ has an additional superconvergence case. This property disappears in 3D, unless we add pressure degree of freedom on edges which turns out to be costly in computer memory. In that case, the MPFA scheme and $\mathbf{P}_{nc}^1 (P^0 + P^1)$ give comparable results but with a duality between scheme stencil and memory footprint. A study will be carried out to compare the efficiency of the two schemes.
- The scheme seems numerically stable but the inf-sup condition has still not been proven.
- The scheme is currently in development in the CEA thermohydraulic code TrioCFD and its implementation will allow to realise more test.
- The FECC scheme is an other gradient discretization scheme, which has similar properties to the MPFA scheme and can handle more general meshes [22]. The same approach can be used to develop a new scheme on polyhedral meshes for the Navier-Stokes problem.

Références

- T. APEL, S. NICAISE et J. SCHÖBERL. "Crouzeix-Raviart Type Finite Elements on Anisotropic Meshes". In: 89.2 (2001), p. 193-223.
- [2] T. APEL, S. NICAISE et J. SCHÖBERL. "A Non-Conforming Finite Element Method with Anisotropic Mesh Grading for the Stokes Problem in Domains with Edges". In: *IMA Journal of Numerical Analysis* 21 (2001). DOI: 10.1093/imanum/21.4.843.
- [3] L. AGELAS et R. MASSON. "Convergence of the finite volume MPFA O scheme for heterogeneous anisotropic diffusion problems on general meshes". In: Acad. Sci. Paris, Ser. I 346 (2008).
- [4] C. Le Potier. "A finite volume method for the approximation of highly anisotropic diffusion operators on unstructured meshes". In: Finite Volumes for Complex Applications IV, Marrakesh, Marocco (2005).
- [5] C. Le Potier. "Construction et développement de nouveaux schémas pour des problèmes elliptiques ou paraboliques". Habilitation à diriger des recherches. Université Paris-Est, 2017.
- [6] V. GIRAULT et P.-A. RAVIART. Finite element methods for Navier-Stokes equations. Springer-Verlag, 1986.
- [7] M. CROUZEIX et P.-A. RAVIART. "Conforming and nonconforming finite element methods for solving the stationary Stokes equations". In: RAIRO, Sér. Anal. Numer. 33 (1973).
- [8] A. Ern et J. -L. Guermond. Finite Elements II: Galerkin approximation, elliptic and mixed PDEs. Springer, 2021.
- [9] M. FORTIN et M. SOULIE. "A non-conforming piecewise quadratic finite element on triangles". In : International Journal for Numerical Methods in Engineering 19 (1983), p. 505-520.
- [10] S. Heib. "Nouvelles discrétisations non structurées pour des écoulements de fluides à incompressibilité renforcée". Thèse de doct. Université Paris 6, 2003.
- [11] T. FORTIN. "Une méthode éléments finis à décompositoin L^2 d'ordre élevé motivée par la simulation d'écoulement diphasique bas Mach". Thèse de doct. Université Pierre et Marie Curie Paris VI, 2006.
- [12] A. LINKE. "On the Role of the Helmholtz-Decomposition in Mixed Methods for Incompressible Flows and a New Variational Crime". In: Comput. Methods Appl. Mech. Engrg. 268.1 (2014), p. 782-800.
- [13] C. Bernardi et F. Hecht. "More pressure in the finite element discretization of the Stokes problem". In: ESAIM: M2AN 34.5 (2000), p. 953-980.
- [14] C. Le Potier. "Schéma volumes finis pour des opérateurs de diffusion fortement anisotropes sur des maillages non structurés". In : Comptes Rendus Mathematique Acad. Sci. Paris (2005).
- [15] F. Boyer et P. Fabrie. Mathematical tools for the study of the incompressible Navier-Stokes equations and related models. Applied Mathematical Sciences. Springer New York, 2012.
- [16] K. LIPNIKOV, M. SHASHKOV et I. YOTOV. "Local flux mimetic finite difference methods". In: *Numerische Mathematik* 112 (2009), p. 115-152.
- [17] R. Herbin et F. Hubert. "Benchmark on Discretization Schemes for Anisotropic Diffusion Problems on General Grids". In: Finite volumes for complex applications V. Wiley, 2008, p. 659-692.
- [18] L. GASTALDO, R.HERBIN et J.-C. LATCHÉ. "An unconditionally stable finite element-finite volume pressure correction scheme for the drift-flux model". In: ESAIM: Mathematical Modelling and Numerical Analysis Modélisation Mathématique et Analyse Numérique 44.2 (2010), p. 251-287.
- [19] E. Chénier et R. Eymard. Exact pressure elimination for the Crouzeix-Raviart scheme applied to the Stokes and Navier-Stokes problems. 2021.
- [20] A. Chorin. "A numerical method for solving incompressible viscous flow problems". In: Courant Institute of Mathematical Sciences, New York University 10012 (1967).
- [21] R. Temam. "Une méthode d'approximation de la solution des équations de Navier-Stokes". In : Bulletin de la Société Mathématique de France 96 (1968), p. 115-152.
- [22] C. Le Potier et T. H. Ong. "A Cell-Centered Scheme For Heterogeneous Anisotropic Diffusion Problems On General Meshes". In: *International Journal on Finite Volumes* (2012).